# VIRGINIA TECH 2012 FOOTBALL


L

DTeles

hokiesports.com

# ASSISTING IN THE DEVELOPMENT OF THE TOTAL PERSON

Wide receiver Marcus Davis, who graduated in May 2012, is one of 17 football seniors on track to receive their degrees this year.







Virginia Tech Student-Athlete Academic Support Services (SAASS), located in the Quillen Family Academic Center in Lane Stadium, offers services aimed at enhancing each student athlete's educational experience.





54 Nick Becton Spring 2012 Graduate





**40** Wiley Brown Fall 2012 Graduate



16 D.J. ColesFall 2012 Graduate

Marcus Davis

Spring 2012 Graduate

Y

**29** Scott Demler Spring 2013 Graduate



Randall Dunn Spring 2012 Graduate



**33** Corey Fuller Fall 2012 Graduate



**48** George George Spring 2012 Graduate 3 Jeron Gouveia-Winslow Summer 2012 Graduate



**56** Antoine Hopkins Spring 2012 Graduate



86 Eric Martin Summer 2012 Graduate



**71** Vinston Painter Spring 2012 Graduate



**45** Joey Phillips Summer 2012 Graduate



Dyrell Roberts Spring 2012 Graduate



**25** Martin Scales Fall 2012 Graduate



**51** Bruce Taylor Spring 2012 Graduate



**28** Alonzo Tweedy Spring 2012 Graduate



67 Michael Via Spring 2012 Graduate

# VIRGINIA TECH 2012 FOOTBALL

# 2012 SCHEDULE

- Sept. 3 GEORGIA TECH ORANGE EFFECT (Monday, ESPN, 8 pm)
  - 8 AUSTIN PEAY WHITE EFFECT
  - 15 at Pittsburgh (Noon)
  - 22 BOWLING GREEN MILITARY APPRECIATION
  - 29 vs. Cincinnati (FedExField, Landover, MD)
- **Oct.** 6 at North Carolina
  - 13 **DUKE** HOMECOMING/MAROON EFFECT 20 at Clemson
- Nov. 1 at Miami (Thursday, ESPN)
  - 8 FLORIDA STATE (Thursday, ESPN) 17 at Boston College
  - 24 VIRGINIA
- Dec. 1 ACC Championship Coastal vs. Atlantic Champions (Charlotte, NC)

# CONTENTS & CREDITS

# 2012 OUTLOOK

Rosters	6-7
2012 Outlook	. 8-14
Depth Chart	15
Lettermen/Returning Starters	15

### **MEET THE FOOTBALL STAFF**

Frank Beamer	18-21
Billy Hite	22
Jim Cavanaugh	23
Coaching Staff	24-34
Associate Athletics Director John Ballein	35
Football Support Staff	36
Videography Staff	37

# MEET THE HOKIES

Pronunciation Guide	41
Player Profiles	40-84
Hokie Newcomers	85-89
Walk-ons at Virginia Tech	90

# STUDENT SERVICES

Academic Support Services	
Student Life	93
Athletic Performance	
Strength & Conditioning	94-95
Sport Psychology	
Sports Nutrition	
Sports Medicine	
Head Impact Research	

### 2011 SEASON REVIEW

Tech in the 2011 NCAA Rankings	99
Season in Review	
2011 Start Chart	100
Game-by-Game Box Scores	. 101-103
ACC Championship Game	104
Sugar Bowl Box Score	104
2011 Superlatives	105
2011 Statistics	

# **HISTORY & THE RECORD BOOK**

Scoring	110-111
Tech's NCAA Marks	111
Rushing	112-113
Passing	114
Receiving	
Total Offense	
Interceptions	117
Punt Returns	118
Kickoff Returns	119

Editor - Dave Smith

Assistant Editor - Bryan Johnston Graphic Designers - Anne Panella, with help from Stacey Wells (covers) and Dave Knachel (divider pages) Photography Coordinator - Dave Knachel Production Manager - Anne Panella

**Contributors** - Larry Hincker and staff of the University Relations Office, Jim Rodriguez, Kelly Shuman, Jimmy Robertson, Bill Roth, Damian Salas, Donna Smith, Annemarie Cole, Pamela Linkous, Doug Kern **Printing** - Southern Printing Co., of Blacksburg, Va.

Punting & Place-kickers	120
Team Defense	121
Individual Records	
Team Records	123
Season Records	. 124-125
Miscellaneous Records	
Last Time/Longest Yards	126
Lettermen Since 1932	. 127-131
Hokie All-Americans	. 132-134
Tech's National Award Winners	135
Retired Numbers & Jerseys	136
Year-by-Year Scores	. 137-141
Tech Coaching Records	
Record vs. All Opponents	
Tech and the AP Rankings	
BeamerBall	
Blocked Kicks Under Beamer	146
Tech's Bowl History	
Tech's Bowl Results	
Football Team Awards	
Lane Stadium/Stadium Records	

# HOKIES IN THE PROS

Hokies in the Pros	156-158
Tech Players in the NFL Draft	159
Super Bowl/Pro Bowl Hokies	

# THE ACC & OPPONENTS

The Atlantic Coast Conference	.162
ACC Team Rankings/Honors	.163
ACC/Opponents Composite Schedule	.164
Tech Travel Accommodations	.164
2012-2013 Bowl Information	.165
Opponents' Quick Facts & Media Info	.166
Series vs. 2012 Opponents	.167
NCAA Compliance	.168

# MEDIA INFORMATION

The University	170-171
President Charles Steger	172
Director of Athletics Jim Weaver	173
Athletics Staff Directory	174-176
Athletics Management Staff	174-175
Athletic Fund (Hokie Club)	177
Monogram Club	
IMG College	178-179
Athletics Communications Staff	180
Media Information	181-183
Driving Directions and Parking	182
Media Center Map	
Keeping Up With the Hokies	



Photo Credits - Pictures on the covers of this year's Virginia Tech Football Media Guide were taken by Dave Knachel, coordinator of photography for Athletics Communications and Michael Shroyer.

Knachel provided most of the photographs inside the book with assistance from Shroyer, Woody Veasey and Brittany Tatum. Other photographic contributors include Ivan Morozov, Gene Dalton, John Cook, Jack Gaking and Wayne Scarberry of The Roanoke Times, Bill Setliff, Jim Baninger, Jim Hudelson, David Silverman, Tom Wolf, Robert L. Smith, Damian Salas, Tyler Henderson, Scott Cunningham, Dan Grogan, J.C. Ridley, Frank DiBrango, Lee Coleman, Harry Scull, Jr., Pro Football Hall of Fame, NFL Communications, Jennifer Bolling of Pissee Studio, and the photographers of Virginia Tech Visual Communications. The NFL photos by various photographers were provided by NFL teams.

Virginia Tech does not discriminate against employees, students, or applicants on the basis of race, gender, disability, age, veteran status, national origin, sexual orientation or political affiliation.

Anyone having questions concerning discrimination should contact the Equal Employment Affirmative Action Office, 336 Burruss Hall, Blacksburg, VA, 24061-0216 or call (540) 231-7500

# 2012 QUICK FACTS

Location: Blacksburg, Va. Founded: 1872 Enrollment: Approximately 31,000 full-time students President: Dr. Charles W. Steger Director of Athletics: Jim Weaver Office Phone: (540) 231-3977 Faculty Athletics Representative: Dr. Larry Killough Ticket Manager: Sandy Smith Office Phone: (540) 231-6731 Nickname: Hokies Colors: Chicago maroon and burnt orange Conference: Atlantic Coast (Coastal Division) Football Began: 1892 All-Time Football Record: 690-434-46 (118 seasons) Stadium: Lane Stadium/Worsham Field Capacity: 65,632 Turf: natural grass (Patriot Bermuda) Head Coach: Frank Beamer (Virginia Tech, '69) Best Way To Contact: Through Athletics Communications Office Beamer's Record at Tech: 209-98-2 (25 years) Beamer's Overall Record: 251-121-4 (31 years) Hokies' 2011 Record: 11-3 including Allstate Sugar Bowl Final Ranking: 17th (Coaches) 21st (AP) Conference Record (Finish): 7-1 (1st in ACC Coastal) Offensive System: Multiple Defensive System: 4-3 Lettermen Returning: 42 Lettermen Lost: 21 Starters Returning: 12 Starters Lost: 10 (not including kickers) Tech Athletics on the Internet: www.hokiesports.com Tech Football on Twitter: @VT\_Football

# WHAT IS A HOKIE?

That's a frequently asked question in Virginia Tech athletics, and the answer leads all the way back to 1896 when Virginia Agricultural and Mechanical College changed its name to Virginia Polytechnic Institute. With the change came the necessity for writing a new cheer, and a contest for that purpose was held by the student body. Senior O.M. Stull won first prize for his "Hokie" yell which is still used today. Later, when asked if "Hokie" had any special meaning, Stull explained the word was solely the product of his imagination and was used only as an attention-getter for his yell. It soon became a nickname for all Virginia Tech teams and those people loyal to Tech athletics. The official school colors – Chicago maroon and burnt orange – also were introduced in 1896. They were chosen because they made a "unique combination" not worn elsewhere at the time.

The HokieBird – Virginia Tech's lovable mascot

**Dyrell Roberts** 

# 2012 OUTLOOK

Antone Exum

# 2012 VIRGINIA TECH ROSTERS

Na	Nama		Dee	114	14/4	CL	llamataum	litah Cabaal
No. 52	Name Nick Acree	vl -	Pos. OT	<b>Ht.</b> 6-5	<b>Wt.</b> 299	<b>Cl.</b> r-So.	<b>Hometown</b> King William, Va.	<b>High School</b> Fork Union
52 87	Dewayne Alford	-	DE	0-5 6-3		Fr.		Nansemond River
87 64	Matt Arkema	-	OG	6-3 6-3	229 285	rı. r-So.	Suffolk, Va, Midlothian, Va.	Midlothian
13	Boye Aromire	-	FS/ROV	6-0	285 196	1-30. So.	Washington, D.C.	H.D. Woodson
15	Kevin Asante	-	SE	0-0 5-11	190 181	50. r-Fr.	Charlotte, N.C.	Mallard Creek
19			LS	5-11 5-11	222	r-Fr.		Lebanon
	Logan Baker	-	LS OG	5-11 6-1	309	r-Jr.	Lebanon, Va.	Westfield
E/	Tyler Barfield Nick Becton	- 2	OG	6-6	309	r-Sr.	Herndon, Va.	New Hanover
54 32	Riley Beiro	2	FB	0-0 5-9	232	r-So.	Wilmington, N.C. McLean, Va.	McLean
52 55	Brent Benedict <sup>5</sup>	-	ГБ OG	5-9 6-5	252 311	r-So.	Jacksonville, Fla.	The Bolles School
55 8	Detrick Bonner	-	FS	6-0	186	r-So.	McDonough, Ga.	Luelia
0	Michael Branthover	-	P/PK	0-0 5-8	180	1-30. So.	Dayton, Md.	DeMatha
40	Wiley Brown <sup>2/3</sup>	2	OLB	5-8 5-10	207	so. r-Sr.	Brandywine, Md.	Thomas Stone
40	Nick Bush	-	CB	5-10 5-10	177	r-Fr.	Lebanon, Va.	Lebanon
82	Willie Byrn	-	FL	5-10 5-10	179	r-So.	Virginia Beach, Va.	First Colonial
02	Chris Caver	_	CB	5-10 5-6	179	r-So.	Hampton, Va.	Hampton
2	Michael Cole	_	ROV	6-1	200	r-Fr.	Roanoke, Va.	Cave Spring
4	J.C. Coleman	-	TB	5-7	176	Fr.	Chesapeake, Va.	Oscar Smith
18	D.J. Coles <sup>2</sup>	3	SE	6-3	216	Sr.	Maidens, Va.	Goochland
42	J.R. Collins	2	DE	6-2	252	r-Jr.	Stafford, Va.	Brooke Point
7	Marcus Davis	3	FL	6-2 6-4	228	r-Sr.	Virginia Beach, Va.	Ocean Lakes
29	Scott Demler	-	P	0-4 5-11	201	r-Sr.	Washington Crossing, Pa.	The Hun School
41	Derek DiNardo	1	LB	6-0	201	r-So.	Virginia Beach, Va.	Cox
9	Randall Dunn	1	TE	6-2	244	r-Sr.	Virginia Beach, Va.	Ocean Lakes
39	Daniel Dyer	1	TB	5-9	198	r-So.	Salem, Va.	Salem
24	Tariq Edwards	2	LB	6-2	232	r-Jr.	Cheraw, S.C.	Marlboro County
1	Antone Exum	2	CB	6-0	219	r-Jr.	Glen Allen, Va.	Deep Run
79	Caleb Farris	-	C/OG	6-3	310	So.	Lexington, Va.	Rockbridge
61	Darian Fisher	_	07 0T	6-4	274	r-Jr.	Virginia Beach, Va.	First Colonial
83	Corey Fuller <sup>4</sup>	-	SE	6-2	191	r-Sr.	Baltimore, Md.	Woodlawn
17	Kyle Fuller	2	CB	6-0	181	Jr.	Baltimore, Md.	Mount St. Joseph
17	Greg Gaddell	-	TB	5-10	199	r-So.	Vienna, Va.	Bishop O'Connell
99	James Gayle	2	DE	6-4	250	r-Jr.	Hampton, Va.	Bethel
48	George George	1	TE	6-4	264	r-Sr.	Salem, Va.	Salem
63	Laurence Gibson <sup>1</sup>	-	OG	6-6	312	r-So.	Sierra Vista, Ariz.	Buena
70	Jake Goins	-	OT	6-5	291	r-Fr.	Midlothian, Va.	Manchester
	Conor Goulding	-	K	5-9	183	r-So.	Naples, Fla.	Gulf Coast
43	Jeron Gouveia-Winslow	2	OLB	6-2	212	r-Sr.	Ashburn, Va.	Stone Bridge
22	Tony Gregory	2	TB	6-0	179	r-Jr.	Virginia Beach, Va.	First Colonial
12	Trey Gresh	1	QB	6-1	213	r-So.	Blacksburg, Va.	Blacksburg
97	Kris Harley	-	DT	6-0	283	r-Fr.	Indianapolis, Ind.	Warren Central
46	Griffin Hite	-	FB	5-11	229	r-Fr.	Blacksburg, Va.	Blacksburg
	Justus Hoffmann	-	FB	6-1	261	r-Fr.	Raleigh, N.C.	Millbrook
20	Michael Holmes	-	ТВ	5-11	208	r-Fr.	Harrisonburg, Va.	Harrisonburg
56	Antoine Hopkins	3	DT	6-1	318	r-Sr.	Highland Springs, Va.	Highland Springs
98	Derrick Hopkins	2	DT	6-0	305	Jr.	Highland Springs, Va.	Highland Springs
	Carl Jackson	-	СВ	5-8	182	r-So.	Tyrone, Ga.	Woodward Academy
34	Kyshoen Jarrett	1	ROV	5-10	188	So.	Tannersville, Pa.	East Stroudsburg South
	Ethan Keyserling	-	Р	6-2	205	r-So.	Chapel Hill, N.C.	East Chapel Hill
80	Demitri Knowles	-	FL	6-0	174	r-Fr.	Lynchburg, Va.	Liberty Christian
47	Brian Laiti	-	LB	6-3	223	r-So.	Fairfax Station, Va.	Robinson
6	Mark Leal	1	QB	6-0	212	r-So.	Greenacres, Fla.	Atlantic
92	Luther Maddy	1	DT	6-1	288	r-Fr.	Delray Beach, Fla.	Atlantic
88	Ryan Malleck	1	TE	6-4	250	So.	Point Pleasant, N.J.	Point Pleasant Borough
30	Donaldven Manning	-	СВ	5-9	155	Fr.	Miami, Fla.	Miami Central
	Marcus Mapp	-	0T	6-4	297	r-Fr.	Painter, Va.	Nandua
96	Corey Marshall	1	DT	6-1	250	So.	Petersburg, Va.	Dinwiddie
86	Eric Martin	2	TE	6-2	264	Sr.	Woodbridge, Va.	C.D. Hylton
95	Zack McCray	1	DE	6-5	245	r-So.	Forest, Va.	Brookville
	David Mellstrom	-	FL	6-0	175	r-Fr.	Purcellville, Va.	Loudoun Valley
74	Andrew Miller	2	С	6-4	300	r-Jr.	Bassett, Va.	Bassett
90	Dadi Nicolas	-	DE	6-2	223	r-Fr.	Delray Beach, Fla.	Atlantic
71	Vinston Painter	1	OT	6-6	304	r-Sr.	Norfolk, Va.	Maury
81	Duan Perez-Means	1	TE	6-4	235	r-So.	Richmond, Va.	Hermitage

No.	Name	vl	Pos.	Ht.	Wt.	Cl.	Hometown	High School	2012
45	Joey Phillips	2	FB	5-11	233	r-Sr.	Blacksburg, Va.	Blacksburg	NUMERICAL ROSTER
33	Darius Redman	-	TE	6-3	257	r-Fr.	Washington, D.C.	H.D. Woodson	1 Antone Exum
44	Christian Reeves	-	SE	6-3	210	r-Fr.	McDonough, Ga.	Eagles Landing Christian	2 Michael Cole ROV
11	Dyrell Roberts	3	SE	6-2	188	r-Sr.	Smithfield, Va.	Smithfield	3 Logan ThomasQB
	Brian Rody	-	QB	6-6	221	r-Fr.	Ashburn, Va.	Stone Bridge	4 J.C. Coleman
	Scott Rolin	-	FS	5-9	176	r-Fr.	Ashburn, Va.	Briar Woods	6 Mark Leal0B
91	Matt Roth	-	DE	6-2	236	r-Fr.	St. Augustine, Fla.	Nease	7 Marcus DavisFL
25	Martin Scales	2	ТВ	5-11	226	r-Sr.	Martinsville, Va.	Bassett	8 Detrick BonnerFS
	T.J. Shaw	-	QB	6-0	170	r-Fr.	Rocky Mount, Va.	Franklin County	9 Randall DunnTE
69	Mark Shuman	-	0T	6-7	322	r-So.	Fork Union, Va.	Fork Union	11 Dyrell Roberts SE
85	E.L. Smiling	-	SE	6-3	204	r-So.	Stafford, Va.	Brooke Point	12 Trey GreshQB
65	Joe St. Germain	-	LS	6-0	216	r-So.	Los Alamitos, Calif.	Mater Dei	13 Boye AromireFS/ROV
	Lukas Stump	-	LS	5-11	202	r-So.	Stephens City, Va.	Sherando	17 Kyle Fuller CB
51	Bruce Taylor	2	LB	6-2	253	r-Sr.	Riceboro, Ga.	Myrtle Beach (S.C.)	18 D.J. Coles SE
93	Justin Taylor <sup>1</sup>	-	DE	6-2	253	r-Fr.	Norwood, N.C.	South Stanly	19 Kevin Asante SE
	Maurice Taylor	-	ТВ	5-8	169	r-Fr.	Dillwyn, Va.	Buckingham County	20 Michael Holmes TB
3	Logan Thomas	2	QB	6-6	262	r-Jr.	Lynchburg, Va.	Brookville	22 Tony Gregory TB
	Josh Trimble	-	LB	5-11	200	r-Fr.	Ashburn, Va.	Bishop O'Connell	24 Tariq Edwards LB
28	Alonzo Tweedy	3	OLB	6-2	189	r-Sr.	Richmond, Va.	Hermitage	25 Martin Scales TB 28 Alonzo Tweedy OLB
58	Jack Tyler	2	LB	5-11	230	r-Jr.	Oakton, Va.	Oakton	28 Alonzo Tweedy OLB 29 Scott Demler P
37	Ronny Vandyke	-	OLB	6-3	215	r-Fr.	Lorton, Va.	South County	30 Donaldven Manning CB
67	Michael Via	2	OT	6-7	283	r-Sr.	McLeansville, N.C.	Northeast Guilford	32 Riley Beiro FB
76	David Wang	1	0G	6-1	286	r-Jr.	Ashburn, Va.	Stone Bridge	33 Darius RedmanTE
	D.J. Ward	-	LB	5-11	227	r-Fr.	Elizabeth City, N.C.	Northeastern	34 Kyshoen Jarrett ROV
	Ross Ward	-	DT	6-3	303	r-Fr.	Virginia Beach, Va.	Kellam	36 Chase Williams LB
36	Chase Williams	1	LB	6-1	224	r-So.	Leesburg, Va.	Loudoun County	37 Ronny Vandyke OLB
66	Tyrel Wilson	2	DE	6-1	220	r-Jr.	Hampton, Va.	Hampton	39 Daniel Dyer TB
	J						F /	<b>F</b>	40 Wiley Brown OLB

<sup>1</sup> Also attended Hargrave Military Academy (Va.)
 <sup>2</sup> Also attended Fork Union Military Academy (Va.)

<sup>3</sup> Also attended Duquesne

<sup>4</sup> Also ran track at the University of Kansas <sup>5</sup> Also attended the University of Georgia

# VIRGINIA TECH'S 2012 FOOTBALL RECRUITING CLASS

Name	vl	Pos.	Ht.	Wt.	Cl.	Hometown	High School
Woody Baron	-	DE	6-2	258	Fr.	Nashville, Tenn.	Brentwood Academy
Joel Caleb	-	WR	6-3	205	Fr.	Midlothian, Va.	Clover Hill
Deon Clarke	-	LB	6-3	200	Fr.	Richmond, Va.	L.C. Bird
Augie Conte	-	0L	6-4	265	Fr.	Richmond, Va.	Blessed Sacrament Huguenot
Seth Dooley	-	DE	6-5	230	Fr.	Salem, Va.	Glenvar
Trey Edmunds	-	TB/OLB	6-2	200	Fr.	Danville, Va.	Dan River
Ken Ekanem	-	DE	6-3	240	Fr.	Centreville, Va.	Centreville
Desmond Frye	-	DB	6-2	175	Fr.	Chester, Va.	Thomas Dale
Der'Woun Greene	-	DB	5-11	175	Fr.	Portsmouth, Va.	Woodrow Wilson
Drew Harris	-	TB	6-1	220	Fr.	Downingtown, Pa.	Downingtown East
Mark Irick	-	WR	6-4	185	Fr.	St. Matthews, S.C.	Calhoun County
Dakota Jackson	-	TE	6-3	250	Fr.	Roanoke, Va.	Northside
Jarontay Jones	-	DE	6-2	240	Fr.	Lithonia, Ga.	Stephenson
Chris Mangus	-	TB	6-0	180	Fr.	Raleigh, N.C.	Broughton
Dahman McKinnon	-	OLB	6-1	210	Fr.	Hope Mills, N.C.	South View
Brenden Motley	-	QB	6-3	195	Fr.	Christiansburg, Va.	Christiansburg
Donovan Riley	-	DB	6-0	190	Fr.	Reistertown, Md.	Baltimore Poly
Alston Smith	-	DL	6-3	270	Fr.	Virginia Beach, Va.	Сох
Thomas Smith	-	WR	6-4	200	Fr.	Williamsburg, Va.	Lafayette
Joshua Stanford	-	WR	6-1	180	Fr.	Lithonia, Ga.	Martin Luther King
Adam Taraschke	-	0L	6-5	270	Fr.	Fredericksburg, Va.	Riverbend
Davion Tookes	-	DB	5-11	165	Fr.	Fairburn, Ga.	Creekside
Devin Vandyke	-	LB	6-0	205	Fr.	Lorton, Va.	South County
Jack Willenbrock	-	0L	6-2	260	Fr.	Glenmoore, Pa.	Downingtown East
Nigel Williams	-	DL	6-3	270	Fr.	Richmond, Va.	Benedictine
Jerome Wright	-	ТВ	6-1	220	Fr.	Richmond, Va.	Highland Springs

# R CB DV )B ГΒ )B FL FS TE SE ()B V

13	Boye AromireFS/ROV
17	Kyle Fuller CB
18	D.J. Coles SE
19	Kevin Asante SE
20	Michael Holmes TB
22	Tony Gregory TB
24	Tariq Edwards LB
25	Martin Scales TB
28	Alonzo Tweedy OLB
29	Scott DemlerP
30	Donaldven Manning CB
30	Riley Beiro FB
33	Darius RedmanTE
34	Kyshoen Jarrett ROV
36	Chase Williams LB
37	Ronny Vandyke OLB
39	Daniel Dyer TB
40	Wiley Brown OLB
41	Derek DiNardo LB
42	J.R. Collins DE
43	Jeron Gouveia-Winslow . OLB
44	Christian Reeves SE
45	Joey Phillips FB
46	Griffin Hite FB
47	Brian LaitiLB
48	George GeorgeTE
51	Bruce Taylor LB
52	Nick Acree OT
54	Nick Becton OT
55	Brent Benedict 0G
56	Antoine Hopkins DT
58	Jack Tyler LB
61	Darian Fisher OT
63	Laurence Gibson 0G
64	Matt ArkemaOG
65	Joe St. GermainLS
66	Tyrel Wilson DE
67	Michael Via OT
69	Mark Shuman OT
70	Jake Goins OT
71	Vinston Painter OT
74	Andrew MillerC
74 76	
70 79	David WangOG
79 80	Caleb FarrisC/OG
	Demitri KnowlesFL Duan Perez-MeansTE
81	
82	Willie ByrnFL
83	Corey Fuller SE
85	E.L. Smiling SE
86	Eric MartinTE
87	Dewayne Alford DE
88	Ryan MalleckTE
90	Dadi Nicolas DE
91	Matt Roth DE
92	Luther Maddy DT
93	Justin Taylor DE
95	Zack McCray DE
96	Corey Marshall DT
97	Kris Harley DT
98	Derrick Hopkins DT
99	James Gayle DE

# OFFENSIVE LINE

# HEADLINES

Key Losses: tackle Blake DeChristopher; tackle Andrew Lanier; guard Jaymes Brooks; guard Greg Nosal

#### Key Returnees: center Andrew Miller

Tech lost four players who started every game over the past two seasons. Redshirt junior Andrew Miller started 14 games at center last fall and began taking over a leadership role up front during spring practice.

**Point of Interest: Brent Benedict** came out of spring practice on top at right guard but the job is not quite locked up yet. **Caleb Farris** and **Laurence Gibson** will still have a say in the matter come August.

**Player to Watch:** If redshirt senior **Michael Via** can bounce back from his ACL surgery of last winter, he could give the offensive line a tremendous boost. Via has the ability to help provide the depth the Hokies are in need of at the tackle positions.



**Nick Becton (r-Sr.)** – Becomes an anchor guy after splitting time the past two seasons ... Has all the tools to play at that level ... Gives you the protection aspect with his size and long arms ... Coaches want him to be a leader for the offensive line.

**Mark Shuman (r-So.)** – Was the best backup at tackle during the spring ... Possesses the size and athletic ability for the position, but has been slowed by injuries ... Must continue working to improve ... Getting him healthy and ready is a focal point.

# LEFT GUARD

**David Wang (r-Jr.)** – Moved into the starting position during the spring and was named the offensive player who had an exceptional spring ... A physical player who is ready to play after missing the past two seasons due to injuries ... Coaches feel his technique is the best they have had at the position.

Matt Arkema (r-So.) – Was much improved during the spring ... Will be a top backup and perhaps a spare starter at guard ... Could also fill in at center if needed ... Has good skills and athletic ability ... Will have an important role along the line.

# CENTER

Andrew Miller (r-Jr.) – Is now the Hokies' most experienced lineman after starting all 14 games last fall ... Helped bring the line together during spring practice ... A tough, hard-nosed player with excellent ability ... Must continue to be a leader during the summer ... Will be a big factor in how the line does when the season rolls around.

**Caleb Farris (So.)** – Will be the top backup at center this fall but will also get a shot at the starting right guard duties when practice resumes ... Has shown maturity and toughness ... Combines good footwork with solid technique ... Gives the Hokies some versatility.

Michael Via (r-Sr.) – A talented and valuable player who has been plagued by injuries ... Joins Andrew Miller as the only current Tech offensive linemen with a collegiate start ... Played most of last season with a torn ACL ... Missed spring workouts ... Can play any of the line positions ... Coaches will see where he can best help the team.

# **RIGHT GUARD**

**Brent Benedict (r-So.)** – Heads into August as the leading candidate for the starting spot ... Has great work habits ... Is ready to go in the run game but still needs to improve in the pass protection phase ... A highly regarded transfer from the University of Georgia.

**Laurence Gibson (r-So.)** – Was in the competition for the starting job during the spring ... Brings a lot

of length to the position ... Has the physical tools but hasn't quite been able to get over the hump ... Will get another shot in August.

# RIGHTTACKLE

**Vinston Painter (r-Sr.)** – Took over as the starter in the spring ... Has not been on the field in many live, first-team situations, but his hard work off the field has helped put him in a leadership role ... Got a lot of reps and direction during the spring ... Really improved in his run blocking ... Is motivated to have a good season.

Jake Goins (r-Fr.) – Has natural ability but is not playing as fast as he needs to ... That should improve as he continues to get a better feel for the offense ... Needs to use the summer to get bigger, faster and stronger ... Will battle for a backup role in August.

# COACH NEWSOME ON THE OFFENSIVE LINE:

"It was a new group out there in the spring. We had some guys coming off injuries and we had some guys who hadn't been out there, but we always played to the whistle. We created a tempo getting to the line of scrimmage and sped that tempo up. I think we played harder throughout the spring. Our blitz pick-up was better, our protection of the quarterback was better and we were able to run the football some. I knew it would take a little time, but they gelled as a unit."

# RETURNERS

No.	Name	Cl.	Pos.	
64	Matt Arkema	r-So.	0G	
	Tyler Barfield	r-Jr.	0G	
54	Nick Becton	r-Sr.	0T	
55	Brent Benedict	r-So.	0G	
79	Caleb Farris	So.	C/0G	
61	Darian Fisher	r-Jr.	OT	
63	Laurence Gibson	r-So.	0G	
70	Jake Goins	r-Fr.	0T	
	Marcus Mapp	r-Fr.	0T	
74	Andrew Miller	r-Jr.	С	
71	Vinston Painter	r-Sr.	0T	
69	Mark Shuman	r-So.	0T	
67	Michael Via	r-Sr.	C/0T	
76	David Wang	r-Jr.	0G	

# NEWCOMERS

Name	Cl.	Pos.
Augie Conte	Fr.	OT
Adam Taraschke	Fr.	OT
Jack Willenbrock	Fr.	OG/C

# RECEIVERS & TIGHT ENDS

# SPLIT END

**D.J. Coles (Sr.)** – Is expected to be one of the Hokies' top offensive weapons in 2012 ... Did not see contact work during the spring after injuring his knee late in the fall ... Is on pace to return to action ... Had a personal-best 36 catches for 480 yards and three touchdowns in 2011 ... Team needs him back in shape and running full speed.

**Dyrell Roberts (r-Sr.)** – With Coles out, moved to split end and picked up a lot of valuable reps during the spring ... Has missed parts of the past two seasons due to injuries, but has played in a lot of big games for the Hokies ... A playmaker with all the skill sets ... Coaches are happy to have him back as both a player and a leader.

**Corey Fuller (r-Sr.)** – Was named the most improved offensive player of the spring ... Has good size and speed ... Showed he can step up and be productive, he just needs to focus on doing it on a regular basis ... If so, he will be in the receiving rotation.

Kevin Asante (r-Fr.) – A young player who has shown good promise ... Works hard and can really run ... Brings a physical presence to the position ... Still has some work to do on route running and perimeter blocking, but has a chance to contribute early.

# FLANKER

**Marcus Davis (r-Sr.)** – The No. 1 guy ... A playmaker who is big, fast, physical and athletic ... Had 30 catches and a team-best 17 yards per catch average in 2011 ... Tied for the team lead with five TD receptions ... Must take a leadership role and be focused and consistent.

**Demitri Knowles (r-Fr.)** – Brings a lot of bigplay capabilities to the offense and special teams ... Showed some consistency and great effort during the spring ... Must continue working on his blocking and his route running ... Has a chance to play a big role ths fall.

# COACH SHERMAN ON THE WIDE RECEIVERS:

"This summer is going to be big from a physical standpoint in the weight room, but even more importantly for working on the timing with Logan (Thomas) and the quarterbacks and getting a little more consistency in the passing game. That is an area we are going to need to improve on this summer and in preseason camp. These guys are hungry and are buying into the approach we are trying to take offensively this coming year. I like where we are; I like where we are headed. The expectations are high and they understand what it takes to play at a high level."

# **TIGHT END**

**Eric Martin (Sr.)** – The Hokies' most experienced tight end ... Brings toughness to the position ... Was the No. 2 tight end each of the past two seasons ... A solid player the coaches can dependable on.

**Randall Dunn (r-Sr.)** – Brings a dimension to the position that the coaches like ... Is athletic and runs well ... Still has good ball skills from his wide receiver days ... Has made the adjustment to the position and earned the right to compete for the starting job.

**Ryan Malleck (So.)** – Coaches really like his frame and potential ... Still has some work to do, but catches the ball well and brings something to the running game with his size ... Will look to improve his footwork over the summer and battle for playing time in August.

# COACH STINESPRING ON THE TIGHT ENDS:

"Overall, I was pleased with the spring, but I know we can get to another level in terms of our play. Each guy was inconsistent at times, but also at times played to the level I thought they could get to in terms of helping us win. We had to build a foundation by each guy playing to his strength and developing his confidence. Now we are ready to start building on what we accomplished. We need to expand on the diversity within the group and I believe we will. The starting job is wide open. We have capable candidates, but I would like to see somebody separate himself from the pack."

# HEADLINES

Key Losses: split end Jarrett Boykin; flanker Danny Coale; tight end Chris Drager

Key Returnees: split end D.J. Coles; flanker Marcus Davis; flanker Dyrell Roberts

Boykin and Coale departed ranked No. 1 and No. 2, respectively, in career pass receptions at Virginia Tech. Coles and Davis combined for 66 catches and eight TDs last season, while Roberts is a proven playmaker who returns after missing all but three games last season due to injury.


**Point of Interest:** The graduation of Drager left a void at tight end that led to good competition but no resolution during the spring. **Eric Martin** and **Randall Dunn** lead the way heading into preseason practice, but whoever shows the most versatility when the competition resumes is likely to get the nod.

**Player to Watch:** Redshirt freshman **Demitri Knowles** has shown the explosiveness and speed that the Hokies are looking for. He could be a big part of the offense and special teams this fall.

No.	Name	Class	Pos.
19	Kevin Asante	r-Fr.	SE
82	Willie Byrn	r-So.	FL
18	D.J. Coles	Sr.	SE
7	Marcus Davis	r-Sr.	FL
9	Randall Dunn	r-Sr.	ΤE
83	Corey Fuller	r-Sr.	SE
48	George George	r-Sr.	ΤE
80	Demitri Knowles	r-Fr.	FL
88	Ryan Malleck	So.	ΤE
86	Eric Martin	r-Sr.	ΤE
	David Mellstrom	r-Fr.	FL
81	Duan Perez-Means	r-So.	ΤE
33	Darius Redman	r-Fr.	ΤE
44	Christian Reeves	r-Fr.	SE
11	Dyrell Roberts	r-Sr.	SE
85	E.L. Smiling	r-So.	SE

# NEWCOMERS

Name	Class	Pos.
Joel Caleb	Fr.	FL
Mark Irick	Fr.	SE
Dakota Jackson	Fr.	TE
Joshua Stanford	Fr.	SE



# RUNNING BACKS & QBS

# HEADLINES

Key Losses: tailback David Wilson; tailback Josh Oglesby

Key Returnees: quarterback Logan Thomas; fullback Joey Phillips

With Wilson gone to the NFL early and Oglesby having graduated, the Hokies have a lot of new faces at the tailback spot. Not so at quarterback, where Thomas had a record-setting first season, or at fullback, where Phillips is a veteran.

Point of Interest: Michael Holmes earned the top spot at tailback during the spring, leaving an interesting pool of talent for the remaining spots. Senior bruiser Martin Scales and speedy true freshman J.C. Coleman made good impressions during the spring and will be joined in August by some highly touted newcomers. Tony Gregory, who sat out the spring, could also be in the mix.

**Player to Watch:** Redshirt freshman **Michael Holmes** showed consistency and playmaking ability on the way to winning the tailback job in the spring.

# TAILBACK

Michael Holmes (r-Fr.) – Has a firm hold on the tailback job after being named the top offensive newcomer of spring practice ... Showed consistency, a great work ethic and toughness ... Studies the game to try and get better ... Has a knack for making plays ... Possesses good vision and the ability to make a cut and get upfield in a hurry ... Will be hard to beat out in August.


Martin Scales (r-Sr.) – His switch from fullback to tailback during the spring was a good move ... Brings another dimension to the position with his size and bruising north-south style of running ... Will continue to get better at the position.

J.C. Coleman (Fr.) – Entered school straight from high school in January ... Showed maturity beyond his years ... Made plays and got better ... Is tough and fast ... Will need to get stronger and be able to hold up between the tackles ... Has the right approach to succeed.

# FULLBACK

Joey Phillips (r-Sr.) – Started last season and did an outstanding job ... Is experienced and smart ... Doesn't miss assignments ... Is a physical blocker ... A weight room warrior with a great work ethic ... Had the top power clean on the team during the offseason ... Also contributes on special teams.

**Riley Beiro (r-So.)** – Got a lot of reps during the spring and took a step forward ... Has what you



are looking for from the fullback standpoint ... A tough guy who will compete and battle you every step ... A Super Iron Hokie in the weight room.

# **COACH SHANE BEAMER** ON THE RUNNING BACKS:

"I'm pleased with the group overall, I thought the spring was really productive. I think that we've got guys that complement each other well. The concern is just the lack of experience at tailback. We've got a lot of guys in that meeting room who have never played in a college football game or carried the ball in a college football game. We have to try to identify who our top three or four guys are going to be early in the preseason and give them the work and see what comes out of it. As for fullback, fullback is good. I think with the group we have, we can keep them on the field and be able to do some different things with them, like we have done in seasons past."

# QUARTERBACK

**Logan Thomas (r-Jr.)** – Finds himself surrounded by a lot of new faces with only two returning starters joining him from last year's offense ... Spent much of the spring making the adjustment to the new cast ... Is coming off of a record-setting first season as a starter ... Posted a Tech season record 3,482 yards of total offense and registered the second highest single-season passing total for a Hokie with 3,013 yards ... Tossed 19 TD passes

# RETURNERS

No.	Name	Class	Pos.
32	Riley Beiro	r-So.	FB
4	J.C. Coleman	Fr.	TB
39	Daniel Dyer	r-So.	TB
	Greg Gadell	r-So.	FB
22	Tony Gregory	r-Jr.	TB
12	Trey Gresh	r-So.	QB
46	Griffin Hite	r-Fr.	FB
	Justus Hoffmann	r-Fr.	FB
20	Michael Holmes	r-Fr.	TB
6	Mark Leal	r-So.	QB
45	Joey Phillips	r-Sr.	FB
	Brian Rody	r-Fr.	QB
25	Martin Scales	r-Sr.	TB
	T.J. Shaw	r-Fr.	QB
	Maurice Taylor	r-Fr.	TB
3	Logan Thomas	r-Jr.	QB
	NEWCON	/ERS	5

Name	Class	Pos.
Trey Edmunds	Fr.	TB
Drew Harris	Fr.	TB
Chris Mangus	Fr.	TB
Brenden Motley	Fr.	QB
Jerome Wright	Fr.	ТВ

and ran for 11 more ... Is big and strong ... Makes good decisions and remains poised under pressure ... Was named the offensive MVP of spring practrice ... A year ago, his experience was a weakness, now it is one of his strong points.

Mark Leal (r-So.) – Missed a portion of spring practice due to a respiratory illness ... Was in all the team meetings so coaches feel they can get him caught up when practice resumes ... Did a good job adjusting to the Tech system last season ... His understanding of the passing game, poise and demeanor are real assets ... The coaches have confidence in his ability to do the job.

# COACH O'CAIN ON THE QUARTERBACKS:

"Overall, I feel good. We didn't get to accomplish everything that we wanted to in the spring, mainly because Mark Leal missed the last part of practice, but I was very pleased with the progress that Logan (Thomas) made. I thought he picked up where he left off in the fall. We've changed a few things and obviously don't have the same set of receivers out there, so it took him a few days to get adjusted, but I think he got better every day. We've still got a lot of work to do, particularly in the timing of the passing game with quite a few new receivers in the mix. Come August, it will be critical that we get everybody on the same page."

# DEFENSIVELINE

# HEADLINES

Key Losses: none

Key Returnees: tackle Antoine Hopkins; tackle Derrick Hopkins; end James Gayle; end J.R. Collins

Not only do all four starters return, so do the top four backups, including **Luther Maddy** who started seven games last year as a true freshman when **Antoine Hopkins** was lost due to a knee injury.

**Point of Interest:** After returning just one starter on the D-line last year, the top eight return this fall. However, that doesn't mean there won't be any challenges from new faces. Expect redshirt freshmen **Dadi Nicolas** and **Kris Harley** to battle for playing time at end and tackle, respectively.

**Player to Watch**: Tech's coaches have been waiting for talented end **Zack McCray** to let himself go. This may be the season, as McCray showed the physical side that had been missing, while playing well at both end and tackle during the spring.

# END

James Gayle (r-Jr.) – A dynamic football player who gets noticed on the field ... Has high expectations after being named second-team All-ACC in his first season as a starter ... Tied for sixth in the league in sacks with seven last season ... His 12.5 tackles for loss were second-best on the team ... Could become one of the nation's top defenders if he stays healthy.

**J.R. Collins (r-Jr.)** – A very productive performer who plays with a lot of emotion ... Is physical and chases down plays ... Started 13 games at end last season and started at tackle in the win over Georgia Tech ... Led the defensive line in tackles with 57 and the team in QB hurries with 29.

**Tyrel Wilson (r-Jr.)** – Showed a tremendous amount of toughness getting through spring and improving despite a severely strained hamstring ... Played a key role in the defense's success last fall ... Stepped in and started two games when needed ... Will battle for playing time.

Zack McCray (r-So.) – Will likely see playing time at both end and tackle ... Showed he could handle that during the spring ... Plays hard and has gotten more physical ... Could still use a little more weight.

**Dadi Nicolas (r-Fr.)** – Was in the conversation for the most improved player of the spring ... Has a lot of potential and room for growth, but is extremely raw ... Combines an outstanding work ethic with excellent speed ... Could be in the mix in August.

# TACKLE

Antoine Hopkins (r-Sr.) – A two-year starter who is a force in the middle ... Missed the last

nine games in the fall with a knee injury and sat out spring practice ... Will use the summer to get back in shape ... Can expect some competition when he returns.

**Derrick Hopkins (Jr.)** – Started every game in 2011 ... Played great but seldom got to rest due to depth issues ... Got worn down at times ... Should benefit from playing fewer snaps this fall ... Strong against the run but needs to get after the passer more ... A key player on the D-line.

# RETURNERS

No.	Name	Class	Pos.
87	Dewayne Alford	Fr.	DE
42	J.R. Collins	r-Jr.	DE
99	James Gayle	r-Jr.	DE
97	Kris Harley	r-Fr.	DT
56	Antoine Hopkins	r-Sr.	DT
98	Derrick Hopkins	Jr.	DT
92	Luther Maddy	So.	DT
96	Corey Marshall	So.	DT
95	Zack McCray	r-So.	DE
90	Dadi Nicolas	r-Fr.	DE
91	Matt Roth	r-Fr.	DE
93	Justin Taylor	r-Fr.	DE
	Ross Ward	r-Fr.	DT
66	Tyrel Wilson	r-Jr.	DE

# **NEWCOMERS**

Name	Class	Pos.
Woody Baron	Fr.	DT
Seth Dooley	Fr.	DE
Ken Ekanem	Fr.	DE
Jarontay Jones	Fr.	DE
Alston Smith	Fr.	DT
Nigel Williams	Fr.	DT


Luther Maddy (So.) – Burst on the scene as a freshman, starting seven games after Antoine Hopkins was injured ... Got better each time out ... Played well in the Sugar Bowl ... Capped the year by being named the most valuable defensive performer in spring practice ... Is disruptive in the middle ... Will be hard to keep out of the lineup.

**Corey Marshall (So.)** – Moved from end to tackle when injuries struck last year ... Started a game and gave the team a boost ... Will likely see some action at both spots this fall ... Is athletic and runs well.

**Kris Harley (r-Fr.)** – A highly regarded player who learned the importance of preparation during a redshirt season ... Got in shape and had a strong spring showing ... Put himself in position to play an important role this fall.

# COACH WILES ON THE DEFENSIVE LINE:

"We need to be better than we were last year, and I'll be disappointed if we're not. I think right now we have five true defensive tackles with Antoine Hopkins included in that group. We're expecting him to come back full speed and we've explained to him the importance of his summer preparation because we are going to start the best guys. I'm looking to play two groups and play them 35-40 plays each, especially at tackle. It may not be that equal at end where we have a little bit bigger drop-off between our ones and twos right now. We're trying to get our best, fastest, athletic guys and put them in a position to get on the field where we can really maximize our personnel and keep them fresh."



# LINEBACKERS

# MIKE

Bruce Taylor (r-Sr.) - As good a defensive player as there is in the ACC when he's healthy ... Missed the last six games of the 2011 season and spring practice with a foot injury ... Can help the Hokies be really good if he returns and plays at the level he was playing before the injury ... Is big, tough and athletic ... Plays with great instincts and speed ... A key player for the Hokies.

Jack Tyler (r-Jr.) - Took over the starting duties for the final six games last season ... Played extremely well ... Has great vision and instincts ... Performed at a high level while getting the bulk of the reps in the spring ... A proven player at the position.

# BACKER

Tariq Edwards (r-Jr.) - Coaches think he is a star in the making ... Was very productive while starting every game last fall ... Had 71 tackles, including 11.5 for losses ... Hokies need him back at full speed after missing spring practice ... Is a perfect fit for the backer position.

Chase Williams (r-So.) - Got all the first team snaps at backer during the spring ... Stepped up and improved every day ... Possesses playmaking abilities and a tremendous football IQ ... Plays hard ... Has the coaches' trust ... Gives the Hokies quality depth at the position.

# COACH FOSTER ON THE INSIDE LINEBACKERS:

"Linebacker-wise, there should be some great battles. Obviously, we've got to get Bruce (Taylor) back full speed and we've got to get Tarig (Edwards) back full speed. If those guys do that, I think they can both be as good of linebackers as there are in the ACC. I really like the the improvement and development of Jack Tyler and Chase Williams during the spring. I think those two guys really performed at a high level and will give us quality depth."

	RETURNE	RS	
o.	Name	Class	Pos.
1	Derek DiNardo	r-So.	ILB
24	Tariq Edwards	r-Jr.	ILB
3	Jeron Gouveia-Winslow	r-Sr.	OLB
7	Brian Laiti	r-So.	ILB
51	Bruce Taylor	r-Sr.	ILB
	Josh Trimble	r-Fr.	ILB
28	Alonzo Tweedy	r-Sr.	OLB
8	Jack Tyler	r-Jr.	ILB
37	Ronny Vandyke	r-Fr.	OLB
	D.J. Ward	r-Fr.	ILB
86	Chase Williams	r-So.	ILB
	NEWCOME	RS	

Name	Class	Pos.
Deon Clarke	Fr.	ILB
Trey Edmunds	Fr.	ILB
Dahman McKinnon	Fr.	OLB
Devin Vandyke	Fr.	ILB

# WHIP

Jeron Gouveia-Winslow (r-Sr.) - Has opened the past two seasons as the starter at whip linebacker. posting 12 starts at the position ... Will have to battle for the job this fall after missing the last half of the 2011 season and the majority of spring practice with a foot injury ... His experience and football savvy make him a big plus for the Hokies.

Alonzo Tweedy (r-Sr.) - Took over the first-team duties during in the spring and made the most of it ... Showed his playmaking ability and made a big improvement in understanding the defense ... Has all the intangibles you want at whip ... Took ownership of the position and will try to keep it.

Ronny Vandyke (r-Fr.) - A big, physical player who brings the total package to the position ... Makes overall preparation for a game and gets involved in every part ... Can create mismatches ... Is expected to get reps throughout the season.

# COACH BROWN ON THE WHIP LINEBACKERS:

"I'm excited about the position as a whole. We will have two experienced seniors coming in ready to play and I think both of those guys - Alonzo Tweedy and Jeron Gouveia-Winslow – can help contribute and be factors at the position. I'm also excited about the

# HEADLINES

Key Loss: mike linebacker Barquell Rivers

Key Returnees: mike linebacker Bruce Taylor; mike linebacker Jack Tyler; backer Tariq Edwards; whip linebacker Jeron Gouveia-Winslow

All three returning starters – Taylor, Edwards and Gouveia-Winslow - missed spring practice due to injuries, but the Hokies turned it into a positive by developing some much-needed depth at all three spots.

Point of Interest: Starter Jeron Gouveia-Winslow returns at whip linebacker after missing spring practice, but with Alonzo Tweedy and Ronny Vandyke both coming off outstanding spring performances, holding on to the top spot will become a lot harder.

Player to Watch: The coaches feel Bruce Taylor is as good a defensive player as there is in the ACC, and if he can get back from his injury and perform at that level, he can help the Tech defense be really good.

depth that Ronny Vandyke brings to the position. As a group, we want to help the defense get back to where it has been, being a play-making, exciting defense with the whip position being a major factor in the whole game plan."



2012 VIRGINIA TECH FOOTBALL

No

4

2

4

4

5

2

5

3

# DEFENSIVE SECONDARY



# CORNERBACK

**Kyle Fuller (Jr.)** – Has a skill set to do almost anything you ask for in the secondary ... Is slated to start at a cornerback spot this fall after excelling primarily as the nickel back the past two seasons ... A good tackler who is smart and can play man coverage ... Coaches are hoping he can become a lockdown corner.

Antone Exum (r-Jr.) – After starting 18 games at safety over the past two seasons, was moved to corner as part of a spring experiment ... Adjusted so well he will remain there ... Did a great job in the coverage and mental aspects ... Was also very physical ... Coaches want to turn him loose and let him play.

**Donaldven Manning (Fr.)** – Joined the team in January straight out of Miami Central High School ... Showed he was ahead of the curve for a true freshman ... Plays a lot bigger than his size and has good instincts ... If he continues his progress, he will be the third corner ... Coaches are confident he can step in and be solid.

# FREE SAFETY

**Detrick Bonner (r-So.)** – Switched from corner to safety during spring workouts ... Picked up the mental aspect quickly and moved into the top spot ... A communicator and take-charge guy ... Made plays in coverage and was physical against the run on the way to being named the most improved offensive player of the spring.

**Boye Aromire (So.)** – Played a limited roll on special teams and in the secondary as a true

freshman in 2011 ... Came on strong during the spring and earned a chance to play ... Took control from a communication standpoint and got players lined up ... Heads into August as the top backup at both safety spots.

# ROVER

**Kyshoen Jarrett (So.)** – Worked at both safety spots during the spring after seeing limited action at cornerback in 2011 ... Was inconsistent at times but coaches feel he will be fine when he's concentrating solely on the rover spot this fall ... Is physical enough to play safety ... Also a potential punt returner.

**Michael Cole (r-Fr.)** – A hard worker who runs well and exhibits toughness ... Has gotten a look at both safety spots but his progress has been hampered by nagging injuries ... Is scheduled to be a backup at rover when practice resumes.

# COACH GRAY ON THE SECONDARY:

"Going into spring practice, we moved Antone (Exum) to cornerback and Detrick Bonner and Kyshoen Jarrett to safety. I liked the progression that those guys made, along with Kyle (Fuller) playing corner the whole spring. The moves worked out positive for us so we'll go into the fall leaving things as they are. When we come back, we still want to get the chemistry of the first group to become second nature. We had the spring but we

# HEADLINES

Key Losses: cornerback Jayron Hosley; cornerback Cris Hill; free safety Eddie Whitley

Key Returnees: cornerback Kyle Fuller; safety Antone Exum

Many feel Fuller was the Hokies' top defensive player last season. He led the team in tackles for loss with 14.5 and was fourth in total tackles with 65. Exum was the team's leading tackler with 89, while starting every game at safety.

**Point of Interest:** The coaches experimented with the secondary during the spring, moving safety **Antone Exum** to cornerback and corners **Detrick Bonner** and **Kyshoen Jarrett** to the safety positions. The results were extremely positive, giving the Hokies a new-look secondary with Bonner at free safety, Jarrett at rover and Exum at corner along with **Kyle Fuller**.

**Players to Watch:** Sophomore **Boye Aromire** and true freshman **Donaldven Manning** will be playing important roles as the top backups at the safety and cornerback spots, respectively.

still have three guys who have changed positions, so you want to get them solidified before that first game. We also want to build flexibility and depth. Right now, our third corner is Donaldven Manning who had a good enough spring that I feel he would be able to step in and be solid for us. We are going to have to count on an incoming freshman to be a fourth corner."

# RETURNERS

No.	Name	Class	Pos.
13	Boye Aromire	So.	FS/R
8	Detrick Bonner	r-So.	FS
40	Wiley Brown	r-Sr.	ROV
	Nick Bush	r-Fr.	FS
	Chris Caver	r-So.	СВ
2	Michael Cole	r-Fr.	ROV
1	Antone Exum	r-Jr.	СВ
17	Kyle Fuller	Jr.	СВ
	Carl Jackson	r-So.	СВ
34	Kyshoen Jarrett	So.	ROV
30	Donaldven Manning	Fr.	СВ
	Scott Rolin	r-Fr.	FS

# **NEWCOMERS**

Name	Class	Pos.
Desmond Frye	Fr.	FS
Der'Woun Greene	Fr.	CB/S
Donovan Riley	Fr.	СВ
Davion Tookes	Fr.	СВ
Der'Woun Greene Donovan Riley	Fr. Fr.	CB/S CB

# SPECIALTEAMS

# HEADLINES

Key Losses: kickoff man Justin Myer; snapper Collin Carroll; punt returner Jayron Hosley; kickoff returner David Wilson

### Key Returnees: kickoff returner Dyrell Roberts

The Hokies' special teams suffered through an uncharacteristic season that saw inconsistency permeate the kicking game. When spring practice failed to offer any comfort, Coach Frank Beamer made improved kicking a priority for the preseason.

**Point of Interest:** The emphasis on improving the overall kicking game will bring some talented newcomers to the mix in August, making for plenty of healthy competition for the starting jobs.

**Player to Watch: Michael Branthover** was pressed into action for seven games last season as a true freshman but could never get into a rhythm. He has the leg and talent needed as both a punter and kicker and will head into August as the top returning candidate at both spots.

# PLACE-KICKER

**Michael Branthover (So.)** – Competed for all three of the kicking jobs last season as a true freshman ... Has a strong leg, but could never show enough consistency to win the place-kicking duties ... Served as the starting punter for seven games ... Kicked during the spring, making one of three field goal tries during scrimmages ... Will get another chance when practice resumes in August.

**Conor Goulding (r-So.)** – Will concentrate on his place-kicking after also competing as a punter the past two falls ... Gets the ball up in the air quickly, but needs to get a more consistent flight ... Made five of six field goal tries during spring scrimmages, with a long of 42 ... Summer will be important.

# PUNTER

Michael Branthover (So.) – Took over the punting duties after five games last season ... Boomed a 75-yard punt against Duke that tied for the second longest in school history ... Kicked in seven games averaging 36.6 yards on 25 punts ... Showed talent but battled inconsistency all season ... Averaged 38.9 yards on eight punts during spring scrimmages.

**Ethan Keyserling (r-So.)** – Has a strong leg ... Was in the mix last season but couldn't find the needed consistency ... Finished the spring with 38.3-yard average on six punts during scrimmages ... Had a long punt of 61 yards ... Will rejoin the competition in August.

**Scott Demler (r-Sr.)** – Opened the 2011 season as the Hokies' starting punter ... Saw action in the first five games, averaging 33.1 yards on 23 kicks ... Dressed for several games while sharing the backup punting duties in 2010.

# SNAPPER

**Joe St. Germain (r-So.)** – The leading candidate for the starting job after serving as the backup to starter Collin Carroll the past two seasons ... Has good skills and coverage ability ... Missed some time in spring but will be ready to go in August.

**Lukas Stump (r-So.)** – Another candidate with promise ... Has benefited from his work in the strength and conditioning program ... Coverage ability is a plus, but consistency will be the key.

# HOLDER

Trey Gresh (r-So.) – Returns as the starter after handling all of the snaps on placements last season ... Mark Leal will handle the backup duties.

# RETURN MEN


Dyrell Roberts (r-Sr.), Kyshoen Jarrett (So.), Kyle Fuller (Jr.), Demitri Knoles (r-Fr.), Antone Exum (r-Jr.), Tony Gregory (r-Jr.) – Roberts is Tech's alltime leader in kickoff returns and wants to give punt returning a try ... Roberts has averaged 25.9 yards per return on kickoffs ... Gregory, who is coming off knee surgery, is the only other candidate with collegiate experience, having returned 17 kickoffs last season for an average of 19.7 yards ... Knowles and Exum are slated to work on kickoffs, while Jarrett and Fuller handle punts ... Another player who will likely get a look on punt returns is **Willie Byrn** (r-Fr.).

# COACH FRANK BEAMER ON THE SPECIAL TEAMS:

"You talk about a priority, getting our special teams established early in preseason practice is really going to be a priority. We haven't had a season, special teams-wise, quite like last season. The thing that has been disappointing is that we've really got good kickers, but no one in the group has really taken over being that consistent guy that you look for. I think a large group of our special teams candidates could be people who just graduated from high school. We have some candidates coming in here snapping-wise, punting-wise and field goal-wise who are very talented."

# RETURNERS

Pos.	No.	Name	Class	Pos.
LS	12	Trey Gresh	r-So.	Н
P/K		Ethan Keyserling	r-So.	Р
Р	65	Joe St. Germain	r-So.	LS
PK		Lukas Stump	r-So.	LS
	LS P/K P	LS 12 P/K P 65	LS 12 Trey Gresh P/K Ethan Keyserling P 65 Joe St. Germain	LS 12 Trey Gresh r-So. P/K Ethan Keyserling r-So. P 65 Joe St. Germain r-So.



2012 VIRGINIA TECH FOOTBALL

# DEPTH CHART

### **OFFENSE** (Multiple)

- SE\* 18 D.J. Coles (6-3, 216, Sr.) **OR** 
  - 11 Dyrell Roberts (6-2, 188, r-Sr.)
  - 83 Corey Fuller (6-2, 191, r-Sr.)
- LT 54 Nick Becton (6-6, 328, r-Sr.)
- 69 Mark Shuman (6-7, 322, r-So.) LG 76 David Wang (6-1, 286, r-Jr.)
- 64 Matt Arkema (6-3, 285, r-So.) C 74 Andrew Miller (6-4, 300, r-Jr.)
- 79 Caleb Farris (6-3, 310, So.)
- RG 55 Brent Benedict (6-5, 311, r-So.)
- 63 Laurence Gibson (6-6, 312, r-So.)
- RT 71 Vinston Painter (6-6, 304, r-Sr.) 70 Jake Goins (6-5, 291, r-Fr.)
- TE 86 Eric Martin (6-2, 264, Sr.) OR
   9 Randall Dunn (6-2, 244, r-Sr.)
   88 Ryan Malleck (6-4, 250, So.)
- QB 3 Logan Thomas (6-6, 262, r-Jr.)
- 6 Mark Leal (6-0, 212, r-So.)
- FB 45 Joey Phillips (5-11, 233, r-Sr.)
- 32 Riley Beiro (5-9, 232, r-So.) TB 20 Michael Holmes (5-11, 208, r-Fr.)
- 25 Martin Scales (5-11, 208, I=1.) 25 J.C. Coleman (5-7, 176, Fr.)
  - 7 Marcus Davis (6-4, 228, r-Sr.)
- 80 Demitri Knowles (6-0, 174, r-Fr.)

\*Projected starter D.J. Coles missed spring practice

### **DEFENSE (4-3)**

FL

- DE 99 James Gayle (6-4, 250, r-Jr.) 66 Tyrel Wilson (6-1, 220, r-Jr.)
- DT 98 Derrick Hopkins (6-0, 305, Jr.)
- 96 Corey Marshall (6-1, 250, So.)
- DT\* 56 Antoine Hopkins (6-1, 318, r-Sr.) **OR** 92 Luther Maddy (6-1, 288, So.)
- 97 Kris Harley (6-0, 283, r-Fr.) DF 42 J.R. Collins (6-2, 252, r-Jr.)
- DE 42 J.R. Collins (6-2, 252, r-Jr.) 95 Zack McCray (6-5, 245, r-So.)
- OLB 43 Jeron Gouveia-Winslow (6-2, 212, r-Sr.) **OR** 28 Alonzo Tweedy (6-2, 189, r-Sr.) 29 Descritterative (6-2, 212, r-Sr.)
- 37 Ronny Vandyke (6-3, 215, r-Fr.) ILB\* 51 Bruce Taylor (6-2, 253, r-Sr.)
- 58 Jack Tyler (5-11, 230, r-Jr.)
- ILB\* 24 Tariq Edwards (6-2, 232, r-Jr.)
- 36 Chase Williams (6-1, 224, r-So.)
- CB 17 Kyle Fuller (6-0, 181, Jr.)
- 30
   Donaldven Manning (5-9, 155, Fr.)

   ROV
   34
   Kyshoen Jarrett (5-10, 188, So.)

   13
   Boye Aromire (6-0, 196, So.) **OR**
  - 2 Michael Cole (6-1, 200, r-Fr.)
- FS 8 Detrick Bonner (6-0, 186, r-So.) 13 Boye Aromire (6-0, 196, So.)
- CB 1 Antone Exum (6-0, 219, r-Jr.) 30 Donaldven Manning (5-9, 155, Fr.)

\*Projected starters Antoine Hopkins (dt), Bruce Taylor (ilb) and Tariq Edwards (ilb) missed spring practice.

# SPECIALISTS

- PK
   Michael Branthover (5-8, 187, So.) Conor Goulding (5-9, 183, r-So.)

   P
   Michael Branthover (5-8, 187, So.) Ethan Keyserling (6-2, 205, r-So.)

   SN
   65
   Joe St. Germain (5-11, 216, r-So.) Lukas Stump (5-11, 202, r-So.)

   H
   12
   Trey Gresh (6-1, 213, r-So.)
- KO Ethan Keyserling (6-2, 205, r-So.) Michael Branthover (5-8, 187, So.)

# LETTERWINNERS & RETURNING STARTERS FOR 2012 (2011 starters listed in **bold**)

# LETTERWINNERS/STARTERS RETURNING (42/12)

# **OFFENSE (20/3)**

	MJE (20/J)		
		2011	Career
Pos	Name	Starts	Starts
WR	D.J. Coles	3	3
WR	†Marcus Davis	8	11
WR	*Dyrell Roberts	0	14
ΤE	Randall Dunn	0	0
ΤE	George George	0	0
ΤE	Ryan Malleck	0	0
TE	Eric Martin	1	2
ТΒ	Daniel Dyer	0	0
ТΒ	Tony Gregory	0	0
FB	Riley Beiro	0	0
FB	‡Joey Phillips	5	5
FB	Martin Scales	0	0
QB	Trey Gresh	0	0
QB	Mark Leal	0	0
QB	Logan Thomas	14	14
0T	Nick Becton	0	0
0T	Vinston Painter	0	0
0G	David Wang	0	0
С	Andrew Miller	14	14
C	Michael Via	0	3
DEFE	NSE (22/9)		
		2011	Career
Pos.	Name	Starts	Starts
DE	@J.R. Collins	14	15
DE	James Gayle	13	15
DE	Zach McCray	0	0
DE	Duan Perez-Means	0	0
DE	Tyrel Wilson	2	2
DT	Antoine Hopkins	5	17
DT	Derrick Hopkins	14	14
DT	Luther Maddy	7	7
DT	Corey Marshall	1	1
ILB	Tariq Edwards	14	14
ILB	Bruce Taylor	8	22
ILB	Jack Tyler	4	5
ILB	Chase Williams	0	0
OLB	Wiley Brown	0	0
OLB	Derek DiNardo	0	0
OLB	Jeron Gouveia-Win	slow 5	12
OLB	Alonzo Tweedy	1	1
ROV	Boye Aromire	0	0
СВ	Detrick Bonner	4	4
СВ	Kyle Fuller	14	20
CB	Kyshoen Jarrett	0	0
FS	Antone Exum	14	19
SPEC	IALISTS (0/0)		
_		2011	Career
Pos.	Name	Starts	Starts

# LETTERWINNERS/STARTERS LOST (21/10)

# **OFFENSE (12/8)**

	NSE (12/8)		
		2011	Career
Pos.	Name	Starts	Starts
WR	Jarrett Boykin	13	45
WR	Danny Coale	14	54
TE	^Chris Drager	12	25
ТВ	Josh Oglesby	0	0
ТВ	David Wilson	14	16
QB	Ju-Ju Clayton	0	0
OT	Blake DeChristopher	14	51
0T	Andrew Lanier	14	29
0G	Jaymes Brooks	14	42
0G	Greg Nosal	14	29
0G	Courtney Prince	0	0
C	Bo Gentry	0	0
DEFE	NSE (9/2)	2011	Career
Pos.	Name	Starts	Starts
DT	*Kwamaine Battle	0	2
DT	Isaiah Hamlette	0	0
DT	Dwight Tucker	0	0
ILB	Barquell Rivers	2	17
OLB	Nick Dew	0	0
ROV	Eddie Whitley	14	28
CB	Cris Hill	5	7
CB	Jayron Hosley	13	, 26
FS	James Hopper	0	0
<b>CDFC</b>			
SPEC	IALISTS (3/2)	0044	<b>C</b>
<b>D</b>	Maura a	2011	Career
Pos.	Name	Starts	Starts
РК	Tyler Weiss	1	1
			h/.
KO SN	Justin Myer Collin Carroll	14 14	54 55

*	a previous	letterman	who	did	not	letter	in	2011	
	u previous	tetterman		unu	1101	<i>icilici</i>		2011	

- † started eight games when the Hokies opened in a 3 or 4 receiver set
- ‡ started all five games when the Hokies opened with a fullback
- @ started one game at defensive tackle

^ includes 11 starts at DE in 2010



**Defensive coordinator Bud Foster** 



Offensive coordinator Bryan Stinespring



The 2012 Virginia Tech Football staff: front row (I-r) - Shane Beamer, Bryan Stinespring, Billy Hite, head coach Frank Beamer, Jim Cavanaugh, Bud Foster, Cornell Brown; middle row (I-r) - John Candelas, Curt Newsome, Mike O'Cain, Charley Wiles, Jimmy Martin, Keith Short, Kevin Hicks, Dr. Mike Gentry; back row (I-r) - Lester Karlin, James Hopper, Dr. John Ballein, Torrian Gray, Brad Bustle, Kevin Sherman, Bruce Garnes, Jarrett Ferguson, Mike Goforth.

# MEET THE COACHES

Dielos

Head coach Frank Beamer enters his 26th season at the helm of the Hokies.

# HEAD COACH FRANK BEAMER

# COACH HAS LED HOKIES TO 19 CONSECUTIVE BOWL APPEARANCES

When Frank Beamer accepted the job as head football coach at his alma mater in 1987, his goal was for the Virginia Tech football program to reach a consistent level of excellence. The Hokies have come a long way since then, and, along the way, Beamer has become one of the most respected and successful coaches on the college football scene. He enters the 2012 campaign -his 26th in Blacksburg – as the winningest active coach in the FBS with 251 career wins.

Under Beamer, Tech football has enjoyed unprecedented success with 19 consecutive bowl appearances, four ACC titles, five ACC Coastal Division crowns, three BIG EAST Conference titles, six BCS appearances, two "major" bowl victories and a trip to the national championship game. Since the beginning of the 1995 season, no team in the FBS has more wins than Virginia Tech, and the Hokies have finished in the Top 20 in 16 of the past 20 seasons, including four top-10 finishes during the last eight years.

The Hokies couldn't have asked for anyone better to guide their football program into the ACC. In 2004 – Tech's first season in the league – Beamer and his staff led a young team picked to finish sixth in the league to an ACC title and a BCS Bowl. That team also won the league's 2004 Fall Sportsmanship Award for football, yet another tribute to the program Beamer and his staff have built. A year later, the Hokies produced an 11-2 record, won the ACC Coastal Division title, earned a spot in the inaugural league championship contest and appeared in a bowl game. Beamer was named the ACC Coach of the Year both seasons.

After the 2006 squad went 10-3 with a bowl appearance, Beamer's 2007 Tech team won the conference title and played Kansas in the Orange Bowl. Beamer was named the 2007 Southeast Coach of the Year by *Sports Unlimited* magazine and was a finalist for both the Paul "Bear" Bryant and Eddie Robinson Coach of the Year awards. The Hokies went 11-3 and finished ninth in the final national polls.

The 2008 season may have been Beamer's finest effort as he took one of the youngest teams in his tenure, played one of the toughest schedules and, despite several setbacks and disappointing losses, led the Hokies to an ACC title and a 20-7 win over Cincinnati in the FedEx Orange Bowl. In 2009, the Hokies kept rolling, winning 10 games including an impressive victory over Tennessee in the Chick-fil-A Bowl.

In 2010, after an unexpected 0-2 start, he

led Tech to 11 wins, an ACC title and a berth in the Discover Orange Bowl to cap off another impressive season. He was also named the winner of the inaugural Joseph V. Paterno Coach of the Year Award, recognizing Beamer for his team's performance on the field, in the classroom and in the community.

Last season, Beamer led the Hokies to 11 wins and an appearance in the ACC Championship Game after capturing another Coastal Division crown. The Hokies finished with an 11-3 overall mark, including a berth in the Allstate Sugar Bowl against Michigan, Tech's eighth "major" bowl game appearance.

Beamer, who was the consensus National Coach of the Year in 1999, is the active leader among Division I FBS coaches in victories with 251 over 31 seasons as a head coach. Now entering his 26th year at the Tech helm, his overall record as the head man of the Hokies stands at 209-98-2. He became Tech's winningest football coach during the 1997 campaign. Counting six years as head coach at Murray State prior to joining the Hokies, Beamer's overall record is 251-121-4.

A spot in the Nokia Sugar Bowl to play top-ranked Florida State for the national championship focused

widespread attention on Virginia Tech and its football program following the 1999 season. Although the Hokies fell short in their bid for the national title, they proved that they belong among the top teams in the college ranks.

For his part in the Hokies' magical 1999 season, Beamer earned eight national coach of the year awards. He was named the Bobby Dodd



Coach of the Year, the GTE Coach of the Year, the Eddie Robinson Coach of the Year, the Paul 'Bear' Bryant Coach of the Year, The Associated Press Coach of the Year, the Walter Camp Football Foundation/*Street & Smith's* Coach of the Year, the Maxwell Football Club Coach of the Year and the Woody Hayes Coach of the Year. He also was named the BIG EAST Conference Coach of the Year for the third time.

# COACH BEAMER'S PROFILE

PERSONAL:				9 (11-1) BIG EAST champion, Sugar Bowl
Born: 10/1	.8/46, Mt. Airy, N.C.		2000	) (11-1) Gator Bowl champion
Hometown	: Hillsville, Va.		2001	1 (8-4) Gator Bowl
Wife: form	er Cheryl Oakley	2002 (10-4) San Francisco Bowl champion		
Children: S	Shane, Casey		2003	3 (8-6) Insight Bowl
			2004	4 (10-3) ACC champion, Sugar Bowl
<b>EDUCATION:</b>				5 (11-2) ACC Coastal champion, Gator Bowl champion
High Scho	<b>ol:</b> Hillsville (1965)		2006	5 (10-3) Chick-fil-A Bowl
College: Vi	irginia Tech (1969)		2007	7 (11-3) ACC champion, Orange Bowl
Postgradua	te: Radford University (1972)		2008	3 (10-4) ACC champion, Orange Bowl champion
2	5 ( )		2009	9 (10-3) Chick-fil-A Bowl champion
PLAYING EXP	PERIENCE:		2010	) (11-3) ACC champion, Orange Bowl
Virginia Te	ch (1966-68)			I (11-3) ACC Coastal champion, Sugar Bowl
5		Record	at Virgin	ia Tech: 209-98-2 (25 years)
COACHING E	XPERIENCE:	Overall	head coa	ching record: 251-121-4 (31 years)
1972	Graduate Assistant, Maryland			
1973-76	Assistant Coach, The Citadel	BOWL/PL	AYOFF E	XPERIENCE:
1977-78	Defensive Coordinator, The Citadel	Player		
	Defensive Coordinator, Murray State		1966	Liberty (Virginia Tech vs. Miami)
	Head Coach, Murray State		1968	Liberty (Virginia Tech vs. Mississippi)
	1981 (8-3)	Coach		
	1982 (4-7)		1979	Division I-AA Playoffs (Murray State, semifinals)
	1983 (7-4)		1993	Independence (Virginia Tech vs. Indiana)
	1984 (9-2)		1994	Gator (Virginia Tech vs. Tennessee)
	1985 (7-3-1)		1995	Sugar (Virginia Tech vs. Texas)
	1986 (7-4-1) Ohio Valley co-champion		1996	Orange (Virginia Tech vs. Nebraska)
Record at	Murray State: 42-23-2 (six years)		1997	Gator (Virginia Tech vs. North Carolina)
			1998	Music City (Virginia Tech vs. Alabama)
1987-	Head Coach, Virginia Tech		1999	Sugar (Virginia Tech vs. Florida State)
	1987 (2-9)		2000	Gator (Virginia Tech vs. Clemson)
	1988 (3-8)		2001	Gator (Virginia Tech vs. Florida State)
	1989 (6-4-1)		2002	San Francisco (Virginia Tech vs. Air Force)
	1990 (6-5)		2003	Insight (Virginia Tech vs. California)
	1991 (5-6)		2004	Sugar (Virginia Tech vs. Auburn)
	1992 (2-8-1)		2005	Gator (Virginia Tech vs. Louisville)
	1993 (9-3) Independence Bowl champion		2006	Chick-fil-A (Virginia Tech vs. Georgia)
	1994 (8-4) Gator Bowl		2007	Orange (Virginia Tech vs. Kansas)
	1995 (10-2) BIG EAST champion, Sugar Bowl champion		2008	Orange (Virginia Tech vs. Cincinnati)
	1996 (10-2) BIG EAST co-champion, Orange Bowl		2009	Chick-fil-A (Virginia Tech vs. Tennessee)
	1997 (7-5) Gator Bowl		2010	Orange (Virginia Tech vs. Stanford)
	1998 (9-3) Music City Bowl champion		2011	Sugar (Virginia Tech vs. Michigan)

Tech won the BIG EAST title in 1995 and 1999 and shared it in '96. Beamer was voted BIG EAST Coach of the Year by the league's coaches each of those seasons.

There have been plenty of other accolades for the Hokies' coach. Prior to the 2005 season, a *Seattle Times* poll of more than 40 coaches voted Frank Beamer as the current head coach for whom they had the most respect. When BIG EAST Conference football celebrated its first 10 years of existence in 2000, Beamer was voted the Coach of the Decade by the league's media. In 1997, he was inducted into The Virginia Tech Sports Hall of Fame.

The rise of the Tech football program has made Beamer a man in demand. It has opened doors to places he may never have dreamed of as a youngster growing up in Southwest Virginia.

In September 2000, Beamer was invited to the White House where he joined a select group that stood in the Rose Garden behind then-President Bill Clinton as he made remarks on the Conservation and Reinvestment Act. Beamer was one of the keynote speakers at the American Football Coaches Association Convention in 2000; and, in April 2001, he joined former Prime Minister of Great Britain Lady Margaret Thatcher as one of the featured speakers at SUCCESS 2001, one of the nation's most popular business seminars.

In April 2004, Beamer was presented with a Humanitarian Award by the National Conference for Community and Justice for his contributions to fostering justice, equity and community in the Roanoke Valley. An avid NASCAR fan, Beamer has been the official starter for races at Bristol Motor Speedway and Richmond International Raceway.

In 1990, Beamer received a new contract and a substantial pay raise. He refused the raise, however, until a time that all classified and faculty employees of the university could have the same opportunity for pay raises. Most state salaries had been frozen at the time. When offered a pay increase in 2006, he did not sign the agreement until his assistant coaches were taken care of first.

Another indication of Beamer's love for the university came on the night he was inducted into The Virginia Tech Sports Hall of Fame. He called it the biggest honor of his entire career. With the induction, he became the first active coach at the university to be honored in that fashion. The 65-year-old Beamer, the first alumnus to guide the Hokies since the 1940s, took over the Tech reins from Bill Dooley in January 1987. He began work a few days after the Hokies had beaten North Carolina State in the Peach Bowl. It took a while for him to get the Hokies moving in the right direction because the football program was hit with NCAA sanctions at the time.

But everything came together in the 1990s. The Techmen finished 9-3 in 1993 after beating Indiana, 45-20, in a wild Independence Bowl game. Tech followed up with an 8-4 season in 1994, losing to Tennessee, 45-23, in the Gator Bowl.

The Tech teams in 1995 and 1996 were among the best in school history. The 1995 team swept the BIG EAST Conference championship outright, and the 1996 club tied for the title with Syracuse and Miami.

The 1995 team was 9-2 during the regular season and then came up with a stirring 28-10 victory over Texas in the Sugar Bowl. The 1996 team went 10-1 during the regular season and lost to powerful Nebraska, 41-21, in the Orange Bowl after giving the Cornhuskers a fierce battle for three quarters.

# STABILITY AT THE TOP EQUALS SUCCESS


One of the keys to the continuing success of Virginia Tech football has been the stability of the program. That stability begins at the top with head coach Frank Beamer, whose 25 years at the Hokie helm have helped the program develop a sense of the stability and consistency currently enjoyed by just a handful of other Division I-A schools. None of the 123 Division I-A head football coaches has been at their current schools consecutively longer than Beamer, who enters his 26th season at the helm of the Hokies.

# **COACHING EXCELLENCE**

Virginia Tech defensive coordinator Bud Foster won the prestigious Broyles Award as the nation's top assistant coach following the 2006 season. Foster was a finalist for the award in 1999, 2001 and 2005. He was also named the No. 1 defensive coordinator in Division I-A by rivals.com prior to the 2005 season.

# THE HIGHEST COMPLIMENT

In a Seattle Times poll of more than 40 Division I-A head football coaches prior to the 2005 season, Virginia Tech's Frank Beamer was picked as the most respected coach among current I-A head coaches.



Coach Frank Beamer reads to youngsters to promote the power of reading and literacy across the commonwealth of Virginia through Herma's Readers, a non-profit organization he formed as a tribute to his late mother, Herma Beamer.



# NCAA LEADERS ACTIVE CAREER COACHING WINS

Minimum five years as FBS head coach; record at four-year colleges only

Coach	School	Years	Won	Lost	Tied
1. Frank Beamer	Virginia Tech	31	251	121	4
2. Mack Brown	Texas	27	227	113	1
3. Chris Ault	Nevada	27	226	103	1
4. Steve Spurrier	South Carolina	22	197	75	2
5. Brian Kelly	Notre Dame	21	187	66	2



Frank Beamer and his wife Cheryl celebrated the marriage of their daughter Casey to former Tech wrestler Canaan Prater earlier this summer.

The Hokies fell to 7-5 in 1997 and were beaten badly by North Carolina in the Gator Bowl, 42-3. But they came right back with a 9-3 mark in 1998 that included an impressive 38-7 victory over Alabama in the inaugural Music City Bowl in Nashville, Tenn.

The two winningest seasons in school history followed in 1999 and 2000 with the Hokies posting back-to-back 11-1 records. Tech registered its first-ever 11-0 regular-season record in '99 before losing its national championship battle with FSU.

In 2000, the Hokies' only blemish was a loss at Miami in the ninth game of the season. Both seasons, Tech climbed as high as No. 2 in The Associated Press poll, finishing No. 2 in '99 and No. 6 in 2000. The Hokies climbed as high as No. 5 in the 2001 AP poll and finished 18th. In 2002, Tech was ranked as high as No. 3 in the AP poll after posting consecutive wins over nationally ranked LSU (14th), Marshall (16th) and Texas A&M (19th). The Hokies' youthful team finished the season ranked 18th.

During the 2003 season, the Hokies ended No. 2 Miami's 39-game regular-season winning streak with a 31-7 victory. The 'Canes were the highest-ranked opponent Tech had ever beaten on the gridiron. The Hokies climbed as high as No. 3 in the polls before falling victim to inconsistent play during the final month of the season. Still, Tech earned eight wins for the 10th time in 11 seasons.

The 2004 season saw the Hokies bounce back to win their last eight games of the regular season, including victories against three nationally ranked teams – No. 6 West Virginia, No. 16 Virginia and No. 9 Miami. Beamer's early Tech teams also registered many exciting victories. One of the most impressive came in 1990 when the Hokies capped the year with a 38-13 victory over arch-rival Virginia. During the 1989 season, Tech knocked off ninthranked West Virginia, 12-10, in Morgantown.

During his undergraduate days at Tech, Beamer started three years as a cornerback and played on the Hokies' 1966 and 1968 Liberty Bowl teams. He received a B.S. in distributive education from Tech in 1969 and a master's in guidance from Radford in 1972. Then came the start of the Beamer coaching career.

He began as an assistant at Radford High School from 1969 through 1971. Then, after one season as a graduate assistant at the University of Maryland, he went to The Citadel where he worked five seasons under Bobby Ross and one year under Art Baker. His last two years at The Citadel, Beamer was the defensive coordinator. In 1979, he went to Murray State as the defensive coordinator under Mike Gottfried. He was named head coach at MSU in 1981 and went on to compile a six-year record of 42-23-2.

The Tech coach was born in Mt. Airy, N.C., and grew up in Hillsville, Va. At Hillsville High, he earned 11 varsity letters as a three-sport athlete in football, basketball and baseball.

Beamer is married to the former Cheryl Oakley of Richmond, Va. They have two children, Shane, a former member of his dad's football team at Tech and now the associate head coach at Virginia Tech; and daughter Casey, a 2003 graduate of Tech. He has two grandchildren, Sutton and Olivia, daughters of Shane and his wife, Emily.


# ACCOMPLISHMENTS

Frank Beamer, the first Tech alumnus to guide the Hokies' football program since the 1940s, has won more games at Tech than any other head football coach. Prior to Beamer, no other grid coach in Virginia Tech history had served more than 10 seasons as head coach. Beamer is also the most-tenured active FBS head coach, having been at his current school consecutively longer than any other coach in the nation.

With last season's visit to the Allstate Sugar Bowl, head coach Frank Beamer has led the Hokies to 19 straight bowl games. The 19 bowl appearances mark a tie for the highest by any active coach, tying him with Texas' Mack Brown.

# NATIONAL COACH OF THE YEAR

Coach Frank Beamer was tabbed the consensus national football coach of the year for 1999 after leading the Hokies to an 11-0 regular season and a berth in the national championship game.



# UNDER THE DIRECTION OF COACH BEAMER AND HIS STAFF, THE HOKIES HAVE ...

- played for the national championship for the first time in school history.
- become one of only three Division I schools to go to bowl games each of the last 19 seasons.
- earned seven conference titles and eight "major" bowl bids in a 17-year span.
- become the only team in the FBS to produce 10 or more wins each of the past eight seasons.
- compiled a school-record streak in the Associated Press Top 25 Poll at 84 consecutive weeks.
- posted 11 wins in a season for the first time.
- registered the program's first back-to-back 11-win seasons.
- produced the school's first 11-0 regular-season record in football.
- averaged 9.7 wins a season over the last 19 years.
- won Sugar Bowl and Orange Bowl titles.
- won four Atlantic Coast Conference titles.
- won an ACC Championship in their first season of competition.
- played in five ACC Championship games.
- produced the ACC Coach of the Year and Player of the Year during their inaugural ACC season.
- been the first team in BIG EAST history to win all the league's major awards in the same season.
- earned the highest national rankings in school football history, including five top-10 finishes and back-to-back top-6 finishes.

- finished in a final Top 25 poll 16 times in the last 19 seasons, including each of the last eight seasons, the longest active streak in the FBS.
- won more games (209) than under any other coaching staff in school history.
- been to four times as many bowl games (19) than under any other staff.
- won more bowl games (8) than under any other coaching staff.
- posted 19 straight seasons of seven or more wins for the first time in school history.
- had 174 of their last 205 games televised (85%).
- compiled a 136-46 record in televised games since the start of the 1995 season.
- blocked more kicks in the 1990s than any other Division I-A team.
- become one of only eight Division I-A schools ever to lead the nation in both scoring offense and defense in the same season.
- had at least one player from every defensive position score a touchdown.
- produced a No. 1 pick in the National Football League draft.
- had 76 players taken in the NFL Draft and more than 170 players sign with NFL teams.
- had two players who entered the program as walk-ons drafted in the top four rounds of the NFL draft.
- had 18 different players earn AP All-America honors over the last 14 seasons.
- had players win 15 major conference individual awards in the last 14 years, including three in 2011.

# FOR INFORMATION ON BEAMERBALL SEE PAGE 144-146

# BILLY HITE

# ASSISTANT TO THE HEAD COACH AND SENIOR ADVISOR



Long-time assistant coach Billy Hite, who helped develop 28 running backs who have gone on to sign with NFL teams, continues in the role he moved into prior to the 2011 season as the assistant to the head coach and senior advisor of the staff. This move came after 34 seasons on the Tech coaching staff and his 10 years as the Hokies' associate head coach.

While the running backs coach, Hite helped produce nine of Virginia Tech's top 11 career rushing leaders and he was on the sidelines for more Virginia Tech football games than any other coach. He continues to be there on game days in his new role.

Hite came to Blacksburg as a member of Bill Dooley's football staff in 1978. He served as a recruiter and head jayvee coach his first two years, then took over as the offensive backfield coach in charge of tailbacks and fullbacks in 1980. He had been coaching Tech's running backs up until his promotion last February. Hite remained at Tech when Frank Beamer took over in 1987 and was elevated to the position of assistant head coach by Beamer the following year. He was promoted to the new position of associate head coach in December 2000. In 1989, Hite filled in as the acting head coach when Beamer was sidelined following coronary angioplasty surgery and had to miss a home game versus Tulane. Hite didn't let the program down as he led the Hokies to an emotional 30-13 victory.

Hite's first tailback in 1980, Cyrus Lawrence, went on to establish Tech season and career marks for rushing yards. During the mid-1980s, Hite was credited with the development of Tech's famed "Stallions" backfield that featured Maurice Williams and Eddie Hunter.

In 2000, tailback Lee Suggs shattered school and BIG EAST Conference scoring records on the way to leading the nation in touchdowns and scoring. Suggs, who also led the conference in rushing, was selected the Co-BIG EAST Offensive

# THE BILLY HITE FILE

#### PERSONAL

Born: 4/28/51, Washington, D.C. Hometown: Hyattsville, Md. Wife: former Anne Heen Children: Kirsten, Bryn, Griffin

#### EDUCATION

High School: DeMatha High School (1969) College: University of North Carolina (1974)

# PLAYING EXPERIENCE

North Carolina (1970-73)

### COACHING AND ADMINISTRATIVE EXPERIENCE

- 1974-77 North Carolina (running backs)
- 1978-87 Virginia Tech (running backs)
- 1988-00 Virginia Tech (assistant head coach and running backs)
- 2001-10 Virginia Tech (associate head coach and running backs)
- 2011- Virginia Tech (assistant to the head coach and senior advisor)

Player of the Year.

During the 2001 season, with Suggs sidelined by an injury, true freshman tailback Kevin Jones came on to lead the team in rushing and set a Tech record for rushing yards by a freshman. Jones was named the BIG EAST Rookie of the Year.

In 2002, Suggs and Jones combined to become the most productive Tech twosome ever in terms of single-season rushing yardage, combining for over 2,000 yards. During the 2003 season, Jones earned consensus All-America honors before opting to leave early for the NFL Draft. He was a first-round pick of the Detroit Lions.

In 2010 the tailback trio of Darren Evans, Ryan Williams and David Wilson combined to rush for 1,920 yards and 21 touchdowns and after the season, Williams was taken in the second round of the 2011 NFL Draft by Arizona. Wilson was a first-round draft pick of the New York Giants in 2012.

In 2009, Williams earned All-America honors after breaking the school's single-season rushing record with 1,655 yards. A year before, Evans eclipsed the 1,200-yard mark and broke the school's freshman rushing record en route to allconference honors. Evans also rushed for a schoolrecord 253 yards in Tech's win over Maryland.

Hite, who was on the sidelines for 397 consecutive Tech games as a coach from 1978-2010, coached in 21 bowl games for the Hokies.

A native of Hyattsville, Md., Hite was a former star tailback at the University of North Carolina. He received a bachelor's degree in education in 1974.

Hite began his coaching career as a graduate assistant at UNC in 1974. He was a part-time assistant for the Tar Heels from 1975-77. Hite received one of his highest honors when he was inducted into the DeMatha High School Hall of Fame in 1992.

Hite is married to the former Anne Heen of Memphis, Tenn. They have two daughters, Kirsten, 27, and Bryn, 23, and a son, Griffin, 19, a redshirt freshman on the Tech football squad.



# DIRECTOR OF RECRUITING AND HIGH SCHOOL RELATIONS



Jim Cavanaugh, who has played a major role in Virginia Tech's success since joining Frank Beamer's coaching staff in 1996, continues in his position on the staff as the director of recruiting and high school relations. The change came after 15 seasons as the Hokies' strong safety and outside linebackers coach and his nine years as Tech's recruiting coordinator.

No one has been more instrumental in bringing top-notch talent to the Tech program than Cavanaugh. He was named the No. 2 recruiting coordinator in the country in January, 2010 by *Sporting News* and, over a 13-year span, his recruiting skills have helped the Hokies attract, among others, prep All-Americans Michael Vick, Nathaniel Adibi, Victor Harris, D.J. Coles, Bryan Randall, Jonathan Lewis, Marcus Vick, Mark Shuman, Xavier Adibi, Dyrell Roberts, Chris Ellis and Corey Marshall. In his first year in his new role, he helped Tech sign five prep All-Americans.

Along with his success in attracting talent,

Cavanaugh was instrumental in helping players develop their talent once they joined the Tech program. During his first season on the job, in 1996, outside linebacker Brandon Semones led the team in tackles and earned second-team All-BIG EAST honors.

Cavanaugh also helped in the development of highly successful players, such as Pierson Prioleau, Cory Bird, Kevin McCadam, James Anderson, Cody Grimm and Aaron Rouse. Prioleau was a thirdteam All-America pick by The Sporting News in 1997 and is still playing in the NFL. Grimm went from walk-on to All-American under Cavanaugh and was drafted by the Tampa Bay Buccaneers, starting several games for them last season.

McCadam was a fifth-round NFL selection by the Atlanta Falcons in 2002. Anderson, a twoyear starter at whip linebacker, was a third-round NFL draft pick of the Carolina Panthers in 2005 and had a breakout year last season, while Rouse was drafted in the third round by the Green Bay

# THE JIM CAVANAUGH FILE

#### PERSONAL

Born: 8/4/48, Queens, N.Y. Hometown: Queens, N.Y. Wife: former Marsha Carnell Children: Ryan, Lauren

### EDUCATION

High School: Chaminade High School (1966) College: The College of William & Mary (1970) Postgraduate: North Carolina State University (1974)

### PLAYING EXPERIENCE

William & Mary (1967-69)

# COACHING AND

# ADMINISTRATIVE EXPERIENCE

1970	Newport News (Va.) High School
1971	Denbigh (Va.) High School
1972-73	NC State (graduate assistant)
1974-75	VMI (receivers)
1976	VMI (running backs)
1977-78	NC State (receivers)
1979-80	Marshall (offensive coordinator/quarterbacks)
1981	Virginia (receivers)
1982-86	Maryland (running backs)
1987	Maryland (offensive coordinator/
	quarterbacks)
1988-95	North Carolina (receivers)
1996-01	Virginia Tech (strong safety,
	outside linebackers)
2002-10	Virginia Tech (recruiting coordinator/
	strong safety, outside linebackers)
2011-	Virginia Tech (director of recruiting
	and high school relations)

Packers in 2007.

Tech's appearance in the 2011 Discover Orange Bowl marked Cavanaugh's 27th postseason game as a coach and 19th in a row. A former star receiver at William & Mary, he is a veteran of 41 years coaching, including 37 as a full-time coach on the collegiate level. He has worked at two other Virginia schools – VMI and the University of Virginia – during his career and has been on the staff of five ACC schools – NC State, UVa, Maryland, North Carolina and Virginia Tech.

Cavanaugh coached at the University of North Carolina for eight years, and from 1982 through 1987, he worked under Bobby Ross and Joe Krivak at Maryland. He served two years at North Carolina State, three years under coach Bob Thalman at VMI, one year at Virginia and two years at Marshall. Cavanaugh began his collegiate coaching career as a graduate assistant at NC State in 1972. He has been a part of 11 conference championships and has been associated with four Hall of Fame

Coaches (played for Marv Levy at W&M; coached with Lou Holtz at NCSU; coached with Ross at Maryland; and coached with Thalman at VMI).

During his years as a receiver at William & Mary, Cavanaugh surpassed the Tribe's career record in receiving with 117 catches and over 1,600 yards. He also earned honorable mention All-America honors in 1967 and was co-captain of his team in 1969. Cavanaugh was inducted into the William & Mary Sports Hall of Fame in April 2001.

Married to the former Marsha Carnell, he has two children – Ryan, who has worked in the NFL, and Lauren, who graduated from Tech in 2002.

Ryan and his wife, the former Melissa Searls, have two daughters, Mallory (7) and Samantha (5), while Lauren and her husband, Rob Reddick, have three children, Matthew (8), Marshall (6) and Mille (4).

# TECH OFFENSE

"We want, and expect, to attack both the defense and the field of play in a concerted, aggressive approach. We want to be able to use schemes and formations that utilize our talents, while placing pressure on the opponent to adjust and defend. Our goal is to set the tempo of the game and dictate the style of play that is indicative of Virginia Tech football."

- Bryan Stinespring

# UNDER THE DIRECTION OF COACH BRYAN STINESPRING, THE 2011 HOKIE OFFENSE ...

- finished 22nd in the country in sacks allowed, 28th in rushing offense and 35th in total offense per game.
- was led by junior tailback David Wilson, who broke the school record for rushing yards in a season and was named both the Atlantic Coast Conference's Player of the Year and a second-team All-American.
- broke in a new quarterback in Logan Thomas, who still managed to break the school record for total offense in a season, tie the school record for rushing scores in a season by a quarterback and threw for over 3,000 yards for only the second time in school history.
- featured Jacobs Blocking Trophy Winner Blake DeChristopher, along with the top two receivers in program history (Jarrett Boykin & Danny Coale).
- saw running back David Wilson (first round, New York Giants) and receiver Danny Coale (fifth round, Dallas Cowboys) get taken in the 2012 NFL Draft.

# DURING BRYAN STINESPRING'S TEN SEASONS AS OFFENSIVE COORDINATOR, TECH HAS ...

- won 102 games, averaged 367.9 yards and 30.2 points per game.
- finished with seven of its top nine all-time teams in total offense and six of its top nine performances in total points.
- had five players earn All-BIG EAST honors, including one repeat performer, and 25 more who won All-ACC honors during the past eight seasons, with five repeat picks.
- produced its first Rimington Trophy winner in Jake Grove and the school's first ACC Jacobs Blocking Trophy Winner in Blake DeChristopher.
- produced the ACC Player of the Year and Offensive Player of the Year for 2004 (Bryan Randall), 2010 (Tyrod Taylor) and 2011 (David Wilson), and the 2009 ACC Rookie of the Year (Ryan Williams).
- had 20 players drafted and 38 players total sign with NFL teams.
- featured 1,000-yard rushers David Wilson, Ryan Williams, Kevin Jones, Lee Suggs, Darren Evans and Branden Ore, the two top passing leaders in school history and five of the top pass catchers in school history.

# BRYAN STINESPRING

# **OFFENSIVE COORDINATOR** AND TIGHT ENDS/ **OFFENSIVE TACKLES** COACH

# THE COACH STINESPRING FILE

#### PERSONAL

Born: 10/12/63, Clifton Forge, Va. Hometown: Clifton Forge, Va. Wife: former Shelley Franklin Children: Daniel, Caroline, Olivia, Ella

#### **EDUCATION**

High School: Clifton Forge HS (1982) College: James Madison University (1986) Postgraduate: Virginia Tech (1992)

#### **COACHING EXPERIENCE**

1986-88	Lexington High School
1989	Patrick Henry High School
1990-91	Virginia Tech (graduate assistant)
1992	Virginia Tech
	(director of sports programs)
1993	Virginia Tech (tight ends/
	assistant offensive line)
1994-97	Virginia Tech (tight ends/
	assistant offensive line/
	recruiting coordinator)
1998-00	Virginia Tech (offensive line/
	recruiting coordinator)
2001	Virginia Tech (assistant head
	coach/OL/recruiting)
2002-05	Virginia Tech (offensive
	coordinator/offensive line)
2006-10	Virginia Tech (offensive
	coordinator/tight ends)
2011-	Virginia Tech (offensive
	coordinator/tight ends/tackles)

#### **BOWL EXPERIENCE**

- Coach
  - 1993 Independence (Virginia Tech vs. Indiana)
  - 1994 Gator (Virginia Tech vs. Tennessee)
  - Sugar (Virginia Tech vs. Texas) 1995
  - Orange (Virginia Tech vs. Nebraska) 1996
  - Gator (Virginia Tech vs. North Carolina) 1997
  - 1998 Music City (Virginia Tech vs. Alabama) 1999 Sugar (Virginia Tech vs. Florida State)
  - Gator (Virginia Tech vs. Clemson) 2000
  - 2001 Gator (Virginia Tech vs. Florida State) 2002 San Francisco (Virginia Tech
  - vs. Air Force) 2003
  - Insight (Virginia Tech vs. California) 2004 Sugar (Virginia Tech vs. Auburn)
  - 2005 Gator (Virginia Tech vs. Louisville)
  - Chick-fil-A (Virginia Tech vs. Georgia) 2006
  - Orange (Virginia Tech vs. Kansas) 2007
  - 2008 Orange (Virginia Tech vs. Cincinnati)
  - Chick-fil-A (Virginia Tech 2009
- vs. Tennessee) 2010 Orange (Virginia Tech vs. Stanford) 2011 Sugar (Virginia Tech vs. Michigan)



Bryan Stinespring, an integral member of the Virginia Tech staff as both a coach and recruiter, is in his 11th season overseeing the Hokies' offense. Stinespring was promoted to offensive coordinator in December 2001 and began those duties during the Hokies' Gator Bowl game against Florida State on New Year's Day. He also coaches the tight ends and offensive tackles along the line.

The 2012 season marks Stinespring's 20th year as a full-time coach on Frank Beamer's staff at Tech. In 2006, he returned to coaching the tight ends after eight seasons as the offensive line coach.

During his time as the offensive line coach. one of Stinespring's star pupils, center Jake Grove, won the 2003 Rimington Trophy and became the university's third unanimous All-American. He was the first center taken in the 2004 NFL Draft.

Last year, junior tailback David Wilson broke the school's single-season rushing record en route to ACC Player of the Year honors and becoming an NFL first-round draft pick, while sophomore guarterback Logan Thomas set a new school record for total offense in a season. His offense also featured the top two receivers in school history and Jacobs Blocking Trophy recipient Blake DeChristopher at tackle.

In 2010, Stinespring's offense flourished and was led by ACC Player of the Year Tyrod Taylor who guarterbacked the Hokies to an ACC title. In 2009, freshman Ryan Williams led a rushing offense that ranked 14th in the country; and, in 2007, Stinespring had four players from his offense taken in the NFL Draft, including offensive tackle Duane Brown in the first round. In 2005, three of his linemen were named to the All-ACC team with two of them earning firstteam honors.

Stinespring took over the offensive line duties in the spring of 1998 and helped mold Tech's young line into a unit that showed steady improvement during the '98 season. Two members of that line - tackle Derek Smith and quard Dwight Vick - went on to sign with NFL teams.

In 1999 and 2000, the offensive line helped clear the way as the Hokies set new BIG EAST rushing marks in back-to-back seasons. Center Keith Short, quard Matt Lehr and tackle Dave Kadela all earned second-team All-BIG EAST honors in '99. Lehr repeated as a second-team pick in 2000, while Kadela moved to first team. In 2002, tackle Anthony Davis earned all-conference honors as the offensive front cleared the way for record-setting tailbacks Lee Suggs and Kevin Jones, who combined for over 2,100 yards.

Prior to taking over the O-line duties, Stinespring coached Tech's tight ends and assisted with the offensive line for five seasons. He was the Hokies' recruiting coordinator for eight years (1994-2001) and continues to be instrumental in helping attract top high school talent to campus. In 2001, he served as Tech's assistant head coach along with his other duties.

Stinespring initially joined the Tech staff in 1990 as a graduate assistant coach and spent two seasons in that capacity helping with the offensive line. After serving as the director of sports programs in 1992, he was elevated to a full-time coaching position prior to the 1993 season.

A native of Clifton Forge, Va., Stinespring was a walk-on player for James Madison University in the early 1980s. He is married to the former Shelley Franklin of Richmond, Va. Bryan and Shelley have a son, Daniel, 18; twin daughters, Caroline and Olivia, who are 14 years old, and another daughter, Ella, 9.

# SHANE BEAMER

# ASSOCIATE HEAD COACH AND RUNNING BACKS COACH

# THE COACH BEAMER FILE

#### PERSONAL

Born: 3/31/77, Charleston, S.C. Hometown: Blacksburg, Va. Wife: former Emily Gladney Children: Sutton, Olivia

### EDUCATION

High School: Blacksburg High School College: Virginia Tech (1999) Postgraduate: Tennessee (2003)

#### PLAYING EXPERIENCE

Virginia Tech (1995-99)

### **COACHING EXPERIENCE**

2000	Georgia Tech (graduate assistant)
2001-03	Tennessee (graduate assistant)
2004-05	Mississippi State (cornerbacks)
2006	Mississippi State (running backs/
	recruiting coordinator)
2007	South Carolina (outside linebackers/
	co-special teams coordinator)
2008	South Carolina (cornerbacks)
2009-10	South Carolina (Spurs/strong
	safeties/special teams/
	recruiting coordinator)
2011-	Virginia Tech (associate head coach/ running backs)

### **BOWL/PLAYOFF EXPERIENCE**

Player

- 1995 Sugar (Virginia Tech vs. Texas)
- 1996 Orange (Virginia Tech vs. Nebraska)
- 1997 Gator (Virginia Tech vs. North Carolina)
- 1998 Music City (Virginia Tech vs. Alabama)
- 1999 Sugar (Virginia Tech vs. Florida State)

## Coach

2000	Peach (Georgia Tech vs. LSU)
2001	Citrus (Tennessee vs. Michigan)
2002	Peach (Tennessee vs. Maryland)
2003	Peach (Tennessee vs. Clemson)
2008	Outback (South Carolina vs. Iowa)
2009	Papajohns.com (South Carolina
	vs. Connecticut)
2010	Chick-fil-A (South Carolina
	vs. Florida State)
2011	Sugar (Virginia Tech vs. Michigan)



Former Virginia Tech long snapper and receiver Shane Beamer is in his second season on the Hokies' coaching staff as the associate head coach and running backs coach after spending four seasons at the University of South Carolina.

In his first year back in Blacksburg, he mentored David Wilson, who broke the school's single-season rushing record and was named both an AP All-American and the ACC's Player of the Year and went on to be taken in the first round of the NFL Draft by the New York Giants.

Beamer coached several spots for the Gamecocks, including the spurs and strong safeties, as well as serving as the special teams coordinator in both 2009 and 2010. Beamer was also Carolina's recruiting coordinator, duties he took on following the conclusion of the 2008 regular season.

In 2009, Beamer's special team units recorded five blocked kicks, tying for the SEC lead and tying for the eighth-highest total in the nation. Beamer helped coach a defense that ranked third in the SEC and 15th in the country in total defense and second in the league and eighth in the land in passing defense.

Beamer's first class as the recruiting coordinator (2009) was ranked the nation's 12th-best class by both Rivals.com and Scout. com and the 2010 and 2011 recruiting classes were again ranked among the nation's top 25. Beamer was nominated for the 2009 Frank Broyles Assistant Coach of the Year award following the season.

Beamer joined the South Carolina staff in 2007, coaching the outside linebackers and serving as the co-coordinator of special teams in his first season in Columbia. He worked with the cornerbacks in his second campaign. That 2008 unit was one of the most productive on the field as they were part of a defensive squad that finished the regular season ranked second in the nation in pass defense and 13th in total defense.

Beamer went to South Carolina after spending the previous three seasons at Mississippi State University. He was hired by Sylvester Croom in January 2004 to coach the Bulldog cornerbacks under defensive coordinator Ellis Johnson. In his first two seasons at MSU he guided three defensive backs to Freshman All-SEC accolades. He made the move to running backs coach in the spring of 2006. He also served as the program's recruiting coordinator.

Beamer went to Mississippi State from the University of Tennessee, where he spent three seasons as a graduate assistant helping with the cornerbacks, coaching the place-kickers, punters and long snappers and assisting in all special teams areas.

He also oversaw game opponent scouting while at UT and earned a master's degree in sport science in December 2003.

Prior to joining the staff at Tennessee, Beamer worked one season (2000) as a graduate assistant at Georgia Tech, helping with the Yellow Jacket guarterbacks and wide receivers.

Beamer earned his bachelor's degree from Virginia Tech in 1999 and was the Hokies' starting long snapper for three seasons. He also contributed as a wide receiver. He played on four bowl teams and three Big East Conference championship squads.

He concluded his college playing career by helping the 1999 Hokies to a No. 2 final regularseason ranking and a berth in the national championship game played against Florida State in the Sugar Bowl.

Born in Charleston, S.C., Beamer is the son of longtime Virginia Tech head football coach Frank Beamer. He is married to the former Emily Gladney, a Starkville, Miss., native. The couple has two daughters, Sutton (4) and Olivia (2).

# CURT NEWSOME

# OFFENSIVE GUARDS AND CENTERS COACH

# THE COACH NEWSOME FILE

### PERSONAL

Born: 10/29/58, Newport News, Va. Hometown: Hampton, Va. Wife: former Melinda Shepherd Children: Curtis, Elizabeth

### EDUCATION

High School: Phoebus High School College: Emory & Henry (1982)

#### PLAYING EXPERIENCE

Emory & Henry (1977-80)

### COACHING EXPERIENCE

1982	Ervington High School (defensive coordinator)
	· · · · · · · · · · · · · · · · · · ·
1983-84	Ervington High School
	(head coach)
1985-86	Phoebus High School
	(defensive coordinator)
1987-97	Kecoughtan High School
	(head coach)
1998	Heritage High School
	(head coach)
1999-01	James Madison (defensive line)
2002	James Madison
	(tight ends/tackles)
2003-05	James Madison (assistant head
	coach/offensive line)
2006-10	Virginia Tech (offensive line)
2011-	Virginia Tech (quards/centers)
	(gaalas) centers)

#### **BOWL/PLAYOFF EXPERIENCE**

Coach	
1999	Division I-AA Playoffs
	(James Madison)
2004	Division I-AA Playoffs (James
	Madison, National Champions)
2006	Chick-fil-A (Virginia Tech vs. Georgia)
2007	Orange (Virginia Tech vs. Kansas)
2008	Orange (Virginia Tech vs. Cincinnati)
2009	Chick-fil-A (Virginia Tech
	vs. Tennessee)
2010	Orange (Virginia Tech vs. Stanford)
2011	Sugar (Virginia Tech vs. Michigan)



Curt Newsome is entering his seventh season on the Hokies' staff, coaching the center and offensive guard positions after handling the entire offensive line the previous five seasons. Prior to his arrival in Blacksburg, he was an assistant coach at James Madison University for seven seasons.

A familiar face in the Virginia high school ranks, he is also one of the top recruiters in the region and helped sign prep star Tyrod Taylor in 2006.

Last year's line featured four seniors who helped pave the way for a 1,700-yard rusher who was named the ACC's Player of the Year, and the group finished 22nd in the country in fewest sacks allowed per game. That group included Blake DeChristopher at tackle who earned the ACC's Jacobs Blocking Trophy and Jaymes Brooks, an All-ACC guard. Both went on to sign with NFL squads.

In 2010, his line included three All-ACC selections while the 2009 line featured four All-conference selections. In 2009, Ed Wang was drafted by the Buffalo Bills and Sergio Render signed a free agent deal with Tampa Bay. These lines came on the heels of a 2008 line that helped pave the way for 1,200-yard rusher Darren Evans as the Hokies gelled late en route to ACC and Orange Bowl titles.

In 2007, Newsome had to deal with player injuries throughout the season, but had a line

playing its best ball at the end of the year, led by eventual first-round draft pick Duane Brown. In 2006, his young line came along as the season progressed. Senior Brandon Frye was taken in the NFL Draft by Houston and started several games for Seattle last season.

Newsome served as the offensive line coach and assistant head coach his last three seasons at James Madison, helping guide the Dukes to the Division I-AA national championship in 2004. He joined the JMU staff in March 1999 and worked as the defensive line coach his first three seasons. In 2002, he coached Madison's offensive tackles and tight ends.

During his stint at JMU, Newsome coached All-Americans on both sides of the ball - defensive end Chris Morant, who was a two-time first-team All-American, and offensive guard Matt Magerko, who received first-team AP All-America honors in 2004 when the Dukes won the I-AA national title.

Prior to joining the JMU staff, Newsome was head coach in 1998 at Newport News' Heritage High School, where he was the AP's Virginia Scholastic Coach of the Year. He coached from 1987 to 1997 at Kecoughtan High School and also coached at both Phoebus and Ervington high schools.

Newsome received a bachelor's degree in physical education from Emory & Henry in 1982. He and his wife, Melinda, have a son, Curtis, 24, and a daughter, Elizabeth, 17.

# MIKE O'CAIN

# QUARTERBACKS COACH

# THE COACH O'CAIN FILE

#### PERSONAL

Born: 7/20/54, Orangeburg, S.C. Hometown: Orangeburg, S.C. Wife: former Nancy Farnum Children: Jenny, Lizzi

#### EDUCATION

High School: Orangeburg-Wilkinson (1972) College: Clemson (1977)

#### PLAYING EXPERIENCE

Clemson (1972-1976)

### **COACHING EXPERIENCE**

1977	Clemson (graduate assistant)
1978-80	The Citadel (quarterbacks/
	running backs)
1981	Murray State (offensive
	coordinator/quarterbacks)
1982-84	Murray State (asst. head coach/
	offensive coordinator/
	quarterbacks coach)
1985	East Carolina (asst. head coach/
	quarterbacks)
1986-89	NC State (quarterbacks/
	running backs)
1990-92	NC State (quarterbacks)
1993-99	NC State (head coach)
2000	North Carolina (offensive
	coordinator/quarterbacks)
2001-03	Clemson (quarterbacks)
2004	Clemson (offensive coordinator/
	quarterbacks)
2006-	Virginia Tech (quarterbacks)

#### **BOWL EXPERIENCE**

LUatii		
1977		
1986		

28

Peach (NC State vs. Virginia Tech) Peach (NC State vs. Iowa) 1988 1989 Copper (NC State vs. Arizona) All American (NC State 1990 vs. Southern Miss) 1992 Peach (NC State vs. East Carolina) Gator (NC State vs. Florida) 1992 Hall of Fame (NC State vs. Michigan) 1994 1995 Peach (NC State vs. Mississippi State) Micron PC (NC State vs. Miami) 1998 Humanitarian (Clemson 2001 vs. Louisiana Tech) 2002 Tangerine (Clemson vs. Texas Tech) 2004 Peach (Clemson vs. Tennessee) 2006 Chick-fil-A (Virginia Tech vs. Georgia) Orange (Virginia Tech vs. Kansas) 2007 Orange (Virginia Tech vs. Cincinnati) 2008 2009 Chick-fil-A (Virginia Tech vs. Tennessee) d)

Gator (Clemson vs. Pittsburgh)

2010	Orange (Virginia Tech vs. Stanfor
2011	Sugar (Virginia Tech vs. Michigan



Mike O'Cain is in his seventh season as the quarterbacks coach at Virginia Tech. A veteran of the Atlantic Coast Conference, O'Cain was formerly the head coach at NC State and offensive coordinator at both North Carolina and Clemson. This season, he will again handle the gameday playcalling duties for the Tech offense like he did in 2011.

A year after losing one of the greatest quarterbacks to suit up for the Hokies, O'Cain started over with Logan Thomas. All he did was go on to break the school's single-season record for total offense and became just the second 3,000-yard passer in school history.

The 33-year coaching veteran spent four seasons developing Tyrod Taylor into a dynamic playmaker who led Tech to three ACC titles in four years and was named the league's player of the year as a senior.

O'Cain returned to the sidelines in 2006 after a one-year hiatus in which he served as the color commentator for the Hokie Playback broadcasts of home Virginia Tech football games. Prior to that, he coached at Clemson in 2004, serving as the offensive coordinator and quarterbacks coach. In 2003, he was a big reason Charlie Whitehurst established 33 school records, including the passing yardage and completion records for a season. Whitehurst is now in the NFL with the San Diego Chargers while Taylor was drafted by the Baltimore Ravens in 2011.

In his first year at Tech, he brought along Sean Glennon, who passed for over 2,000 yards in his first year as a starter, while the 2007 combo of Glennon and Taylor combined for 2,723 passing yards and 24 total touchdowns.

O'Cain began his coaching career at Clemson in 1977 as a graduate assistant. He coached the offensive backfield at The Citadel for the 1978-80 seasons before moving to Murray State, where he was an assistant under Tech head coach Frank Beamer from 1981-84. After one year as the assistant head coach at East Carolina, O'Cain joined Dick Sheridan as quarterbacks coach at NC State. O'Cain served as a top assistant under Sheridan from 1986-92 and was a part of a staff that coached the Wolfpack in six bowl games. In 1993, Sheridan decided to retire just five weeks prior to the start of August practice and O'Cain was promoted to head coach. Despite a short period of time for preparation, O'Cain took NC State to a 7-4 regular-season record and an invitation to the Hall of Fame Bowl.

The next year, O'Cain guided the Wolfpack to a second-place ACC finish with an 8-3 record. He completed the season with a victory over Mississippi State in the Peach Bowl to become just the second coach in NC State history to take a team to a bowl in his first two seasons with the program.

In 1998, O'Cain guided the 'Pack to a win over No. 1 Florida State, then won at Texas in 1999. For the Seminoles, that was one of just two losses in ACC play during the team's first nine years in the league. He coached the Wolfpack to their third bowl trip in his tenure.

After the 1999 season, O'Cain joined the North Carolina football staff as the offensive coordinator and quarterbacks coach. He helped the Tar Heels to a winning season in 2000, and then moved to Clemson in December to replace Rich Rodriguez as quarterbacks coach. He spent four years at Clemson, taking part in three bowl games.

A native of Orangeburg, S.C., O'Cain was a three-year letterwinner at Clemson, where he was the most valuable player and a captain of Clemson's 1976 team, working as both the punter and quarterback. He is still ranked in Clemson's history for passing efficiency. He received his bachelor's degree in recreation parks administration from Clemson in 1977.

O'Cain and his wife, Nancy, have two daughters, Jenny (27) and Lizzi (25).

# KEVIN Sherman

# WIDE RECEIVERS COACH

# THE COACH SHERMAN FILE

### PERSONAL

Born: 11/2/1968, Radford, Va. Hometown: Radford, Va. Wife: former Jennifer Williams Children: James, Nioka

### EDUCATION

High School: Radford High School (1987) Junior College: Lees-McRae JC (1988) College: Ferrum College (1992)

### PLAYING EXPERIENCE

Lees-McRae JC (1987) Ferrum College (1988-90)

### **COACHING EXPERIENCE**

1991	Ferrum College (student assistant)
1992-93	Methodist College (wide receivers)
1993-97	Virginia Military Institute
	(recruiting coordinator)
1997-00	Ohio University (wide receivers)
2000-05	Wake Forest University
	(wide receivers)
2004	Denver Broncos
	(NFL minority internship)
2006-	Virginia Tech (wide receivers)

# **BOWL/PLAYOFF EXPERIENCE**

Ρl	a١	e	r
	ay	C	•

1988	Division III Playoffs
	(Ferrum, semifinals)
1989	Division III Playoffs
	(Ferrum, semifinals)
1990	Division III Playoffs (Ferrum)

# Coach

- 2002 Seattle (Wake Forest vs. Oregon)
- 2006 Chick-fil-A (Virginia Tech vs. Georgia)
- 2007 Orange (Virginia Tech vs. Kansas)
- 2008 Orange (Virginia Tech vs. Cincinnati) 2009 Chick-fil-A (Virginia Tech
- vs. Tennessee)
- 2010 Orange (Virginia Tech vs. Stanford)
- 2011 Sugar (Virginia Tech vs. Michigan)



Kevin Sherman, who coached the top two receivers in school history, is heading into his seventh season as the Hokies' wide receivers coach.

Over the past four years, he helped develop Jarrett Boykin and Danny Coale into the threats that helped them leave Blacksburg as the Nos. 1 and 2 receivers in Tech history in terms of both receptions and receiving yards, respectively.

The duo continued to improve each year under Sherman, finishing with a combined 249 catches for 5,542 yards and 26 touchdowns. Danny Coale was drafted in the fifth round by the Dallas Cowboys and Jarrett Boykin signed a free agent deal with the Green Bay Packers.

Sherman, who spent five seasons serving in the same capacity at Wake Forest University before coming to Tech, is a native of nearby Radford and a graduate of Radford High School and Ferrum (Va.) College.

Three of his receivers from the 2007 team were drafted and both Eddie Royal (San Diego) and Josh Morgan (Washington) are now starring in the NFL. In 2006, five receivers contributed regularly, and three had at least 400 yards receiving.

That senior quartet of Royal, Morgan, Justin Harper and Josh Hyman combined for 2,026 yards receiving and 15 touchdowns in 2007.

During his time with the Demon Deacons, Sherman worked closely with All-ACC performers John Stone and Fabian Davis, both of whom went on to successful professional football careers with Oakland and Tampa Bay, respectively.

Sherman also oversaw the development of Jason Anderson. Anderson set a school record for most receiving yards by a freshman and eventually left in 2004 as Wake's career leader in

yards per reception.

Sherman became an assistant coach at WFU after working four years as an assistant coach at Ohio University. Sherman was one of eight Ohio assistant coaches who accompanied head coach Jim Grobe to Winston-Salem in December 2000.

At Ohio, Sherman was responsible for the split end and Z-back positions, which saw increasing action in the Bobcats' Pro-I offense. Sherman helped guide the career of Z-back Raynald Ray, who compiled 925 receiving yards during his career.

As a group, the 1999 receiving corps grabbed more receptions (72) than any group since 1994, while the 2000 unit totaled the highest number of receiving yards (1,046) in seven years.

Prior to his stint at Ohio University, Sherman coached at Virginia Military Institute (VMI). In his four seasons with the Keydets, he coached in several capacities under three different head coaches. Beginning as the running backs coach, he later became the quarterbacks and receivers coach and coordinator for the passing game.

While at VMI, he coached All-America running back Thomas Haskins, who led the Southern Conference in rushing for three consecutive years, and quarterback Al Lester, who threw for nearly 4,000 yards in his career.

A 1992 graduate of Ferrum, Sherman served as captain of the Panther football team and was chosen as the team's Most Valuable Player as a senior in 1990. During the 1991 season, he served as a student assistant football coach before becoming an assistant football coach at Methodist (NC) College in 1992.

Sherman is married to the former Jennifer Williams. The couple has two children, a son, James, and a daughter, Nioka.

# TECH DEFENSE

"I believe in an attacking, aggressive style of defense. We want to put speed and athleticism on the field and use that to attack and pressure opposing offenses."

Bud Foster

# DURING BUD FOSTER'S TENURE AS DEFENSIVE COORDINATOR, TECH HAS ...

- had at least one defensive player earn All-America honors in 16 of 17 seasons. Four players gained A-A recognition in 1999 and three in 2001.
- been nationally ranked in the top five of a major defensive category 35 times.
- produced its first Lombardi Award winner and its first Nagurski Trophy winner in Corey Moore.
- had 45 different defensive players score touchdowns.
- held opponents to an average of 106.5 yards rushing and 16.4 points per game in 219 games.
- had 35 players drafted by NFL teams.
- produced two BIG EAST defensive players of the year Corey Moore, who earned the honor in both 1998 and 1999, and Cornell Brown, who won it in 1995.

# UNDER THE DIRECTION OF '06 BROYLES AWARD WINNER BUD FOSTER, THE 2011 HOKIE DEFENSE ...

- finished in the top 15 nationally in five major categories, including seventh in scoring defense and 10th in total defense.
- also finished 12th in the country in sacks per game, 14th in rushing defense, 14th in pass efficiency defense, tied for 18th in interceptions and 31st in pass defense.
- placed all four members of the secondary on the All-ACC squad.
- had 11 different players combine to record the Hokies' 16 interceptions on the season, including four players with multiple interceptions.
- lost three starters for the season due to injury and started nine sophomores or freshmen in the bowl game, but still put up impressive numbers.

# TECH'S TOP 20 NATIONAL DEFENSIVE RANKINGS UNDER COACH BUD FOSTER

# 1995\*

1st Rushing Defense (77.36 ypg) 5th Scoring Defense (14.09 ppg) 10th Total Defense (285.9 ypg)

#### 1996

Tied-9th Scoring Defense (15.27 ppg) 16th Pass Efficiency Defense (99.37 rating)

19th Rushing Defense (112.0 ypg)

### 1997

13th Scoring Defense (16.82 ppg)

#### 1998

2nd Interceptions (23) 4th Scoring Defense (12.9 ppg) 7th Total Defense (284.9 ypg) 11th Rushing Defense (102.2 ypg) 11th Pass Efficiency Defense (103.4)

#### 1999

1955 Jat Scoring Defense (10.5 ppg) 3rd Total Defense (247.3 ypg) 3rd Rushing Defense (75.9 ypg) 7th Pass Efficiency Defense (98.1)

#### 2000 Tied-3rd Interceptions (23)

16th Rushing Defense (99.3 ypg)

# 2001

2nd Total Defense (237.81 ypg) 2nd Rushing Defense (71.6 ypg) 2nd Scoring Defense (13.4 ppg) 3rd Pass Efficiency Defense (85.62) Tied-7th Interceptions (19) 8th Pass Defense (166.27 ypg)

### 2002

1st Interceptions (24) 5th Turnovers Gained (37)

#### 2004

2nd Scoring Defense (12.85 ppg) Tied-2nd Turnovers Gained (32) 4th Total Defense (268.00 ypg) 4th Pass Defense (152.77 ypg) Tied-4th Interceptions (19) 7th Pass Efficiency Defense (100.95) 9th Turnover Margin (1.00)

#### 2005

1st Total Defense (247.62 ypg) 2nd Scoring Defense (12.92 ppg) 2nd Pass Efficiency Defense (92.68) 3rd Pass Defense (154.23 ypg) 8th Rushing Defense (92.68 ypg) Tied-9th Interceptions (19)

#### 2006

1st Total Defense (219.46 ypg) 1st Scoring Defense (11.00 ppg) 1st Pass Defense (128.23 ypg) 2nd Pass Efficiency Defense (91.37) 11th Rushing Defense (91.23 ypg) Tied-15th Interceptions (17)

#### 2007

3rd Scoring Defense (16.07 ppg) 4th Total Defense (293.31 ypg) 5th Pass Efficiency Defense (99.12) 5th Rushing Defense (86.64 ypg) 5th Sacks (3.36) Tied-8th Interceptions (22) Tied-13th Turnovers Gained (31)

#### 2008

Tied-4th Turnovers Gained (34) 7th Total Defense (279.43 ypg) Tied-8th Interceptions (20) 9th Scoring Defense (16.71 ppg) 14th Rushing Defense (104.43 ypg) 16th Pass Defense (175.00)

#### 2009

8th Pass Efficiency Defense (99.21) 9th Scoring Defense (15.62 ppg) 11th Pass Defense (167.08) 12th Total Defense (295.46 ypg) 13th Turnover Margin (.69) 14th Sacks (2.77 spg) Tied-15th Tackles For Loss (7.08 pg)

#### 2010

1st Turnover Margin (1.36) Tied-2nd Interceptions (23) Tied-8th Turnovers Gained (32) 15th Pass Efficiency Defense (122.45)

#### 2010

7th Scoring Defense (17.64 ypg) 10th Total Defense (304.64 ypg) 12th Sacks (2.93) 14th Pass Efficiency Defense (112.05) 14th Rushing Defense (104.07 ypg) T-18th Interceptions (16)

\*co-coordinator in 1995

# BUD Foster

# DEFENSIVE COORDINATOR AND INSIDE LINEBACKERS COACH

# THE COACH FOSTER FILE

#### PERSONAL

Born: 7/28/59, Somerset, Ky. Hometown: Nokomis, Ill. Wife: former Jacqueline Travis Children: Amy, Grant, Hillary

### EDUCATION

High School: Nokomis (Ill.) High School (1977) College: Murray State University (1981)

#### PLAYING EXPERIENCE

Murray State (1977-80)

### **COACHING EXPERIENCE**

1981-82	Murray State (graduate assistant)
1983-85	Murray State (outside linebackers)
1986	Murray State (linebackers/
	special teams)
1987	Virginia Tech (inside linebackers)
1988-92	Virginia Tech (outside linebackers)
1993	Virginia Tech (linebackers/ special teams)
1994	Virginia Tech (inside backers/ special teams)
1995-	Virginia Tech (defensive coordinator/inside linebackers/ special teams)

### **BOWL/PLAYOFF EXPERIENCE**

Player

1979	Division I-AA Playoffs
	(Murray State, semifinals)
Coach	
1986	Division I-AA Playoffs
	(Murray State, quarterfinals)
1993	Independence (Virginia Tech
	vs. Indiana)
1994	Gator (Virginia Tech vs. Tennessee)
1995	Sugar (Virginia Tech vs. Texas)
1996	Orange (Virginia Tech vs. Nebraska)

- 1996 Orange (Virginia Tech vs. Nebraska) 1997 Gator (Virginia Tech vs. North Carolina)
- 1998 Music City (Virginia Tech vs. Alabama)
- 1999 Sugar (Virginia Tech vs. Florida State)
- 2000 Gator (Virginia Tech vs. Clemson)
- 2001 Gator (Virginia Tech vs. Florida State)2002 San Francisco (Virginia Tech
- vs. Air Force) 2003 Insight (Virginia Tech vs. California)
- 2004 Sugar (Virginia Tech vs. Auburn)
- 2005 Gator (Virginia Tech vs. Louisville)
- 2006 Chick-fil-A (Virginia Tech vs. Georgia)
- 2007 Orange (Virginia Tech vs. Kansas) 2008 Orange (Virginia Tech vs. Cincinnati
- 2008Orange (Virginia Tech vs. Cincinnati)2009Chick-fil-A (Virginia Tech
- vs. Tennessee) 2010 Orange (Virginia Tech vs. Stanford) 2011 Sugar (Virginia Tech vs. Michigan)



Regarded as one of the top defensive minds in the game, Bud Foster enters his 26th season at Virginia Tech. The 2006 Broyles Award winner has helped mold nationally ranked defenses on a yearly basis during his 17 years as a coordinator.

Foster, who was a finalist three previous times (1999, 2001, 2005) for the award given to the nation's top assistant football coach, has gained a well-deserved reputation as one of the nation's most respected defensive coaches while serving on Frank Beamer's football staff at Tech.

After an off year by Foster's standards in 2010, the Hokies roared back to form in 2011 despite starting nine freshmen or sophomores for most of the season after injuries claimed three starters for the year. His defense finished seventh in the country in scoring defense and 10th in total defense.

In 2008, despite losing seven starters to NFL camps from the 2007 team, his young and inexperienced group finished seventh in the nation in total defense and in the top 20 of five other categories. In 2009, his group rounded into form late and finished 12th in the country in total defense and was led by All-American Cody Grimm. His young group led the nation in 2010 in turnover margin and tied for second in the country in passes intercepted (23) with All-American Jayron Hosley leading the way as the Hokies claimed another ACC title.

The 2007 group was also among the nation's elite, featuring a pair of first-team All-Americans in Brandon Flowers and Xavier Adibi, along with six all-conference selections.

The 2006 unit led the nation in total defense for the second straight year. The unit also led the nation in passing and scoring defense. The 2005 squad led the country in total defense and ranked among the top three teams in three other categories. It produced two first-team All-Americans along with four all-conference players. Tech's 2004 defense ranked in the top five nationally in total defense, pass defense, scoring defense, interceptions and turnovers gained.

After helping Tech to the national championship game in 1999, Foster was recognized as the 2000 Division I-A Defensive Coordinator of the Year by *American Football Coach* magazine. Tech's 1999 defensive unit led Division I-A in scoring defense and ranked third in two other categories.

Following numerous seasons, Foster has been pursued by big-time programs for their defensive coordinator position, but he has opted to continue his long-standing football association with Beamer. That association dates back to 1979 when Foster was a strong safety and defensive end at Murray State and Beamer was the defensive coordinator. Foster began his coaching career as a graduate assistant at MSU in 1981, Beamer's first season as the head coach.

Since coming to Tech in 1987, Foster has worn several coaching hats. He coached the inside linebackers for one year in 1987, then tutored the outside linebackers for the next five seasons. Foster assumed responsibility for both sets of linebackers prior to the 1993 season and also took over special-teams coaching that year. The following year, he coached the inside linebackers and special teams. Foster assumed the position of co-defensive coordinator in 1995 and took over as the sole defensive coordinator in '96. The inside linebackers continue to be his primary responsibility.

A 1981 graduate of Murray State, Foster was an outstanding strong safety and outside linebacker from 1977 to 1980. After two years as a graduate assistant at his alma mater, Foster was elevated to a full-time staff position. The Nokomis, Ill., native coached outside linebackers for three seasons before taking over the inside and outside linebackers in 1986. He also served as MSU's recruiting coordinator and worked with special teams.

Foster and his wife Jacqueline have three children: Amy Porter, Grant and Hillary. Daughter Amy has a 4-year-old daughter, Jaiden Olivia.

# CORNELL BROWN

# OUTSIDE LINEBACKERS AND ASSISTANT DEFENSIVE ENDS COACH

# THE COACH BROWN FILE

#### PERSONAL

Born: 3/15/75, Englewood, N.J. Hometown: Lynchburg, Va.

#### EDUCATION

High School: E.C. Glass High School College: Virginia Tech (1997) Postgraduate: Virginia Tech (2007)

### PLAYING EXPERIENCE

Virginia Tech (1993-96) Baltimore Ravens (1997-2004)

#### **COACHING EXPERIENCE**

2005	Cologne [NFL-E] (linebackers)
2006-07	Frankfurt [NFL-E] (defensive line)
2006-07	Virginia Tech (graduate assistant)
2008-10	Calgary [CFL] (defensive line)
2011-	Virginia Tech (outside linebackers)

### **BOWL/PLAYOFF EXPERIENCE**

### Player

- 1993 Independence (Virginia Tech vs. Indiana)
- 1994 Gator (Virginia Tech vs. Tennessee)
- 1995 Sugar (Virginia Tech vs. Texas)
- 1996 Orange (Virginia Tech vs. Nebraska)
- 2000 Super Bowl XXXV (Baltimore vs. NYG)
- 2001 NFL Playoffs (AFC semifnals)
- 2003 NFL Playoffs (AFC semifinals)

### Coach

32

- 2006 NFL-Europe World Bowl champions
- 2007 NFL-Europe World Bowl 2008 CFL Grey Cup champions
- 2009 CFL Playoffs (conference semifinals)2010 CFL Playoffs (conference semifinals)
- 2011 Sugar (Virginia Tech vs. Michigan)



Former Virginia Tech All-American and Tech Sports Hall of Fame member Cornell Brown is in his second season on the Hokies' coaching staff, working with the outside linebackers and helping out with the defensive ends.

The Lynchburg, Va., native joined the coaching ranks in 2005 as a coaching assistant working with linebackers for the Cologne Centurions in the NFL-Europe League. Brown became a full time defensive line coach for the Frankfurt Galaxy the following year and helped the team to back-to-back World Bowl appearances, winning the league title in 2006. While coaching the defensive line, he helped develop free-agent tackle Remi Ayodele of the Super Bowl Champion New Orleans Saints.

NFL-Europe's schedule allowed Brown to also work as a graduate assistant coach at Virginia Tech during the Hokies' 2006 and 2007 seasons. He helped develop defensive units that led the nation in total defense and scoring defense in '06 and were ranked third and fourth, respectively, in those categories in 2007. He had a helping hand in developing draft choices Chris Ellis, Carlton Powell and Jason Worilds. Brown attended Virginia Tech and played defensive end from 1993 through 1996, helping the Hokies to a bowl game each season.

Brown became the first Virginia Tech football player to gain consensus All-America honors as a junior when he was named to five first teams in 1995. Brown was a first-team A-A pick by AP, UPI, the Football Writers Association, The Sporting News and Football News. He finished the year with 103 total tackles, including a BIG EAST-leading 14 sacks.

He was selected National Defensive Player of the Year by Football News and was one of five finalists for the Defensive Player of the Year. In 1996, Brown missed three games, but still earned first-team honors from Walter Camp and secondteam recognition from AP. He posted eight sacks, five other tackles behind the line, 19 quarterback hurries and 58 total tackles during the '96 season.

Brown had his Tech jersey retired on Nov. 20, 2002, during the West Virginia game.

A sixth-round draft pick of the Baltimore Ravens, Brown played seven seasons in the NFL and was a member of the Ravens' Super Bowl XXXV championship team.

# TORRIAN GRAY

# DEFENSIVE SECONDARY COACH

## THE COACH GRAY FILE

### PERSONAL

Born: 3/18/74, Lakeland, Fla. Hometown: Lakeland, Fla. Wife: former Elena Fullman Children: Tori

### EDUCATION

High School: Kathleen High School College: Virginia Tech (1996)

### PLAYING EXPERIENCE

Virginia Tech (1992-96) Minnesota Vikings (1997-1999)

### **COACHING EXPERIENCE**

2000-02	Maine (defensive backs)
2002-04	Connecticut (defensive backs)
2004-05	Chicago Bears
	(assistant defensive backs)
2006-	Virginia Tech (defensive secondary)


### **BOWL/PLAYOFF EXPERIENCE**

#### Player

1993	Independence (Virginia Tech
	vs. Indiana)
1994	Gator (Virginia Tech vs. Tennessee)
1995	Sugar (Virginia Tech vs. Texas)
1996	Orange (Virginia Tech vs. Nebraska)

### Coach

2001	Division I-AA Playoffs
	(Maine, quarterfinals)
2006	Chick-fil-A (Virginia Tech vs. Georgia)
2007	Orange (Virginia Tech vs. Kansas)
2008	Orange (Virginia Tech vs. Cincinnati)
2009	Chick-fil-A (Virginia Tech
	vs. Tennessee)
2010	Orange (Virginia Tech vs. Stanford)
2011	Sugar (Virginia Tech vs. Michigan)



Former Virginia Tech defensive standout and NFL product Torrian Gray, who is in his seventh season as the Hokies' defensive secondary coach, has made a big impact on Tech's defense.

Last year, all four members of his secondary made the All-ACC squad. That secondary helped Tech finish 14th in the country in pass efficiency defense and tied for 18th nationally in passes intercepted. Corner Kyle Fuller led the team with 14.5 tackles for loss and the secondary combined for 10 of Tech's 16 picks.

In 2010, the defense – led by first-team All-American Jayron Hosley – finished tied for second in the country in passes intercepted. Hosley led the nation with nine picks and combined with Rashad Carmichael for 13 total interceptions, the most in the nation for a cornerback combo. Carmichael went on to be drafted by the Houston Texans in 2011 and Hosley was taken by the New York Giants in the third round of the 2012 Draft.

His 2009 group finished 11th in the country in pass defense and eighth in pass efficiency defense and was led by eventual NFL draft pick Kam Chancellor. In 2008, led by All-American Victor Harris, Gray's secondary was ranked among the nation's leaders in pass defense (129.1 ypg) and interceptions (20).

In 2007, Gray oversaw a pass efficiency defense ranked fifth in the country, led by three All-ACC performers in Harris, Brandon Flowers and D.J. Parker. Flowers thrived under Gray, earning All-America honors for the second time, including first-team honors en route to becoming a second-round pick in the NFL Draft. In 2006, Gray led a secondary that ranked as the nation's No. 1 pass defense and the No. 2 team in pass efficiency defense.

Prior to coming to Blacksburg, Gray spent the

previous two seasons as assistant defensive backs coach with the NFL's Chicago Bears. During the 2005 season, the Bears ranked fifth in the NFL in passing defense and finished tied for second in interceptions (24) as defensive backs Nathan Vasher and Mike Brown were both elected to the Pro Bowl.

Gray began his coaching career at the University of Maine, serving as defensive backs coach for two seasons (2000-01). Gray spent the 2002 and 2003 seasons as defensive backs coach at the University of Connecticut.

During his playing career at Virginia Tech (1992-96), Gray helped the Hokies to four consecutive bowls for the first time in school history. He played on 97 percent of the Hokies' defensive plays over his last three seasons, starting at rover in 1994 and '95, and handling the starting free safety duties in 1996.

Gray was named All-BIG EAST all three seasons and helped Tech to conference championships his last two years. He shared the team lead in interceptions in both 1993 and 1994 and was named the Hokies' Outstanding Defensive Back in 1996. Gray earned a bachelor's degree in consumer studies from Tech. He was drafted in the second round of the 1997 NFL Draft (49th overall) by the Minnesota Vikings. He started five games as a rookie, including two playoff contests. He contributed as a starter in the nickel package and as a special teams player before retiring in the spring of 2000 due to a knee injury. The Vikings advanced to the playoffs in each of his three seasons.

A native of Lakeland, Fla., Gray is married to the former Elena Fullman. He has a daughter, Tori, who is 14.

# CHARLEY WILES

# DEFENSIVE LINE COACH

### THE COACH WILES FILE

### PERSONAL

Born: 5/4/64, Nashville, Tenn. Hometown: DeLand, Fla. Wife: former Andrea Wilder Children: Kendell, Eric

### EDUCATION

High School: DeLand High School College: Murray State University (1987) Postgraduate: Virginia Tech (1989)

PLAYING EXPERIENCE Murray State (1983-86)

### **COACHING EXPERIENCE**

1987-88	Virginia Tech (graduate assistant)
1989	East Tennessee State
	(offensive line)
1990-91	Murray State (defensive ends)
1992	Murray State (running backs)
1993-95	Murray State (linebackers)
1995	Murray State (co-def. coordinator)
1996-	Virginia Tech (defensive line)

### BOWL/PLAYOFF EXPERIENCE

Player

1986	Division I-AA Playoffs (Murray State)
Coach	
1995	Division I-AA Playoffs (Murray State)
1996	Orange (Virginia Tech vs. Nebraska)
1997	Gator (Virginia Tech
	vs. North Carolina)
1998	Music City (Virginia Tech
	vs. Alabama)
1999	Sugar (Virginia Tech vs. Florida State)
2000	Gator (Virginia Tech vs. Clemson)
2001	Gator (Virginia Tech vs. Florida State)
2002	San Francisco (Virginia Tech
	vs. Air Force)
2003	Insight (Virginia Tech vs. California)
2004	Sugar (Virginia Tech vs. Auburn)
2005	Gator (Virginia Tech vs. Louisville)
2006	Chick-fil-A (Virginia Tech
	vs. Georgia)
2007	Orange (Virginia Tech vs. Kansas)
2008	Orange (Virginia Tech vs. Cincinnati)
2009	Chick-fil-A (Virginia Tech
	vs. Tennessee)
2010	Orange (Virginia Tech vs. Stanford)
2011	Sugar (Virginia Tech vs. Michigan)



Charley Wiles, a former All-America player for Frank Beamer at Murray State, has produced five All-Americans of his own since joining Beamer's Virginia Tech staff as defensive line coach in 1996.

Among the top players Wiles has helped develop during his 17 seasons directing the Tech line are ends Corey Moore and Cornell Brown.

Last season, he started three sophomores and a true freshman along the line, and that group played a big part in finishing 12th in the country in sacks per game.

In 1999, Moore won the Mike Fox/Bronko Nagurski Award as the nation's best defensive player and the Lombardi Award as the best lineman. He also became Tech's second unanimous All-American and was chosen the BIG EAST Defensive Player of the Year two consecutive years. Brown was a two-time All-America pick, taking consensus honors as a junior in 1995 when he was named the National Defensive Player of the Year by Football News and the BIG EAST Defensive Player of the Year.

In 2005, Wiles helped mold end Darryl Tapp into a first-team All-America selection, a firstteam All-ACC selection, and a Hendricks and Lott Awards finalist. Tapp now plays on Sundays for the Philadelphia Eagles.

Wiles also coached John Engelberger, who was named to the second team on The Associated Press All-America team, and tackle David Pugh, who was a third-team All-America pick by The Sporting News. In 2008, end Chris Ellis and tackle Carlton Powell were both taken in the NFL Draft. In 2009, Jason Worilds flourished under his guidance and was drafted in the second round by the Pittsburgh Steelers. Two other players also signed NFL free agent deals.

In all, 20 of Wiles' players have won allconference honors, including Tapp, who was a first-team All-ACC pick during each of the Hokies' first two seasons in the league. In 2008, ends Orion Martin and Worilds both earned secondteam honors and were among the league leaders in sacks and tackles for loss.

During the 1999 season, Wiles coached a veteran line which he helped mold into what The Sporting News rated as the best Division I-A defensive line in the college ranks prior to the season. That line helped the Hokies finish first in the nation in scoring defense and third in rushing defense and total defense. Tech's 2001 defensive line was rated as the fourth-best in Division I-A by The Sporting News.

Wiles is on his second tour of duty at Tech. He originally joined Beamer's Tech staff as a graduate assistant in 1987 and worked in that capacity for two years. Wiles first had a playercoach relationship with Beamer, when Beamer was the head man at Murray State. Wiles won Kodak Division I-AA All-America honors as an offensive lineman in 1986.

When he left Tech after the 1988 season, Wiles spent a year on the staff at East Tennessee State. He then returned to Murray State for a six-year coaching tenure, winding up as the Racers' codefensive coordinator. In 1995, he helped coach the Racers to an 11-0 regular-season mark and a berth in the NCAA Division I-AA playoffs. Wiles also served as MSU's recruiting coordinator, helping land many of the Racers' top players.

When Wiles rejoined Beamer at Tech in 1996, he fulfilled a goal he had set during his first stint in Blacksburg. The Hokies have competed in bowl games during each season since he rejoined the staff.

A native of DeLand, Fla., and a three-sport star at DeLand High School, Wiles is married to the former Andrea Wilder of Booneville, Ind. They have a daughter, Kendell, 16, and a son Eric, 13.

# DR. JOHN BALLEIN

# ASSOCIATE ATHLETICS DIRECTOR FOR FOOTBALL OPERATIONS

The Virginia Tech athletic department could choose no better person to head up all football operations than associate athletics director for football operations Dr. John Ballein, whose rich history with the university makes him the perfect person for the job. Ballein, who received his doctorate of education from Virginia Tech in 2006 and worked on Coach Frank Beamer's first Virginia Tech staff in 1987 as a graduate assistant coach, handles all administrative and operational duties dealing with the football program and is considered Coach Beamer's right-hand man.

After a year as the running backs coach at Western Kentucky University in 1988, Ballein returned to Tech as recruiting coordinator and has been with the Hokies ever since. He was promoted to assistant director of athletics for football operations in 1996 and, in 2000, received another promotion to his current position for his excellent work throughout the years with Tech football.

A native of Bentleyville, Pa., Ballein was a linebacker at Indiana University of Pennsylvania, where he graduated with a degree in health and physical education in 1983. He later earned his master's in education from Old Dominion University in 1987. In 1983-84, Ballein served as a teacher and a football coach at Woodrow Wilson High School in Portsmouth, Va., and then at Western Branch High in Chesapeake, Va., in 1985-86.

What makes Ballein so important is the rapport he has with all the players. His office, adjacent to Coach Beamer's, is a preferred hangout for the players, and he is one of the most beloved and respected members of the staff.

"At Virginia Tech, Coach Beamer talks a lot about family," former Hokie standout and San Diego Chargers wide receiver Eddie Royal said. "One of the main reasons that the program truly



feels like family is John Ballein. I don't know how he does it, but he doesn't miss a thing. If you've messed up, he's the first person there to help you get back on track. If you've done something special, he's the first person there to shake your hand and tell you great job. Now that I'm away from the program, he's the person who checks in to make sure I'm doing okay. The reason he's so popular with all the players is because you can tell he's genuine. He really cares about us, and that makes it easy to really care about him."

Ballein is married to the former Stephanie Green, a Hokie basketball player in her undergraduate days. They have two daughters, Jordan Gray, 16, and Jalyn Ann, 14.



John Ballein and his wife, Stephanie, with daughters Jalyn and Jordan.



# **BRUCE GARNES**

# DEPUTY DIRECTOR OF FOOTBALL OPERATIONS

Bruce Garnes, a 1994 graduate of Virginia Tech, is in his 14th year assisting with operations for the Hokies' football office and his second as deputy director.

For 13 years, he has served as the liaison between the academic community and football

and has helped the Hokies with their recruiting efforts. Garnes also assists Dr. John Ballein, the associate athletics director for football operations, with Tech's coaching clinics.

A native of Martinsville, Va., Garnes graduated from Tech with a bachelor's degree in sport management. He received a master's at Tech in counseling education in 1996.

In 1998 and 1999, Garnes interned with the Dallas Cowboys in the equipment room.

A 1989 graduate of Magna Vista High School in Ridgeway, Va., Garnes, 41, is single and enjoys jogging, spending time with co-workers and watching all Virginia Tech athletic teams compete.



# LESTER KARLIN DIRECTOR OF EQUIPMENT SERVICES

Lester Karlin, a veteran of 34 years as the Hokies' equipment manager, is one of the most popular people on the Virginia Tech athletic staff.

Karlin is a certified equipment manager and a member of the Athletic Equipment Managers Association. In addition to ordering equipment for the football team, he is responsible for the day-to-day operations of the equipment room.

A native of Norfolk, Va., Karlin graduated from Tech in 1974 with a bachelor's degree in health and physical education. From 1971 to 1973, he served as the student assistant in the football equipment room. Karlin worked for two years in the World Football League, serving as the equipment manager for teams in Houston, Texas, and Shreveport, La. He returned to Blacksburg and his alma mater in 1978.

Karlin, his wife Suzie, and their daughter Sarah live in Blacksburg. Their daughter Rachel and her husband Christopher Potter, live in nearby Christiansburg with their son Caleb, who was born in June, 2010.

Karlin is a life member of the Blacksburg Volunteer Rescue Squad and a member of the Blacksburg Volunteer Fire Department. He spends his spare time either working in his vard, or at the rescue squad or fire department.






Diana Clark Executive Secretary To Coach Beamer

Lisa Marie Administrative Assistant





Kristie Verniel Administrative Assistant





Equipment manager Lester Karlin repairs a helmet on the Tech sideline.

COACHES



John Candelas

James Hopper



Brad Bustle



36

# VIDEOGRAPHY GIVING COACHES AND PLAYERS AN EDGE IN PREPARATION

To ensure athletes have all the information they need to be ready on game day, the video office equips Hokie football players and coaches with everything required to scout opponents and to improve personal performance.

Virginia Tech's XOS Technology, a system also utilized by NFL teams, gives the coaching staff a wealth of information at their disposal in a matter of seconds. During the week, the department gathers tape of Tech practices and games in addition to opponent footage and labels every play in terms of down, distance, formation, protection and end result. This information is matched with video and then entered into a computer database accessible to coaches and players at any time.

"Players at this level have to realize that there is a lot more involved than just playing the game," Tech defensive coordinator Bud Foster said. "(The XOS Technology) has been a great tool. Besides the quality, it's right there at your fingertips."

To fully utilize the upgraded technology, Tech has provided each individual position meeting room with a pull-down projection screen and video projector connected to the computer database, giving coaches and players 24-hour, easy access to information. All of the coaches' meeting rooms are also equipped with computers, so that each member of the staff can instantaneously pull up footage of any scenario. When on the road, the videography department gives coaches and players laptop computers containing hours of scouting material to analyze while away from the Tech campus.

"The greatest teaching tool is the ability to show someone what they're doing, right or wrong," head coach Frank Beamer said. "With our video equipment, we can do that quickly. The ease with which we can do these things and the way we can put certain plays and scenarios together makes us more efficient in preparing for games on Saturday."



# **KEVIN HICKS**

## DIRECTOR OF BROADCASTING AND VISUAL MEDIA

**Responsibilities:** Hicks serves as the director of broadcasting and visual media, responsible for organizing video to aid the coaching staff in preparation for upcoming games, producing highlight videos of each sport, running the video board at Lane Stadium and overseeing a staff that includes five full-time staff members, as well as undergraduate student assistants and graduate assistants.

Joined VT Staff: May 1998; 15th year.

Record at Virginia Tech: Hicks spent four years as a student intern while pursuing an undergraduate degree from Tech. He was hired as assistant video coordinator and promoted to head video coordinator within a year.

Prior to Virginia Tech: Hicks is a 1994 graduate of Tabb High School in Yorktown, Va. Education: Virginia Tech, 1998 (communication studies).

Family: Hicks and his wife, Kristen, reside in Blacksburg with their daughter, Kassidy, and son, Kollin.



Tom Booth Director of Video Operations



Jed Castro Producer



Brian Walls Producer



Megan Caligiuri Graphic Artist



Scotty Fitch Web Content Editor

# 2012 SPRING PRACTICE AWARD WINNERS

### DR. RICHARD BULLOCK AWARD

(Players who show the most improvement during spring workouts) Offense: Corey Fuller Defense: Detrick Bonner

PAUL TORGERSEN AWARD (Top newcomers during spring practice) Offense: Michael Holmes Defense: Ronny Vandyke

### FRANK O. MOSELEY AWARD

(Players who exhibit the most hustle during the offseason and spring workouts) Offense: Randall Dunn Defense: Jack Tyler

## PRESIDENT'S AWARD

(Players who demonstrate the most outstanding leadership during the offseason program and spring workouts) Offense: Andrew Miller Defense: Kyle Fuller

DON WILLIAMS TEAM UNITED AWARD

**Corey Fuller** 

(The offensive and defensive player who put the team first) Offense: Matt Arkema Defense: Antone Exum

**COACHES AWARD** (*Players who had an exceptional spring*) Offense: David Wang Defense: Alonzo Tweedy

**GEORGE PREAS AWARD** (*MVP's of spring practice*) Offense: Logan Thomas Defense: Luther Maddy

# MEET THE HOKIES

ACC

Kyle Fuller

40

# PLAYER PROFILES



Made the move from defense to offense last fall ... Showed flashes of potential but still has work to do ... Is big, strong and athletic ... Must concentrate on his technique and improve his grasp of the offense during the summer ... Could help provide some much-needed depth at tackle if he steps up.

**2011:** Trimmed some weight during the off-season program to improve his mobility ... Moved to offensive tackle in the preseason ... Did not dress for any games ... Earned Super Iron Hokie honors in the spring testing ... Tied for the team best with a 440-pound bench press.

**2010:** Worked at defensive tackle while redshirting ... Contributed on the scout team ... His 450-pound bench press in the fall was tops among freshmen and tied for the best on the entire squad ... Cut down on his weight during the off-season workouts ... Had a tackle for loss in Tech's first spring scrimmage work ... Posted five tackles, including one behind the line, in the first full scrimmage of the spring ... Was in on a sack and three tackles in the annual Maroon-White game.

**High School:** An All-American player by both SuperPrep and PrepStar for Coach Micky Sullivan at Fork Union ... Listed as the No. 21 defensive tackle in the country and the No. 9 player in the state by Rivals ... Rated the No. 9 prospect in Virginia by The Roanoke Times ... Ranked the No. 40 offensive tackle in the country and the No. 11 player in the state by Scout.com ... Listed as the No. 86 defensive tackle in the country by ESPN/Scouts Inc. ... Ranked as the No. 10 player on the Virginia 37 by SuperPrep ... A member of the SuperPrep Mid-Atlantic Team ... A preseason All-American by SuperPrep ... Played offensive and defensive tackle for King William High as a junior before transferring to Fork Union for his senior year ... Suffered a torn ACL before his final year and missed the entire season.

**Personal:** Nicholas Harold Acree ... Born 12/20/90 in Williamsburg, VA ... Son of Van and Rochelle Acree ... Is studying English.



DEFENSIVE END • 6-3 • 229 • FR. SUFFOLK, VA. • NANSEMOND RIVER H.S.

A newcomer who entered school at mid-year ... Has potential but is still catching up to the pace and physicality of the college game ... Benefited from spring practice ... Will continue to improve as he gains more exposure to the program. **2011:** Enrolled in January after signing with the Hokies in 2011 and deferring his enrollment ... Went through winter workouts ... Posted a 340-pound bench press ... Contributed a sack in one of the spring scrimmages.

**High School:** Played his final two seasons at Nansemond River under Coach Tracey Parker ... Listed as the No. 30 prospect in Virginia by Rivals ... Rated the No. 32 prospect in Virginia by The Roanoke Times ... Ranked as the No. 38 player in the state on the Virginia 43 by SuperPrep ... Listed as the No. 123 defensive end in the country by Scout ... Ranked as the No. 192 defensive end in the country by ESPN.com/Scouts, Inc. ... Selected to the inaugural National Underclassmen Combine All-World Gridiron Classic ... A second-team All-Tidewater selection by The Virginian Pilot as a senior after posting 90 tackles, including 12 tackles for loss and five sacks ... An honorable mention all-region selection by PrepStar ... Had more than 25 sacks his final three seasons ... Played running back his sophomore year at Portsmouth Christian, then transferred to Nansemond River ... Had 61 tackles and six sacks as a junior.

**Personal:** Dewayne Alford, Jr. ... Born 1/12/93 ... Son of Dewayne and Linda Alford ... Enrolled in human nutrition, foods and exercise.



Heads into August as the top backup at left guard ... Could also fill in at center in an emergency ... Possesses good tools and athletic ability ... Was much improved during the spring and was honored for putting the team first ... Will play an important role on the line this fall.

**2011:** Played in four games, totaling 28 offensive snaps ... Saw his first collegiate action playing nine snaps against Appalachian State ... Worked three offensive snaps with a knockdown at Marshall ... Played five snaps on offense with a knockdown against BC ... Tallied 11 snaps at Virginia ... Improved on all four major lifts in the weight room ... Was given the Don Williams TEAM UNITED Award, presented to the offensive player who puts the team first during spring workouts.

**2010:** A redshirt ... Practiced at left guard and worked on the scout team ... His 314-pound clean was the best on the scout team during fall testing ... Turned in a 385-pound front squat during winter workouts ... Opened the spring working at left guard ... Switched to the right side after five practices ... Finished up the spring in the No. 2 spot on that side.

**High School:** A talented lineman for Coach David Cooper at Midlothian High ... Listed as the No. 28 offensive guard in the country and the No. 16 player in the state by Rivals ... Rated the No. 18 prospect in Virginia by The Roanoke Times ... Ranked the No. 47 offensive guard in the country by Scout.com ... Listed as the No. 49 offensive guard in the country by ESPN/ Scouts Inc. ... Ranked as the No. 20 player on the Virginia 37 by SuperPrep ... Named to PrepStar's All-Atlantic Region Team as an offensive lineman ... A member of the SuperPrep Mid-Atlantic Team ... Named first-team allstate by The Associated Press and the VHSCA for the Group AAA level as an offensive guard ... Earned first-team All-Dominion district his final two years and earned all-region honors his senior year.

**Personal:** Matthew Brenton Arkema ... Born 8/18/91 in Henrico County, VA ... Son of Carolyn and Bruce Arkema ... Enrolled in management.

40

# 13 BOYE AROMIRE

### ROVER • 6-0 • 196 • SO. WASHINGTON, D.C. • H.D. WOODSON H.S.

Put himself in line for some playing time at the safety positions with a good spring showing ... Played mainly on special teams last fall as a true freshman ... Saw brief time at rover but didn't make as much progress as the coaches had hoped ... Made up for that in the spring while playing well at both rover and free safety ... Took control from a communication standpoint ... Will start out the season working at rover but could be used at either spot if he continues to improve.


**2011:** Played in 10 games, mostly on special teams ... Had four tackles on the season ... One of seven true freshmen to see action ... Had a solo tackle in the win over Appalachian State ... Worked seven defensive snaps and four on special teams at Marshall while also seeing brief action on special teams in the Miami game ... Played seven special teams snaps at Wake Forest ... Picked up a tackle on special teams against BC ... Saw brief work on special teams at Duke ... Added a solo tackle on coverage at Georgia Tech ... Worked eight snaps on coverage against UNC and seven more at Virginia ... Had a tackle in the Sugar Bowl against Michigan ... Got some work at both safety positions during spring practice.

**2010:** Entered school in January 2011 after completing his senior season of high school football ... Participated in the Hokies' off-season program ... Posted a 35-inch vertical jump and ran a 4.49 clocking in the 40 ... Opened spring practice working at cornerback ... Moved to rover midway through ... Had two tackles and broke up a pass in his first spring scrimmage ... Led the team with six tackles in one of the major scrimmages ... Added three tackles in the Maroon-White game.

**High School:** A SuperPrep All-American for Coach Greg Fuller at H.D. Woodson ... Had 66 tackles, four interceptions and eight pass breakups his senior season ... Also returned three kickoffs and two punts for scores ... A second-team All-Met selection by The Washington Post ... Had 74 tackles as a junior, including five sacks, and two interceptions ... Rated as the No. 3 player in Washington, D.C., and the No. 37 cornerback in the country by Rivals ... Ranked as the No. 8 player in the Mid-Atlantic and the No. 33 defensive back in the country by SuperPrep ... Ranked as the No. 47 cornerback in the country by ESPN.com/Scouts, Inc. ... Rated the No. 27 defensive back in the country in SuperPrep's preseason edition ... An All-Atlantic Region selection by PrepStar ... Played in the Chesapeake Bowl All-Star Game.

**Personal:** Adeboye Ajibade Aromire ... Born 3/10/93 in Washington, DC ... Son of Modupe Aromire ... Enrolled in university studies.

Tackles	G	UT	AT	Tot.	Loss	Sacks	PBU
2011	10	3	1	4	0- 0	0- 0	0





A speedy young receiver who will be watched closely when practice resumes ... Made a positive impression with a good spring ... Has good hands and skills, just needs a little more consistency ... A good summer preparation could put him in position for playing time.

**2011:** Was redshirted ... Worked at the split end position ... Turned in a 4.38 timing in the 40 during off-season testing ... Caught a 37-yard touchdown pass during one of the Hokies' spring scrimmages.

**High School:** A standout wide receiver for Coach Michael Palmieri at Mallard Creek High ... A second-team All-Observer selection by The Charlotte Observer ... First-team All-Mecklenburg County ... An all-conference pick in I-MECK 4A ... Had 41 catches for 1,036 yards and 15 touchdowns his senior year ... Also ran track, placing second in the high jump at the conference meet.

**Personal:** Kevin Tuffour Asante ... Born 10/28/92 in Brooklyn, NY ... Son of Betty Abrafi ... Enrolled in university studies.

# PRONUNCIATION GUIDE

Kevin ASANTE	uh-SAHN-tay
Nick ACREE	A-cree (long A)
Matt ARKEMA	AR-kih-mih
BOYE AROMIRE	. BOY-yay uh-RO-muh-ray
Riley BEIRO	BYE-row
DETRICK Bonner	DEE-trick
Michael BRANTHOVER	BRAN-oh-ver
Augie CONTE	CON-tee
-	tuh-REEK

Ken EKANEM	ee-CAN-em
ANTONE Exum	AN-tone
Conor GOULDING	GOOL-ding
JERON GOUVEIA-Winslow	JARE-in Goo-VAY-uh
DER'WOUN Greene	DARE-ee-on
Mark IRICK	EYE-rick
KYSHOEN Jarrett	KY-shawn
Ethan KEYSERLING	KY-ser-ling

Brian LAITI	LY-tee
Mark LEAL	lee-AL
DONALDVEN Manning	DON-uh-vin
DADI Nicolas	Daddy
DYRELL Roberts	Die-RELL
Brian RODY	R0-dee
Adam TARASCHKE	tuh-RASH-kee
Michael VIA	VYE

# LOGAN BAKER

SNAPPER • 5-11 • 222 • R-FR. LEBANON, VA. • LEBANON H.S.

A walk-on who hopes to be in the competition for the long snapping duties ... Had the best bench press among the snappers during off-season testing at 320 pounds ... His summer preparation will go a long way toward determining his status when practice resumes.

**2011:** Joined the team in January for off-season workouts ... Went through spring practice working with the long snapping corps.

**High School:** A three-year letterwinner for Coach John Adams at Lebanon High School ... Played linebacker and long snapped ... A Southwest Virginia All-Star selection ... Also wrestled, qualifying for the state tournament twice ... Threw the shot put for one year on the track & field team.

**Personal:** Logan Blake Baker ... Born 4/20/92 in Abingdon, VA ... Son of Amy and Neil Smith ... Majoring in business.





TYLER BARFIELD

OFFENSIVE GUARD • 6-1 • 309 • R-JR. HERNDON, VA. • WESTFIELD H.S.

A strong player who has seen practice time at both guard positions ... Posted the top front squat (515) on the team during off-season testing ... Works hard and fills an important role.

**2011:** Provided depth at the right guard position ... Did not dress for any games, but served as a valuable member of the scout team ... Turned in a team-best 515-pound front squat during off-season testing ... Tied for the top bench press at 440 pounds ... Moved to left guard for spring practice.

**2010:** A member of the practice squad working at right guard ... Led the scout team with a 435-pound bench press during fall testing ... Had a 475-pound front squat and a 363-pound jerk on the way to Iron Hokie honors during the off-season ... Moved to center for spring practice ... Switched back to right guard early on.

**2009:** Joined the team as a walk-on ... Practiced at left guard while working with the scout team in the fall ... Had a 385-pound bench press and 500-pound back squat during winter workouts.

**High School:** Played offensive guard and defensive tackle for Coach Tom Verbanic at Westfield High ... Was named first-team All-Met on offense by The Washington Post as a senior ... A two-time first-team all-district, all-region and all-state pick ... Helped team to a state title and a 37-3 record over four seasons ... Also lettered in lacrosse.

**Personal:** Tyler Nathaniel Barfield ... Born 7/27/90 in Washington, DC ... Son of Richard and Helen Barfield ... Majoring in finance.



Moves into the starting job at left tackle after sharing time there the past two seasons ... Has everything you look for at that position ... Will be called on to anchor the line and needs to raise his play to that level ... Gives you the protection aspect with his size and long arms ... A key player for the Hokies this fall.

**2011:** Rotated with Andrew Lanier at left tackle ... Played in all 14 games ... Played over 450 snaps on offense and 66 on special teams for a total of over 500 ... Played 42 snaps and graded out with a 90 percent blocking efficiency against Appalachian State ... Saw action for 33 snaps at ECU ... Graded out at 87 percent with a knockdown on 40 plays in the win over Arkansas State ... Worked 44 offensive snaps and graded out at 88 percent in the win at Marshall ... Graded 82 percent with a knockdown against Clemson ... Saw action for 31 snaps in the win over Miami ... Worked 31 more snaps at Wake Forest with two knockdowns ... Had an 84 percent grade with two knockdown blocks against BC ... Had a knockdown at Duke while grading 82 percent ... Graded out with an 85 percent blocking efficiency during 35 snaps at Georgia Tech ... Picked up two knockdowns against UNC ... Recorded 23 snaps and a knockdown at

Virginia ... Had a 91 percent grade in 23 snaps with three knockdowns in the ACC Championship Game against Clemson.

**2010:** Played in 12 games and had nine knockdown blocks ... Battled turf toe for most of preseason camp ... Saw his first action with 25 snaps against East Carolina ... Played 16 snaps at Boston College with a pair of knockdown blocks ... Added an additional seven plays at NC State ... Worked 20 snaps in the Central Michigan game ... Picked up 33 snaps during the Wake Forest game and another 36 plays against Duke ... Was in on 30 plays against Miami and 17 versus Virginia ... Had three knockdowns over 24 plays in the ACC title game against FSU ... Played in the Orange Bowl ... Ran a 4.96 in the forty during off-season workouts.

**2009:** Was in for 16 offensive snaps at left tackle against Marshall ... Picked up eight plays in the Boston College and delivered a knockdown block ... Got four plays at tackle during the Maryland game ... Worked 15 snaps on offense against NC State ... Had three plays at tackle during the Virginia game and got seven plays on the extra point/field goal team ... His 31 1/2 inch vertical jump was the second-best among the offensive linemen during off-season workouts ... Moved to the top of the depth chart at left tackle during spring workouts.

**2008:** Redshirted while working with the scout team offense at right tackle ... Improved in three of the four main lifts during off-season strength and conditioning tests ... Opened spring practice working at left tackle and finished No. 2 on the depth chart.

**High School:** A two-way starter along the line for Coach Kevin Motsinger ... Rated the No. 26 offensive tackle in the country by ESPN. com/Scouts, Inc. ... Ranked the No. 29 offensive tackle in the country by SuperPrep ... Ranked the No. 36 offensive tackle in the country by rivals. com ... Listed as the No. 10 player in the Tar Heel State by rivals.com ... Rated the No. 16 prospect in North Carolina by SuperPrep ... Named first-team all-state by The Associated Press as a senior.

**Personal:** Nicholas Julian Becton ... Born 2/11/90 in Fayetteville, NC ... Son of Nick Becton and Dale Pelsey-Becton ... Graduated with a degree in apparel, housing and resource management (residential property management).



A valuable special teams member who also gives the Hokies solid play at fullback ... Has a little nastiness to him ... Can catch the ball out of the backfield ... A Super Iron Hokie in the strength and conditioning program ... Benefits from being a tailback in high school.

**2011:** Played in all 14 games, mostly on kickoff return ... Played five snaps on offense and 55 on special teams for a total of 60 ... Saw action on eight plays against Appalachian State, including three on special teams and five at fullback ... Was in on three special teams at ECU ... Worked three special teams plays in the win over Arkansas State ... Played three snaps on special teams at Marshall and five against Clemson ... Saw action for six special teams plays in the win over Miami and four more against Wake Forest and BC ... Worked three plays on special teams at Duke ... Contributed for five plays on special

teams at Georgia Tech and two more against UNC ... Contributed on a special teams play at Virginia and six more against Clemson in the ACC Championship Game.

**2010:** Joined the team as a walk-on ... Spent a few practices at free safety before moving to tailback ... Worked there while redshirting during the fall ... Excelled in the weight room, earning Super Iron Hokie honors ... Combined a 370-pound bench press with a 430-pound front squat ... Was switched to fullback for spring practice ... Caught a 2-yard pass in the first scrimmage work of the spring ... Also caught a pass in the Maroon-White game.

**High School:** Lettered three seasons as a running back and free safety for Coach John Thomas at McLean High ... Was first-team all-district and all-region as a senior when he rushed for over 1,400 yards and 19 touchdowns ... Ran for 287 yards and four TDs in an overtime win that season ... Returned four kickoffs for touchdowns during his career and finished with over 2,500 yards rushing ... Also excelled in baseball.

**Personal:** Joseph Riley Beiro ... Born 4/30/92 in Alexandria, VA ... Son of Greg Beiro and Kathylyn Barranco ... Enrolled in apparel, housing and resource management (residential property management).



OFFENSIVE GUARD • 6-5 • 311 • R-SO. JACKSONVILLE, FLA. • THE BOLLES SCHOOL

A highly regarded transfer from the University of Georgia ... Worked at tackle while sitting out the 2011 season ... Moved to right guard for spring practice ... Coaches feel it is a better fit ... A good run blocker who is still adjusting to pass protection in Tech's system ... Combines maturity with good size and strength ... Finished spring at the top of the depth chart but the battle will resume in August ... Has the potential to be a real asset.

**2011:** Sat out the season per NCAA rules after transferring ... Practiced with the team ... Earned Super Iron Hokie honors during spring testing ... Had a 440-pound front squat ... Switched to guard for spring practice.

**Georgia:** Redshirted as a true freshman while undergoing rehabilitation for a knee injury suffered in high school ... A recipient of the Walter C. Troutman Football Scholarship Endowment.

**High School:** A highly ranked offensive line product for Coach Corky Rogers at The Bolles School ... A SuperPrep All-American and member of the All-Dixie team ... Named to PrepStar's Top 150 Dream Team ... Ranked the No. 89 player in the country, the No. 10 offensive tackle in the country, the No. 29 player in the south and the No. 13 player in the state of Florida by Scout.com ... Rated as the No. 76 player in the country, the No. 12 offensive tackle in the country and the No. 5 player in Florida by Rivals ... Ranked as the No. 19 in the ESPNU 150 ... A member of the Mobile Press-Register Super Southeast 120 ... Selected to play in the Under Armour All-America game ... Missed part of senior season due to injury.

**Personal:** Brent Edward Benedict ... Born 1/18/92 ... Son of Ed and Holly Benedict ... Enrolled in apparel, housing and resource management (residential property management).

8

# DETRICK BONNER

## FREE SAFETY • 6-0 • 186 • R-SO. MCDONOUGH, GA. • LUELLA H.S.

Moved from cornerback to free safety as part of an experiment during the spring ... Ended up earning a starting job ... Proved to be a good communicator and a take-charge guy ... Also showed he could be physical enough for the job ... Can run with receivers ... Brings instincts and play-making ability to the position ... Named the team's most improved defensive player following spring practice.


2011: Played in 13 games, picking up four starts, including two at corner and one at whip linebacker ... Played over 308 snaps on defense and 93 on special teams for a total of over 400 ... Had 27 tackles, 3.5 tackles for loss, three pass breakups, an interception and a fumble recovery on the season ... Had two tackles in first collegiate action against Appalachian State ... Saw action during seven plays at East Carolina, including four on special teams ... Was in on two defensive snaps and four special teams plays against Arkansas State ... Had a solo tackle in 12 defensive plays at Marshall, while also working eight special teams plays ... Saw brief action on special teams against Miami ... Stepped in at corner for an injured Jayron Hosley during the first quarter of the Wake Forest game ... Tied for team lead with eight tackles, including five solo stops ... Also had a tackle for loss and a breakup during 49 snaps on defense ... Made first career start against Boston College at corner ... Had five tackles, two breakups and recovered a fumble in the fourth quarter ... Saw brief action in the secondary at Duke, while working six plays on special teams ... Worked 10 plays on special teams at Georgia Tech while also seeing 16 snaps at corner ... Started at whip linebacker against UNC and worked 47 defensive snaps ... Posted two tackles and assisted on a tackle for loss ... Earned the start again at whip at Virginia and notched his first career interception in the third guarter while adding two stops ... Filled in for 60 snaps at corner during the ACC Championship Game against Clemson when Jayron Hosley was injured ... Registered six tackles, including two for seven lost yards ... Got the start in the Sugar Bowl against Michigan, picking up a tackle and a pass breakup ... Won the Dr. Richard M. Bullock Award, given to the defensive player who shows the most improvement during the spring workouts.

**2010:** Helped out on the scout team while redshirting ... Posted a 38inch vertical jump during fall testing ... Had a 340-pound front squat in off-season work ... Posted five tackles and broke up a pass in the team's first full spring scrimmage ... Picked up three tackles in the last scrimmage ... Contributed five tackles, a tackle for loss and a pass breakup during the Maroon-White game ... Also returned two kickoffs for 42 yards in that game.

**High School:** A versatile player for Coach Paul Burgdorf at Luella High ... Ranked the No. 88 cornerback in the country and the No. 81 player in the state by Scout.com ... Ranked as the No. 78 player on the Dixie 296 by SuperPrep ... A member of the SuperPrep Dixie Team ... Named to PrepStar's All-Southeast Region Team as a defensive back ... Finished with 74 tackles and three interceptions his senior year, earning first-team all-district honors at defensive back ... A preseason All-Dixie Region selection by SuperPrep ... Caught 24 passes for 504 yards and four touchdowns on offense and had one interception and 26 total tackles as a junior ... Earned first-team All-Region 2-AAAAA honors his junior season.

**Personal:** Detrick Derrell Bonner ... Born 2/15/92 in Miami, FL ... Son of Demetrius and Deshawn Bonner ... Enrolled in sociology.

Tackles	G	UT	AT	Tot.	L	.055	:	Sacks
2011	13	17	10	27	3.5-	10	0-	0
Interceptions		G	No.	Yds.	Avg.	TD	LG	PBU
2011		13	1	0	0.0	0	0	4



# 38 MICHAEL BRANTHOVER PUNTER/PLACE-KICKER • 5-8 • 187 • SO. DAYTON, MD. • DEMATHA H.S.

Was pressed into duty as a true freshman last fall ... Handled the punting duties for a portion of the season but battled with inconsistency ... Did turn in a 75-yard punt at Duke that tied for the second-longest in school history ... Has plenty of potential if he can harness it ... Could be the top candidate for the punting and place-kicking duties when practice resumes but will have plenty of competition from newcomers come August ... Should also figure into the battle for kickoff duties.

**2011:** Played in six games ... Punted 25 times for 915 yards (36.6 yard average) ... One of seven true freshmen to play for the Hokies ... Saw first collegiate action as the starting punter in the win over Miami ... Punted twice for 84 yards, including a long of 52 ... Punted seven times for 295 yards, including a long of 58 yards at Wake Forest ... Downed three punts inside the 20 ... Punted five times for a 31-yard average against BC ... Boomed a 75-yard punt at Duke, which tied for the second longest in Tech history ... Totaled six punts for a 37-yard average, including one downed inside the 20 ... Had two punts for 69 yards against Georgia Tech, including a punt downed at the Yellow Jacket 6-yard line ... Punted three times for 90 yards against UNC ... Averaged 38.9 yards on eight punts during spring scrimmages ... Made one of three field goal tries.

**High School:** A standout kicker for Coach Bill McGregor at DeMatha High ... A first-team all-state selection, as well as first-team All-Met by The Washington Post, his senior season ... Connected on 7-of-8 field goals with

a long of 49 yards and had 59 touchbacks that year ... Selected to the Chesapeake Bowl, an all-star game played in Maryland ... Also named first-team all-state and All-Met his junior season after hitting on 6-of-7 field goals with a long of 44 yards and recording 34-consecutive touchbacks ... Contributed as a punter, as well.

**Personal:** Michael Joseph Branthover ... Born 10/15/92 ... Son of Brian and Jean Branthover ... Studying finance.



An extremely valuable special teams player who also helps provide outstanding depth at the whip linebacker position ... An Iron Hokie in the weight room and a fearless hitter on the field ... Can be counted on for top effort ... Has the experience to play a number of roles if needed.

**2011:** Played in all 14 games, seeing a total of over 90 snaps, all on special teams ... Had two solo tackles and an assist against Appalachian State ... Saw action on four special teams plays at ECU ... Worked five special teams plays in the win over Arkansas State ... Assisted on a special teams tackle at Marshall and worked two special teams plays against Clemson ... Picked up a tackle on special teams in the win over Miami ... Credited with two tackles on special teams at Wake Forest ... Made another tackle on coverage against BC ... Assisted on a special teams tackle at Duke ... Contributed two tackles on seven special teams snaps at Georgia Tech ... Worked five special teams plays against UNC and seven at Virginia .... Tallied three plays on coverage in the ACC Championship Game against Clemson ... Picked up two snaps in the Sugar Bowl against Michigan.

**2010:** Played in every game on special teams ... Finished third in special team tackles with 13 ... Worked at rover when practice opened ... Picked up a tackle on special teams against Boise State ... Made two tackles on kickoff returns in the JMU game ... Had two special team tackles against NC State ... Was in on two more tackles on coverage against Wake Forest ... Had a



tackle in the Duke game ... Downed a punt inside the 20 and added a tackle on special teams against Georgia Tech ... Had a tackle and a punt downed inside the 10 at UNC ... Collected a tackle on coverage during the win over FSU in the ACC title game ... Had two tackles and forced a fumble during the Orange Bowl game ... Led the secondary with a 430-pound front squat during the off-season, earning Super Iron Hokie recognition along the way ... Moved to free safety midway through spring practice due to injuries at the position ... Had five tackles and a breakup in the third scrimmage ... Intercepted a pass during the Maroon-White game.

**2009:** Sat out the season due to NCAA transfer rules ... Worked at whip linebacker on the scout team ... His 395-pound front squat was tops among the whips during off-season testing ... Earned Iron Hokie honors ... Moved to rover in the spring ... Posted three tackles and a fumble recovery in the Maroon-White spring game.

**Duquesne:** Played in 10 games for Duquesne in 2008, recording 50 tackles ... Included in those 50 tackles were 5.5 tackles for loss and two sacks ... Also had two pass break ups and two forced fumbles ... Had a 31-yard kickoff return.

**Prep School:** Had two sacks, five tackles, and forced a fumble that was recovered for a touchdown in Fork Union's season-ending 34-0 win over Hargrave Military Academy ... Played for a FUMA team that finished 9-2 and sent over a dozen players to NCAA Bowl Championship Subdivision teams.

**High School:** Had 91 tackles, two fumble recoveries and an interception as a senior linebacker for Coach Kevin Heider at Thomas Stone High School ... Was named first team All-Southern Maryland Athletic Conference by the Washington Post and the Maryland Independent ... Also competed on the track team.

**Personal:** Wiley Deacon Brown ... Born 9/30/89 in Washington, DC ... Son of the late Chuck Brown and Jocelyn Brown ... Brother Nekos was a starting defensive end for the Hokies ... Enrolled in sociology.

Tackles	G	UT	AT	Tot.	Loss	Sacks	
2010	14	8	5	13	0- 0	0- 0	
2011	14	6	7	13	0- 0	0- 0	
Career	28	14	12	26	0- 0	0- 0	



Has moved around in the secondary since joining the team as a walk-on in January 2011 ... Started out at rover and has since picked up practice reps at free safety and cornerback ... Has made strides in the strength and conditioning program ... A team-first player who the coaches can count on.

**2011:** Was redshirted while playing on the scout team ... Moved back to rover before finishing the fall at cornerback ... Was an Iron Hokie during off-season workouts ... Was in on two tackles twice in four spring scrimmages.

**2010:** Joined the team in January for off-season workouts ... Worked at the rover position briefly, then moved to free safety ... Had a tackle in each of the team's first two spring scrimmages ... Posted three tackles in the Maroon-White game.

**High School:** Played running back, defensive back and receiver for Coach John Adams at Lebanon High ... Lettered three seasons ... Was all-district, all-region and first-team all-state on defense his senior season ... Helped the team to a pair of regional titles ... Returned a punt 60 yards during the 2009 regional title game against Gate City.

**Personal:** Nicholas Blake Bush ... Born 6/2/91 in Abingdon, VA ... Son of Ronnie and Debra Bush ... Enrolled in agricultural sciences.

82

# WILLIE BYRN

### FLANKER • 5-10 • 179 • R-SO. VIRGINIA BEACH, VA. • FIRST COLONIAL H.S.

A talented walk-on who helps provide depth at receiver ... Works hard and never lets up ... Has earned the coaches' trust ... Is coming off a good spring showing ... Has the ability and intangibles to help out ... Could also figure in on special teams.

**2011:** Played in four games, totaling 18 offensive snaps ... Saw first collegiate action at wide receiver at Marshall ... Picked up two plays against BC on offense ... Saw brief action on offense at Georgia Tech ... Made first collegiate reception for 15 yards at Virginia.

**2010:** Redshirted during the fall, while working as a flanker ... His NFL shuttle time of 4.04 was the second-best among the receivers and fifthbest on the team ... Caught three passes for 29 yards during the third scrimmage of spring practice ... Returned a kickoff 19 yards during the Maroon-White game ... Also ran a reverse in that game for a 9-yard gain.

**High School:** Saw action as a free safety, running back and receiver for Coach Bill McIntyre at First Colonial ... Also picked up some work as a return man and holder ... Was named first-team All-Beach District as a punt returner ... Was second-team All-Tidewater District as an athlete ... Earned the All-Around Pure Football Player Award at a summer combine.

**Personal:** William Spencer Byrn ... Born 6/14/92 in Long Beach, CA ... Son of Spencer and Kim Byrn ... Enrolled in political science.



CORNERBACK • 5-6 • 170 • R-SO. HAMPTON, VA. • HAMPTON H.S.

A hard worker who currently plays a backup role in the secondary ... Is benefiting from the strength and conditioning program ... Possesses good athletic skills ... Can always be counted on for top effort.

**2011:** Worked on the scout team defense at cornerback ... Had a personal-best 340-pound front squat during off-season workouts ... Broke up a pass and had three tackles during one of the Hokies' spring scrimmages.

**2010:** Joined the team as a walk-on when school started ... Worked at cornerback while redshirting ... Improved in all four major lifts in the weight room and posted a 38-inch vertical jump ... Had a tackle for loss, two total tackles and a pass breakup during one spring scrimmage and a pair of tackles in another.

**High School:** Played running back and defensive back for Mike Smith at Hampton High ... Rushed for over 500 yards and three touchdowns his senior season ... Also a standout in track, winning the Peninsula District Outdoor long jump championship as a senior.

**Personal:** Christopher Branden Caver ... Born 7/4/92 in Prattville, AL ... Son of Melissa Caver ... Enrolled in food science and technology (science concentration).

2



# MICHAEL COLE

# ROVER • 6-1 • 200 • R-FR. ROANOKE, VA. • CAVE SPRING H.S.

Got a look at both safety positions during the spring but a hamstring injury slowed his progress ... Will concentrate on the rover position when practice resumes ... Combines an outstanding work ethic with toughness ... A good summer preparation will be important ... Still has some work to do in August.

**2011:** Was slowed by a neck stinger and redshirted ... Worked at free safety during the fall and at FS and rover in the spring ... Bothered by hamstring problems during spring drills and missed some valuable reps.

**High School:** A selection to the inaugural National Underclassmen Combine All-World Gridiron Classic ... An honorable mention all-region selection at Cave Spring High School for Coach Tim Fulton by PrepStar ... A first-team Group AA all-state selection at defensive back by the AP and VirginiaPreps his senior season ... As a senior, was named the defensive player of the year in the River Ridge District and was a first-team selection in Region IV, as well ... Finished with 88 tackles, three interceptions and four fumble recoveries ... Overall, scored 16 touchdowns during the season and had over 1,400 all-purpose yards ... Rushed for 576 yards and 11 touchdowns and had 68 tackles, including 10 for loss and two sacks, and two interceptions as a junior ... Rated the No. 15 prospect in Virginia by The Roanoke Times ... Ranked as the No. 16 player in the state on the Virginia 43 by SuperPrep ... Listed as the No. 21 player in the state by Rivals ... Listed as the No. 86 safety in the country by Scout ... Ranked as the No. 93 safety in the country by ESPN.com/Scouts, Inc.

**Personal:** Michael George Cole ... Born 2/22/93 in Roanoke, VA ... Son of Jim and Mary Cole ... Enrolled in biological sciences.



CHESAPEAKE, VA. • OSCAR SMITH H.S.


Entered school straight from high school in January ... Showed a lot of maturity to his adjustment to college both on and off the field ... Made plays and got better as the spring went along ... His best practices were the last three or four of the spring ... Needs to use the summer to get in the weight room and get stronger ... Has the coaches pumped about his future.

**2012:** Did not sign NLI as he graduated high school early and enrolled at Virginia Tech in January ... Went through off-season workouts with the team ... Earned Iron Hokie honors and ran a 4.48 in the 40 ... Had four carries for 37 yards, including a 23-yard touchdown run during the team's final spring scrimmage.

**High School:** A SuperPrep and PrepStar All-American ... A National Underclassmen Combine East Regional First-Team All-America selection ... Rushed for 1,488 yards and 20 touchdowns as a senior despite missing three

games with an ankle injury ... Led his team to the Group AAA Division 6 state title his senior season ... A two-time first-team All-Tidewater selection by The Virginian Pilot ... Named The Chesapeake Sports Club Player of the Year ... A first-team All-Southeastern District selection at tailback his senior season ... A member of the National Underclassmen Combine preseason East Regional First-Team ... Rushed for 1,402 yards and 21 touchdowns as a junior ... Finished his career with 4,416 yards rushing ... Scored 326 points in his career - fifth all time in the South Hampton Roads area ... Listed as the No. 101 overall prospect in the country, the No. 3 all-purpose back in the country and the No. 5 prospect in Virginia by Rivals ... Rated the No. 6 prospect in Virginia by The Roanoke Times ... Ranked as the No. 7 player in the state of Virginia by SuperPrep ... Ranked as the No. 10 all-purpose back in the country and the No. 10 player in his state by 247Sports ... Ranked as the No. 25 tailback in the country by Tom Lemming on MaxPreps ... Listed as the No. 32 running back in the country by Scout ... Ranked as the No. 24 running back in the country, the No. 49 player in his region and the No. 9 player in the state by ESPN Recruiting Nation.

**Personal:** Joel David Coleman ... Goes by "J.C." ... Born 1/13/94 in Norfolk, VA ... Son of Mychelle and Joel Coleman ... Major is human nutrition, foods and exercise.





Is coming off a personal-best season that included 36 catches for 480 yards and three touchdowns ... Also coming off a late-season knee injury that required surgery after the season ... Is on pace to be back when practice resumes ... His summer preparation and conditioning will be extremely important ... A big, strong target who can run ... Is expected to play a big role for the Hokies when he returns to form.

2011: Played in all 14 games, starting three ... Played over 400 snaps on offense and 21 on special teams ... Had 36 receptions for 480 yards and three touchdowns ... Led the team with four catches in the win over Appalachian State, for 29 yards ... Saw action for five offensive snaps at ECU ... Caught two passes for 61 yards, including his first career TD, a 49-yarder in the second quarter in the win over Arkansas State ... Recorded a team and career-high eight catches for 66 yards in his first career start at Marshall ... Registered four catches for 44 yards against Clemson ... Hauled in a pass for 6 yards in the win over Miami ... Made one grab for 13 yards at Wake Forest ... Caught a pass for 28 yards against BC and picked up another catch for 5 yards at Duke ... Hauled in two passes for 56 yards at Georgia Tech, including a 38-yarder in the third quarter ... Caught the game-winning, 4-yard TD late in the third quarter against UNC ... Finished with two grabs for 23 yards ... Caught a pass for two yards at Virginia ... Started the ACC Championship Game against Clemson and turned in a career-high 116 yards receiving on seven catches ... Hauled in a 45-yard TD in the first quarter ... Had two grabs for 31 yards in the Sugar Bowl against Michigan ... Had offseason surgery on his PCL and missed spring practice.

**2010:** Played in nine games ... Had three catches on the season for 29 yards ... Started on the punt return/block team ... Saw some special teams duty during the first two games ... Picked up 11 snaps at receiver against ECU ... Played on special teams at BC ... Caught two passes for 16 yards in the NC State game and added a knockdown block ... Caught a pass for 11 yards against Central Michigan ... Was injured in practice before the Wake Forest game and was lost for three games ... Returned for a play on special teams at Miami ... Saw brief time at receiver against Virginia ... Also saw some action in the Orange Bowl game ... Turned in the best front squat among the receivers during off-season workout at 450 pounds ... Earned Super Iron Hokies recognition ... Caught six passes for 80 yards in the team's last major scrimmage of the spring ... Had an 11-yard grab during the Maroon-White game.

**2009:** Was in for two special team plays in the opener ... Got seven plays on offense and seven on the punt return/block team against Marshall ... Worked five special team plays against Nebraska and five more in the Miami game ... Turned in nine special team plays at Duke ... Got three snaps at receiver and 10 on special teams in the BC game ... Played nine special team plays at Georgia Tech ... Had nine more in the UNC game ... Saw special team action at ECU ... Played four offensive snaps and five special team plays at Maryland ... Picked up three plays on the kickoff return team against NC State and four at Virginia ... Saw special team action in the Chick-fil-A Bowl ... Earned Iron Hokies honors during off-season workouts ... Had a 38-inch vertical jump ... Had three catches for 29 yards during the team's final spring scrimmage.

**Prep School:** The No. 7 prep school player in the country, as ranked by Rivals, following a season at Fork Union Military Academy where he played for Coach John Shuman.

**High School:** Named first-team Group A all-state as a running back by The Associated Press his senior year ... Also named first-team all-state by the

VHSCA, earning Offensive Player of the Year honors ... Scored 19 touchdowns on just 98 carries as a senior for Coach Joe Fowler at Goochland ... Rushed for 1,344 yards and averaged 13.7 yards per carry ... Caught a touchdown pass, threw one and returned a kick for a score ... Earned *Richmond Times-Dispatch* first-team All-Metro honors his junior and senior seasons ... Helped school to a Virginia Group A, Division 2 state championship as a junior ... Rushed for 1,403 yards (12.3 yards per carry) and 22 touchdowns that year ... Added three touchdowns receiving ... Ranked the No. 11 player in the state of Virginia by The Roanoke Times coming out of high school ... Listed as the No. 265 player on the Scout 300 ... Ranked the No. 37 wide receiver in the country and the No. 9 player in the state of Virginia by Rivals.com ... Ranked the No. 46 wide receiver in the country by SuperPrep ... Rated the No. 66 wide receiver in the country by ESPN.com/Scouts, Inc. ... Ranked the No. 11 player in the Commonwealth by Scout.com ... Rated the No. 15 prospect in Virginia by SuperPrep.

**Personal:** Donald Maurice Coles, Jr. ... Born 9/29/89 in Henrico, VA ... Son of Donald and VeeAnne Coles ... Enrolled in sociology.

Receiving	G	No.	Yds.	Avg.	TD	LG
2010	9	3	27	9.0	0	14
2011	14	36	480	13.3	3	49
Career	23	39	507	13.0	3	49



STAFFORD, VA. • BROOKE POINT H.S.

Played extremely well last season while starting 13 games at end and one game, a win at Georgia Tech, at tackle ... Led the defensive line in tackles with 59 and the team in QB hurries with 29 ... Also had an interception ... Plays the game with emotion ... Chases down plays and never lets up ... Is being looked to for another big year.

**2011:** An honorable mention All-ACC selection at defensive end ... Started all 14 games ... Played over 700 snaps on defense and 41 on special teams ... Had 57 tackles, including 9.5 tackles for loss and six sacks, along with an interception and 29 quarterback hurries on the season ... Had four assisted tackles and a QB hurry in the opener against Appalachian State ... Had three tackles, two quarterback hurries and a sack for nine lost yards at ECU ... Registered five tackles, a sack for eight lost yards and a QB hurry in the win over Arkansas State ... Had 2.5 sacks for 15 lost yards, five tackles and four hurries in the win at Marshall ... Picked up three tackles and two hurries in the Clemson game ... Had a sack for seven lost yards and four total tackles in the win over Miami ... Assisted on a sack, had a TFL and three total stops to go along with a hurry at Wake Forest ... Posted three QB hurries and a solo stop against BC ... Had three solo stops, a TFL and six hurries at Duke ... Moved inside to defensive tackle and started at DT for the Georgia Tech game ... Tallied 11 tackles and half a tackle for loss against the Yellow Jackets ...

Returned to end for the UNC game and posted four tackles with three hurries ... Recorded first career interception at Virginia and returned it 22 yards in the fourth quarter, setting up a touchdown ... Added two tackles, an assist on a TFL and a hurry ... Made two tackles with three hurries in the ACC Championship Game against Clemson ... Recorded seven tackles, including one for loss, in the Sugar Bowl against Michigan.

**2010:** Got his first action with 26 snaps against Boise State ... Recovered a fumble ... Started and had three tackles and a hurry in the JMU game ... Was in on four tackles in the ECU game ... Picked up a tackle in 14 plays against NC State ... Contributed seven tackles, 1.5 sacks and three hurries while playing 36 downs against Central Michigan ... Had a sack for a 6-yard




loss in the Wake Forest game ... Also picked up a sack while playing 18 snaps against Duke ... Had 40 plays at UNC with two tackles, including one behind the line ... Was in on two sacks during the Virginia game ... Added a tackle against FSU in the ACC Championship and another versus Stanford in the Orange Bowl ... An Iron Hokie in the weight room during the off-season ... Moved into a starting end spot in the spring ... Also got some reps at tackle ... Posted seven tackles, including two sacks and two other tackles behind the line during one scrimmage and blocked a field goal during another ... Collected two sacks and forced a fumble during the Maroon-White game.

**2009:** Redshirted during the fall ... Turned in a 365-pound bench press when he arrived in August ... Improved to 370 in the bench and had a 420-pound front squat during offseason workouts ... Registered a sack in the team's first spring scrimmage ... Added another sack in the final scrimmage ... Posted two tackles, including one for a loss in the Maroon-White game.

**High School:** Was first-team All-Commonwealth District, All-Northwest Region and *Free Lance-Star* All-Area his senior year for Coach Jeff Berry ... Registered 124 tackles, 16 sacks and 24 tackles for loss in his junior and senior seasons ... Named honorable mention All-Met by The Washington Post his final year ... As a junior, also caught 12 passes for 220 yards and three scores ... The No. 11 prospect in Virginia by The Roanoke Times ... Listed as the No. 20 strongside defensive end in the country and the No. 17 player in the state by Rivals ... Rated the No. 20 defensive end nationally by ESPN.com's recruiting service ... Ranked the No. 14 player in the state of Virginia by SuperPrep ... A

member of SuperPrep's Mid-Atlantic Team ... Named to PrepStar's All-Atlantic Region Team as a defensive lineman.

**Personal:** Lanford Lawrence Collins, Jr. ... Born 2/22/91 ... Son of Lanford and Connie Collins ... Enrolled in human development.



Moved into the top spot at flanker during the spring ... Mixes a 6-4 frame with outstanding speed ... Is physical and athletic ... Averaged a teambest 17-yards per catch in 2011 and tied for the team lead in touchdown catches with five ... Was bothered by a hamstring injury during the last week and a half of spring drills but was back to full strength by the end of school ... A good summer preparation will be important ... Needs to assume a leadership role during the summer and upcoming season ... Has what it takes to be one of the Hokies' top playmakers.

2011: Played in all 14 games, starting eight ... Played nearly 500 snaps on offense and 19 on special teams ... Caught 30 passes for 510 yards and five TDs ... Had a big game against Appalachian State, catching three passes for 140 yards and two touchdowns with a long of 63 yards ... Caught a pass for 14 yards at East Carolina ... Hauled in four passes for 27 yards in the win over Arkansas State ... Had a reception for 4 yards at Marshall ... Saw action for six plays against Clemson before re-aggravating a foot injury from previous week ... Returned for the Miami game and caught three passes for 31 yards ... Caught a 30-yard TD in the fourth quarter of the Wake Forest game ... Finished with two grabs for 39 yards ... Added three receptions for 49 yards against Boston College, including a 20-yard TD in the third quarter ... Grabbed two passes for 16 yards at Duke ... Started, but did not have a reception at Georgia Tech ... Caught a pass for 10 yards against UNC ... Started and turned a five-catch, 119-yard effort at Virginia, which included a long reception of 52 yards ... Scored on a 7-yard reception in the fourth quarter ... Picked up another start in the ACC Championship Game against Clemson and hauled in four passes for 50 yards ... Caught an 11-yard pass and a two-point conversion toss in the Sugar Bowl against Michigan.

**2010:** Played in all 14 games ... Picked up two starts ... Registered 19 catches for 239 yards and a pair of touchdowns ... Caught a 24-yard pass during the Boise State game ... Had a catch for 4 yards at BC ... Added a pair of receptions at NC State for 11 yards ... Contributed a 12-yard catch against Central Michigan ... Picked up 12 yards on a reverse against Wake Forest ... Had a personal-best six catches against Duke for 64 yards ... Caught two touchdown passes in the third quarter at UNC and finished with four catches for 81 yards ... Played 32 snaps against Virginia ... Made two catches in the ACC title game against Florida State, including a leaping first-down grab ... Made an 11-yard catch in the Orange Bowl game ... Had a school-record 44-inch vertical jump and ran a 4.37 in the 40 to gain Super Iron Hokie honors during off-season workouts ... Caught 17 passes for 236 yards and two touchdowns during spring scrimmages ... Added six receptions for 61 yards and two TDs in the Maroon-White game.

**2009:** Posted five catches on the season for 125 yards ... Also had one rush for a 7-yard gain ... Was in on 10 special team plays against Alabama ... Played 13 offensive snaps against Marshall and had seven special team plays ... Saw brief special teams duty in the Nebraska, Miami and Duke games ... Turned his first collegiate pass reception into an 80-

yard touchdown in the Boston College game ... Was in on four special team plays at Georgia Tech and three against UNC ... Played 19 snaps at receiver and caught a 9-yard pass in the win at ECU ... Also worked eight plays on special teams ... Had a 15-yard reception at Maryland ... Caught one pass for an 11-yard gain against NC State ... Saw 15 plays on offense at Virginia ... Picked up 7 yards on a run ... Had a 10-yard catch against Tennessee in the Chick-fil-A Bowl ... Posted a position-record 43-inch vertical jump on the way to Super Iron Hokie honors during off-season workouts ... Earned 100% Effort Awards for five of the team's six pre-spring 6 a.m. workouts ... Improved in three of the four major lifts during off-season workouts scrimmage of spring practice ... Won the Dr. Richard Bullock Award as the most improved offensive player of spring practice.

**2008:** Moved from quarterback to receiver because it offered a quicker chance for playing time ... Hurt his right shoulder just four practices into the preseason and underwent surgery ... Was redshirted ... Had a 40 1/2-inch vertical jump during off-season testing and ran a 4.49 forty, second fastest among quarterbacks ... Moved back to quarterback and competed for the backup duties during the first three weeks of the spring ... Completed 3-of-8 passes for 62 yards in the first full scrimmage ... Ripped off a 62-yard touchdown run during another scrimmage, gaining 85 yards on six carries ... Returned to receiver for the final week and caught a 32-yard TD pass in the final scrimmage ... Added three grabs for 48 yards during the Maroon-White game.

**High School:** A versatile player for Coach Jim Prince ... Ranked the No. 9 player in the state of Virginia by The Roanoke Times ... Ranked the No. 38 athlete in the country and the No. 12 player in the state of Virginia by rivals.com ... Rated the No. 66 athlete in the country by ESPN.com/Scouts, Inc. ... Ranked the No. 112 wide receiver in the country by SuperPrep ... Rated the No. 9 prospect in Virginia by SuperPrep ... Moved to quarterback from wide receiver in the preseason of his senior year ... Completed 104-of-233 passes for 1,837 yards and 20 touchdowns ... Also rushed for 858 yards and 12 scores ... Named first-team All-Tidewater as a quarterback by The Virginian Pilot ... First-team All-Beach District ... Responsible for 17 touchdowns as a junior, passing for 670 yards, rushing for 800 yards and picking up 300 yards receiving ... Had 62 tackles on defense.

**Personal:** Marcus Darnell Davis ... Born 12/21/89 in Virginia Beach, VA ... Son of Wilford and Lillian Tann ... Graduated with a degree in human development.

Receiving	G	No.	Yds.	Avg.	TD	LG
2009	12	5	125	25.0	1	80
2010	14	19	239	12.6	2	46
2011	14	30	510	17.0	5	63
Career	40	54	874	16.2	8	80



WASHINGTON CROSSING, PA. • THE HUN SCHOOL

Opened last season as the Hokies' starting punter ... Experienced problems with consistency and was sidelined after five starts ... Will get another shot this fall ... Has the leg for the job but will need a good summer preparation.

**2011:** Played in five games ... Punted 23 times for 761 yards (33.1 average) on the season ... Punted five times for an average of 32.4 yards per kick in the opener against Appalachian State ... Had five punts for a 37.8 average at ECU ... Punted three times for a 33.3 yard average and

downed a punt inside the 20 in the win over Arkansas State ... Punted twice for 76 yards, including a long of 51 at Marshall ... Had eight punts with a long of 44 against Clemson in the regular season.

**2010:** Took part in the punting competition during the fall ... Shared time as the No. 2 punter ... Dressed for some games but did not see action ... Improved in all four major lifts in the weight room during the off-season ... Punted three times for a 41.7-yard average during the Maroon-White game.

**2009:** Rejoined the team during the second semester ... Went through winter workouts ... Was given a shot at the punting duties during spring practice ... Punted once for 37 yards during the Maroon-White game.

**2008:** Joined the team as a walk-on and competed for the place-kicking duties in both the fall and spring ... Handled a pair of kickoffs during the Maroon-White spring game.

**High School:** Was a four-year letterman for Coach Dave Dudek at The Hun School ... Made 37 of his 39 PAT attempts as a senior and was 8-for-10 on field goals with a long of 44 yards ... Also carried a 42-yard average on punts, with 30 percent of his kicks inside the opponents' 5-yard line ... Made 95 of 100 extra points during his career and was 13 of 18 on field goal tries ... Finished with a 41-yard career average on punts ... Boomed a 74-yard punt his junior season, setting a school record ... Averaged 64 yards on kickoffs ... Helped the team to three Mid-Atlantic Prep League championships ... Also a four-year letterman in golf.

**Personal:** Scott F. Demler ... Born 10/11/89 in Newtown, PA ... Son of Fred and Linda Demler ... Enrolled in finance.



# DEREK DiNARDO

LINEBACKER • 6-0 • 215 • R-SO. VIRGINIA BEACH, VA. • COX H.S.

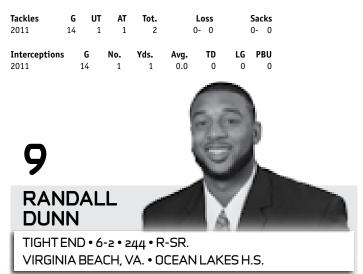
A versatile performer who finds himself working at the backer position after moving there to provide much needed depth during spring practice ... Coaches feel it is a good fit from a physical standpoint ... Possesses a good understanding of the game and Tech's defense after spending some time at whip linebacker, rover and free safety ... Also plays an important role on the Hokies' special teams.

**2011:** Played in all 14 games, mostly on special teams ... Played three snaps on defense and 77 on special teams for a total of 80 ... Had an assisted tackle and his first collegiate interception in the win over Appalachian State ... Saw action for three special teams plays in the wins against ECU, Arkansas State, and Marshall ... Worked five snaps on special teams against Clemson and six more in the win over Miami ... Played 11 snaps on special teams at Wake Forest ... Picked up a tackle on coverage against BC ... Worked three special teams plays at Duke and 12 more at Georgia Tech ... Saw action for seven snaps on coverage against UNC and another at Virginia ... Tallied three plays on coverage in the ACC Championship Game against Clemson.

**2010:** Initially listed as a tight end ... Was moved to whip linebacker after four practices ... Redshirted while working on the scout team ... Bench pressed 330 pounds during off-season testing ... Moved to rover briefly after the first five practices in the spring ... Ended up at free safety for the last eight practices ... Had four tackles during the final spring scrimmage ... Intercepted a pass and added three tackles in the Maroon-White game.

**High School:** Was a quarterback and safety for Coach Bill Stachelski at Cox High ... Named second-team all-state as a senior and was named Beach District Offensive Player of the Year ... Rushed for over 900 yards and 17 touchdowns and added 366 yards passing ... Posted 36 tackles, three sacks and a pair of interceptions ... Picked off a school-record eight passes as a sophomore.

**Personal:** Derek James DiNardo ... Born 4/1/92 in Virginia Beach, VA ... Son of Jimmy and Kathy DiNardo ... Enrolled in apparel, housing and resource management.



Brings a dimension to the tight end position that the coaches like ... Has made the transition after coming to Tech as a wide receiver ... The more the Hokies try to spread the field, the more his speed and experience as a WR make him a bigger factor ... Must continue to build his confidence and awareness ... The coaches are anxious to see how good he can be.

2011: Played in all 14 games ... Played 68 snaps on offense and 55 on special teams for a total of 123 ... Caught his first career touchdown with a 7-yard TD reception against Appalachian State ... Saw action on three special teams plays at East Carolina ... Registered a catch for 3 yards during 18 offensive snaps in the win over Arkansas State ... Worked nine offensive plays and three on special teams at Marshall ... Played three snaps on offense and five on special teams in the Clemson game ... Saw brief action on special teams in the win over Miami ... Picked up 15 plays at tight end at Wake Forest and posted two knockdown blocks ... Worked five offensive plays against Boston College and four on special teams ... Worked a play at tight end and three on special teams at Duke ... Saw action for five special teams snaps at Georgia Tech and four more against UNC ... Worked briefly at tight end and on special teams at Virginia ... Tallied 10 total snaps in the ACC Championship Game against Clemson, including four at tight end ... Earned the Frank O. Moseley Award, given to the offensive player who exhibits the most hustle during the off-season and spring workouts.

**2010:** Played in seven games ... Saw some special teams duty early in the season ... Picked up some time at tight end ... Caught a 9-yard pass in the Wake Forest game ... His 405-pound front squat was tops among the tight ends during off-season workouts ... Also had the best vertical jump (33 1/2 inches) at the position ... Had two catches, including a 69-yard TD reception during the first full spring scrimmage ... Added three catches for 33 yards in another scrimmage ... Hauled in a 25-yard throw during the Maroon-White game.

**2009:** Moved to tight end when practice opened ... Spent the fall learning the position ... Turned in a back squat of 485 pounds during offseason workouts, tops among the tight ends ... Had a 4-yard catch in one of the spring scrimmages.

**2008:** Worked at split end while redshirting ... Suffered a broken leg in December during Tech's third bowl practice ... Missed some off-season work and spring practice.

**High School:** Ranked the No. 15 player in the state of Virginia by The Roanoke Times for Coach Jim Prince ... Rated the No. 16 prospect in Virginia by SuperPrep ... Listed as the No. 229 wide receiver in the country by SuperPrep ... Ranked the No. 35 player in the Commonwealth by scout. com ... Named second-team All-Tidewater by The Virginian Pilot ... Had 37 catches for 485 yards and 13 touchdowns.

**Personal:** Randall Dunn ... Born 9/11/89 ... Son of Clifton and Cheryl McCoy ... Cousin is Tech offensive tackle Vinston Painter ... Graduated with a degree in sociology.

Receiving	G	No.	Yds.	Avg.	TD	LG
2010	7	1	9	9.0	0	9
2011	14	2	10	5.0	1	7
Career	21	3	19	6.3	1	9



Gives the Hokies dependable depth at tailback ... Has gotten his share of reps the past two springs and picked up a few in-season snaps last fall ... A tough runner who can always be counted on for top effort ... Is also a contributor on special teams.

**2011:** Played in 11 games ... Played six snaps on offense and 30 on special teams for a total of 36 ... Rushed six times for 30 yards in first collegiate action against Appalachian State ... Saw action on two special teams plays at Marshall and five more against Clemson ... Was in on six special teams plays in the win over Miami and four more at Wake Forest ... Was in on a special teams snap against BC and three more at Duke ... Contributed on five special teams plays at Georgia Tech and two at Virginia ... Made a solo tackle on special teams in the ACC Championship Game against Clemson.

**2010:** Joined the team as a walk-on ... Worked at tailback while redshirting ... Improved in all four major lifts during the off-season program ... Rushed three times for 10 yards in the first scrimmage work of the spring

... Picked up 70 yards on seven carries during the first full scrimmage ... Had a 46-yard run ... Picked up 14 yards on nine carries during the Maroon-White game and caught a 9-yard pass.

**High School:** Was a running back for Coach Stephen Magenbauer at Salem High ... Lettered three seasons, rushing for 793 yards and five touchdowns as a senior ... Also caught four TD passes ... Rushed for 212 yards in a game against Pulaski County ... Played fullback his junior year ... Also a four-year standout in lacrosse ... Named a Distinguished Scholar.

**Personal:** Daniel Huston Dyer ...Born 12/31/91 in Salem, VA ... Son of Reggie and Anna Dyer ... Enrolled in human nutrition, foods and exercise.

Rushing	G	No.	Yds.	Avg.	TD	LG
2011	10	6	30	5.0	0	13
2/	4				C.K.a.	
	riq VAR	DS			1	Renta
LINEB CHER			-	• R-JR. DRO CO		YH.S.

Brought back the productivity to the backer spot, while starting every game last fall ... Was third on the team in tackles (71) and tackles for loss (11.5) in 2011 ... Capped the season with an outstanding showing in the Sugar Bowl ... Defends well against both the run and the pass ... Suffered a stress fracture in his left shin late in the season that was surgically repaired in March ... Sat out spring drills but is expected to return to form during the summer ... Gives the Hokies the speed, athletic ability and size they want at the backer position.

**2011:** Started all 14 games at inside linebacker ... Played over 825 snaps on defense and 83 on special teams ... Had 71 tackles, including 11.5



tackles for loss and 3.5 sacks on the season ... Also had two interceptions, two pass breakups, a fumble recovery and six quarterback hurries ... Earned first collegiate start against Appalachian State, finishing with five tackles, including one for loss ... Recorded six tackles, including two solo and a tackle for loss at ECU ... Posted a team- and careerhigh 10 tackles, including five solo, 2.5 for lost yardage and half a sack in the win over Arkansas State

... Registered six tackles, including three solo and a tackle for loss at Marshall ... Picked up four tackles in the Clemson game ... Credited with a hurry in the win over Miami ... Had three tackles, two TFL, a sack for 10 lost yards, two QB hurries and a second quarter interception at Wake Forest ... Picked up another interception against

BC, while adding seven tackles and assisting on a tackle behind the line of scrimmage ... Recorded a breakup and two solo stops at Duke ... Had a sack for nine lost yards and four tackles at Georgia Tech ... Had seven tackles, including an assist on a TFL against UNC ... Tallied five tackles to go along with two quarterback hurries and a fumble recovery at Virginia ... Posted four solo tackles and a breakup against Clemson in the ACC Championship Game ... Finished the season strong, posting a team-high eight tackles, including two for loss and a sack, in the Sugar Bowl against Michigan ... Underwent an operation to repair a stress fracture in his left leg after the season and missed spring practice.

2010: Saw action in every game, finishing with 21 tackles, two hurries and a pass interception ... Was starting on three special team units by the end of the season ... Also picked up some work at the backer position ... Played on special teams in the Boise State game ... Had a tackle on a kickoff against JMU and downed a punt inside the 10-yard line ... Worked 11 special team plays against ECU and saw brief duty at linebacker ... Had a tackle on special teams at Boston College ... Picked up 14 special team plays against NC State ... Was in for 14 plays at linebacker against Central Michigan, collecting four tackles and a QB hurry ... Was in on a tackle while playing 11 plays on special teams against Wake Forest ... Contributed four tackles and forced a fumble while playing 24 snaps at linebacker against Duke ... Worked nine plays at linebacker and 12 on special teams at UNC, posting a pair of tackles ... Picked off a pass in the final minutes against Miami ... Also recovered a fumble and had a pair of tackles in that game ... Collected three tackles and a QB hurry in the Virginia game ... Saw a lot of time (35 plays) in the FSU game, contributing a pair of tackles ... Showed improvement in every major lift over the off-season ... Had a tackle for loss, three total tackles and broke up a pass during the second full spring scrimmage ... Intercepted a pass and added three tackles in the final scrimmage ... Contributed a sack, three tackles and a pass breakup in the Maroon-White game ... Won the Richard Bullock Award as the defensive player who showed the most improvement during spring workouts.

2009: Worked at the backer position while redshirting ... Had a 310-pound clean during off-season testing ... Posted a five tackles during the Hokies' final spring scrimmage ... Registered a pair of tackles in the Maroon-White game, including one for a 5-yard loss.

High School: Selected to play for USA Football's 2009 Junior National Team, which competed in the sport's first junior world championship in the summer of 2009 ... Finished with 102 tackles, including five for a loss, and three sacks as a senior for Coach Dean Boyd at Marlboro County High ... Also blocked two kicks ... Caught 12 passes for 225 yards and four touchdowns his senior year ... Also scored twice on two-point conversions ... Had one forced fumble, two fumble recoveries and two interceptions as a senior ... Recorded 81 tackles, four sacks and two interceptions as a junior ... Caught eight passes for 123 yards in limited time offensively his junior season ... Ranked the No. 23 strongside linebacker prospect nationally by Scout.com ... Listed as the No. 27 outside linebacker nationally by ESPN/Scouts, Inc. ... Ranked the No. 15 player in the state of South Carolina by SuperPrep ... The No. 23 prospect in South Carolina and the No. 50 outside linebacker in the country as ranked by Rivals ... A member of SuperPrep's Mid-Atlantic Team ... Named to PrepStar's All-Atlantic Region Team as a linebacker.

Personal: Tariq Edwards ... Born 5/1/91 in Cheraw, SC ... Son of Bo and Felicia Campbell ... Father is a former Hokie football player (1989-92 letterwinner) ... Enrolled in psychology.

Tackles	G	UT	AT	Tot.	L	.055	9	Sacks
2010	14	11	10	21	0-	0	0-	0
2011	14	35	36	71	11.5-	46	3.5-	31
Career	28	46	46	92	11.5-	46	3.5-	31
Interception	s	G	No.	Yds.	Avg.	TD	LG	PBU
2010		14	1	5	5.0	0	5	0
2011		14	2	-1	-0.5	0	0	2
Career		28	3	4	1.3	0	5	2



Was part of a successful experiment in the secondary during the spring ... Is scheduled to start at cornerback this fall after starting 18 games at safety over the past two seasons ... Adjusted to the move to corner quicker than most people anticipated ... Still has a little learning to do but could be dynamic at his new spot ... Is fast and physical ... Rates as an excellent tackler ... Is a player to watch in 2012.

**2011:** An honorable mention All-ACC selection at safety ... Started all 14 games, including 11 at free safety and three at rover ... Played over 850 snaps on defense and 42 on special teams ... Led the team with 89 tackles ... Added five tackles for loss, 1.5 sacks and an interception on the season ... Also had 10 pass breakups, two quarterback hurries, two forced fumbles and a fumble recovery ... Had three tackles, a tackle for loss and a fumble recovery in the season opening win over Appalachian State ... Registered three tackles and two pass breakups at East Carolina ... Contributed three tackles in the win over Arkansas State ... Returned his first career interception 36 yards and contributed three tackles with a breakup at Marshall ... Posted 10 tackles and two breakups in the Clemson game ... Led the team with 10 more tackles, including six solo in the win over Miami ... Racked up eight tackles, a sack for seven lost yards, a breakup and a hurry in the win at Wake Forest ... Forced a fumble and tied for the team lead with seven tackles against Boston College ... Added three pass breakups ... Tallied four stops and a breakup at Duke ... Contributed two tackles, including half a tackle for loss at Georgia Tech ... Had a big game against UNC with 12 tackles ... Also forced a key fumble at the Tech 5-yard line late in the first guarter to halt a Tar Heel drive ... Tied for the team lead with 10 tackles at Virginia ... Again posted double-digit tackles with 10, including two for losses against Clemson in the ACC Championship Game ... Had four tackles, including half a sack, in the Sugar Bowl against Michigan ... Earned Super Iron Hokie honors in the spring testing ... Moved to cornerback during the spring ... Was given the Don Williams TEAM UNITED Award, presented to the defensive player who puts the team first during spring workouts.

**2010:** Played in all 14 games with five starts ... Worked at free safety but was moved around in the nickel defense ... Saw some starting time on special teams during the first half of the season ... Had 45 tackles and a team-high nine pass breakups for the season ... Had a tackle and broke up a pass in his debut against Boise State ... Saw special teams duty in the JMU game ... Started in the ECU game and was in on 10 tackles ... Posted six tackles at BC ... Played 60 downs on defense against NC State, breaking up four passes and making three tackles ... Had three tackles and two breakups in the Central Michigan game ... Collected four tackles, including one for a loss, during the Wake Forest game ... Started and played 70 snaps against Duke, garnering seven tackles and a break up ... Started at UNC and collected three tackles and three QB hurries during 39 plays ... Played 28 snaps at Miami and was in on a pair of tackles ... Had two tackles, a pass breakup and caused a fumble in the Virginia game ... Contributed three tackles during the win over Florida State ... Was an Iron Hokie in the weight room over the off-season ... Switched to rover for spring practice ... Posted five tackles, two behind the line, and broke up a pass during the final full

scrimmage of the spring ... Had a tackle for loss and two total tackles in the Maroon-White game to go with a fumble recovery.

**2009:** Redshirted as a free safety during the fall ... His 385-pound front squat was tops among defensive backs during off-season testing ... Also had a 36 1/2-inch vertical jump on the way to Iron Hokie honors ... Was in on nine tackles during Tech's first major scrimmage of spring practice ... Posted four tackles and broke up three passes during the spring Maroon-White game.

**High School:** Accounted for 2,357 yards and 30 touchdowns his senior season, including six on returns ... Had 745 yards and 15 TDs rushing and 978 yards, nine TDs and four interceptions passing for Coach Greg Kendall at Deep Run ... A first-team All-Group AAA selection by the Associated Press as a kick returner ... Was first-team all-region ... A first-team selection for the *Richmond Times-Dispatch* 2008 All-Metro defensive team ... Threw for 860 yards and rushed for 658 yards as a junior ... Scored 13 touchdowns rushing and threw 12 more for 25 total touchdowns as a junior ... Had 20 tackles and three interceptions



as a defensive back his junior season ... Rated the No. 16 prospect in Virginia by The Roanoke Times ... Listed as the No. 38 athlete in the nation and the No. 14 player in the state by Rivals ... Rated the No. 42 athlete prospect nationally by ESPN/Scouts, Inc. ... Ranked the No. 69 quarterback prospect in the nation by Scout.com ... Ranked the No. 17 player in the state of Virginia by SuperPrep ... A member of SuperPrep's Mid-Atlantic Team ... Named to PrepStar's All-Atlantic Region Team as a quarterback.

**Personal:** Antone Chavez Exum ... Born 2/27/91 in Richmond, VA ... Son of Antone, Sr., and Barbara Exum ... Enrolled in finance.

Tackles	G	UT	AT	Tot.	L	.055	:	Sacks
2010	14	28	17	45	1.5-	3	0-	0
2011	14	43	46	89	5.0-	18	1.5-	14
Career	28	71	63	134	6.5-	21	1.5-	14
Interception	15	G	No.	Yds.	Avg.	TD	LG	PBU
2010		14	0	0	0	0	0	9
2011		14	1	36	36.0	0	36	10
Career		28	1	36	36.0	0	36	19
curcer		20	1	50	50.0	0	50	15



FAIRFIELD, VA. • ROCKBRIDGE COUNTY H.S.

Has impressed the coaches with his maturity and toughness ... Was the backup at center last season as a true freshman ... Was scheduled to get snaps at guard during the spring but missed some practices early on and couldn't afford to move ... Come August, he will get some snaps at center as a backup and at right guard as a possible starter ... He has become a valuable asset in Tech's efforts to rebuild its O-line.

**2011:** Played in four games, totaling 29 offensive snaps ... One of seven true freshmen to see action against Appalachian State ... Saw action on 17 snaps at center ... Worked three snaps at Marshall and four more against BC ... Tallied five plays at Virginia.

**2010:** Entered school in January 2011 ... Went through the winter strength and conditioning program ... Opened spring working at right guard ... Switched to center after the first few practices.

**High School:** A quality lineman for Coach Jason White at Rockbridge County High ... Listed as the No. 25 offensive guard in the country and the No. 14 player in the state by Rivals ... Rated the No. 39 prospect in Virginia by The Roanoke Times ... Ranked the No. 35 offensive guard in the country and the No. 21 player in the state by Scout.com ... Listed as the No. 96 offensive guard in the country by ESPN/Scouts Inc. ... Ranked as the No. 35 player on the Virginia 37 by SuperPrep ... A member of the SuperPrep Mid-Atlantic Team ... Named to PrepStar's All-Atlantic Region Team as an offensive lineman ... Was selected to play in the 2010 Offense/Defense All-American Game in South Carolina ... Was hampered most of his senior season by a hamstring injury.

**Personal:** Caleb Nicholas-Wiloughby Farris ... Born 12/11/91 in Lexington, VA ... Son of Victor and Robin Farris ... Enrolled in business.



# DARIAN FISHER

## OFFENSIVE TACKLE • 6-4 • 274 • R-JR. VIRGINIA BEACH, VA. • FIRST COLONIAL H.S.

Has shown some promise ... Is coming off a good spring that put him in position to provide some depth along the line ... Must continue working to get bigger and stronger during the summer ... Will get a shot at the No. 2 right tackle spot if he is successful.

**2011:** Provided extra depth at the tackle position  $\dots$  Continued to work on the scout team.

**2010:** Spent time on the scout team during the fall ... Moved to right tackle ... Improved in three of the four major lifts during strength and conditioning work ... Spent the spring on the right side.

**2009:** Joined the team as a walk-on and redshirted during the fall ... Worked at left tackle throughout the fall and spring.

**High School:** Spent time at tight end, offensive tackle and defensive end while playing for Bill McTyre at First Colonial High ... Had 10 knockdown blocks against Kellam during his senior season ... Also played basketball, helping the school to a district title in 2007 ... Traveled to Amsterdam and Vienna for basketball with People to People Sports Ambassadors.

**Personal:** Darian Jamaal Fisher ... Born 8/8/91 in Richmond, VA ... Son of Lorre Fisher and William West ... Enrolled in marketing management.



# SPLIT END • 6-2 • 191 • R-SR. BALTIMORE, MD. • WOODLAWN H.S./KANSAS

Saw his first collegiate football game action last fall after participating in track & field for two years at the University of Kansas ... Transferred to Virginia Tech and reacquainted himself with football while sitting out the 2010 season ... Took some time for him to get adjusted and comfortable while seeing limited playing time last fall ... Got a lot of reps in the spring and showed he was ready to step up and be productive ... Possesses a good skill set, including great speed and explosiveness ... Has a chance to give the receiving corps a big boost.

**2011:** Played in six games, totaling 57 snaps on offense ... Saw action on 17 offensive snaps against Appalachian State ... Caught first career pass for 7 yards during the Marshall game ... Worked five offensive plays against Clemson and two more against BC ... Had a catch for 12 yards at Virginia ... Contributed for five offensive snaps in the ACC Championship Game against Clemson ... Won the Dr. Richard M. Bullock Award, given to the offensive player who shows the most improvement during the spring workouts.

**2010:** Transferred to Tech from the University of Kansas ... Walked on to the football team in the fall ... Practiced at split end while sitting out the season ... Ran a 4.36 time in the 40 during off-season testing ... Had a


12-yard catch in the Hokies' first full spring scrimmage.

**Kansas:** Attended the University of Kansas for two years and was a member of the Jayhawks' track & field team ... Competed as a sprinter, triple jumper and long jumper ... Had a very successful freshman season ... Finished second outdoors in the triple jump at both the Kansas and Drake Relays ... Placed in the top three in six of the eight indoor meets in which he competed in 2009 ... Had the team's top triple jump in the outdoor season as a sophomore and third-best 100-meters time (11.14).

**High School:** Lettered two seasons in football as a quarterback for Leonard Hart at Woodlawn High ... Was a Nike indoor track All-American as a senior ... Won first team all-state indoor and outdoor track honors as a senior ... Was an AAU National Champion as a member of the Baltimore City AAU team his final season.


**Personal:** Corey Alexander Fuller ... Born 6/23/90 in Baltimore, MD ... Son of Vincent and Nina Dorsey-Fuller ... Enrolled in sociology.

Receiving	G	No.	Yds.	Avg.	TD	LG
2011	6	2	19	9.5	0	12



Many feel he was Tech's top defensive player in 2011 ... Has a skill set to do almost anything you ask for in the secondary ... A good tackler who is smart and can play man coverage ... Has been outstanding as the nickel back the past two seasons ... Coaches are hoping he can be a lockdown corner this fall ... Led the team in tackles for loss with 14.5 last year ... Was fourth on the team in tackles (65) ... Will be one of the Hokies' leaders in 2012.

**2011:** A second-team All-ACC selection at corner ... Started all 14 games at two different positions on the defense ... Started at nickel back/whip linebacker for seven games and corner for the other seven games ... Played over 850 snaps on defense and 112 on special teams ... Had 65 tackles, a team-high 14.5 tackles for loss and 4.5 sacks on the season ... Also added seven pass breakups, two interceptions, five guarterback hurries, a forced fumble and a fumble recovery ... Was in on four tackles, including two for losses against Appalachian State ... Recovered a blocked punt in the end zone for a touchdown in the third quarter ... Had four tackles, including three solo and two tackles for lost yardage at East Carolina ... Also had first career interception and was credited with a pass break up ... Posted a team-high 44 points in the coaches' grading at ECU ... Named ACC Defensive Back of the Week on Sept. 12 following the ECU game ... Registered five tackles, including four solo, one and a half sacks, a breakup and two QB hurries in the win over Arkansas State ... Also had a 9-yard punt return ... Contributed four tackles, including three solo in the win at Marshall ... Had two tackles in the Clemson game ... Returned a punt 9 yards ... Posted eight tackles with six solo stops and a TFL in the win over Miami ... Had three tackles at Wake Forest ... Picked up a team-high four solo tackles, a TFL and two hurries against BC ... Finished with five total stops ... Had a big game at Duke, leading the team with eight tackles, including two for loss ... Also had a sack for 10 lost yards, his first career fumble recovery and three pass breakups ... Made a key open-field tackle on fourth down to stop Duke's potential game-winning drive late in the game ... Moved to whip linebacker for the Georgia Tech game ... Started at whip against the Yellow Jackets and made four tackles ... Returned to corner for the UNC game and had five tackles, including two TFL and a sack ... Had four tackles, including a forced fumble on a sack late in the second quarter at Virginia ... Started at whip



in the ACC Championship Game against Clemson and tallied eight tackles, including two for lost yardage ... Had an interception in the Sugar Bowl against Michigan ... Won the President's Award, given to the defensive player who demonstrates the most outstanding leadership during the off-season program and spring workouts.

2010: Started seven games as a true freshmen, primarily in the Hokies' nickel defense ... Posted 32 tackles, four for losses ... Also broke up six passes and forced a fumble ... Worked 10 special team plays in each of the Hokies' first two games ... Drew a start in the ECU game and contributed a pair of tackles ... Was in on a tackle at BC ... Saw action on special teams at NC State ... Was in on 15 defensive plays and picked up a tackle against Central Michigan ... Saw action on 13 plays in the Wake Forest game and contributed a pair of tackles ... Played 70 snaps in a start against Duke and had five tackles and a breakup ... Started in the Georgia Tech game, contributing five tackles and a pass breakup over 61 plays ... Also started at Miami where he had five tackles, a TFL, forced a fumble and broke up a pass ... Had a career-high 10 tackles, including three behind the line, and two pass breakups in a start against Virginia ... Started in the ACC title game against FSU and in the Orange Bowl game ... Had a 38 1/2-inch vertical jump in the fall and posted a 340-pound front squat during off-season testing ... Contributed a tackle for loss and a pass breakup during the first full spring scrimmage ... Intercepted a pass and returned it 17 yards during in the Maroon-White game.

Personal: Kyle Brandon Fuller ... Born 2/16/92 in Baltimore, MD ... Son of Vincent Fuller and Nina Dorsey-Fuller ... Brother of former Hokie and former Tennessee Titan Vincent Fuller and current Tech receiver Corey Fuller ... Is studying finance.

Tackles	G	UT	AT	Tot.	L	.055	S	acks
2010	13	22	10	32	4-	8	0-	0
2011	14	46	19	65	14.5-	58	4.5-	39
Career	27	68	29	97	18.5-	66	4.5-	39
Interceptions	;	G	No.	Yds.	Avg.	TD	LG	PBU
2010		13	0	0	0.0	0	0	6
2011		14	2	2	1.0	0	2	7
Career		27	2	2	1.0	0	2	13



GREG GADELL

VIENNA, VA • BISHOP O'CONNELL H.S.

An extremely hard worker who will help provide depth at the tailback position ... Has a chance to work his way into playing time on special teams this fall ... A team-first player ... Showed his unselfishness during spring 2011 when he agreed to work at fullback, despite never playing the position.

2011: Honed his skills on the scout team ... Worked at tailback ... Had the top front squat among the tailbacks with a lift of 385 pounds during spring testing.

**2010:** Was added to the roster for second semester as a walk-on defensive back ... Posted a 345-pound front squat during off-season strength and conditioning tests ... Moved to fullback during spring practice ... Had a 10-yard pass reception during the Maroon-White game.

High School: Played safety and running back for Coach Steve Trimble at Bishop O'Connell ... Earned second-team all-conference honors at both positions ... Also returned kicks, picking up honorable mention allconference recognition.

**Personal:** Gregory Phillip Gadell ... Born 3/16/92 in Vienna, VA ... Son of Tom and Marty Gadell ... Enrolled in mechanical engineering.



DEFENSIVE END • 6-4 • 250 • R-JR. HAMPTON, VA. • BETHEL H.S.

An ultra-talented player who could become dominate in the ACC if he keeps tapping that talent ... Showed good consistency during the spring ... Needs to stay focused and healthy ... Tied for sixth in the ACC last season with seven sacks ... Combines good athletic ability with size, strength and speed ... Is being looked to for a big year.

2011: A second-team All-ACC selection at defensive end ... Started all 13 games he played in ... Played over 575 snaps on defense and 36 on special

teams ... Had 38 tackles, including 12.5 tackles for loss and seven sacks, along with 20 quarterback hurries on the season ... Had two tackles and a sack against Appalachian State ... Registered three tackles, a QB hurry and a sack for nine lost yards at ECU ... Picked up two hurries in the win over Arkansas State ... Earned ACC Defensive Lineman of the Week honors after posting seven tackles, three tackles for loss, 1.5 sacks, three QB hurries in the win at Marshall ... Picked up 1.5 TFL, three total tackles, and three hurries against Clemson ... Was injured early in the Miami game and was limited to only six defensive snaps ... Missed the Wake Forest game due to injury ... Started the BC game but re-injured his ankle on the first series ... Returned for Duke and picked up six tackles, including half a tackle for loss on 62 snaps ... Added two hurries ... Racked up 1.5 sacks and six total tackles at Georgia Tech ... Added two tackles and two hurries against UNC ... Named ACC Defensive Lineman of the Week for the second time on the season after posting five solo tackles, three tackles for 18 lost yards and two sacks to go along with three hurries at Virginia ... Had a hurry in the ACC Championship Game against Clemson ... Had four tackles and two quarterback hurries in the Sugar Bowl against Michigan ... Earned Super Iron Hokie honors in the spring testing ... Turned in a 39 1/2-inch vertical jump to go with a 400-pound bench press and a 4.44 second clocking in the 40.

**2010:** Picked up two starts while playing in all 14 games ... Posted 13 total tackles, including 6.5 behind the line and four sacks ... Added 12 QB hurries ... Played briefly at end in the Boise and JMU games ... Started the ECU game for injured starter Chris Drager ... Had three tackles behind the line, including a sack, against Boston College ... Picked up a QB hurry in limited action at NC State ... Posted a sack, another tackle behind the line, two QB hurries and three tackles during 45 plays against Central Michigan ... Picked up a tackle in brief action against Georgia Tech ... Started at UNC and collected two sacks and six total tackles ... Played just 10 snaps at Miami, but had two QB hurries ... Picked up 12 plays in the ACC title game against FSU ... Won the Excalibur Award during the off-season, the



highest honor in the Hokies' strength and conditioning program ... Had a 420-pound bench press, a 420-pound front squat, a 366-pound clean and a 341-pound jerk ... Also posted a 38-inch vertical jump and ran a 4.45 in the 40 ... Had one or more tackles behind the line in each of Tech's five spring scrimmages, including at least one sack in four of the five ... Had six sacks for the spring with one coming in the Maroon-White game ... Won the George Preas Award as the defensive MVP of the spring.

**2009:** Redshirted while practicing at the stud end position ... Benched 375 pounds during off-season testing and posted a 36-inch vertical jump, tops among the ends ... Clocked at 4.58 in the 40 ... Contributed a pair of sacks during the first Saturday scrimmage of the spring ... Added another sack in the final scrimmage ... Collected three tackles, including a sack during the Maroon-White game ... Earned the Paul Torgersen Award as the top defensive newcomer of the spring.

**High School:** An all-star player for Coach Jeff Nelson ... Listed as the No. 26 prospect in Virginia by The Roanoke Times ... Rated the No. 25 strongside defensive end in the nation and the No. 22 player in the state by Rivals ... Ranked the No. 27 player in the state of Virginia by SuperPrep ... A member of SuperPrep's Mid-Atlantic Team ... Named to PrepStar's All-Atlantic Region Team as a defensive lineman ... A second-team member of The Daily Press Football All-Stars team ... A second-team All-Peninsula District member as a defensive end ... Registered 96 tackles (60 solo) and 12 sacks as a defensive end his senior season ... Tallied 56 solo tackles and 10 sacks as a junior.

**Personal:** James Rashaan Gayle ... Born 2/15/91 in Los Angeles, CA ... Son of James and Michelle Gayle ... Enrolled in sociology.


Tackles	G	UT	AT	Tot.	L	oss	Sa	acks	
2010	14	3	13	16	6.5-	23	4-	18	
2011	13	22	16	38	12.5-	54	7-	44	
Career	27	25	29	54	19.0-	77	11-	62	



Will be the Hokies' second tight end in their two tight end sets ... His experience and knowledge gives the team a lot of flexibility in those sets ... Has earned his way onto the field with hard work ... Is benefiting from his work in the weight room ... Also an important contributor on special teams.

**2011:** Played in all 13 games ... Played 91 snaps on offense and 131 on special teams ... Saw action on 15 special teams plays and 15 offensive plays against Appalachian State ... Was in on three offensive snaps and eight special teams plays at ECU ... Caught his first career pass, a 37-yarder in the win over Arkansas State ... Worked 21 offensive snaps with two knockdown blocks at Marshall ... Played eight offensive snaps at tight end against Clemson ... Picked up an assist on eight special teams plays while also seeing brief action at tight end in the win over Miami ... Worked 19 plays at tight end and 13 more on special teams at Wake Forest ... Played four snaps at tight end while working 11 on special teams ... Worked seven special teams snaps at Georgia Tech to along with three on offense

... Tallied nine total plays and a knockdown against UNC ... Played for a total of 14 plays, including 11 on special teams at Virginia ... Contributed for eight plays on special teams against Clemson in the ACC Championship Game ... Has the top performance for the tight ends in three of the four major lifts during spring testing.



**2010:** Saw his first action of the season at NC State with four plays on special teams ... Worked four plays at tight end against Wake Forest and two in the Duke game ... Improved on three of the four major lifts during offseason strength and conditioning tests ... Continued to work at TE during spring drills.

**2009:** Was a tight end on the scout team ... His 450-pound back squat was tops among the tight ends during off-season workouts.

**2008:** Joined the team as a walk-on ... Practiced at tight end ... Helped out on the scout team.

**High School:** A tight end and defensive end for Coach Stephen Magenbauer at Salem High ... Had 13 catches for 139 yards and a touchdown his senior season ... Added 80 tackles and seven sacks on defense ... First-team all district and all-region and a second-team all-state pick ... Had a gamewinning TD catch in a playoff game against William Fleming his junior year ... Helped team to district titles all four seasons and a state championship in 2005 ... Also played basketball.

**Personal:** George D. George, III ... Born 8/1/90 in Salem, VA ... Son of George, Jr. and Becky George ... His father was a Tech football player under Coach Jimmy Sharpe ... Graduated with a degree in finance.



A young talent who finds himself in the mix for the starting right guard duties heading into August ... Brings a lot of length to the position ... Has the tools to be a real factor ... Had played very little football, and only sparingly on offense, before joining the Hokies ... Bounced between tackle and guard during his early days at Tech ... Has worked to get better ... His summer preparation will be important ... Will have an opportunity to earn

playing time when practice resumes. **2011:** Saw his first career action on the offensive line against Boston College, playing five snaps at guard with a knockdown ... Earned Super Iron Hokie honors in the spring testing ... Posted a 415-pound bench press and a 450-pound front squat ... His 346-pound clean was tops among the O-linemen.

**2010:** Redshirted during the fall while continuing to work at right tackle ... Had a 435-pound front squat during off-season workouts ... Switch inside to guard for spring practice ... Continued to work on the right side.

**2009:** Entered school in January ... Went through winter workouts ... Posted a 375-pound bench press ... Spent the majority of spring practice at right tackle.

**Prep School:** Attended Hargrave Military Academy during the fall ... Played along the offensive line for Coach Robert Prunty ... Was listed the No. 2 prep school prospect in the country by Rivals.

**High School:** Played just two seasons at Buena High as an offensive lineman and defensive end ... Played for a different coach each year, including Kent Holland his senior season when he led the team in tackles four games from his defensive end position ... Also posted 14 pancake blocks in a game that year ... Had over 100 tackles to go with 27 sacks and 12 forced fumbles during his two seasons.

**Personal:** Laurence DeSean Gibson ... Born 3/19/91 at Fort Bragg, NC ... Son of Michelle Nash ... Enrolled in sociology.



## OFFENSIVE TACKLE • 6-5 • 291 • R-FR. MIDLOTHIAN, VA. • MANCHESTER H.S.

Is being looked to for depth at the right tackle position ... Is still learning the system but has some natural ability ... Coaches like his toughness and growth potential ... Must continue working to get bigger, faster and stronger over the summer.

**2011:** Worked at tackle while redshirting ... Helped out on the scout team ... Went through the off-season program and continued his work at tackle during spring practice.

High School: An All-Atlantic Region selection by PrepStar ... A first-team

all-state selection at tackle for Coach Tom Hall by the AP and VirginiaPreps ... A first-team All-Metro selection by The Richmond Times-Dispatch ... As a senior, was a first-team All-Dominion District (second year in a row) selection and an All-Central Region pick ... Played in the Chesapeake Bowl, an all-star game ... Earned first-team All-Dominion District honors as a junior and was a second-team all-district selection as a sophomore ... Listed as the No. 17 player in the state and the No. 67 offensive tackle in the country by Rivals ... Ranked as the No. 21 player in the state on the Virginia 43 by SuperPrep ... Listed as the No. 116 offensive tackle in the country by Scout ... Ranked as the No. 145 offensive tackle in the country by SPN.com/Scouts, Inc.

**Personal:** Jake Aubrey Goins ... Born 2/19/93 ... Son of Dee and Keith Goins ... Enrolled in hospitality and tourism management.



# CONOR GOULDING

PLACE-KICKER • 5-9 • 183 • R-SO. NAPLES, FLA. • GULF COAST H.S.

Will drop punting and concentrate on place-kicking heading into preseason practice ... The key will be consistency, something he struggled with last fall ... Made strides during the spring by connecting on five of his six field goal tries during scrimmages ... Will also get a look on kickoffs ... A good summer preparation will be extremely important.

**2011:** Battled for the kicking jobs, but never made the dress squad until the final game when he dressed for the Sugar Bowl against Michigan.

**2010:** Joined the team as a walk-on and redshirted ... Took part in the kicking competitions ... Improved his strength and speed during the offseason program ... Had a 35-yard punt during one spring scrimmage.

**High School:** Was the kicker and punter for Coach Frank Tudryn at Gulf Coast High ... Was named the team's special teams player of the year after his junior and senior seasons ... Ninety percent of his kickoffs his senior year resulted in touchbacks ... Won numerous kicking competitions during national summer camps.

**Personal:** Conor Graves Goulding ... Born 11/26/91 in Orlando, FL ... Son of Bill and Stevie Goulding ... Enrolled in natural resources conservation (conservation and recreation management concentration).



OUTSIDE LINEBACKER • 6-2 • 212 • R-SR. ASHBURN, VA. • STONE BRIDGE H.S.


Is coming off a foot injury that caused him to miss eight games last fall and much of the contact work during 2012 spring workouts ... Was a valuable factor in his five starts prior to the injury ... Also started seven games during the 2010 season ... Has football savvy and understands the defense ... Also plays a big role on special teams ... Needs to use the

summer to return to playing form ... His overall experience at the position makes him a valuable asset.

**2011:** Played in six games, starting five at whip linebacker ... Totaled 150 snaps on defense and 43 on special teams for a total of 193 ... Had nine tackles, a tackle for loss and half a sack ... Also added an interception, a pass breakup and five quarterback hurries ... Returned an interception 26 yards and had a QB hurry in the season opener against Appalachian State ... Assisted on a tackle, had a QB hurry and was in on a sack for six lost yards at ECU ... Had a tackle and was credited with two QB hurries in the win over Arkansas State ... Registered four tackles, a pass breakup and a hurry in the win at Marshall ... Made a solo tackle against Clemson on special teams ... Had two tackles and assisted on a TFL before leaving the Miami game in the first quarter due to injury ... Was lost for the season after it was determined he suffered a Lisfranc sprain in his left foot during the Miami game.

**2010:** Started seven games at whip linebacker ... Also started on three special team units ... Posted 41 tackles and a pair of interceptions ... Also forced two fumbles ... Tied for the team lead with seven tackles against Boise State ... Added six tackles against JMU ... Intercepted a pass at Boston College ... Had four tackles against NC State ... Was in on 41 plays against Central Michigan with five tackles and a QB hurry ... Caused a fourth-quarter fumble at the goal-line to help preserve the win at UNC ... Picked up five tackles, one for a loss, in the Miami game ... Had six tackles against Virginia ... Grabbed a deflected pass against FSU and returned it 24 yards for the Hokies' first touchdown in the ACC Championship Game ... Had a pair of tackles and forced a fumble during the Orange Bowl game ... Posted five tackles during Tech's third spring scrimmage ... Registered a sack, two hurries and a fumble recovery in the Maroon-White game ... Won the Frank 0. Moseley Award as the top defensive hustler of the off-season and spring.

**2009:** Played in eight games, posting three tackles, including one for a loss ... Worked with four different special team units ... Registered a tackle



58


for loss and two total tackles while playing six defensive plays against Marshall ... Also saw action on the kickoff team ... Was used briefly on special teams against Miami and Duke ... Had a quarterback hurry while playing 16 defensive snaps against Boston College ... Also had nine special team plays ... Was in on a tackle during four special team plays against North Carolina ... Had four plays on the kickoff team at Virginia ... Saw brief special teams duty in the Chick-fil-A Bowl ... Earned 100% Effort Awards for five of the team's six pre-spring 6 a.m. workouts ... Improved in three of the four major lifts during off-season workouts ... Was in on five tackles, one for a loss, during Tech's first major scrimmage of the spring ... Had three tackles in another scrimmage and broke up a pass in the Maroon-White game.

**2008:** Took a redshirt year ... Worked as a rover during the fall ... Increased his weight and strength during the off-season program ... Moved to whip linebacker for spring practice ... Posted a tackle, an interception and broke up a pass during Tech's first scrimmage of the spring ... Contributed a tackle for loss in another scrimmage ... Missed two practices during the final week with an ankle injury but played in the Maroon-White game, breaking up a pass.

High School: The Washington Post All-Met Defensive Player of the Year his senior season for Coach Mickey Thompson ... Ranked the No. 23 player in the state of Virginia by The Roanoke Times ... Rated the No. 34 safety in the country by ESPN.com/Scouts, Inc. ... Rated the No. 120 safety in the country and the No. 24 prospect in Virginia by SuperPrep ... Ranked the No. 33 player in the Commonwealth by scout.com ... Named first-team Group AAA all-state as a defensive back by The Associated Press his senior year ... Also earned first-team all-state honors from the VHSCA and was named Defensive Player of the Year ... Led Stone Bridge with seven interceptions, including two in the Group AAA Division 5 state championship game which the Bulldogs won ... One of team's leading tacklers with 73 stops ... Also ran for more than 900 yards and scored 22 touchdowns en route to being named the Liberty District Offensive and Defensive Player of the Year, as well as the Northern Region Defensive Player of the Year ... Totaled 76 stops and had four interceptions and three forced fumbles as a junior ... Earned AP first-team all-state honors as a junior, as well as second-team Washington Post All-Met honors.

**Personal:** Jeron Kaulana Gouveia-Winslow ... Born 2/21/90 in Fairfax, VA ... Son of Tommy and Loree Winslow ... Is studying human development.

Tackles	G	UT	AT	Tot.	1	oss	S	acks
2010	14	23	18	41	1-	4	0-	0
2011	6	4	5	9	1-	7	0.5-	6
Career	20	27	23	50	2-	11	0.5-	6
Interceptior	IS	G	No.	Yds.	Avg.	TD	LG	PBU
2010	1	4	2	24	12.0	1	24	1
2011		6	1	26	26.0	0	26	1
Career	2	0	3	50	16.7	1	26	2



Will be a wild card at the tailback position when practice resumes ... Missed spring practice after injuring his knee in the Sugar Bowl game ... Possesses ability but has been limited by injuries during his time at Tech ... Played a starting role on special teams returning kickoffs and working on the pride and joy team in 2011 ... Blocked a punt that was returned for



a touchdown in the first game of the season ... Coaches are hoping he can return to playing form with a good summer preparation.

2011: Played in all 14 games ... Played 36 snaps on offense and 90 on special teams ... Had 15 kickoff returns for 289 yards on the season ... Blocked a punt in the third quarter against Appalachian State which was recovered in the end zone by Kyle Fuller for a TD ... Had 3 yards on five carries and returned a punt 24 yards ... Saw action for five plays at ECU, including four on special teams ... Was in on six special teams plays in the win over Arkansas State and returned a kickoff 22 yards ... Worked nine special teams plays and an offensive snap at Marshall ... Carried once for 2 yards against Clemson and returned three kickoffs 24 yards ... Had a rush for 3 yards in the Miami game, while also working eight special teams plays ... Saw brief action on offense at Wake Forest while playing seven special teams plays ... Picked up 18 yards on four carries against BC ... Also returned a kickoff 26 yards ... Made two kickoff returns against Duke, totaling 46 yards ... Had 38 yards on two kick returns at Georgia Tech ... Recovered an onside kick against UNC ... Returned a kickoff 21 yards at Virginia while adding five carries on the ground ... Racked up 135 yards on six kickoff returns with a long of 28 in the ACC Championship Game against Clemson ... Played the second half of the season with an injured ACL and had offseason surgery on it, missing spring practice.

**2010:** Played in 10 games before being injured ... Had 23 carries for 102 yards for the season ... Started on the punt return/block team ... Saw brief

special team action against Boise State and JMU ... Got his first duty on offense against ECU and rushed for 29 yards on four carries ... Picked up three carries against Central Michigan for 3 yards ... Rushed seven times for 34 yards in the Wake Forest game ... Ran for 36 yards on nine carries against Duke ... Played on special teams against GT ... Injured his knee late in the second quarter at UNC while playing on punt coverage ... Was lost for the season with a torn ACL ... Worked to rehab during the off-season ... Ran in some drills during the spring but was held out of contact work.

**2009:** Redshirted during the fall ... Earned Iron Hokie honors during offseason strength and conditioning testing ... Had the third-fastest time in the 40 (4.3) and the fifth-fastest in the NFL Shuttle (3.98) ... Rushed for a combined 119 yards and three TDs during the team's spring scrimmages ... Led all rushers in the Maroon-White game with 37 yards on 10 carries, scoring once on a 6-yard run ... Also contributed 57 yards on a pair of kickoff returns.

**2008:** Enrolled at Tech in January 2009 ... Went through the off-season strength and conditioning program ... Was timed at 4.33 seconds in the 40, the fastest time among the receivers and third-fastest time on the team ... Entered spring practice as a split end ... Caught a 44-yard touchdown pass in the first full scrimmage and finished with two catches for 61 yards ... Was pushed into action at tailback following injuries at the position during the final week of workouts ... Saw some action for both teams in the Maroon-White game, carrying a combined total of six times for 13 yards.

**Prep School:** Attended Fork Union Military Academy during the fall ... Played tailback for Coach John Shuman ... Rushed for 186 yards and two touchdowns in a win over NC Tech ... Had an 84-yard TD run in that game ... Carried 11 times for 144 yards and two more TDs against Averett.

**High School:** Ranked the No. 31 player in the state of Virginia by The Roanoke Times for Coach Bill McTyre ... Ranked the No. 35 running back in the country and the No. 19 player in the state of Virginia by rivals.com ... Rated the No. 131 running back in the country by ESPN.com/Scouts, Inc. ... Ranked the No. 146 running back in the country by SuperPrep ... Ranked the No. 30 player in the Commonwealth by scout.com ... Rated the No. 32 prospect in Virginia by SuperPrep ... Ranked a "Super Prospect" by CSTV.com's Tom Lemming ... Rushed for 641 yards and eight scores as a senior ... As a junior, rushed for 979 yards, averaging seven yards per carry ... Averaged 31 yards per kick return, returning two for scores.

**Personal:** Tony Larray Gregory ... Born 7/25/89 in Virginia Beach, VA ... Son of Sarah Gregory and Anthony Johnson ... Enrolled in human development.

Rushing	G	No.	Yds.	Avg.	TD	LG
2010	10	23	102	4.4	0	24
2011	14	16	27	1.7	0	6
Career	24	39	129	3.3	0	24



QUARTERBACK • 6-1 • 213 • R-SO. BLACKSBURG, VA. • BLACKSBURG H.S.

Picked up some extra snaps during the spring due to an illness to Mark Leal ... Took advantage of the added work to solidify his hold on the third spot on the depth chart ... Tossed four TD passes during spring scrimmages ... Serves as the holder on special teams ... Continues to impress the coaches with his work ethic and mental makeup.

**2011:** Served as the primary holder for extra points and field goals, holding in every game for a total of 77 snaps on the season ... Saved two points with a tackle on a blocked extra point return at Marshall ... Connected on a touchdown pass in four of Tech's five spring scrimmages



... Completed 21 of 43 attempts for 260 yards ... Was intercepted twice.

**2010:** Worked on the scout team while redshirting in the fall ... Had a 340-pound front squat during the off-season and improved on all four major lifts ... Threw a 69-yard TD pass to Randall Dunn in the first full scrimmage of the spring ... Was 4-for-8 passing for 96 yards in that scrimmage ... Was 7 of 16 for 127 yards, one TD and one interception during scrimmage work ... Hit 2 of 4 passes for 12 yards in the Maroon-White game and added a 13-yard run ... Also worked as the holder for field goals and PATs.

**2009:** Entered school in January as a greyshirt ... Went through the off-season program ... Completed 3 of 4 passes in limited scrimmage duty during the spring for 18 yards ... Went 4-for-7 passing the in the spring Maroon-White game for 50 yards, including a 26-yard completion to Xavier Boyce.

**High School:** Became the first four-year starter at quarterback for Blacksburg High and finished as the school's all-time leading passer ... Played for Coach Dave Crist ... Threw for over 1,700 yards as a senior in 2008 and added another 650 yards and five touchdowns rushing ... Tossed four TD passes and ran for another score in a game against Northside ... Was a four-time all-district pick and was all-state his senior year ... Lettered four years in baseball, winning all-district honors all four seasons and setting school season and career records for stolen bases ... A three-year all-state honoree in track.

**Personal:** Donald Allen Gresh, III ... Born 7/25/90 in Roanoke, VA ... Son of Katy Gresh and Donald Gresh ... Enrolled in marketing.

# **97** KRIS HARLEY

## DEFENSIVE TACKLE • 6-0 • 283 • R-FR. INDIANAPOLIS, IND. • WARREN CENTRAL H.S.

A highly recruited player who started off slow in the fall before making a good spring showing ... Really benefited from taking the redshirt year ... Has learned the importance of preparation at the college level ... Made strides in the strength and conditioning area ... Can be a contributor this season ... Has a bright future.

**2011:** Practiced at tackle ... Made an early push for playing time as a true freshman, but was redshirted in the end ... Had a 380-pound bench press and 410-pound front squat during off-season testing ... Posted four tackles for loss during spring scrimmages, including two sacks.

High School: An All-America selection by SuperPrep and PrepStar for Coach John Hart ... A member of the ESPNU 150 squad ... A three-year starter who had 46 tackles his senior year, including seven for loss and six sacks ... Selected to the Offense-Defense Bowl ... Also selected to the 2011 U.S. Under-19 National Team to play in the Team USA vs. The World game ... Named a first-team Class 5A all-state selection by the AP as a defensive tackle ... A preseason All-American by SuperPrep and PrepStar ... Had 91 tackles, including 19 TFL and five sacks, as a junior ... Ranked as the No. 12 defensive tackle in the country by ESPN.com/Scouts, Inc. ... Rated the No. 14 defensive tackle in the country by Tom Lemming on MaxPreps ... Ranked as the No. 22 player on the Midwest 144 and the No. 54 defensive lineman in the country by SuperPrep ... Listed as the No. 24 defensive tackle in the country and the No. 3 player in the state of Indiana by Rivals ... Listed as the No. 18 defensive tackle in the country by Scout ... Rated the No. 43 defensive lineman in the country and the No. 22 player in the midwest in SuperPrep's preseason edition.

**Personal:** Kevin Kris Harley ... Born 9/22/92 in Indianapolis, IN ... Son of Terilyn and Eddie Hoke ... Is studying management.



Is expected to help provide depth at fullback this season after moving over from defense in the spring ... Spent time working at the backer position in the fall while redshirting ... Made a good adjustment to his new position ... Has a good work ethic and knowledge of the game ... Showed progress in the strength and conditioning program over the winter ... Needs to carry that on to a good summer preparation.

**2011:** Was redshirted while working with the scout team ... Moved from linebacker to fullback for spring practice.

**High School:** A two-way player for Coach David Crist at Blacksburg High School ... A first-team all-district and second-team all-region selection his

senior year ... Named co-MVP at the East/West all-star game ... Had three rushing touchdowns his senior year and recorded 98 tackles, including four sacks ... Had 101 tackles, two fumble recoveries, six TFL and a sack his junior season.

**Personal:** Griffin William Hite ... Born 10/7/92 in Blacksburg, VA ... Son of Anne and Billy Hite ... Father was the long-time running back coach for the Hokies and now serves as the Assistant to the Head Coach and Senior Advisor ... Enrolled in university studies.



Another young player who has a chance to add some depth at the fullback position ... Missed practice time in the fall due to an injury ... Picked up some reps during the spring ... Has good strength and showed he can catch the ball out of the backfield ... Needs to make a good summer preparation.

**2011:** Suffered a fractured left foot in practice early on and had surgery ... Took a redshirt year ... Led the fullbacks with 390-pound bench press during spring testing ... Caught passes in two of the Hokies' four scrimmages.

**High School:** A talented player for Coach Clarence Inscore at Millbrook High ... The Cap-7 Defensive Player of the Year ... An all-area selection and the team MVP two times ... Had 152 tackles, including four sacks, five fumble recoveries and three interceptions his senior season ... Had 142 tackles and four interceptions his junior year ... Finished his career with 325 tackles.

**Personal:** Justus Ammons Hoffmann ... Born 1/10/93 in Raleigh, NC ... Son of John and Alma Hoffmann ... Enrolled in management.





MICHAEL HOLMES

TAILBACK • 5-11 • 208 • R-FR. HARRISONBURG, VA. • HARRISONBURG H.S.

Heads into August as the leading candidate for the starting tailback duties ... Had a great spring after redshirting last fall ... Was consistent day-in and day-out ... Showed a knack for making plays and picking up tough yards ... Has excellent vision ... Was really good in pass protection and from an assignment standpoint ... Can expect more competition when practice resumes but will be a hard man to beat out.

**2011:** Was considered for playing time, but was redshirted ... Earned Iron Hokie honors during spring strength and conditioning testing ... Contributed eight carries for 89 yards in one spring scrimmage, including a 60-yard TD run ... Added two short touchdown runs in another scrimmage ... Won the Paul Torgersen Award as the top offensive newcomer of spring practice.

**High School:** The state Group AA Offensive Player of the Year as a junior and senior by the Associated Press for Coach Tim Sarver ... Rushed for 2,877 yards on 372 carries (averaging 7.7 yards per carry) and is the school's career leader in rushing yards ... Scored 41 touchdowns as a senior, scoring a total of 248 points ... A first-team Group AA all-state selection at running back by the AP and VirginiaPreps ... Rushed for 2,749 yards and 41 touchdowns as a junior ... A two-time Region III Player of the Year ... Rated as the No. 16 player in the state of Virginia by The Roanoke Times ... Ranked as the No. 17 player in the state by Rivals ... Listed as the No. 77 running back in the country by Scout ... Ranked as the No. 136 running back in the country by Scouts, Inc.

**Personal:** Michael Andrew Holmes, Jr. ... Born 6/2/93 ... Son of Tonya Holmes and David Moats ... Enrolled in university studies.



HIGHLAND SPRINGS, VA. • HIGHLAND SPRINGS H.S.

A two-year starter who is a force in the middle ... Will have some ground to make up after missing the last nine games of the 2011 season with a knee injury ... Is expected to come back full speed, but his summer preparation will be of the utmost importance ... Was playing extremely well at the time of his injury ... Could help make the defensive line the strong point of the team.

**2011:** Started all five games he played in at defensive tackle ... Played 212 snaps on defense and six on special teams for a total of 218 ... Had eight tackles, a half a tackle for loss, two pass breakups and six hurries on the season ... Had a tackle, a QB hurry and assisted on a tackle for loss against Appalachian State ... Had two tackles, including one solo and a pass break up at ECU ... Posted two tackles, a pass breakup and a hurry in the win over Arkansas State ... Recorded two hurries in the win at Marshall ... Was lost for the season when he tore the ACL in his right knee against Clemson ... Sat out contact portion of spring practice.

2010: Played in every game, starting the last 12 ... Contributed 45 tackles, including two sacks and 6.5 behind the line ... Added seven QB hurries ... Came off the bench in the first two games, playing 12 defensive downs against Boise and 44 versus JMU ... Had four tackles including a sack against the Dukes ... Moved into the starting lineup for the ECU game and had four tackles, a hurry and a pass batted down ... Had two tackles for loss and four total tackles in the NC State game ... Made four tackles against CMU, including one behind the line ... Picked up a sack against Duke ... Recorded a personal-best 10 tackles in the Georgia Tech game ... Was in on four tackles at UNC ... Had a tackle for loss and three total tackles in the Miami game ... Shared a sack on the way to four tackles in the Virginia game ... Had two tackles in the ACC title game and two more, including one for a loss, during the Orange Bowl game ... Led the tackles with a 329-pound push jerk during off-season testing ... Had three tackles, including a sack in the final full spring scrimmage ... Was in on two sacks during the Maroon-White game.

**2009:** Played 243 defensive snaps during the regular season ... Finished third among the defensive tackles with 16 tackles ... Had the most passes broken up (4) among the linemen and played the most snaps among defensive players who don't have a start ... Registered four tackles, shared a sack and intercepted a pass against Alabama in his first collegiate action ... Worked 25 plays on defense in the Marshall game ... Played 18 snaps on defense with one tackle against Nebraska ... Was in on two tackles in the

Miami game ...Worked 22 plays at Duke with a tackle ... Broke up a pass and added a tackle in the Boston College game ... Had 14 plays and a tackle against Georgia Tech ... Batted down two passes in the North Carolina game ... Had a tackle and a hurry in 16 defensive snaps at ECU ... Played 24 downs at Maryland ... Contributed a tackle and a hurry against NC State ... Posted three tackles in the Virginia game ... Saw action in the Chick-fil-A Bowl against Tennessee ... Tied for the fourth-best back squat on the team during off-season testing with a lift of 530 pounds ... Had two tackles for loss, including a sack in Tech's first major spring scrimmage ... Had a sack and a blocked field goal in another scrimmage ... Was in on two tackles during the Maroon-White game.

**2008:** Picked up a lot of reps during the preseason at tackle, but ended up redshirting for the season ... Posted a 500-pound back squat during off-season workouts ... Recovered a fumble in one of the team's spring scrimmages ... Scored the winning TD in the Maroon-White game when he picked up a fumble and rambled 20 yards for a TD in the final three minutes of play ... Also collected two sacks and five total tackles in that game.

**High School:** Ranked the No. 18 player in the state of Virginia by The Roanoke Times for Coach Scott Burton ... Ranked the No. 23 strongside defensive end in the country and the No. 18 player in the state of Virginia by rivals.com ... Ranked the No. 39 defensive end in the country by SuperPrep ... Rated the No. 49 defensive end in the country by ESPN.com/Scouts, Inc. ... Rated the No. 18 prospect in Virginia by SuperPrep ... Ranked the No. 18 player in the Commonwealth by scout.com ... Ranked a "Super Prospect" by CSTV.com's Tom Lemming ... Named second-team Group AAA all-state as a defensive lineman by The Associated Press his senior year ... Had 61 tackles, including 19 for loss and three sacks, en route to earning Richmond Times-Dispatch first-team All-Met and second-team all-state honors as a senior ... A first-team All-Met selection his sophomore season.

**Personal:** Antoine M. Hopkins ... Born 1/26/90 in Richmond, VA ... Son of Gary and Jackie Hopkins ... Brother Derrick is a junior on the team this year ... Graduated with a degree in human development.

Tackles	G	UT	AT	Tot.	L	.055	Sa	acks
2009	13	3	13	16	1-	2	0.5-	1
2010	14	18	27	45	6.5-	26	2-	17
2011	6	2	6	8	0.5-	2	0-	0
Career	33	23	46	69	8.0-	30	2.5-	18
Interception	IS	G	No.	Yds.	Avg.	TD	LG	
2009		13	1	6	6.0	0	6	
2010		14	0	0	0	0	0	
2011		6	0	0	0	0	0	
Career		33	1	6	6.0	0	6	



HIGHLAND SPRINGS, VA. • HIGHLAND SPRINGS H.S.

Joined his older brother, Antoine, as a starter on the defensive line last fall ... Had a great year, but didn't get much chance to rest ... That shouldn't happen this season with Tech's added depth ... The coaches feel he will be even more productive when playing fewer plays ... An important player in the Hokies' defensive plans this fall.

**2011:** Started all 14 games at defensive tackle ... Played over 760 snaps on defense and 47 on special teams ... Had 51 tackles, including five tackles for loss and three sacks, along with 12 quarterback hurries ... Also had a breakup, recovered a fumble and forced a fumble on the season ... Had five tackles, including a team-high four solo and a forced fumble against

62



Appalachian State ... Had three tackles, three QB hurries and a sack for eight lost yards at ECU ... Picked up four tackles, a tackle for loss and three QB hurries in the win over Arkansas State ... Recorded two assisted tackles at Marshall ... Recorded a sack for nine lost yards and two solo tackles against Clemson ... Was in on a TFL and four total stops in the win over Miami ... Registered three solo stops and two hurries at Wake Forest ... Had a sack and three total tackles along with a hurry against BC ... Picked up two tackles at Duke ... Had a big game at Georgia Tech, tallying nine tackles ... Recovered a key fumble in the first quarter against UNC and finished with six tackles ... Posted five stops, all solo, a breakup and a hurry at Virginia ... Tallied two tackles and two QB hurries in the ACC Championship Game against Clemson.

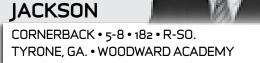
**2010:** Picked up playing time in 13 games ... Had nine tackles, including 1.5 sacks, and a pair of QB hurries ... Saw his first collegiate action with seven plays against Boise State ... Played 25 downs in the ECU game and posted a sack and two tackles ... Worked 19 snaps against BC ... Had a tackle and two QB hurries during 14 plays at NC State ... Got 19 snaps on defense against Central Michigan ... Picked up a tackle against Wake Forest ... Was in on 16 plays in the Duke game with a tackle ... Played briefly against Georgia Tech ... Picked up a tackle in the UNC game ... Recovered a fumble on his first play against Miami and made two tackles ... Shared a sack against Virginia ... His 485-pound front squat was tops among defensive linemen during off-season testing ... Collected two sacks during the first scrimmage of the spring ... Had a sack and a TFL in the final scrimmage ... Added a tackle and a quarterback hurry during the Maroon-White game ... Earned the Paul Torgersen Award as the top defensive newcomer of the spring.

**High School:** Named to PrepStar's All-Atlantic Region Team as a defensive lineman for Coach Loren Johnson at Highland Springs High ... Was in on 59 tackles as a senior, including 13 for loss ... Had nine sacks, 13 quarterback hurries, forced three fumbles and recovered three fumbles ... Also had an interception and scored a defensive touchdown to earn Capital District Defensive Player of the Year honors ... Earned first-team all-Metro honors as a sophomore, totaling 49 tackles, including eight tackles for loss ... Was again an all-Metro selection his junior season, totaling 12 tackles for loss, including five sacks ... Had two interceptions as a junior ... Rated the No. 12 prospect in Virginia by The Roanoke Times ... Ranked the No. 53 defensive tackle in the country and the No. 17 player in the state by Scout. com ... Ranked the No. 27 player in the state by Rivals ... Listed as the No.

105 defensive tackle in the country by ESPN/Scouts Inc. ... Ranked as the No. 21 player on the Virginia 37 by SuperPrep ... A member of the SuperPrep Mid-Atlantic Team ... Named first-team AAA all-state as a defensive lineman by the VHSCA and second-team all-state as an offensive guard ... A three-time all-Metro selection by *The Richmond Times-Dispatch*.

**Personal:** Derrick A. Hopkins ... Born 12/16/91 ... Son of Gary and Jackie Hopkins ... Brother of current Hokie Antoine Hopkins ... Enrolled in apparel, housing and resource management.

Tackles	G	UT	AT	Tot.	Loss	Sacks
2010	13	6	3	9	1.5- 7	1.5- 7
2011	14	26	25	51	5.0- 26	3.0- 19
Career	27	32	28	60	6.5- 33	4.5- 26



CARL

Will provide some depth at cornerback ... Should also be a candidate for special teams duty ... Is coming off a good spring practice ... Continues to do a good job in the weight room ... Is heady and has a good work ethic ... Coaches feel like he is way ahead of where he was a year ago.

**2011:** Provided extra depth in the secondary ... Did not dress for any games, but continued to work with the scout team ... His 415-pound front squat was the second-best among the defensive backs during spring testing ... Had a pair of tackles twice in Tech's four spring scrimmages.

**2010:** Joined the team as a walk-on ... Redshirted during the fall while working at field corner ... Posted a 350-pound front squat during off-season

testing ... Moved to free safety for the start of spring practice ... Moved back to corner for the last eight practices ... Was in on six tackles during the last major scrimmage of the spring.

**High School:** Was a defensive back for Coach Mark Miller at Woodward Academy ... Was in on 77 tackles as a senior ... Also had an interception and a pair of fumble recoveries ... Earned first-team all-region honors in 2009 ... Was a high school All-American in lacrosse and had his high school jersey retired.

**Personal:** Carl William Jackson, Jr. ... Born 2/18/92 in Atlanta, GA ... Son of Carl and Roxie Jackson ... Majoring in chemical engineering.




Heads into the fall as the leading candidate to start at the rover position ... Saw action at cornerback last season as a true freshman ... Made the change to safety in the spring and worked at both positions ... Was inconsistent at times but was able to ease any concerns ... Is physical enough to play the position ... Could also figure in as a punt returner on special teams.

2011: Played in all 14 games ... Played 25 snaps on defense and 139 on special teams ... One of seven true freshmen to see action ... Had two tackles in his collegiate debut against Appalachian State ... Was in on eight special teams plays at ECU ... Worked nine plays on special teams in the win over Arkansas State ... Credited with an assisted tackle on special teams and returned a punt 9 yards in the win at Marshall ... Assisted on a special teams tackle and returned a punt three yards against Clemson ... Worked nine special teams plays in the win over Miami ... Picked up a tackle while seeing action on defense and special teams at Wake Forest ... Saw brief time at corner and worked 14 special teams plays against BC ... Added six plays on special teams at Duke and nine more at Georgia Tech and UNC ... Contributed for 14 total plays, including three at corner at Virginia ... Notched two solo stops in the ACC Championship Game against Clemson on 11 snaps ... Moved to safety during the spring and played both spots ... Returned a punt 88 yards for a touchdown during one spring scrimmage ... Intercepted a pass in another.

High School: An All-America selection by SuperPrep and PrepStar ... A unanimous selection for Mountain Valley Conference Most Valuable Player as a senior ... Had 36 tackles and four interceptions his senior season and also ran for 1,200 yards and 11 touchdowns ... Earned first-team All-MVC honors at running back and defensive back his final year ... Selected to play in the prestigious Big 33 Football Classic ... A preseason All-American by SuperPrep and PrepStar ... A first-team All-MVC selection at defensive back as a junior ... Recorded 43 tackles, 16 pass breakups, four interceptions and two forced fumbles that season ... Ranked as the No. 6 player in the state on the Pennsylvania 32 and the No. 12 defensive back in the country by SuperPrep ... Listed as the No. 175 player in the country, the No. 18 cornerback in the nation and the No. 5 player in the state of Pennsylvania by Rivals ... Listed as the No. 17 cornerback in the country by Scout ... Rated the No. 25 cornerback in the country by Tom Lemming on MaxPreps ... Ranked as the No. 38 cornerback in the country by ESPN.com/Scouts, Inc. ... Rated the No. 19 defensive back in the country and the No. 6 player in Pennsylvania in SuperPrep's preseason edition.

**Personal:** Kyshoen F. Jarrett ... Born 5/4/93 ... Son of Vinise Capers ... Studying human development.

Tackles	G	UT	AT	Tot.	Loss	Sacks	PBU
2011	14	4	3	7	0- 0	0- 0	0





Is expected to battle for the punting duties again when practice resumes in August ... Was in the thick of the competition last fall and spring but couldn't quite find the consistency to claim the job ... Has the leg and ability ... Is also expected to get a shot at the kickoff duties when he returns ... Developing the consistency he needs will be a priority for the summer.

**2011:** Was in the middle of the competition for the punting job, but did not dress for any games ... Continued to work hard in practice ... Averaged 38.3 yards on six punts during spring scrimmages ... Had a long kick of 61 yards.

**2010:** Joined the team as a walk-on ... Dressed for some games as the backup punter but did not see action and took a redshirt year ... Added some weight during the off-season program ... Improved on all four major lifts ... Had a 52-yard punt in the third scrimmage of the spring ... Averaged 27 yards on three punts in scrimmage four and 38.7 on three kicks during the final scrimmage ... Punted twice during the Maroon-White game for a 43.5-yard average.

**High School:** Was a punter and quarterback for Coach Darian Harris at East Chapel Hill High ... Earned all-conference honors his last two seasons ... Had over 300 punts during his career with only three blocked ... Posted six punts over 50 yards as a junior ... Won the North Carolina/South Carolina Punt, Pass and Kick championship as age 15.

**Personal:** Ethan James Keyserling ... Born 1/6/92 in Chapel Hill, NC ... Son of Tom Keyserling and Alice Ammerman ... Enrolled in marketing.



# DEMITRI KNOWLES

FLANKER • 6-0 • 174 • R-FR. LYNCHBURG, VA. • LIBERTY CHRISTIAN ACADEMY

A newcomer who has Tech's coaches excited for a lot of reasons ... Is capable of becoming a big-play threat as both a receiver and a return man on special teams ... Possesses explosive speed to go with outstanding athletic ability ... Picked up a lot of reps during the spring and worked on his route running and blocking on the perimeter ... Will be a top candidate for the No. 4 receiving spot.

**2011:** Dressed for several games but didn't play, preserving a redshirt year ... Turned in a 40-inch vertical jump and a team-best 4.28 clocking in the 40 during off-season strength and conditioning tests ... Caught five passes for 104 yards and two touchdowns during spring scrimmages ... Also blocked a punt and scored a TD on a reverse.

**High School:** A speedy player for Coach Frank Rocco ... Ranked the No. 27 player in Virginia by The Roanoke Times ... Ranked as the No. 33 player in the state on the Virginia 43 by SuperPrep ... Grew up in The Bahamas ... Was named second-team all-state in Division I of the Virginia Independent Schools Athletic Association ... Had 25 receptions for 338 yards and six touchdowns ... Also a track star who was a VIS state champion in the 100m ... Rated the No. 1 sprinter in the Mid-Atlantic by MileStat ... Listed as the No. 183 wide receiver in the country by Scout.

**Personal:** Demitri Amahad Knowles ... Born 10/9/92 in The Bahamas ... Son of Keith and Jackie Knowles ... Enrolled in university studies.



# FAIRFAX STATION, VA. • ROBINSON H.S.

Is much improved after picking up a lot of valuable reps during the spring ... Prepared himself for success in the spring with a good showing in the winter strength and conditioning program ... Has a nose for the football ... Moved into the No. 3 spot at the mike position.

**2011:** Dressed for the Arkansas State game, but didn't play.

**2010:** Redshirted while working at the mike linebacker position ... Was slowed during the off-season ... Collected two tackles and intercepted a pass during the Hokies first full scrimmage of the spring ... Added another interception in the last major scrimmage ... Posted a sack during the Maroon-White game.

**High School:** Named to PrepStar's All-Atlantic Region Team as a linebacker for Coach Mark Bendorf at Robinson High ... Rated the No. 13 prospect in Virginia by The Roanoke Times ... Listed as the No. 34 outside linebacker in the country and the No. 15 player in the state by Rivals ... Listed as the No. 36 outside linebacker in the country by ESPN/Scouts Inc. ... Ranked the No. 82 safety in the country and the No. 18 player in the state by Scout.com ... Ranked as the No. 18 player on the Virginia 37 by SuperPrep ... A member of the SuperPrep Mid-Atlantic Team ... Named first-team all-state by The Associated Press and the VHSCA for the Group AAA level as a linebacker ... An all-Met selection by The Washington Post ... Was named the Defensive Player of the Year after registering 123 tackles, including nine for loss and four sacks ... Was his team's leading tackler the last three seasons.


**Personal:** Brian Laiti ... Born 5/17/92 ... Son of Peter and Elizabeth Laiti ... Enrolled in sociology.



Earned the No. 2 quarterback position and the coaches' confidence last fall and made good progress during the season ... Possesses a good understanding of the passing game ... Has shown poise and made good decisions ... Doesn't need a lot of space to throw the ball ... Missed some valuable time in the spring due to a respiratory illness but should be able to pick up added reps in August.

**2011:** Served as the backup quarterback to Logan Thomas ... Played in three games, totaling 36 offensive snaps ... Tossed two touchdowns in his collegiate debut against Appalachian State ... Threw for 113 yards on 5-of-9 passing ... Saw action on three offensive snaps in the win at Marshall ... Was 3-of-4 passing for 40 yards at Virginia.

**2010:** Worked on the scout team while redshirting during the fall ... Improved on three of his four major lifts during off-season work ... Was 6-for-11 passing for 34 yards in the first full scrimmage of the spring ... Hit on 5 of 9 passes for 132 yards and a touchdown in the fourth scrimmage ... Connected on a 70-yard TD pass to Marcus Davis ... Completed a 17-yard TD pass to E.L. Smiling in the back corner of the end zone with two seconds remaining in the final spring scrimmage ... Had 73 yards on 6 of 8 passing during that workout ... Was 3-for-6 passing for 34 yards in the Maroon-White game.



**High School:** Named to PrepStar's All-Southeast Region Team as a quarterback for Coach Andre Thaddies at Atlantic High ... Rated as the No. 28 dual-threat quarterback in the country by Rivals ... Listed as the No. 55 quarterback in the country by ESPN/Scouts Inc. ... Ranked the No. 79 quarterback in the country by Scout.com ... Rushed for 218 yards and four scores and threw for 2,255 yards with 25 touchdowns as a senior ... Named first-team All-Palm Beach County for the Class 6A Offense ... Named to The Palm Beach Post's all-area second team ... Threw for 2,355 yards and 21 touchdowns as a junior to earn honorable mention all-area by The Palm Beach Post.

**Personal:** Mark Leal ... Born 1/4/92 ... Son of Orton and Jessica Trent ... Enrolled in sociology.

Passing	G	Att-C	•	Pct.	Yds.	TD	Int	
2011	3	13-	9	69.2	153	2	0	
Rushing	G	No.	Yds.	Avg.	TD	LG		
2011	3	1	5	5.0	0	5		
92	)					Chris		
LUTH						6/		
MAD	D	(			1	7.		
DEFENS	SIVE	TACKL	E•6	-1•288	3 • SO.			
DELRAY	'BE	ACH, F	LA. •	ATLA	NTIC H	I.S.		

A late signee who delivered an early bonus for the Hokies with his play last season as a true freshman, and then capped his rookie year by being named the most valuable defensive player of spring practice ... Stepped up at tackle when starter Antoine Hopkins was lost with a knee injury ... Started seven games and earned honorable mention freshman All-America honors from CFN.com ... A hard worker who will be a top contender for a starting spot come August.

2011: Played in 13 games, starting seven at defensive tackle ... Played nearly 350 snaps on defense and three on special teams ... Had 19 tackles, including two tackles for loss and a sack, along with six hurries and a forced fumble on the season ... One of seven true freshmen to see action ... Had two assisted tackles against Appalachian State ... Saw action on 12 defensive snaps at ECU and was credited with a quarterback hurry ... Posted a solo tackle in the win over Arkansas State ... Assisted on two tackles on 16 defensive snaps at Marshall ... Picked up five plays on the D-line against Clemson, while also working on special teams ... Worked seven plays at defensive tackle in the win over Miami ... Made first career start and had a tackle for loss during 21 snaps at Wake Forest ... Posted two solo stops against BC ... Started at Duke and forced his first career fumble, while picking up four tackles ... Did not see action at Georgia Tech, but started against UNC and made a tackle in 58 snaps ... Started at Virginia and had two tackles, a sack and three hurries .... Tallied another start in the ACC Championship Game against Clemson and made two solo stops to along with a hurry ... Had two tackles in the Sugar Bowl against Michigan ... Was given the George Preas Award, given to the defensive MVP of spring practice.

66

**High School:** Played for Coach Chris Bean at Atlantic High ... Rated as the No. 130 defensive tackle in the country by ESPN.com/Scouts, Inc. ... Ranked the No. 32 player in the area by The Palm Beach Post ... Recorded 78 tackles and 13 sacks his senior year ... Named a Class 6A-5A-3A football second-team All-Palm Beach County selection by The Sun-Sentinel ... Named first-team all-area as a defensive lineman by The Palm Beach Post.

**Personal:** Luther Maddy ... Born 1/18/93 ... Son of Jumelle and Muraline Maddy ... Studying apparel, housing and resource management (residential property management).


Tackles	G	UT	AT	Tot.	Loss	Sacks
2011	13	10	9	19	2- 5	1- 1



Figures to be in the thick of the battle for playing time at the tight end position ... Has good size and ability ... Picked up some reps at the position as a true freshman ... Has the potential to be an H-back, an on-the-line tight end and a TE that can be used in a spread set ... Was put in some tough situations during the spring because of that ability ... Learned he still had some work to do ... Plans to concentrate on that during his summer preparation.

**2011:** Played in all 14 games, mostly on special teams ... Played 40 snaps on offense and 117 on special teams ... One of seven true freshmen to see action ... Saw action on 21 offensive snaps against Appalachian State ... Saw action on three special teams plays at ECU ... Was in on three offensive plays and three plays on special teams in the win over Arkansas State ... Worked 15 total plays, including 12 on special teams at Marshall ... Saw action for 14 plays on special teams against Clemson and eight more in the win over Miami ... Played briefly on offense at Wake Forest, while seeing action on 11 special teams plays ... Worked 16 total plays, including five at tight end against BC ... Picked up six plays on coverage at Duke and seven more at Georgia Tech ... Added eight plays on special teams against UNC and Virginia ... Also worked five plays at tight end at UVa ... Tallied 17 plays on special teams in the ACC Championship Game against Clemson.

**High School:** An All-Northeast Region selection for Coach Sean Henry by PrepStar ... Ranked as the No. 16 player in the state on the New Jersey 35 by SuperPrep ... Ranked as the No. 22 player in the state of New Jersey by Rivals ... Rated as the No. 40 tight end in the country by ESPN.com/Scouts, Inc. ... Listed as the No. 48 tight end in the country by Scout ... Rated the No. 27 player in New Jersey in SuperPrep's preseason edition ... Selected to play in the Chesapeake Bowl ... Caught 36 passes for 652 yards and seven touchdowns as a senior ... Also had 63 tackles, including four sacks, 18 PBUs and three interceptions ... As a junior, caught 23 passes for 500 yards



and three touchdowns and had four interceptions on defense, one of which he returned for a touchdown.

**Personal:** Ryan John Malleck ... Born 7/22/93 in Teaneck, NJ ... Son of Stephen and Karen Malleck ... Enrolled in business.



MIAMI, FLA. • MIAMI CENTRAL H.S. Made a good impression after joining the team straight from high

school in January ... Got a lot of reps at cornerback during the spring ... Showed good instincts ... Plays bigger than his size ... Gained the coaches' confidence ... Is expected to be the top backup at the positions this fall ... Has a bright future.

**2012:** Graduated high school early and enrolled at Virginia Tech in January ... Went through winter workouts with the team ... Had four tackles during one spring scrimmage and a pair of tackles for loss in another.

**High School:** Played in the Semper Fidelis All-American Bowl, returning a kickoff for a touchdown ... A second-team all-state selection to the Associated Press' Class 6A team ... Played his final season at Miami Central after transferring from Edison ... Listed as the No. 140 player in the country, the No. 11 cornerback in the country and the No. 27 player in Florida by Rivals ... Ranked as the No. 66 player in the state of Florida by SuperPrep ... Ranked as the No. 32 cornerback in the country and the No. 58 player in his state by 247Sports ... Listed as the No. 56 cornerback in the country by Scout ... Ranked as the No. 79 player in Florida by The Orlando Sentinel ... Ranked as the No. 17 corner in the country, the No. 137 player in his region and the No. 49 player in the state by ESPN Recruiting Nation ... Ranked as the No. 184 overall prospect in the country and the No. 18 cornerback in the country by Tom Lemming on MaxPreps.

**Personal:** Donaldven Manning ... Born 11/18/92 in Miami ... Son of Donald Manning and Patricia Tyson ... Has two older brothers and two older sisters ... Enrolled in university studies.





# MARCUS MAPP

OFFENSIVE TACKLE • 6-4 • 297 • R-FR. PAINTER, VA. • NANDUA H.S.

A young offensive lineman with good size ... Spent time at left tackle during the fall ... Moved over to the right side for spring practice ... Is still adjusting to the system ... Must continue working in the strength and conditioning program over the summer to be a factor in August.

**2011:** A walk-on who was redshirted while working on the scout team along the offensive line.

**High School:** A four-sport athlete at Nandua High School ... Played offensive and defensive line for the football team ... Was a first-team all-district selection ... Also won the district title in the shot put, won the district No. 1 doubles tennis title and played basketball.

**Personal:** Marcus F. Mapp ... Born 1/12/93 in Nasawadox, VA ... Son of William and Sharon Mapp ... Enrolled in university studies.




PETERSBURG, VA. • DINWIDDIE H.S.

Saw action in all 14 games last season as a true freshman ... Was used at tackle due to lack of depth at the position ... Started at that position in a win over Miami ... Saw some work at end during the spring and is expected to see action at both positions this fall ... Runs well and is athletic ... Is a real asset along the line.

**2011:** Played in all 14 games, starting one at defensive tackle ... Totaled over 240 snaps on defense ... Had 13 tackles, including three sacks, and three quarterback hurries on the season ... One of seven true freshmen to see action ... Had a solo tackle and a quarterback hurry in the win over Appalachian State ... Had two solo tackles and first collegiate sack at ECU ... Worked 22 defensive snaps in the win over Arkansas State ... Played 16 snaps on the defensive line at Marshall ... Credited with a quarterback hurry during five snaps against Clemson ... Picked up first career start at defensive tackle in the win over Miami, while assisting on a tackle during 25 defensive snaps ... Worked 25 snaps at Wake Forest and had two tackles ... Had five tackles and a sack for four lost yards against BC ... Assisted on a tackle at Duke ... Saw brief action at defensive tackle at Georgia Tech and UNC ... Worked 14 snaps on defense at Virginia and 15 more in the ACC Championship Game against Clemson ... Added a QB hurry in the ACC Championship ... Had a sack in the Sugar Bowl against Michigan.

**High School:** An All-America selection for Coach Billy Mills by SuperPrep and PrepStar ... Selected to the inaugural National Underclassmen Combine All-World Gridiron Classic ... His senior year, had 122 tackles, including 27 for loss and 13.5 sacks ... Also had 19 hurries and six forced fumbles ... A first-team all-state selection as a defensive lineman by the AP and VirginiaPreps ... A first-team All-Metro selection by The Richmond Times-



Dispatch and the Central District defensive player of the year ... A preseason All-American by SuperPrep and PrepStar ... Had 112 tackles, including 21 for loss, as a junior, earning first-team All-Metro honors from The Richmond Times-Dispatch ... Earned second-team All-Metro honors in 2008 ... Rated the No. 5 prospect in Virginia by The Roanoke Times ... Ranked as the No. 5 player in the state on the Virginia 43 and the No. 24 defensive lineman in the country by SuperPrep ... Ranked as the No. 7 player in the state and the No. 21 strongside defensive end in the country by Rivals ... Listed as the No. 17 defensive end in the country by Scout ... Ranked as the No. 90 defensive tackle in the country by ESPN.com/Scouts, Inc. ... Rated the No. 28 defensive lineman in the country in SuperPrep's preseason edition.

**Personal:** Corey Parker Marshall ... Born 5/18/93 in Richmond, VA ... Son of Joyce Combs-Marshall ... Enrolled in communication.



WOODBRIDGE, VA. • C.D. HYLTON H.S.

The Hokies' most experienced player at tight end ... Brings toughness to the position ... A good blocker who can always be counted on for top effort ... Got a little quicker in the spring and made more plays in the passing game ... Has been the No. 2 tight end the past two seasons ... A player Tech needs to keep healthy.

**2011:** Played in 10 games, starting one at tight end ... Played 135 snaps on offense ... Caught three passes for 22 yards and a touchdown ... Saw action on three plays at tight end against Appalachian State ... Was in on 14 offensive plays at ECU ... Worked three snaps in the win over Arkansas State ... Caught first career pass for 15 yards in the win at Marshall ... Injured his shoulder later in the Marshall game and missed the next four games ... Returned for the Duke game and caught his first career touchdown, a 2-yarder in the first quarter ... Picked up 30 snaps at tight end at Georgia Tech ... Earned a start at tight end against UNC and worked 27 snaps ... Tallied 13 plays at Virginia ... Worked briefly on offense in the ACC Championship Game against Clemson ... Caught a 5-yard pass in the Sugar Bowl against Michigan.

**2010:** Started and played seven snaps at tight end against Boise State with a knockdown block ... Saw some action against JMU, East Carolina and BC before being sidelined by a quadriceps injury ... Returned to action against Georgia Tech and played 14 snaps at tight end ... Worked 10 plays on offense at UNC and nine more at Miami ... Played seven snaps against Virginia ... Added 12 more during the ACC title game with FSU ... His 320-pound clean was tops among the tight ends during the off-season ... Had a 17-yard catch during the final scrimmage of spring practice.

**2009:** Worked on the scout team ... Caught a 19-yard pass during the Hokies' third spring scrimmage ... Hauled in a 20-yard pass from Tyrod Taylor during the Maroon-White game.

**2008:** Entered Tech in January 2009 ... Participated in the team's offseason and spring workouts.

**High School:** Ranked the No. 38 player in the state by The Roanoke Times for Coach Lou Sorrentino ... Rated the No. 73 tight end in the country by ESPN.com/Scouts, Inc. ... Ranked the No. 98 tight end in the country by SuperPrep ... Rated the No. 34 prospect in Virginia by SuperPrep ... Named first-team Group AAA all-state as a tight end by The Associated Press his senior year ... As a senior, hauled in 22 receptions for over 400 yards and five scores ... As a junior, caught eight passes for 123 yards and four touchdowns ... Named honorable mention All-Met by The Washington Post.

**Personal:** Frank Eric Martin ... Born 10/1/89 ... Son of Frank and Terri Martin ... Enrolled in sociology.

Receiving	G	No.	Yds.	Avg.	TD	LG
2010	10	0	0	0.0	0	0
2011	10	3	22	7.3	1	15
Career	20	3	22	7.3	1	15



Made some big strides last fall and spring ... Moved into the rotation at end and saw action in every game ... Worked some at tackle during the spring and showed he can handle it ... Has gotten more physical ... Is expected to see playing time at both positions ... Coaches like his potential.

**2011:** Played in all 14 games ... Played 141 snaps on defense and 59 on special teams ... Had 14 tackles, a tackle for loss and two hurries on the season ... Had a tackle in first collegiate action against Appalachian State ... Was in on 11 defensive snaps and eight special teams plays at ECU ... Posted seven total tackles, including six solo and two on special teams, in the win over Arkansas State ... Worked 23 total plays, including 19 on the defensive line at Marshall ... Contributed on six defensive snaps against Clemson, while

68


also working on special teams ... Saw brief action on the D-line and on special teams in the win over Miami ... Picked up tackle and assisted on a TFL at Wake Forest ... Contributed on 11 total plays, including six at defensive end against BC ... Worked 11 total plays at Duke ... Downed a punt inside the 10-yard line at Georgia Tech ... Picked up a special teams tackle against UNC while also working three plays at end ... Tallied a hurry on seven plays at end at Virginia, while also seeing four plays on special teams ... Assisted on a tackle for loss and was credited with three total tackles in the ACC Championship Game against Clemson ... Added a QB hurry.

**2010:** Worked at end while redshirting during the fall ... Had a 380-pound front squat during off-season workouts ... Posted a sack in the first full scrimmage of the spring ... Had two tackles for loss in the third scrimmage ... Was in on a tackle for loss and recovered a fumble during the Maroon-White game.

High School: A SuperPrep and PrepStar All-American ... Listed as the No. 13 overall prospect in the country by Sporting News in its preseason publication ... Named first-team All-Seminole District and first-team All-Region III selection as a senior defensive end for Coach Jeff Woody at Brookville ... Posted 96 tackles (56 solo), with 13 sacks and a fumble recovery ... Named to the All-Metro first team by The Lynchburg News & Advance ... Also named honorable mention All-Region III as a tight end after catching four passes for 44 yards and two touchdowns ... A first-team all-district, all-region and all-state selection at defensive end as a junior after recording 20 sacks on the season ... Rated the No. 125 overall player in the country, the No. 8 weakside defensive end in the country and the No. 5 player in the state by Rivals ... Ranked the No. 5 prospect in Virginia by The Roanoke Times ... Ranked the No. 24 defensive end in the country and the No. 6 player in the state by Scout.com ... Listed as the No. 35 defensive end in the country by ESPN/Scouts Inc. ... Ranked as the No. 7 player on the Virginia 37 by SuperPrep ... A member of the SuperPrep Mid-Atlantic Team ... A preseason All-American by SuperPrep ... Invited to play in the Offense-Defense All-American Bowl in Myrtle Beach.

**Personal:** Zackary Jordan McCray ... Born 10/5/91 in Huntsville, AL ... Son of Charles and Dina McCray ... First cousin of current Hokie Logan Thomas ... Majoring in communication.

Tackles	G	UT	AT	Tot.	Loss	Sa	cks
2011	14	7	7	14	1- 1	0-	0





A walk-on who made a good impression during spring practice ... Showed he could make plays and be productive ... Still needs more exposure to the Tech system but has a chance to provide depth at receiver ... Also a candidate for special teams.

**2011:** Was redshirted while working on the scout team offense ... Had a 36-inch vertical jump during spring testing ... Had two catches for 43 yards, including a 32-yard touchdown catch, during one of the team's spring scrimmages ... Caught a 22-yard TD pass and finished with two grabs for 44 yards in another scrimmage.

**High School:** Attended South Carroll High School in Sykesville, MD, before graduating from Loudoun Valley High School in Purcellville, VA ... Played wide receiver and returned kicks ... Named All-Carroll County and Small School All-State in Maryland as a junior at South Carroll ... Was an All-Cedar Run District and All-Northwest Region pick for Group AAA as a senior ... Also tabbed to the Washington Post All-Met team ... Had 38 receptions for 628 yards and seven TD as a junior ... Racked up 48 receptions for 634 yards and 11 TD as a senior while serving as a team captain ... Added 283 yards and a TD on the ground ... Lettered in track three times during high school career ... Member of the National Honor Society.

**Personal:** David Thomas Mellstrom ... Born on 1/1/93 ... Son of Greg and Elizabeth Mellstrom ... Enrolled in general engineering.



Was Tech's top offensive newcomer in spring 2011 ... Now ranks as the Hokies' most experienced lineman after starting all 14 games in the fall ... A tough, hard-nosed player with a lot of ability ... Has benefited from his wrestling background ... Was having a great 2011 season until an injury slowed his progress ... Played through the injury and bounced back with a good spring ... Needs to take over the leadership role up front.

**2011:** Started all 14 games at center, totaling over 900 offensive snaps ... Had a team-high five knockdown blocks in 45 snaps against Appalachian State ... Had four knockdowns and graded 83 percent at ECU ... Worked every offensive snap and graded out at 85 percent with three knockdowns in the win over Arkansas State ... Played every snap at Marshall and graded out 81 percent with three knockdowns ... Worked every snap against Clemson with six knockdowns and an 88 percent grade ... Played all 66 snaps with three knockdowns and an 83 percent grade in the win over Miami ... Tied for the 0-Line lead with a 91 percent grade at Wake Forest ... Went the distance and had six knockdowns ... Had an offensive line best 91 percent grade against BC ... Added five knockdowns ... Worked all 71 snaps at Duke and posted a 90 percent

grade with three knockdowns ... Played every snap at Georgia Tech and had seven knockdowns with a 92 percent grade ... Suffered an injury in the second quarter against UNC and did not return ... Returned for the Virginia game and played 61 snaps, while recording five knockdowns ... Went the distance against Clemson in the ACC Championship Game and had seven knockdowns while grading out at 87 percent ... Played every snap at center in the Sugar Bowl against Michigan ... Won the President's Award, given to the offensive player who demonstrates the most outstanding leadership during the off-season program and spring workouts.

**2010:** Worked at both center and guard ... Slowed during preseason practice following shoulder surgery earlier in the year ... Did not see his first action until the East Carolina game ... Had three knockdown blocks in just 12 snaps in that game ... Picked up four plays at NC State ... Worked 12 plays with two knockdowns against Central Michigan ... Picked up 29 snaps against Wake Forest ... Registered a team-leading six knockdown blocks during 35 plays against Duke ... Played six snaps in the GT game ... Had 11 plays at UNC with a pair of knockdowns ... Registered another knockdown while working seven plays at Miami ... Also worked seven plays against Virginia and 12 in the ACC title game against FSU ... Earned Iron Hokie honors during off-season testing ... Had a 400-pound bench press and a 410-pound front squat ... Was named the top offensive newcomer of spring workouts.

**2009:** Worked at center while redshirting ... Posted a 390-pound bench press in preseason testing ... Injured his shoulder during practice for the bowl game ... Won one match for the Tech wrestling team before undergoing surgery on his shoulder ... Missed off-season workouts and was not able to participate in contact work during spring practice.

High School: Earned first-team All-Group AA honors as a senior for Coach Jay Gilbert at Bassett ... Recorded 102 tackles (58 solo), including 16 for a loss as a defensive lineman his senior season ... Caused three fumbles and had a sack and a safety as a senior ... As a junior, tallied 110 tackles and three sacks ... Ranked the No. 19 prospect in Virginia by The Roanoke Times ... Listed as the No. 50 offensive guard prospect in the nation by ESPN/Scouts, Inc. ... Ranked the No. 33 offensive tackle prospect nationally and the No. 19 player in the state by Rivals ... Rated the No. 88 offensive guard prospect in the nation by Scout.com ... Ranked the No. 21 player in the state of Virginia by SuperPrep ... A member of SuperPrep's Mid-Atlantic Team ... Named to PrepStar's All-Atlantic Region Team as an offensive lineman ... First-team All-Timesland by The Roanoke Times ... The Roanoke Times Defensive Player of the Year ... Named the Piedmont District and the Region IV defensive player of the year ... Won the state championship in wrestling as a heavyweight in both 2008 and 2009.

**Personal:** Andrew Devin Miller ... Born 4/24/90 in Bassett, VA ... Son of Johnny Miller and the late Linda Miller ... Comes from an athletic family: his oldest brother, John, played football at Duke; his sister, Heather, played basketball at Wake Forest; and his older brother, Tim, was on the wrestling squad at Virginia Tech ... Enrolled in agribusiness.



A young, raw talent who has turned a lot of heads in a short time ... Only played one season of high school football after concentrating mainly on basketball ... Has worked hard and is eager to learn ... Was in the running for Tech's most improved player of the spring ... Has the potential to become a very productive player.

**2011:** Was redshirted while working at defensive end ... Made some

strides in the strength and conditioning program ... Posted a 38-inch vertical jump and ran a 4.63 in the 40 ... Collected four tackles, three behind the line during one of the Hokies' spring scrimmages.


**High School:** Played for Coach Chris Bean at Atlantic High ... Rated as the No. 140 defensive end in the country by ESPN.com/Scouts, Inc. ... Ranked the No. 35 player in the area by The Palm Beach Post ... Played just one year of high school football ... Was primarily a basketball player prior to the 2010 season and his senior season at Atlantic ... Had 70 tackles, including 11 sacks, four forced fumbles and two pass breakups his senior year ... An honorable mention all-area selection by The Palm Beach Post ... Played in the 18th annual Palm Beach County-Treasure Coast All-Star Game.

**Personal:** Dadi Nicolas ... Born 9/29/92 in Port-au-Prince, Haiti ... Son of Esperanta Estime ... Enrolled in political science.



Moved to the top spot at right tackle during the spring ... Doesn't have a lot of live game experience, but has shown the potential to do the job while serving as the backup ... Got plenty of reps during the spring and really improved his run blocking ... Has become a leader through his hard work off the field ... Excels in the strength and conditioning program ... Is big, strong and fast ... A key part of Tech's plan along the offensive front.

**2011:** Played in 12 games ... Played 49 snaps on offense and 67 on special teams ... Graded out at 86 percent on 30 snaps against Appalachian State ... Played eight special teams snaps at ECU ... Worked five special



teams plays in the win over Arkansas State ... Saw action on six special teams plays and three offensive snaps at Marshall ... Saw brief time on special teams against Clemson ... Worked six plays on special teams in the wins over Miami and Wake Forest ... Played five snaps on offense against BC ... Saw action for three plays on special teams at Duke and five more at Georgia Tech ... Worked six snaps on special teams against UNC ... Tallied 11 plays on offense at Virginia and had a knockdown block.

**2010:** Played in four games ... Worked as a backup at right guard but did not see his first game action until the Central Michigan game ... Posted two knockdowns in his three snaps against Central Michigan ... Got a career-high 19 snaps against Wake Forest ... Played nine downs against Duke ... Was in for three snaps in the Virginia game ... Excelled in the off-season program with a 465-pound bench press and 485-pound front squat ... Also registered the best time in the 40 among the offensive linemen at 4.74 seconds ... Moved outside to tackle for spring practice.

**2009:** Saw his first action of the season in the Maryland game ... Picked up four snaps at guard ... Had two plays on offense during the NC State game ... Got three snaps in the win at Virginia ... Posted the top bench press (445), second-best push jerk (361) and third-best back squat (535) on the team on the way to Iron Hokie honors during the off-season program ... Was injured during the team's first major spring scrimmage and was forced to sit out the final eight practices.

**2008:** Worked at defensive tackle while redshirting in the fall ... Turned in the second-best bench press on the team during off-season testing with a lift of 415 pounds ... Moved to offense for spring practice ... Practiced at right guard.

**High School:** A SuperPrep All-American for Coach Dealton Cotton at Maury High ... Ranked the No. 4 player in the state of Virginia by The Roanoke Times ... Listed as the No. 80 player on the Scout Top 100 ... Rated the No. 81 overall prospect in the country by CSTV.com's Tom Lemming ... Ranked the No. 4 offensive guard in the country by SuperPrep ... Ranked the No. 14 offensive tackle in the country and the No. 5 player in the state of Virginia by rivals.com ... Rated the No. 23 offensive tackle in the country by ESPN.com/Scouts, Inc. ... Ranked the No. 3 player in the Commonwealth by scout.com ...Rated the No. 6 prospect in Virginia by SuperPrep ... Named first-team Group AAA all-state as an offensive tackle by The Associated Press his senior year ... Earned first-team All-Tidewater and first-team All-Eastern District honors on the offensive line as both a junior and senior ... Also was second-team all-district as a defensive Team ... Earned AP Group AAA first-team all-state honors his junior season.

**Personal:** Vinston Eric Painter ... Born 10/11/89 in Norfolk, VA ... Son of Inez Painter ... Cousin is Tech tight end Randall Dunn ... Graduated with a degree in apparel, housing and resource management (residential property management).



Moved from defensive end to tight end during the spring ... Is still making the adjustment but has shown real promise ... Made some nice plays in spring scrimmages and caught the ball better than expected ... Smart and hungry to succeed ... Has started working to improve his technique and get stronger ... Will have to learn to recognize coverages and adjust his routes to them ... His summer will be important ... Looks like a good fit for the position.

**2011:** Played in all 14 games ... Played 50 snaps on defense and 68 on special teams ... Assisted on three tackles, had a 1/2 tackle for loss and

a QB hurry in first collegiate action against Appalachian State ... Was in on three special teams plays and three defensive snaps at ECU ... Had two solo tackles in the win over Arkansas State ... Worked three special teams plays at Marshall and 11 more against Clemson ... Saw brief action on the D-line in the win over Miami while also working seven plays on special teams ... Worked six snaps on defense while seeing action on special teams at Wake Forest ... Worked a play at defensive end while also seeing action on nine special teams plays against BC ... Saw action for five plays on special teams at Duke and four more at Georgia Tech ... Racked up four snaps on special teams against UNC ... Worked briefly on coverage at Virginia ... Had three tackles during 17 total snaps (nine at defensive end) in the ACC Championship Game against Clemson.

**2010:** Added some weight while redshirting during the fall ... Practiced at end and worked with the scout team ... Had a sack among his five tackles in the Hokies' first full scrimmage of the spring ... Collected three tackles and another TFL in scrimmage No. 4 ... Shared a sack during the Maroon-White game.

**2009:** Injured his shoulder before practice began and did not enroll until January ... Went through off-season workouts ... Went through spring practice at defensive end ... Picked up a tackle in each of the team's first two scrimmages.


**High School:** A three-year letterwinner for Coach Patrick Kane ... Ranked the No. 34 prospect in Virginia by The Roanoke Times ... Rated the No. 26 weakside defensive end in the nation and the No. 26 player in the state by Rivals ... Listed as the No. 34 tight end prospect in the nation by ESPN/Scouts, Inc. ... Rated the No. 137 defensive end prospect nationally by Scout.com ... Ranked the No. 34 player in the state of Virginia by SuperPrep ... A member of SuperPrep's Mid-Atlantic Team ... Named to PrepStar's All-Atlantic Region Team as a defensive lineman ... Played in just six games his senior season because of injuries ... Averaged 27 yards per catch ... A first-team All-Colonial District selection as a tight end and a second-team selection as a defensive end his senior season ... As a junior, accounted for four defensive touchdowns and one safety from his defensive end spot ... Caught 22 passes, including eight for touchdowns, as a receiver his junior season.

**Personal:** Duan Christian Perez-Means ... Born 2/4/91 in Staten Island, NY ... Son of Duan and Eva Means ... Enrolled in psychology.



The returning starter at fullback ... Gives the Hokies plenty of experience ... Is coming off a good spring practice ... Knows what to do and how to do it ... Has the coaches' trust ... A weight room warrior with a great work ethic with toughness ... An important contributor on offense and special teams ... Will be looked to senior leadership.

**2011:** Played in all 14 games, starting five at fullback ... Played 173 snaps on offense and 59 on special teams ... Was in on 10 plays on offense and three on special teams against Appalachian State ... Drew a start at fullback at ECU and saw action for 14 plays, including three on special teams ... Carried three times for 2 yards in the win over Arkansas State ... Worked 11 offensive snaps and three on special teams at Marshall while totaling 20 snaps, including 10 at fullback against Clemson ... Played five snaps at fullback and six more on special teams in the win over Miami ... Started at fullback at Wake Forest, seeing action on nine offensive snaps ... Worked 15 plays at fullback against BC, seeing his second straight start ... Added 16 more offensive plays after starting at fullback at Duke ...



Saw action at fullback for 23 plays and on special teams for six plays at Georgia Tech ... Tallied 22 total plays against UNC, including 18 at fullback ... Worked 15 plays at fullback at Virginia ... Contributed three plays at fullback and six on special teams in the ACC Championship Game against Clemson ... Caught a 2-yard pass in the Sugar Bowl against Michigan ... Earned Super Iron Hokie honors in the spring testing.


**2010:** Played in 11 games ... Finished the season as a starter on the kickoff return team ... Saw three plays at fullback in the East Carolina game ... Saw brief duty on offense and special teams at BC ... Had three plays on offense against Central Michigan ... Worked nine plays at fullback in the Wake Forest game ... Picked up four plays on offense against Duke and two versus GT ... Was in on nine special team plays at UNC and four at Miami ... Had two plays at fullback and two on special teams against Virginia ... Had a 430-pound front squat, a 370-pound clean and a 35 1/2-inch vertical jump on the way to Super Iron Hokie honors during the off-season ... Caught two passes for 22 yards in the Hokies' second spring scrimmage ... Suffered a significant ankle sprain in the final scrimmage and missed the Maroon-White game.

**2009**: Traveled and dressed for the Alabama game, but did not see action ... Led the running backs with a 341-pound clean on the way to Super Iron Hokie honors during off-season testing ... Caught a pass for 6 yards during the first spring scrimmage.

**2008:** Worked at fullback during the fall ... Had the best 10-yard sprint time among the running backs during off-season testing at 1.65 seconds ... Also tied for the best clean (316 pounds) among the backs ... Caught a 5-yard pass during the first spring scrimmage ... Was in on a tackle on special teams during the Maroon-White game.

**High School:** A three-year letterman as a linebacker and running back for Dave Crist at Blacksburg High ... Won second-team all-district honors as a linebacker his last two seasons ... Posted 85 tackles and 4.5 sacks as a senior ... Blocked two punts, returning one for a score ... Had over 50 tackles for loss during his career ... Set school records for RBIs and doubles while lettering four years in baseball ... Earned all-state honors his final year ... Also set a school mark for wrestling wins with 125 over four seasons.

**Personal:** Joseph McGovern Phillips ... Born 7/24/90 in Fairfax, VA ... Son of Jay and Kathy Phillips ... His dad, Jay, is a former baseball player and coach at Virginia Tech ... Majoring in human development.



A young tight end with a lot of potential ... Still has a way to go after an up and down spring but really responded well during the last week of practice ... Has good size and runs well ... Still needs to improve his footwork ... Will work on specific drills during the summer to help him become more consistent catching the football ... Could become a real factor at the position with a good summer preparation.

**2011:** Was redshirted and worked on the scout team ... Turned in the best 40 time among the tight ends (4.82) during spring testing ... Caught three passes for 49 yards during one spring scrimmage.

**High School:** An All-Atlantic Region selection by PrepStar ... A secondteam All-Met selection by The Washington Post ... Caught 25 passes for 337 yards and five touchdowns his final year ... Also had five sacks and two blocked punts, one of which he returned for a score ... A preseason All-Atlantic Region selection as a tight end by PrepStar ... Caught 15 passes for 321 yards and three scores, including an 85-yarder, as a junior ... Ranked as the No. 17 player on the Mid-Atlantic 49 by SuperPrep ... Listed as the No. 65 tight end in the country by Scout ... Ranked as the No. 69 tight end in the country by ESPN.com/Scouts, Inc. ... Rated the No. 16 player in the DC/Delaware/Maryland/West Virginia area in SuperPrep's preseason edition.

**Personal:** Darius Walter Redman ... Born 5/9/93 in Washington, DC ... Son of Denise and Michael Redman ... Enrolled in university studies.



Is competing for a spot at split end ... A big target with good hands ... Made some progress during the spring but needs to play a little faster ... Is also working to develop more consistency ... His summer preparation and progress when practice resumes will go a long way in determining his status on the depth chart.

**2011:** Was redshirted while working as a split end ... Caught three passes for 44 yards during one of the team's spring scrimmages.

**High School:** An All-Southeast Region selection by PrepStar after catching 43 passes for 872 yards and 11 scores as a senior ... Selected to the inaugural National Underclassmen Combine All-World Gridiron Classic ... A preseason All-Southeast Region selection as a tight end by PrepStar ... Caught 26 passes for 584 yards and four touchdowns as a junior ... Rated the No. 29 tight end in the country and the No. 48 player in the state of Georgia by Rivals ... Also listed as the fastest tight end in the country by Rivals, clocking a sub-4.5 40 at more than one camp ... Ranked as the No. 48 player in the state of Georgia by SuperPrep ... Ranked as the No. 35

tight end in the country by ESPN.com/Scouts, Inc. ... Listed as the No. 69 tight end in the country by Scout ... Rated the No. 69 player in Georgia in SuperPrep's preseason edition.

**Personal:** Christian Allan Reeves ... Born 1/20/93 ... Son of Scott and Michelle Reeves ... Enrolled in business.



Is concentrating on having a big senior year after missing portions of the past two seasons with injuries ... Has played in a lot of big games for the Hokies ... Rates as a playmaker with all the skill sets ... Moved from flanker to split end during spring practice to get more reps ... Will remain there for the time being, but could be valuable as a swing guy who can contribute at either position ... Is also Tech's all-time leader in kickoff return yards.

**2011:** Played in three games ... Totaled 60 snaps on offense and 16 on special teams for a total of 76 ... Caught three passes for 45 yards in season opener against Appalachian State ... Also returned two kickoffs for 64 yards ... Gained 56 yards on two kickoff returns at East Carolina ... Suffered a broken arm returning the opening kickoff 28 yards in the Arkansas State game and missed the rest of the season ... Received a medical hardship waiver, thus allowing him to return in 2012.

**2010:** Played in nine games before suffering a season-ending injury ... Had 21 receptions for 303 yards and two touchdowns ... Also averaged 19.4 yards on kickoff returns ... Caught four passes for 27 yards in the opening game against Boise State and returned a kickoff for 29 yards ... Had an 11yard run on a reverse and three kickoff returns for 53 yards against JMU ... Caught a 24-yard touchdown pass in the ECU game and added 103 yards on five kickoff returns ... Grabbed five balls for 49 yards against Boston College ... Had career-highs of six catches for 134 yards during the Wake Forest game ... Caught a 43-yard TD pass in the Duke game ... Suffered a severe thigh bruise on a kickoff return against Georgia Tech ... Had to have surgery and missed the last three regular season games, the ACC Championship game and the Orange Bowl ... Was limited during the off-season program ... Participated in some drills during the spring but was held out of contact work.

2009: Played in all 13 games with six starts ... Finished the season with 22 catches for 390 yards and three touchdowns ... Averaged 31.9 yards on kickoff returns with 18 returns for 574 yards ... Returned a kickoff 98 yards for a touchdown in the first guarter of the Alabama game ... Finished the game with four returns for 195 yards, the second-highest single game total under Coach Frank Beamer ... Caught a 21-yard touchdown pass against Marshall and also had three knockdown blocks ... Hauled in a game-winning 11-yard TD pass against Nebraska with 21 seconds left ... Also had two kickoff returns for 95 yards, including a long of 76 yards ... Carried on reverses twice against Miami, gaining 12 yards ... Caught four passes for 38 yards in the Duke game ... Picked up 18 yards on a reverse against Boston College ... Grabbed three passes for 66 yards and returned two kickoffs for 89 yards during the Georgia Tech game ... Pulled in four passes for 60 yards in the UNC game ... Added a pair of receptions for 31 yards at East Carolina ... Caught a 10-yard TD pass at Maryland and finished with three catches for a personal-best 78 yards ... Had two kickoff returns for 49 yards against NC State ... Hauled in one pass for 38 yards and return two kickoffs for 43 yards during the Virginia game ... Contributed two catches for 37 yards and three kickoff returns for 57 yards against Tennessee in the Chick-fil-A game ... Ran the third-fastest 10-yard dash (1.62) and fourth-fastest 40 time

(4.35) during off-season workouts ... Caught five passes for 80 yards during one spring scrimmage and had three receptions for 35 in another ... Hauled in two passes for 29 yards and returned two kickoffs for 38 yards during the Maroon-White game.

2008: Played in all 14 games, starting five as a receiver ... Averaged 13.4 yards per catch, the second-best average on the team ... His first college catch went for 62 yards against East Carolina ... Had two catches for 24 yards versus Furman ... Caught two passes for 18 yards in the win over Georgia Tech ... Contributed a key 15-yard catch at North Carolina ... Grabbed a 12-yard reception against Nebraska ... Caught one pass for 6 yards versus WKU ... Returned three kickoffs for 61 yards and caught an 8-yard pass at BC ... Had a 54-yard kickoff return against FSU and finished the game with four returns for 142 yards ... Caught a 13-yard pass to set up a touchdown in the Maryland game and returned four kickoffs for 123 yards, including a 55-yarder ... Had 47 yards on four kickoff returns at Miami ... Picked up a 13-yard catch and an 18-yard kickoff return in the Duke game ... Turned in three kickoff returns for 75 yards against Virginia ... Had a season-best four catches against BC in the ACC title game, picking up 44 yards ... Also contributed three kickoff returns for 79 yards ... Caught two passes for 12 yards during the Orange Bowl win over Cincinnati ... Picked up 27 yards on a reverse and had 34 yards total on two carries ... His 35 1/2inch vertical jump during spring testing was third-best among the receivers ... Had three catches for 45 yards during one spring scrimmage and scored on a 14-yard catch in another ... Made a leaping 3-yard TD reception during the Maroon-White game.

High School: A SuperPrep All-American for Coach Chris Fraser ... Ranked the No. 3 player in the state of Virginia by The Roanoke Times ... Ranked the No. 27 athlete in the country and the No. 10 player in the state of Virginia by rivals.com ... Rated the No. 57 athlete in the country by ESPN. com/Scouts, Inc. ... Ranked the No. 115 running back in the country by SuperPrep ... Rated the No. 4 prospect in Virginia by SuperPrep ... Ranked the No. 27 player in the Commonwealth by scout.com ... Ranked a "Super Prospect" by CSTV.com's Tom Lemming ... Named first-team Group AA allstate as a running back by The Associated Press his senior year ... Also earned first-team all-state honors from the VHSCA ... Named the Daily Press' Offensive Player of the Year ... Rushed for 2,236 yards, threw for 257 yards, had 148 yards receiving and scored 38 touchdowns in 10 games, earning Bay Rivers District and Region I Offensive Player of the Year honors ... Just the fourth running back in Bay Rivers or Peninsula District history to eclipse the 2,000-yard mark in the regular season ... Also earned first-team All-Tidewater honors, becoming the first Western Tidewater player selected to the first team in decades ... Averaged 40 yards per kickoff return, 37 yards on punt returns and scored five touchdowns on special teams ... Scored seven touchdowns in a win over Jamestown his senior year ... Saw time at running back, wide receiver, corner, safety, punt returner and kick returner as a junior ... Finished the season with 1,000 yards rushing and 12 touchdowns on 118 carries ... Had 22 receptions and returned two punts for touchdowns ... Also had eight interceptions ... Earned Group AA Central Region first-team honors at running back and defensive back ... Also earned AP AA second-team all-state honors at defensive back ... Finished his career with 4,534 rushing yards and 81 touchdowns.

**Personal:** Dyrell Deshé Roberts ... Born 1/5/90 in Newport News, VA  $\dots$  Son of April Ridley and Joseph Roberts  $\dots$  Graduated with a degree in human development.

Receiving	G	No.	Yds.	Avg.	TD	LG	
2008	14	17	227	13.4	0	62	
2009	13	22	390	17.7	3	41	
2010	9	21	303	14.4	2	43	
2011	3	3	45	15.0	0	31	
Career	39	63	965	15.3	5	62	
K.O. Ret.	G	No.	Yds.	Avg.	TD	LG	
2008	14	22	545	24.8	0	55	
2009	13	18	574	31.9	1	98	
2010	9	16	310	19.4	0	29	
2011	3	5	148	29.6	0	35	
Career	39	61	1577	25.9	1	98	

#### BRIAN RODY

#### QUARTERBACK • 6-6 • 221 • R-FR. ASHBURN, VA. • STONE BRIDGE H.S.

Stepped in and did a solid job during the spring ... Took advantage of the extra snaps he got ... Has a good arm and shows potential ... Will help provide depth at the position.

**2011:** Was redshirted ... Worked with the scout team during the fall ... Improved in strength and conditioning testing ... Completed 12 of 19 passes during spring scrimmages for 177 yards.

**High School:** A standout quarterback for Coach Mickey Thompson at Stone Bridge High ... Led his squad to regional titles his junior and senior seasons ... Was named all-district and all-region his senior season ... A second-team all-region selection by Virginia Preps his final year ... Threw for 2,145 yards and 21 touchdowns while rushing for 300 yards and six scores his final year ... Missed five games his junior year due to injury, but still threw for 800 yards and eight touchdowns ... A member of the National Honor Society.

**Personal:** Brian Frederick Rody ... Born 1/25/93 in Beaufort, SC ... Son of Fred and Julie Rody ... Enrolled in university studies.



A good prospect who has gotten bigger but must continue to get stronger ... Has a good frame ... A good summer preparation will be extremely important ... Needs to make the most of his reps when he returns to practice.

**2011:** Was redshirted while working at end ... Contributed five tackles, including a sack and two total tackles for loss during one spring scrimmage ... Added two sacks in another scrimmage.

**High School:** An All-Southeast Region selection for Coach Danny Cowgill by PrepStar ... Had 65 tackles, including 17 for loss, as a senior ... Also forced two fumbles, recovered a fumble, had an interception and scored a touchdown ... A preseason All-Southeast Region selection as a defensive lineman by PrepStar ... Made 88 tackles as a junior, including 27 for loss and 13.5 sacks ... Rated the No. 14 weakside defensive end in the country and the No. 72 player in the state of Florida by Rivals ... Ranked as the No. 29 defensive end in the country by ESPN.com/Scouts, Inc. ... Listed as the No. 145 defensive end in the country by Scout ... Rated the No. 100 player in Florida in SuperPrep's preseason edition.

**Personal:** Matthew Allen Roth ... Born 2/19/93 in Orlando, FL ... Son of Jeff and Annette Roth ... Enrolled in university studies.



FREE SAFETY • 5-9 • 176 • R-FR. ASHBURN, VA. • BRIAR WOODS H.S.

A solid young player who is battling back from an injury ... Worked in the secondary as a scout team member in the fall ... Made strides in the weight room ... Suffered an ACL tear during the early stages of spring practice and underwent surgery ... Will concentrate on his rehab over the summer with hopes of returning in August.

**2011:** Worked at free safety while redshirting ... Tied for the secondbest bench press among the defensive backs with a lift of 320 pounds during spring testing ... Suffered an ACL tear in his left knee during spring practice and had surgery shortly thereafter, missing the rest of the spring session.


**High School:** A standout player for Coach Charlie Pierce at Briar Woods High ... The 2010 Virginia Defensive Player of the Year ... A first-team all-district selection as both a wide receiver and defensive back ... The district's defensive player of the year and second-team All-Met ... The Region II Defensive Player of the Year ... Named first-team all-state ... Had 80 tackles, three interceptions, and 34 receptions for 616 yards and 8 touchdowns his final season ... Had nine career interceptions, 170 tackles and five forced fumbles, scoring nine touchdowns ... Began his high school career in Southlake, Texas, playing for powerhouse Carroll High School.

**Personal:** Michael Scott Rolin, Jr. ... Born 11/15/92 ... Son of Mike and Cindy Rolin ... Enrolled in university studies.



Moved from fullback to tailback during the spring ... A talented, physical player ... Brings another dimension to the position with his size and North-South running style ... Hokies hope it will give defenses something to think about ... Is also a key figure on special teams.

**2011:** Played in all 14 games, mostly on special teams ... Played 35 snaps on offense and 227 on special teams ... Saw action on 26 plays against Appalachian State, including 16 on special teams ... Worked five plays at fullback and 13 on special teams at ECU ... Was in on four offensive snaps and 12 special teams plays in the win over Arkansas State ... Had a tackle on 16 special teams plays and worked two plays at fullback at Marshall ... Worked 17 special teams plays and a play at fullback in the Clemson game ... Saw action for 11 special teams snaps in the win over Miami ... Played 21 snaps on special teams while also seeing brief work at fullback at Wake Forest ... Worked a team-high 23 snaps on special teams while adding five plays at fullback against BC ... Picked up two tackles on coverage at Duke while working three plays at fullback ... Contributed on 16 special teams plays at Georgia Tech and six at fullback ... Added a solo tackle on coverage against UNC ... Picked up two tackles on special teams plays at fullback ... Tallied a team-high 20 snaps on special



teams in the ACC Championship Game against Clemson ... Had a tackle in the Sugar Bowl against Michigan ... Turned in a 465-pound front squat during spring testing ... Moved to tailback for spring practice.

**2010:** Started on three different special team units ... Finished second in special team tackles with 14 ... Worked 11 special team plays in the opener with Boise State and posted a tackle ... Added another tackle in the JMU game ... Picked up 17 special team plays against East Carolina ... Was in on three tackles and was credited with three "extra effort" big plays while working 21 special team plays in the NC State game ... Was in on a pair of tackles against Wake Forest ... Had another special team tackle against Georgia Tech ... Was in on two tackles at UNC and picked up another tackle during the Miami game ... Focked up a tackle on coverage in the ACC title game and had two more during the Orange Bowl ... Had a 38-inch vertical jump during the fall and turned in a 430-pound front squat during off-season testing ... Had a 7-yard reception during the Hokies' first spring scrimmage.

**Community College:** Was a student at Patrick Henry Community College in 2008 and 2009 ... Received an associate degree in general studies ... Did not participate in athletics.

**High School:** Played strong safety and running back for Coach Jay Gilbert at Bassett High ... Rushed for 1,533 yards and 21 touchdowns as senior ... Scored five TDs in a game against Jefferson Forest ... Had 72 tackles and an interception on defense ... Earned first-team all-district and all-region honors on both sides of the ball ... Also a second-team all-state pick at both positions ... Helped his team to a pair of regional titles.

**Personal:** Martin Alexander Scales ... Born 11/27/89 in Portsmouth, VA ... Son of Oscar and Gracie Scales ... Cousins Orion and Cam Martin, as well as uncle Bobby Martin, played football at Tech ... Majoring in history.

Tackles	G	UT	AT	Tot.	Loss	Sacks
2010	14	10	4	14	0- 0	0- 0
2011	14	4	3	7	0- 0	0- 0
Career	28	14	7	21	0- 0	0- 0



#### T.J. SHAW

#### QUARTERBACK • 6-0 • 170 • R-FR. ROCKY MOUNT, VA. • FRANKLIN COUNTY H.S.

Has played a key role in practice for the Hokies ... His knowledge of and ability to run the spread option offense has helped the scout squad give the first team defense some good looks in preparing for specific opponents ... A tough, team-first player who loves to compete.

**2011:** Was redshirted while working with the scout team.

**High School:** Lettered four times for Coach Chris Jones at Franklin County High School ... Was first-team all-district and the winningest quarterback in school history ... Left school holding 17 school records ... A two-year team captain and four-time Academic All-District team member ... Also ran the hurdles in track, earning second-team all-district ... A member of the National Honor Society.

**Personal:** Thomas John Shaw ... Born 3/1/93 in Allentown, PA ... Son of Pete and Judy Shaw ... Has one younger brother ... Father is the head football coach at Ferrum College ... Enrolled in university studies.



OFFENSIVE TACKLE • 6-7 • 322 • R-SO. FORK UNION, VA. • FORK UNION

Moved into the No. 2 spot at left tackle during spring practice ... A young player who is big, tough and athletic ... Has been slowed by injuries during his time at Tech ... Made progress during spring practice but still has some work to do ... Must continue his efforts in the strength and conditioning program ... A good summer preparation will be important when practice resumes in August.

**2011:** Played in two games, totaling 14 offensive snaps ... Saw first collegiate action on the offensive line at Marshall ... Worked 11 plays at Virginia ... Became the top backup at left tackle during the spring.

**2010:** Redshirted in the fall ... Worked at left tackle on the scout team ... Improved his mobility during the off-season ... Continued to work at left tackle during spring drills.

**High School:** A SuperPrep All-American for Coach Micky Sullivan at Fork Union ... Rated the No. 7 prospect in Virginia by The Roanoke Times ... Listed as the No. 10 offensive guard in the country by ESPN/Scouts Inc. ... Ranked the No. 31 offensive tackle in the country and the No. 9 player in the state by Scout.com ... Listed as the No. 29 offensive tackle in the country and the No. 8 player in the state by Rivals ... Ranked as the No. 9 player on the Virginia 37 by SuperPrep ... A member of the SuperPrep Mid-Atlantic Team as an offensive lineman ... Named to PrepStar's All-Atlantic Region Team as an offensive tackle ... A preseason All-American by SuperPrep.

**Personal:** Mark Tyler Shuman ... Born 11/18/91 in Charlottesville, VA ... Son of John and Patricia Shuman ... Brother of former Hokie Ryan Shuman ... Enrolled in sociology. 85

#### E.L. SMILING

#### SPLITEND • 6-3 • 204 • R-SO. STAFFORD, VA. • BROOKE POINT H.S.

A receiver with size and potential ... Has battled some injuries, including a broken wrist last fall ... Bounced back to earn Iron Hokie honors in the strength and conditioning program ... Needs to develop a little more consistency and play faster to challenge for a spot in the receiver rotation when practice resumes.

**2011:** A young receiver who the coaches took a good look at during the spring ... Pushed for a spot on the depth chart in the preseason, but broke his wrist midway through the season ... Had surgery in October and missed the rest of the season ... Turned in the second-best front squat among the receivers during spring testing at 355 pounds ... Had two catches for 36 yards in one of the team's spring scrimmages.

**2010:** Worked with the scout team while redshirting in the fall ... Posted a 37-inch vertical jump and a 4.43 time in the 40 on the way to Iron Hokie honors during off-season testing ... Caught three passes for 28 yards during spring scrimmages, including a leaping 17-yard TD grab in the final scrimmage ... Hauled in a 16-yard pass during the Maroon-White game.

**High School:** A talented athlete for Coach Jeff Berry at Brooke Point High ... Ranked the No. 25 prospect in Virginia by The Roanoke Times ... Listed as the No. 116 wide receiver in the country by ESPN/Scouts Inc. ... Ranked the No. 133 wide receiver in the country by Scout.com ... Ranked as the No. 24 player on the Virginia 37 by SuperPrep ... A member of the SuperPrep Mid-Atlantic Team ... Named first-team All-Met by The Washington Post as a senior ... Caught 52 passes for 783 yards and 11 touchdowns his final year ... Also had six interceptions, returning one for a touchdown ... Had 24 receptions for 391 yards and five touchdowns as a junior.

**Personal:** E.L. Smiling ... Born 6/17/92 in Fort Belvoir, VA ... Son of E.L. and Jeanie Smiling ... Sister, Sheena Tosta, earned the silver medal in the women's 400 hurdles at the 2008 Olympic Games in Beijing ... Enrolled in apparel, housing and resource management (consumer studies).



#### SNAPPER • 6-0 • 216 • R-SO. LOS ALAMITOS, CALIF. • MATER DEI H.S.

Is the leading candidate for the snapping duties after backing up fouryear starter Collin Carroll the past two years ... Traveled with the team each of those seasons ... Possesses good skills and the ability to get down field on coverage ... Was sidelined by injuries during the spring but should be ready to go for preseason practice.

**2011:** Saw his first collegiate action snapping for a punt against Appalachian State ... Missed the majority of spring practice with a foot injury.

2010: Served as the backup snapper ... Dressed for games but did not

see action ... Took a redshirt year ... Went through off-season program ... Continued to work on his snapping during spring practice.

**High School:** Was named the special team player of the year as a senior at Mater Dei ... Played for Coach Bruce Rollinson ... Had eight tackles on coverage his final season.

**Personal:** Joseph Edward St. Germain ... Born 12/17/91 in Orange County, CA ... Son of Terrie and Susan St. Germain ... Enrolled in finance.



Showed promise while competing for the kickoff and snapping duties over the course of the 2010-11 school year ... Will rejoin the competition when school starts ... Consistency will be an important factor.

**2011:** Provided depth at the long snapping position ... Did not dress for any games.

**2010:** Redshirted after joining the team as a walk-on ... Competed for the kickoff duties as well as working as a snapper ... Improved on all four major lifts on the way to Iron Hokie honors during off-season workouts.

**High School:** Served as a kicker, long snapper, defensive end and tight end while playing for Coach Bill Hall at Sherando High ... Missed his senior season with an injury ... Was a second-team all-district pick as a junior ... Made six of eight field goal attempts that year with a long of 38 ... Seventy percent of his kickoffs were touchbacks ... Scored 85 points as a kicker his sophomore season.

**Personal:** Lukas Daniel Stump ... Born 12/9/91 in Blacksburg, VA ... Son of James and Kathy Stump ... Enrolled in finance.




#### LINEBACKER • 6-2 • 253 • R-SR. RICEBORO, GA. • MYRTLE BEACH (S.C.) H.S.

Can be as good a defensive player as there is in the ACC if he returns healthy from a foot injury that sidelined him for six games in 2011 as well as for all of spring practice ... Had a breakout season at the mike linebacker position in 2010 ... Was leading the team in tackles (73), tackles for loss (12) and quarterback hurries (16) when he was injured against Boston College last fall ... Was named honorable-mention All-ACC despite missing the end of the season ... A complete linebacker who combines size with speed and athleticism ... Is both tough and instinctive ... Can help the Hokies be really good defensively if he returns to form.

**2011:** An honorable mention All-ACC selection at linebacker despite missing the last four games of the regular season due to injury ... Started the first eight games of the season at mike linebacker ... Played 442 snaps on defense and 34 on special teams for a total of 476 ... Had 53 tackles,

seven tackles for loss, five sacks and 16 quarterback hurries ... Was the team's leading tackler before suffering a season-ending injury ... Had five tackles, a QB hurry and assisted on a tackle for loss against Appalachian State ... Had six tackles, a quarterback hurry and half a sack against ECU ... Picked up four tackles and a hurry in the win over Arkansas State ... Registered a team-high eight tackles, 1.5 tackles for loss, a sack and six hurries at Marshall ... Posted 10 tackles, including five solo stops and half a tackle for loss in the Clemson game ... Made seven tackles and a sack in the win over Miami ... Tied for the team lead with eight tackles at Wake Forest ... Also assisted on a sack and had three hurries ... Had five tackles and two sacks before being lost for the season after suffering Lisfranc sprain in his right foot in the BC game.

2010: Started every game and led the team in tackles with 91 ... Had six sacks and a team-high 15.5 tackles for loss ... Added 12 QB hurries and broke up four passes ... Made his first start in the Boise State game ... Tied for the team lead with seven tackles ... Had four tackles behind the line on the way to a 10-tackle performance against JMU ... Turned in a sack, 2.5 tackles for loss and nine tackles versus East Carolina ... Posted two sacks, three total tackles behind the line and six tackles in the win over BC ... Piled up 13 tackles in the Central Michigan game, including two behind the line, to earn ACC Defensive Lineman of the Week honors ... Broke up a pass and had two hurries against Wake Forest ... Was in on 14 tackles against Georgia Tech, including a pair of sacks, and was honored again by the conference ... Had a sack, two tackles for loss and eight total tackles at UNC ... Picked up five more tackles in the Virginia game ... Deflected a pass that was intercepted and returned for a touchdown against FSU in the ACC title game ... Started the Orange Bowl game at the backer spot and posted seven tackles ... Had a 430-pound front squat during off-season workouts ... Underwent surgery to his left shoulder in April and sat out spring workouts.



**2009:** Got six plays at linebacker and posted a tackle during the Marshall game ... Had a tackle while playing 12 defensive snaps in the Boston College game ... Picked up another tackle in seven defensive plays at Georgia Tech ... Contributed a quarterback hurry and a tackle in two plays at linebacker against ECU ... Played a career-high 26 snaps at linebacker against Maryland with two tackles ... Worked a series at linebacker at Virginia ... Saw some action against Tennessee in the Chick-fil-A Bowl ... Registered six tackles, a sack and two tackles for loss during the team's first major scrimmage of the spring ... Had a sack for a 16-yard loss in another scrimmage ... Posted five tackles and was in on two tackles behind the line during the Maroon-White game.

**2008:** Moved from linebacker to defensive end the week before the first game ... Was being considered for playing time when he hurt his shoulder ... Took a redshirt year ... His 500-pound back squat was tops among the ends during off-season testing ... Moved back to mike linebacker for spring practice ... Had five tackles, including a sack, during the first spring scrimmage ... Was in on a pair tackles and had a QB hurry in the Maroon-White game.

High School: A two-time Sun News Toast of the Coast Defensive Football Player of the Year for Coach Scott Early ... Ranked the No. 12 inside linebacker in the country and the No. 6 player in the Palmetto State by rivals.com ... Ranked the No. 14 inside linebacker in the country by SuperPrep ... Rated the No. 25 inside linebacker in the country by ESPN.com/Scouts, Inc. ... Ranked the No. 7 player in the state of South Carolina by scout.com ... Ranked a "Super Prospect" by CSTV.com's Tom Lemming ... Finished with 188 total tackles, including 29 for loss, his senior year, earning a spot in the NC/SC Shrine Bowl and first-team AP all-state honors ... The Region VI AAA Player of the Year ... Helped Myrtle Beach to an undefeated regular season ... Selected to the Offense-Defense All-American Bowl in Miami ... Named to the G&W Recruiting Report Preseason ACC Area Defensive Team ... As a junior, made over 150 tackles despite missing two games due to an arm fracture ... Helped Myrtle Beach to a 10-3 record overall and an appearance in the state semifinals ... As a sophomore, totaled 205 tackles, including 42 for loss and eight sacks ... Added eight forced fumbles and two interceptions ... Was named All-Region VII-AAA honors that year.

**Personal:** Bruce William Taylor, Jr. ... Born 12/31/89 in Hinesville, GA ... Son of Marcia Walker and Bruce Taylor ... Graduated with a degree in human development.

Tackles	G	UT	AT	Tot.	Loss	Sacks	PBU
2009	6	2	4	6	0.5- 4	0- 0	1
2010	14	41	50	91	15.5- 60	6- 40	4
2011	8	21	32	53	7.0- 36	5- 27	0
Career	28	64	86	150	23.0- 100	11- 67	5



DEFENSIVE END • 6-2 • 253 • R-FR. NORWOOD, N.C. • SOUTH STANLY H.S./HARGRAVE

A promising young player who works hard and has good football instincts ... Picked up some reps at both end and tackle during the spring ... May find tackle to be a better fit ... Has gotten bigger and stronger ... Needs to eliminate mental errors and have a good summer preparation to put himself in the mix for playing time in the fall.

**2011:** Pushed for playing time, but injuries slowed him down in the preseason ... Did not dress for any games ... His 395-pound bench press was the second-best among defensive lineman during the off-season ... Picked up some reps at tackle during the spring.

2010: Enrolled at Tech for second semester in January ... Participated in



off-season workouts ... Worked at end during spring practice.

**Prep School:** Attended Hargrave Military Academy for the fall semester ... Played defensive end for Coach Troy Davis.

**High School:** A PrepStar All-Atlantic Region Team member as a defensive lineman for Coach Luke Little at South Stanly High ... Listed as the No. 30 defensive end in the country and the No. 16 player in the state of North Carolina by Rivals ... Rated as the No. 66 defensive end in the country by ESPN/Scouts Inc. ... Ranked the No. 108 defensive end in the country and the No. 21 player in the state by Scout.com ... Ranked as the No. 14 player on the North Carolina 48 by SuperPrep ... A member of the SuperPrep Mid-Atlantic Team ... A preseason All-American by SuperPrep ... Missed the first four games of his senior season but ended up leading the Yadkin Valley conference in sacks with 16 and earned all-conference honors.

**Personal:** Justin Taylor ... Born 5/5/92 in Albemarle, NC ... Son of Sandra Ledbetter ... Is enrolled in university studies.



#### MAURICE TAYLOR

TAILBACK • 5-8 • 169 • R-FR.
DILLWYN, VA. • BUCKINGHAM COUNTY H.S.

A hard-working walk-on who will help provide depth at tailback ... Has made strides in the strength and conditioning program, earning Iron Hokie honors over the winter ... The type of team-first player coaches love to have.

**2011:** Was redshirted during the fall ... Posted a 36-inch vertical jump during spring strength and conditioning tests ... Worked at tailback during spring drills.

**High School:** Played for Coach Craig Gill at Buckingham County High School ... Was captain of his team his senior season ... As a senior, was named offensive player of the year, first-team all-district, all-Region B and all-state ... The Central Virginia Offensive Player of the Year ... The Old

Spice Player of the Year ... Participated in the 2011 state all-star game ... Ran for 2,300 yards and 23 touchdowns as a senior, including a 301-yard, four-touchdown game against Cumberland County ... As a junior, was the offensive player of the year and first-team all-district ... In two years of playing, rushed for 3,690 yards and 43 touchdowns ... Also had three punt returns for scores ... Set the Buckingham County High single-season rushing record and single-game rushing record ... Also ran track, participating in the 100 meter and long jump ... Played baseball, as well.

**Personal:** Maurice Allen Taylor ... Born 10/16/92 ... Son of the late Berman M. Taylor and René A. Carwile ... Is enrolled in agribusiness (agribusiness management concentration).



Made his first year as a starter one to remember ... Posted a Tech season record 3,482 yards of total offense and registered the second-highest singleseason passing total for a Hokie with 3,013 yards ... Tossed 19 touchdown passes and ran for 11 more ... Was a second-team All-ACC selection ... Got better as the season progressed ... Was named the most valuable offensive player of spring practice ... Has what it takes to be one of the nation's top quarterbacks.

**2011:** Started all 14 games and racked up nearly 1,000 snaps on offense ... Completed 234 of 391 passes (59.8 percent) for 3,013 yards with 19 touchdowns and 10 interceptions ... Carried 153 times for 469 net yards and 11 TD on the season ... Broke the school's single-season total offense record set by Tyrod Taylor in 2010 ... His 234 completions, 391 attempts and 3,013 yards passing all rank second in Tech history for a single season behind only Don Strock's records set in 1972 ... Made his first career start against

Appalachian State ... Completed 9 of 19 passes for 149 yards and two touchdowns ... Tossed a 7-yard touchdown to Randall Dunn in the second quarter for his first career TD pass ... Rushed three times for 16 yards ... Threw for 91 yards and an interception on 8 of 20 passing at East Carolina ... Racked up 66 yards on 11 carries ... Connected on a 21 of 33 passes for 292 yards and two TD in the win over Arkansas State ... Threw touchdown passes to D.J. Coles and Danny Coale to go against two interceptions ... Carried eight times for 28 yards ... Passed for 229 yards on 22 of 33 passing and an interception in the win at Marshall ... Also ran for 8 yards on three carries, including a 5-yard first quarter TD ... Threw for 125 yards on 15 of 27 passing with an interception against Clemson ... Rushed for 8 yards on 12 carries ... Completed 23 of 25 passes (92 percent) for 310 yards and three touchdowns in the win over Miami ... Carried 11 times for 38 yards and two TDs, including the game-winning rush from 19 yards out on fourthand-one with 56 seconds remaining ... His 92 percent completion rate set a single-game record under Frank Beamer for a Tech QB (minimum 20 attempts) ... Named ACC Offensive Back of the Week ... Threw for 280 yards and two touchdowns on 17 of 32 passing at Wake Forest ... Also rushed for two scores on 11 carries while gaining 30 yards on the ground ... Completed 22 passes on 36 attempts for 268 yards and a touchdown against Boston College ... Ran for a score while picking up 60 yards on the ground on 16 carries ... Threw 28 passes against Duke, completing 17 for 190 yards ... Had a touchdown pass against two interceptions ... Also carried 10 times for 27 yards ... Accounted for all five touchdowns at Georgia Tech, throwing for three scores while rushing for TDs of one yard and 12 yards ... Named ACC Offensive Back of the Week for the second time on the season ... Was 7 of 13 passing for 209 yards ... Hit Danny Coale with a 63-yard TD strike in the second quarter ... Finished with 70 yards on 18 rushing attempts ... Threw for two scores and ran for a 23-yard TD against UNC ... Was 19 of 32 passing for 195 yards ... Added 32 yards on 13 carries ... Completed 13 of 21 passes for 187 yards and two touchdowns at Virginia ... Also had a 14-yard TD run in the first quarter and finished with seven carries for 27 yards ... Threw for 274 yards on 22 of 44 passing with a touchdown against two interceptions in the ACC Championship Game against Clemson ... Connected with D.J. Coles for a 45-yard TD in the first guarter ... Picked up two yards on the ground ... Threw for 214 yards and rushed for 53, including a touchdown, in the Sugar Bowl against Michigan ... Earned the George Preas Award, given to the offensive MVP of spring practice.

2010: Saw action in seven games, including a couple brief appearances as a receiver ... Attempted 26 passes, completing 12 for 107 yards ... Did not throw for a touchdown or an interception ... Worked four plays under center to finish up the ECU game ... Lined up as a receiver and caught a 2-yard touchdown pass against Wake Forest ... Also got 28 snaps at quarterback, hitting 3 of 8 passes for 22 yards and running three times for 15 yards ... Played 29 snaps against Duke, completing 6 of 14 passes for 52 yards and running twice for 14 yards ... Was in for a play as a receiver at UNC ... Was forced into the Miami game for one play and completed a 24-yard pass on a third-and-16 play ... Worked 11 snaps against Virginia, hitting his only pass for a 6-yard gain ... Earned Iron Hokie honors during off-season workouts ... Completed 40 of 70 passing attempts (.571) for 612 yards during Tech's five spring scrimmages ... Tossed four TD passes and just one interception ... Had two touchdown passes and tossed two interceptions during the Maroon-White game ... Hit on 10 of 21 attempts in that game for 131 yards ... Also ran five times for a game-high 37 yards ... Earned the George Preas Award as the offensive MVP of the spring.

**2009:** Competed for the No. 2 quarterback duties during the preseason ... Traveled and dressed for all the games ... Helped signal in the offensive plays ... Did not see action and was redshirted ... Picked up Iron Hokie honors during off-season workouts ... His 315-pound power clean was a position record ... Earned 100% Effort Awards for four of the team's six pre-spring 6 a.m. workouts ... Scrambled 35 yards for a touchdown in Tech's third spring scrimmage ... Completed 9 of 13 passes for 116 yards during the final spring scrimmage ... Was 6-for-12 passing overall in the Maroon-White game for 34 yards and a touchdown ... Won the Paul Torgersen Award as the top offensive newcomer of spring practice.

**High School:** A star athlete for Coach Jeff Woody ... Rated the No. 19 overall prospect nationally by SuperPrep ... Ranked the top tight end prospect nationally, the No. 71 overall player and the No. 4 player in the state by Rivals ... Listed as the No. 33 overall player in the country by PrepStar ...

Ranked the top player in the state of Virginia and the No. 1 tight end in the country by SuperPrep ... Rated the No. 4 overall prospect in Virginia by The Roanoke Times ... Listed as the No. 3 tight end prospect in the nation by Scout.com ... Listed the No. 6 athlete prospect nationally by Tom Lemming, earning second-team All-America honors from MaxPreps ... Rated the No. 9 athlete, and the No. 103 overall prospect in the country by ESPN.com's recruiting service ... A member of the PrepStar Top 100 Dream Team ... A SuperPrep and PrepStar All-American ... A member of the SuperPrep Elite 50 Team ... An ESPNU Top 150 player ... A member of the Rivals100 Team ... A member of SuperPrep's Mid-Atlantic Team ... Named to PrepStar's All-Atlantic Region Team as a tight end ... Named the Associated Press Group AA player of the year in Virginia ... Completed 118 of 204 passes for 1,535 yards and 20 touchdowns as a quarterback his senior season ... Competed in the U.S. Army All-American Bowl in San Antonio, catching two passes ... Threw four touchdown passes in a 50-46 loss to James Monroe in the Group AA Division 3 championship game in December ... Ran for 842 yards and 11 touchdowns as a senior ... As a defensive back, recorded 80 tackles and intercepted four passes ... Had more than 1,500 yards of total offense his junior season ... Caught 55 passes as a receiver his sophomore season.

**Personal:** Logan Lamont Thomas ... Born 7/1/91 ... Son of Eddie and Kim Tarazona ... Enrolled in human development.

Passing	G	Att-0	Comp	Pct.	Yds.	TD	Int
2010	7	26-	12	46.2	107	0	0
2011	14	391-	234	59.8	3013	19	10
Career	21	417-	246	59.0	3120	19	10
Rushing	G	No.	Yds.	Avg.	TD	LG	
2010	7	6	22	3.7	0	11	
2011	14	153	469	3.1	11	23	
Career	21	159	491	3.1	11	23	
Receiving	G	No.	Yds.	Avg.	TD	LG	
2010	7	1	2	2.0	1	2	



LINEBACKER • 5-11 • 200 • R-FR. ASHBURN, VA. • BISHOP O'CONNELL H.S.

A young player who is expected to provide depth at the backer position after a solid spring performance ... Was moved over from rover to get him closer to the line ... Is tough and athletic ... Has a good football IQ ... Could also be a plus on special teams.

**2011:** Joined the team as a walk-on and was redshirted ... Worked at the rover position during the fall ... Switched to the backer position for spring practice ... Collected three tackles during one spring scrimmage and a sack in another.

**High School:** A multi-faceted player for Coach Steve Trimble at Bishop O'Connell High ... Played running back and strong safety in high school, earning first-team all-conference twice ... Was honorable mention All-Met by The Washington Post and a first-team All-DC Sports Fan selection ... Rushed for 763 yards and nine touchdowns and also caught six touchdown passes his senior season ... Defensively, recorded 94 tackles, including three sacks, with four interceptions and three fumble recoveries ... Returned three punts for touchdowns and four kickoffs for scores ... Rushed for 876 yards and six scores his junior season ... Recorded 75 tackles, three interceptions and a defensive touchdown that season ... Also played lacrosse.

**Personal:** Josh Taylor Trimble ... Born 7/14/92 in Fairfax, VA ... Son of Gretchen Trimble and the late Steve Trimble ... Enrolled in university studies.

# 28

#### ALONZO TWEEDY


#### OUTSIDE LINEBACKER • 6-2 • 189 • R-SR. RICHMOND, VA. • HERMITAGE H.S.

Put himself in position to earn the starting whip linebacker job with an outstanding spring ... Was named the team's defensive player who had an exceptional spring ... Has all the intangibles you want from someone playing the whip position ... Can present problems for an offense with his speed and size ... Also a demon on special teams ... Will be a player to watch when practice resumes.

2011: Played in 11 games, drawing a start at whip linebacker ... Played 123 snaps on defense and 114 on special teams ... Had 23 tackles, including four tackles for loss, along with two quarterback hurries and a sack on the season ... Saw action on defense and special teams and had a tackle against Appalachian State ... Assisted on a tackle while playing 11 special teams plays at ECU ... Worked 11 special teams plays in the win over Arkansas State ... Had two assisted tackles on 13 special teams plays at Marshall ... Was for seven special teams plays at Clemson ... Stepped into the whip linebacker spot early in the Miami game after Jeron Gouveia-Winslow was injured ... Posted a career-high eight tackles, a sack for five lost yards and a two guarterback hurries during 46 defensive snaps ... Played 23 defensive snaps at whip at Wake Forest and recorded six tackles with a TFL ... Made his first career start at whip against BC and had two tackles and a TFL before leaving with an ankle injury ... Missed the Duke, Georgia Tech and UNC games due to the same injury ... Returned for the Virginia game and saw brief action on special teams ... Downed a punt inside the 10-yard line during 12 snaps on special teams in the ACC Championship Game against Clemson ... Saw brief action defensively at whip linebacker ... Picked up three stops, including one for a loss, in the Sugar Bowl against Michigan ... Was given the Coaches' Award for his exceptional spring.

**2010:** Played in every game ... Started on four special team units and led the team in special team tackles with 17 ... Had a total of 18 tackles for the season ... Slowed by a groin injury during the early going ... Had a tackle while playing 11 special team plays against ECU ... Collected a pair of tackles on kick coverage at Boston College ... Had two plays on defense and a tackle on special teams against Central Michigan ... Added another special team tackle in the Duke game and two more against Georgia Tech ... Had a tackle and forced a fumble at UNC ... Added two special team tackles against Miami ... Got eight plays at whip linebacker and 20 on special teams versus Virginia, picking up a tackle along the way ... Had two coverage tackles against FSU in the ACC title game and added three more during the Orange Bowl ... Ran a 4.33 in the 40 during off-season testing ... Posted a sack in Tech's second spring scrimmage and had four tackles, including a TFL, in the third scrimmage ... Had two tackles and broke up a pass during the Maroon-White game.

**2009:** Started on the punt return/block team, as well as on the punt and kickoff units ... Posted four tackles while playing 13 special team plays against Alabama ... Added another special teams tackle in the Marshall game ... Picked up a pair of tackles on the punt team against Nebraska and added another in the Miami game ... Was in on a tackle at Duke ... Played 13 special team plays versus BC ... Had three special team tackles at Georgia Tech ... Turned in three more in the UNC game ... Played 16 special team plays at ECU with three tackles ... Downed a punt at the 1-yard line and contributed two more tackles on the coverage teams during the Maryland



game ... Collected two tackles on 13 special team plays against Virginia ... Also picked up a pair of tackles during the win over Tennessee in the Chickfil-A Bowl ... Led the team with 24 tackles on special teams ... Improved in all four major lifts during off-season workouts ... Earned 100% Effort Awards for four of the team's six pre-spring 6 a.m. workouts ... His time in the NFL shuttle (3.96) was the fourth-fastest on the team, while his 38 1/2-inch vertical jump is also fourth-best on the squad ... Had three tackles, including one for a loss, during the Maroon-White game.

**2008:** Redshirted during the fall ... Worked briefly at rover before moving to whip linebacker ... Had three tackles during Tech's first scrimmage work of the spring ... Picked up a sack among five tackles in another scrimmage ... Collected three tackles during the Maroon-White game.

**2007:** Entered school for second semester in January 2008 ... Went through the off-season program, posting a 36-inch vertical jump and a 4.41 time in the 40 ... Worked at free safety during spring workouts ... Had two tackles during one of the spring scrimmages ... Was also in on two tackles during the Maroon-White game.

**High School:** Played linebacker for Coach Patrick Kane at Hermitage ... Totaled 73 tackles (51 solo), six forced fumbles, two sacks, seven tackles for loss and two pass breakups as a senior ... Scored touchdowns in four different ways (87-yard kick return, interception, fumble return, reception) ... Blocked two punts ... A first-team All-Colonial District selection as a senior ... Was also named second-team All-Metro by The Richmond Times-Dispatch ... Ranked the No. 33 player in the state of Virginia by The Roanoke Times.

**Personal:** Alonzo Lontá Tweedy ... Born 7/27/89 in Richmond, VA ... Son of Alonzo, Jr., and Terry Tweedy ... Graduated with a degree in human development.

Tackles	G	UT	AT	Tot.	Loss	Sacks
2009	13	16	8	24	0- 0	0- 0
2010	14	12	6	18	0- 0	0- 0
2011	11	11	12	23	4- 15	1- 5
Career	38	39	26	65	4- 15	1- 5



#### LINEBACKER • 5-11 • 230 • R-JR. OAKTON, VA. • OAKTON H.S.

Has stepped up the past two seasons when injuries struck starting mike linebacker Bruce Taylor ... Took over the starting duties for the final six games of 2011 and played extremely well ... Picked up the first-team reps during spring practice with Taylor still sidelined ... A good football player with great vision and instincts ... Helps make the Hokies strong at the position ... Came to Tech as a walk-on and earned a scholarship.

2011: Played in all 14 games, starting four at mike linebacker ... Played over 300 snaps on defense and 67 on special teams ... Had 42 tackles, including 2.5 tackles for loss and 1.5 sacks, along with a fumble recovery and five quarterback hurries on the season ... Played eight snaps on special teams and three on defense against Appalachian State ... Assisted on a special teams tackle at ECU ... Posted a solo tackle on special teams in the win over Arkansas State ... Credited with two assisted tackles on special teams in the win at Marshall ... Saw brief action on special teams against Clemson ... Picked up a special teams tackle in the win over Miami ... Worked seven plays on special teams at Wake Forest ... Played a snap on defense against BC while also seeing time on special teams ... Made a solo tackle on coverage at Duke ... Started at mike linebacker at Georgia Tech and led the team with 12 stops, including five solo ... Added a sack for six lost yards ... Saw action for 48 defensive snaps at linebacker against UNC and had three tackles to along with two hurries ... Started at mike linebacker at Virginia and made six tackles ... Made a key stop on fourth down in the first quarter on the UVa six-yard line to halt a drive ... Also recovered a fumble in the second quarter and had a QB hurry ... Made another start in the ACC Championship Game against Clemson and made eight tackles, including one for loss ... Had seven tackles, including half a sack, in the Sugar Bowl against Michigan ... Earned the Frank O. Moseley Award, given to the defensive player who exhibits the most hustle during the off-season and spring workouts.

**2010:** Played in every game ... Picked up a start at mike linebacker in the Orange Bowl game ... Started on the kickoff team ... Contributed 25 total tackles, including six behind the line ... Had a tackle on special teams during the Boise State game ... Got three plays at linebacker and eight on special teams against ECU ... Was in on two tackles on kick coverage at NC State ... Had 1.5 tackles for loss and three total tackles while playing 14 defensive



downs in the Central Michigan game ... Added two tackles on special teams in the Wake Forest game ... Had four tackles against Duke, including three at linebacker ... Had a special team tackle at UNC ... Played 15 downs at linebacker against Virginia and had two tackles, including one behind the line ... Filled in for injured Bruce Taylor in the second half of the FSU game and contributed seven tackles – three of which went for losses ... Was in on five tackles, one for a loss, against Stanford ... Bench pressed 360 pounds and had a 365-pound front squat during off-season work outs ... Was held out of spring contact work due to back problems.

**2009:** Bench pressed 360 pounds in August when the incoming freshmen were tested ... Practiced at mike linebacker during the fall while redshirting ... Had three tackles, including a tackle for loss during one of the team's spring scrimmages ... Led the defense in tackles during the Maroon-White game with six.

**High School:** A four-year letterman for Joe Thompson at Oakton ... Played linebacker, fullback and tight end during his career ... Was named the state defensive player of the year as a senior after posting a schoolrecord 147 tackles to go with five interceptions, three sacks and a pair of defensive touchdowns ... Named the district and region defensive player of the year ... Had 398 tackles and 10 interceptions for his career ... Set a school mark for tackles in a game with 27 ... Helped the team to a state title as a freshman ... A three-year letterman in lacrosse, winning alldistrict honors twice and all-region recognition as a senior.

**Personal:** Jack Connor Tyler ...Born 11/27/90 in Fairfax, VA ... Son of Tim Tyler and Maggie Mueller-Tyler ... Enrolled in apparel, housing and resource management (residential property management).

Tackles	G	UT	AT	Tot.	Loss	Sacks	PBU
2010	14	13	12	25	6- 12	0- 0	1
2011	14	20	22	42	2.5- 16	1.5- 13	0
Career	28	33	34	67	8.5- 28	1.5- 13	1

# **B RONNY VANDYKE** OUTSIDE LINEBACKER • 6-3 • 215 • R-FR.

Turned a lot of heads with his play at whip linebacker during the spring ... Put himself in position to challenge for the starting job ... Has the body type you want at the position ... Showed the ability to make plays ... Named the team's top newcomer on defense ... Expected to be in the thick of things come August.

LORTON, VA. • SOUTH COUNTY H.S.

**2011:** Was redshirted after missing key practice time in the preseason with an injury ... Worked at the rover position when he returned to practice ... Switched to whip for the spring Won the Paul Torgersen Award as the top defensive newcomer of spring practice.

**High School:** An All-America selection for Coach Pete Bendorf by SuperPrep and PrepStar ... A first-team all-state selection at the Group AAA level by The Associated Press and a second-team all-state selection as a defensive back by VirginiaPreps ... A first-team All-Met selection by The Washington Post ... Made 106 tackles, including 13 for loss, as a senior ... Intercepted three passes (returning two for touchdowns) and blocked three punts. ... A preseason All-American by SuperPrep and PrepStar ... Missed his entire junior season with a shoulder injury ... Rated the No. 7 safety in the country by Tom Lemming on MaxPreps ... Listed as the No. 21 safety in the country and the No. 8 player in the state by Rivals ... Rated the No. 11 player in the state of Virginia by The Roanoke Times ... Ranked as the No. 11 player in the state on the Virginia 43 and the No. 32 defensive back in the country by SuperPrep ... Listed as the No. 18 safety in the country by Scout ... Ranked as the No. 48 safety in the country by ESPN.com/Scouts, Inc. ... Rated the No. 42 defensive back in the country in SuperPrep's preseason edition.

**Personal:** Ronald K. Vandyke ... Born 11/3/92 in Fairfax, VA ... Son of Gifty Addy ... Enrolled in university studies.



Joins Andrew Miller as the only current Tech offensive linemen with a collegiate start ... A smart player with ability ... Has started at center, has started at guard and has competed at tackle ... Coaches would like to see where they are in August, then see where he can best help the team ... Has been slowed by injuries ... Played most of last season with a torn ACL ... Could be a trump card for the Hokies along the line if he is healthy.

2011: Played in 12 games, totaling over 300 offensive snaps ... Played center, guard and tackle ... Did not play due to injury against Appalachian State or ECU ... Saw his first action of the season during 29 snaps in the win over Arkansas State ... Worked 27 offensive plays with four knockdowns at Marshall and 13 offensive snaps against Clemson ... Graded out 89 percent with a knockdown during 19 offensive snaps in the win over Miami ... Worked 22 plays on offense at Wake Forest ... Posted a 90 percent grade with five knockdowns during 30 snaps against BC ... Tallied five knockdowns in 18 snaps at Duke with an 83 percent grade ... Added two knockdowns at Georgia Tech ... Filled in for 51 snaps at center when Andrew Miller went down with an injury in the second guarter against UNC ... Posted four knockdowns and an 88 percent grade ... Worked 33 snaps at Virginia and had a knockdown ... Had a knockdown block in 34 snaps against Clemson in the ACC Championship Game ... Saw action in the Sugar Bowl against Michigan ... Had offseason surgery on a torn ACL, which he played with a majority of the season.

**2010:** Moved into the No. 2 spot at right tackle ... Only played in one of the first five games as he recovered from offseason ACL surgery ... Got four snaps against East Carolina and three versus Central Michigan ... Had two knockdown blocks during 19 offensive snaps against Wake Forest ... Played 25 snaps in the Duke game, then did not see action again until working three snaps in the Virginia game ... Missed the final two games



... Had personal-best lifts of 341-pounds in both the clean and push jerk during off-season workouts ... Turned in the second-fastest NFL shuttle time (4.39) among the offensive linemen ... Got some work at tackle during the spring but spent most of his time at center.

**2009:** Played in seven games, including three as a starter ... Posted 13 knockdown blocks while playing a total of 261 snaps ... Collected a pair of knockdown blocks while playing 16 snaps against Marshall ... Got a knockdown block while working eight snaps in the Boston College game ... Played 15 snaps when starting center Beau Warren was injured ... Picked up his first start at East Carolina ... Went the distance at center against ECU with three knockdown blocks ... Played 66 snaps with three knockdowns at Maryland ... Worked a career-high 77 snaps against NC State and collected four knockdowns ... With Warren back in the lineup, came in for three reserve snaps at Virginia ... Turned in a 500-pound back squat during offseason workouts ... Earned 100% Effort Awards for four of the team's six pre-spring 6 a.m. workouts ... Suffered a knee injury near the mid-point of spring practice and underwent reconstructive surgery.

**2008:** Worked at left tackle while redshirting in the fall ... Improved in all four major lifts during the off-season ... Moved to center, where he picked up reps during the spring ... Was one of four winners of the Dr. Richard Bullock Award, honoring players who showed the most improvement during the spring.

**High School:** Ranked the No. 31 offensive guard in the country by rivals.com for Coach Tommy Pursely ... Rated the No. 35 offensive tackle in the country by ESPN.com/Scouts, Inc. ... Ranked the No. 51 offensive tackle in the country by SuperPrep ... Rated the No. 8 prospect in North Carolina by SuperPrep ... Ranked the No. 15 player in the state of North Carolina by scout.com ... Ranked a "Super Prospect" by CSTV.com's Tom Lemming ... Named first-team all-state by The Associated Press as a senior ... Earned all-conference and all-county honors at right tackle his junior year ... A four-time Triad 3-A selection ... Graded out at 87 percent or higher every game his senior year, helping earn him a trip to the Shrine Bowl.

**Personal:** Michael William Via ... Born 4/17/90 in Greensboro, NC ... Son of Bob and Mary Via ... Graduated with a degree in fisheries science.




Slated to start at left guard after an exceptional spring ... Is hoping to avoid a repeat of last year when he was named the most improved offensive player of the spring only to suffer a broken foot in the second game of the season ... Plays with outstanding technique ... A standout in the weight room who has developed into a physical player ... Has a chance to play a valuable role for the Hokies this fall.

**2011:** Played in two games ... Totaled 37 snaps on offense and 12 on special teams for a total of 49 ... Played 29 snaps and graded 89 percent against Appalachian State ... Played eight snaps on offense and two on special teams at ECU before suffering a broken foot ... Was given the Coaches' Award for his exceptional spring.

**2010:** Played in five games ... Saw his first four snaps in the East Carolina game ... Got 10 plays in the Central Michigan game ... Picked up 19 snaps with a knockdown block against Wake Forest ... Posted a knockdown while playing 25 snaps in the Duke game ... Played a threesnap series in the Virginia game ... Was a Super Iron Hokie during offseason workouts ... Turned in a 410-pound bench press and a 440-pound front squat ... Topped the offensive linemen with 380-pound clean, a 370-pound push jerk, a 35-inch vertical jump and a 4.29 timing in the NFL

2012 VIRGINIA TECH FOOTBALL



shuttle ... Worked in the top spot at left guard in the absence of starter Greg Nosal ... Earned the Dr. Richard Bullock Award after showing the most improvement among offensive players during spring workouts.

**2009:** Bench pressed 400-pounds after reporting in August ... Began practice working at right guard ... Suffered a shoulder injury in an early practice and underwent surgery ... Sat out the season and was redshirted ... Returned for off-season workouts and tied for the fourth-best back squat on the team at 530 pounds ... Had the top vertical jump among the offensive linemen at 34 inches ... Earned 100% Effort Awards for four of the team's six pre-spring 6 a.m. workouts ... Spent spring practice working at left quard.

**High School:** Helped lead Coach Mickey Thompson's team to a 2007 state title ... Ranked the No. 18 prospect in Virginia by The Roanoke Times ... Listed as the No. 44 defensive tackle nationally by ESPN/Scouts, Inc. ... Listed as the No. 59 defensive tackle prospect in the nation by Scout. com ... Rated the No. 44 defensive tackle prospect in the nation and the No. 23 player in the state by Rivals ... Ranked the No. 28 player in the state of Virginia by SuperPrep ... A member of SuperPrep's Mid-Atlantic Team ... Named to PrepStar's All-Atlantic Region Team as a defensive lineman ... An honorable mention selection to the All-Met team by The Washington Post ... A first-team All-Group AAA selection as an offensive lineman his junior season.

**Personal:** David Wang ... Born 10/28/90 in Reston, VA ... Son of Robert and Nancy Wang ... His parents were both members of the Chinese Olympic team in the 1970s ... Brother of former Hokie Ed Wang ... Is studying management.



LINEBACKER • 5-11 • 227 • R-FR. ELIZABETH CITY, N.C. • NORTHEASTERN H.S.

A walk-on with potential ... Picked up some extra reps in the spring due to injuries at the linebacker spots ... Works hard and plays hard ... Provides extra depth at the mike position.

**2011:** Worked at mike linebacker while redshirting during the fall ... Bench pressed 350 pounds during off-season testing ... Had two tackles twice during spring scrimmages. **High School:** A two-way player for Coach Antonio Moore at Northeastern High School ... Also played basketball and ran track ... The two-time Defensive Player of the Year in football ... Was also a two-time all-area player in both track and football ... Rushed for 590 yards with 12 touchdowns and caught six touchdown passes his senior year.

**Personal:** Denzel Jamal Ward ... Born 8/13/93 in Southampton, NY ... Son of Dawn Brumsey ... Enrolled in biological sciences.



DEFENSIVE TACKLE • 6-3 • 303 • R-FR. VIRGINIA BEACH, VA. • KELLAM H.S.

A young walk-on who currently finds himself behind a group of more experienced players ... Needs to concentrate on his work in the strength and conditioning program ... Can be counted on for hard work and top effort.

2011: Was redshirted while working on the scout team defense.

**High School:** A two-sport athlete at Floyd E. Kellam High School ... Started for three years for Coach Chris Dewitt playing both tight end and on the defensive line ... A three-time, second-team all-district pick in football ... Served as a team captain as a senior ... Ranked the No. 34 player for the South Hampton Roads by The Virginian Pilot ... Also was a four-year starting center in basketball and was team captain for two years ... Helped Kellam to a 27-1 record, district and regional titles and a berth in the state tournament in 2011 ... Named honorable mention all-district as a senior in basketball.

**Personal:** Rosley E. Ward ... Born on 6/2/93 in Norfolk, VA ... Son of Carroll and Alice Ward ... Enrolled in university studies.



LINEBACKER • 6-1 • 224 • R-SO. LEESBURG, VA. • LOUDOUN COUNTY H.S.

Was slated to see some time at mike linebacker during the spring but ended up taking all the starting reps at the backer position while starter Tariq Edwards recovered from leg surgery ... Stepped in and improved every day ... Is a player the coaches trust ... Gives you his best ... Is working to be more explosive off the edge ... Will give the Hokies quality depth with Edwards returning in the fall.

**2011:** Played in all 14 games, mostly on special teams ... Played 13 snaps on defense and 171 on special teams ... Had a tackle in first collegiate action against Appalachian State ... Assisted on a tackle while seeing action for 12 special teams plays at ECU ... Worked 11 special teams plays in the win over Arkansas State ... Saw action on 13 special teams plays at Marshall and five against Clemson ... Picked up a solo tackle on special teams in the win over Miami ... Worked 18 special teams snaps at Wake

Forest ... Made an unassisted tackle on coverage against BC ... Had two tackles on coverage at Duke ... Returned a kickoff 14 yards at Georgia Tech ... Notched two solo tackles on special teams against UNC ... Registered two more tackles on special teams at Virginia ... Worked 15 snaps on coverage in the ACC Championship Game against Clemson.

**2010:** Was redshirted after being slowed by a hamstring injury during the preseason ... Worked mainly at the backer spot but got a brief look at mike linebacker ... Had the third best NFL shuttle (4.37) among the inside linebackers during off-season workouts ... Spent six spring practices at backer, then moved to the mike spot ... Had three tackles and a hurry in Tech's third spring scrimmage ... Intercepted a pass in scrimmage four.

**2009:** Came to Tech in January directly from high school ... Was limited during winter workouts by a knee injury from his high school season ... Was in on six tackles during the team's first major scrimmage of the spring ... Had a sack and a fumble recovery in another scrimmage ... Posted four tackles, including two for losses, in the Maroon-White game.

**High School:** Named first-team all-state by The Associated Press and the VHSCA for the Group AA level ... A first-team All-Met selection by The Washington Post ... Posted 173 tackles as a senior for Coach Todd Hill at Loudoun County, including 24 for loss and 11 sacks ... Also had 12 forced fumbles ... Had 163 tackles on defense as a junior ... Also had 36 catches for 481 yards ... Finished his career with 27 straight double-digit tackling performances ... A postseason SuperPrep All-American ... Rated the No. 11 prospect in Virginia by The Roanoke Times ... Listed as the No. 12 inside linebacker in the country and the No. 13 player in the state by Rivals ... Ranked the No. 23 middle linebacker in the country and the No. 78 athlete in the country by ESPN/Scouts Inc. ... Ranked as the No. 12 player on the Virginia 37 by SuperPrep.

**Personal:** Chase Christopher Williams ... Born 10/16/91 in Houston, TX ... Son of Gregg and Leigh Ann Williams ... Enrolled in management.



HAMPTON, VA. • HAMPTON H.S.

Played a key role in the defense's success last season ... Stepped in and started two games when needed ... Not the biggest guy, but will beat people with his toughness, speed and quickness ... An Iron Hokie in the weight room ... Battled through a hamstring injury during the spring ... Will need a good summer preparation as he prepares to challenge for playing time again in August.

**2011:** Played in all 14 games, starting two ... Played 326 snaps on defense and 53 on special teams ... Had 29 tackles, including three tackles for loss and 2.5 sacks, along with eight quarterback hurries on the season ... Was in on four tackles, including two solo and 1/2 a tackle for loss against Appalachian State ... Had three tackles, including two solo at ECU ... Credited with a hurry in 22 defensive snaps in the win over Arkansas State ... Recorded three tackles on 16 defensive snaps while also working six plays on special teams at Marshall ... Was in for six snaps at defensive end against Clemson ... Stepped in at defensive end in the Miami game after James Gayle went out with an injury in the first quarter ... Had a team-high four QB hurries and two tackles during 50 defensive snaps ... Made first career start at Wake Forest game and racked up five tackles, including a sack for nine lost yards ... Worked 51 snaps against BC and had



two tackles, along with three QB hurries ... Worked seven plays on defense and three on special teams at Duke ... Started at defensive end at Georgia Tech and had seven tackles to along with 1.5 sacks for 14 lost yards ... Saw brief action at defensive end against UNC ... Tallied three tackles in 16 total plays at Virginia ... Worked 15 total plays against Clemson in the ACC Championship Game, including six at end ... Tied for the top front squat among the defensive ends at 440 pounds.

**2010:** Played in every game ... Started on the kickoff team ... Also worked at defensive end ... Picked up a tackle on kickoff coverage against JMU ... Had eight special team plays versus ECU and six at Boston College ... Picked up seven plays on special teams in the NC State game and nine against Wake Forest ... Had three plays at end and nine on special teams against Duke ... Collected a tackle on coverage in the Virginia game ... Picked up another one against Florida State in the ACC title game ... Had a 405-pound front squat ... Had a pair of tackles in each of the team's first two spring scrimmages and a sack in the third ... Was also in on a sack during the Maroon-White game.

**2009:** Did not join the team until school started due to an injury ... Was sidelined all fall and redshirted ... Went through off-season workouts ... Posted a 450-pound back squat ... Got some work at both end positions during spring practice ... Had two tackles during one spring scrimmage and a quarterback sack in another ... Posted five tackles, a sack and forced a fumble during the Maroon-White game.

**High School:** A top player for Coach Mike Smith ... Rated the No. 45 prospect in Virginia by The Roanoke Times ... Ranked the No. 61 inside linebacker prospect nationally by Rivals ... Ranked the No. 45 player in the state of Virginia by SuperPrep ... A member of SuperPrep's Mid-Atlantic Team ... Named to PrepStar's All-Atlantic Region Team as a linebacker ... A first-team All-Group AAA selection by the Associated Press as a linebacker his senior season ... A first-team member of The Daily Press Football All-Stars team ... A first-team All-Group AAA selection by the Virginia High School Coaches Association his junior season.

**Personal:** Tyrel Demonte Wilson ... Born 1/29/90 ... Son of James and Shari Wilson ... His dad played football at the University of Tennessee ... Enrolled in sociology.

Tackles	G	UT	AT	Tot.	Loss	Sacks	
2010	14	2	1	3	0- 0	0- 0	
2011	14	14	15	29	3- 24	2.5- 23	
Career	28	16	16	32	3- 24	2.5- 23	

# 2012 RECRUITING CLASS

#### WOODY BARON

DEFENSIVE END • 6-2 • 258 NASHVILLE, TENN. • BRENTWOOD ACADEMY

A two-time first-team all-state selection by the Tennessee Sports Writers Association for Coach Ralph Potter at Brentwood Academy ... A finalist for Tennessee Mr. Football as a senior after recording 40 tackles, including 15 for a loss, and eight sacks despite being slowed with a knee injury ... Named to the All-Midstate first team by The Tennessean *f*ollowing his senior season ... A Division II-AA Mr. Football Lineman finalist following both his junior and senior seasons ... Tallied 50 tackles, including 31 for loss and 17 sacks as a junior ... Ranked as the No. 40 strongside defensive end in the country and the No. 17 player in his state by 247Sports ... Listed as the No. 19 prospect in Tennessee by Rivals ... Ranked as the No. 20 player in the state in Tennessee by <u>SuperPrep</u> ... Ranked as the No. 55 defensive end in the country, the No. 226 player in his region and the No. 14 player in the state by ESPN Recruiting Nation ... Listed as the No. 91 defensive end in the country by Scout.

**Personal:** William Dennis Baron ... Born 8/8/93 in Chicago ... Son of William Laboy and Jessica Baron ... Has an older brother and a younger brother ... The nephew of former Tech defensive tackle Jim Baron ... Major is undecided.

#### JOEL CALEB

WIDE RECEIVER • 6-3 • 205 MIDLOTHIAN, VA. • CLOVER HILL H.S.

An ESPNU 150 member for Coach Sean O'Hare at Clover Hill High ... A SuperPrep and PrepStar All-American ... A member of the PrepStar Dream Team ... A National Underclassmen Combine East Regional Honorable Mention All-America selection ... Played in the U.S. Army All-American Bowl ... A second-team Group AAA all-state selection at guarterback by the Virginia High School Coaches Association ... A first-team All-Met selection at defensive back by The Richmond Times-Dispatch ... Played six different positions ... As a quarterback, rushed for 747 yards and 12 touchdowns and threw for 846 yards and seven touchdowns ... Season was shortened by a knee injury ... A member of the National Underclassmen Combine preseason East Regional Second-Team All-American Team ... Passed for 1,343 yards and 20 touchdowns and also picked up 843 yards and scored eight more times with his feet as a junior ... Ranked as the No. 52 overall player in the country and the No. 5 "athlete" in the country by PrepStar ... Listed as the No. 84 overall prospect in the country, the No. 7 "athlete" in the country and the No. 3 prospect in Virginia by Rivals ... Rated the No. 2 prospect in Virginia by The Roanoke Times ... Ranked as the No. 4 player in the state of Virginia by SuperPrep ... Ranked as the No. 160 player in the country overall, the No. 21 wide receiver in the country and the No. 4 player in his state by 247Sports ... Listed as the No. 204 overall player in the country and the No. 31 wide receiver in the country by Scout ... Ranked as the No. 83 overall prospect in the country, the No. 9 "athlete" in the country, the No. 10 player in his region and the No. 1 player in the state by ESPN Recruiting Nation ... Ranked as the No. 40 overall prospect in the country and the No. 4 "athlete" in the country by Tom Lemming on MaxPreps.

**Personal:** Joel Xavier Caleb ... Born 2/21/94 in Richmond, VA ... Son of Keven Caleb and Annette Bailey ... Has three older brothers and an older sister ... One older brother, Brandon, played football at Oklahoma ... Contemplated major is graphic design or sports management.

# DEON CLARKE

RICHMOND, VA. • L.C. BIRD H.S.

A member of the PrepStar Dream Team and All-America squad for Coach David Bedwell at L.C. Bird High ... A first-team Group AAA all-state selection by the Virginia High School Coaches Association ... A second-team Group AAA all-state selection at linebacker by VirginiaPreps ... A first-team All-Met selection at linebacker by The Richmond Times-Dispatch as a senior  $\dots$  A fouryear starter on defense ... Picked up 98 tackles as a senior, including 19 tackles for loss and 14 sacks ... Was named Dominion District player of the year and was a repeat first-team All-Metro pick ... Recorded 98 tackles, including 19 for a loss, and 14 sacks in his junior season ... Also caused three fumbles and recovered two as a junior ... A three-time first-team All-Dominion District and All-Central Region selection ... Was the Dominion District defensive player of the year as a junior ... Ranked as the No. 134 overall player in the country and the No. 13 outside linebacker in the country by PrepStar ... Ranked as the No. 187 player in the country overall, the No. 20 outside linebacker in the country and the No. 5 player in his state by 247Sports ... Listed as the No. 162 overall prospect in the country, the No. 13 outside linebacker in the country and the No. 6 prospect in Virginia by Rivals ... Rated the No. 14 prospect in Virginia by The Roanoke Times ... Ranked as the No. 15 player in the state of Virginia by SuperPrep ... Listed as the No. 68 middle linebacker in the country by Scout ... Ranked as the No. 69 outside linebacker in the country, the No. 76 player in his region and the No. 14 player in the state by ESPN Recruiting Nation.

**Personal:** Deontae Antoine Clarke ... Born 8/31/92 in Richmond, VA ... Son of Keith and Deborah Dixon ... Has three older brothers ... Major is undecided.

#### AUGIE CONTE

OFFENSIVE LINE • 6-4 • 265

RICHMOND, VA. • BLESSED SACRAMENT HUGUENOT H.S.

A member of the PrepStar All-Atlantic Region squad for Coach Mike Henderson at Blessed Sacrament Huguenot High ... A first-team Virginia Independent Schools Division IV all-state selection as an offensive lineman his junior and senior seasons ... Also a first-team all-state selection as a defensive lineman as a senior ... A first-team All-Met selection at offensive tackle by The Richmond Times-Dispatch as a senior (honorable mention as a junior) ... Cleared the way for the Knights' run-first offense, which carried the ball for more than 2,300 yards his senior year ... BSH running backs went to his side about 80 percent of the time ... Had 49 tackles on defense ... Listed as the No. 54 offensive tackle in the country and the No. 14 prospect in Virginia by Rivals ... Ranked as the No. 64 offensive tackle in the country and the No. 26 player in his state by 247Sports ... Rated the No. 36 prospect in Virginia by The Roanoke Times ... Ranked as the No. 37 player in the state of Virginia by SuperPrep ... Listed as the No. 113 offensive tackle in the country by Scout ... Ranked as the No. 142 offensive tackle in the country, the No. 172 player in his region and the No. 37 player in the state by ESPN Recruiting Nation.

**Personal:** Joseph August Conte ... Born 6/12/93 in Richmond, VA ... Son of Tony and Mary Alice Conte ... Father played lacrosse at Hampden-Sydney ... Grandfather attended Virginia Tech ... Contemplated major is physical therapy.

#### SETH DOOLEY

DEFENSIVE END • 6-5 • 230 SALEM, VA. • GLENVAR H.S.

A member of the PrepStar All-Atlantic Region squad for Coach Kevin Clifford at Glenvar High ... A second-team Group A all-state selection at linebacker by VirginiaPreps ... A first-team All-Timesland selection by The Roanoke Times as a linebacker ... Led Glenvar to its second playoff berth since 1992 with 93 solo tackles, including 22 tackles for loss and four sacks ... Named first-team All-Three Rivers District and All-Region C ... Led his team in rushing with 782 yards and 11 touchdowns ... Registered 90 tackles, including 28.5 for a loss, his junior season ... Also had 8.5 sacks as a junior ... Listed as the No. 28 prospect in Virginia by Rivals ... Rated the No. 27 prospect in Virginia by The Roanoke Times ... Ranked as the No. 26 player in the state of Virginia by SuperPrep ... Ranked as the No. 69 weakside defensive end in the country and the No. 36 player in his state by 247Sports ... Listed as the No. 204 defensive

# 2012 RECRUITING CLASS

end in the country by Scout ... Ranked as the No. 118 defensive end in the country, the No. 132 player in his region and the No. 24 player in the state by ESPN Recruiting Nation.

**Personal:** Seth Hunter Dooley ... Born 12/19/92 in Roanoke, VA ... Son of Hugh and Monique Dooley ... Has two older brothers ... Contemplated major is agriculture or forestry.

#### TREY EDMUNDS

#### TAILBACK/OUTSIDE LINEBACKER • 6-2 • 200 DANVILLE, VA. • DAN RIVER H.S.

A Parade All-American as a running back for Coach Ferrell Edmunds at Dan River High ... A SuperPrep and PrepStar All-American ... Named the Group A Offensive Player of the Year by VirginiaPreps ... Also a first-team Group A allstate selection at running back by VirginiaPreps ... Named the 2011 Danville Register & Bee All-Metro football offensive player of the year ... Rushed for 2,596 yards and 33 touchdowns on 283 carries, accounting for 61.5 percent of Dan River's offense ... Recorded 143 tackles (59 solo) and two sacks as a senior ... Also had four interceptions (two returned for touchdowns), two forced fumbles and a fumble recovery as a senior ... Rushed for 1,324 yards on 169 carries as a junior, scoring 13 touchdowns ... Recorded 124 tackles, 8.5 sacks and four forced fumbles as a junior ... Won a 200-meter dash state title in track and scored over 1,000 career points for his basketball team ... Listed as the No. 217 overall prospect in the country, the No. 16 outside linebacker and the No. 9 prospect in Virginia by Rivals ... Ranked as the No. 17 outside linebacker in the country by PrepStar ... Rated the No. 8 prospect in Virginia by The Roanoke Times ... Ranked as the No. 6 player in the state of Virginia by SuperPrep ... Ranked as the No. 40 outside linebacker in the country and the No. 11 player in his state by 247Sports ... Listed as the No. 42 middle linebacker in the country by Scout ... Ranked as the No. 68 "athlete" in the country, the No. 83 player in his region and the No. 17 player in the state by ESPN Recruiting Nation.

**Personal:** Ferrell Edmunds III ... Goes by "Trey" ... Born 12/30/94 in Danville, VA ... Son of Ferrell, Jr. and Felecia Edmunds ... Father was an NFL Pro Bowl tight end ... Has two younger brothers ... Contemplated major is business management.

#### **KEN EKANEM**

DEFENSIVE END • 6-3 • 240 CENTREVILLE, VA. • CENTREVILLE H.S.

A SuperPrep and PrepStar All-American for Coach Chris Haddock at Centreville High ... A National Underclassmen Combine East Regional Second-Team All-America selection ... Named the Group AAA Defensive Player of the Year by VirginiaPreps ... Also a first-team Group AAA all-state selection at defensive line by VirginiaPreps ... The Co-Defensive Player of the Year and a first-team all-state selection at the Group AAA level by the Virginia High School Coaches Association ... The Northern Region Player of the Year ... A two-time All-Met selection by The Washington Post ... Made the first team his senior year as a defensive lineman ... Led Centreville to the Virginia Group AAA Division 6 title game ... Racked up 72 tackles his senior year, including 18 sacks, to go along with 32 quarterback pressures ... Also caught eight touchdown passes

... Had a 4.5-sack performance in the state semifinals against Hermitage ... Tore his ACL and meniscus in the state title game and underwent surgery in late December, 2011 ... A member of the National Underclassmen Combine preseason East Regional Second-Team All-American Team ... Ranked as the No. 197 player in the country overall, the No. 13 weakside defensive end in the country and the No. 7 player in his state by 247Sports ... Listed as the No. 209 overall prospect in the country, the No. 15 outside linebacker in the country and the No. 8 prospect in Virginia by Rivals ... Ranked as the No. 18 outside linebacker in the country by PrepStar ... Rated the No. 4 prospect in Virginia by The Roanoke Times ... Ranked as the No. 2 player in the state of Virginia by SuperPrep ... Listed as the No. 23 defensive end in the country by Scout ... Ranked as the No. 17 outside linebacker in the country, the No. 27 player in his region and the No. 5 player in the state by ESPN Recruiting Nation ... Ranked as the No. 196 overall prospect in the country and the No. 19 defensive end in the country by Tom Lemming on MaxPreps  $\ldots$  Listed as the No. 202 player in the country and the No. 25 defensive end in the country by Scout.

**Personal:** Kenneth Ime Ekanem ... Born 4/8/94 in Centreville, VA ... Son of Ime and Mary Ekanem ... Has an older brother and an older sister ... Contemplated major is business management.

#### **DESMOND FRYE**

DEFENSIVE BACK • 6-2 • 175 CHESTER, VA. • THOMAS DALE H.S.

A National Underclassmen Combine East Regional First-Team All-America selection for Coach Kevin Tucker at Thomas Dale High ... A first-team All-Met selection at defensive back by The Richmond Times-Dispatch as a senior ... Finished with 91 tackles (46 solo) and three interceptions his senior season, returning two for touchdowns in the same game ... Also caught 16 passes as a receiver for 420 yards his senior year ... Was the Central District's defensive player of the year ... A first-team All-Central District choice both as a receiver and a defensive back ... A second-team All-Central Region selection as both a wide receiver and defensive back ... A member of the National Underclassmen Combine preseason East Regional Second-Team All-American Team ... Registered 510 yards receiving and six touchdowns his junior season as a receiver ... Collected 50 tackles and had three interceptions from his safety position as a junior ... Ranked as the No. 23 safety in the country and the No. 14 player in his state by 247Sports ... Listed as the No. 21 prospect in Virginia by Rivals ... Rated the No. 18 prospect in Virginia by The Roanoke Times ... Ranked as the No. 21 player in the state of Virginia by SuperPrep ... Listed as the No. 93 wide receiver in the country by Scout ... Ranked as the No. 116 wide receiver in the country, the No. 113 player in his region and the No. 23 player in the state by ESPN Recruiting Nation.

**Personal:** Desmond Tyler Frye ... Born 3/30/94 in Newark, DE ... Son of Clinton and Allison Frye ... Has two older sisters and an older brother ... One of his older sisters (Alyssa) plays basketball at the College of Charleston ... Major is undecided.

#### **DER'WOUN GREENE**

WIDE RECEIVER • 5-11 • 175 PORTSMOUTH, VA. • WOODROW WILSON H.S.

A member of the PrepStar All-Atlantic Region squad for Coach Curtis Williams at Woodrow Wilson High ... A two-time first-team All-Eastern District choice as a defensive back ... As a senior, passed for 1,035 yards and eight touchdowns ... Also had 395 rushing yards and four scores ... On defense, recorded 32 tackles, four forced fumbles and had three fumble recoveries ... Listed as the No. 24 safety in the country and the No. 13 prospect in Virginia by Rivals ... Ranked as the No. 38 "athlete" in the country and the No. 17 player in his state by 247Sports ... Rated the No. 25 prospect in Virginia by The Roanoke Times ... Ranked as the No. 25 player in the state of Virginia by SuperPrep ... Listed as the No. 114 safety in the country by Scout ... Ranked as the No. 60 "athlete" in the country, the No. 79 player in his region and the No. 15 player in the state by ESPN Recruiting Nation.

**Personal:** Der'Woun T. Greene ... Born 6/13/94 in Portsmouth, VA ... Son of Derwood Greene and Latasha Sallee-Brown ... Has three younger brothers and two younger sisters ... Contemplated major is mechanical engineering or physical education.

#### **DREW HARRIS**

TAILBACK • 6-1 • 220

DOWNINGTOWN, PA. • DOWNINGTOWN EAST H.S.

A SuperPrep and PrepStar All-American for Coach Mike Matta at Downingtown East High ... A member of the National Underclassmen Combine preseason

East Regional Second-Team All-American Team ... Rushed for 617 yards on 104 carries and scored nine touchdowns as a senior before going down for the season with a knee injury ... As a junior, carried the ball 227 times for 1,960 yards and 28 touchdowns and was first-team all-league, all-conference and all-state Class AAAA ... Was also the Ches-Mont League Player of the Year ... A first-team choice to The Daily Local's all-area team as tailback his junior season ... As a sophomore, carried the ball 306 times for 2,010 yards and 30 touchdowns and was named first-team all-state for Class AAAA ... Rushed for 4,977 yards and 36 touchdowns in his career ... Ranked as the No. 125 player in the country overall, the No. 9 running back in the country and the No. 3 player in his state by 247Sports ... Listed as the No. 22 running back in the country and the No. 11 prospect in Pennsylvania by Rivals ... Ranked as the No. 5 player in the state of Pennsylvania by SuperPrep ... Listed as the No. 247 overall player in the country and the No. 26 running back in the nation by Scout ... Ranked as the No. 19 running back in the country, the No. 43 player in his region and the No. 13 player in the state by ESPN Recruiting Nation ... Ranked as the No. 147 overall prospect in the country and the No. 6 "Big Back" in the country by Tom Lemming on MaxPreps.

**Personal:** Drew Scott Harris, Jr. ... Born 8/27/93 in Jacksonville, FL ... Son of Drew and Donnetta Harris ... Has an older sister and a younger sister ... Contemplated major is sociology or psychology.

#### MARK IRICK

WIDE RECEIVER • 6-4 • 185 ST. MATTHEWS, S.C. • CALHOUN COUNTY H.S.

A member of the PrepStar All-Atlantic Region squad for Coach Walt Wilson at Calhoun County High ... A first-team All-Division I-A all-state selection as a receiver his senior season ... Caught 38 passes for 880 yards and 10 touchdowns as a junior ... The Times and Democrat Elite 11 selection as a junior ... A third-team all-area choice as a junior ... Ranked as the No. 23 player in the state of South Carolina by SuperPrep ... Listed as the No. 24 prospect in South Carolina by Rivals ... Ranked as the No. 74 wide receiver in the country, the No. 249 player in his region and the No. 23 player in the state by ESPN Recruiting Nation ... Listed as the No. 159 wide receiver in the country by Scout ... Ranked as the No. 138 wide receiver in the country and the No. 23 player in his state by 247Sports ... Rated as the No. 24 player in the state of South Carolina by The Charlotte Observer after his senior year.

**Personal:** Mark Anthony Irick ... Born 7/15/93 in Orangeburg, SC ... Son of Mark and Millie Irick ... Has a younger sister ... Contemplated major is computer science or engineering.

#### DAKOTA JACKSON

TIGHT END • 6-3 • 250 ROANOKE, VA. • NORTHSIDE H.S.

A National Underclassmen Combine East Regional honorable mention All-America selection for Coach Burt Torrence at Northside High ... A member of the PrepStar All-Atlantic Region squad ... A first-team Group AA all-state selection at tight end by the Virginia High School Coaches Association ... A second-team Group AA all-state selection at tight end by VirginiaPreps ... A first-team All-Timesland selection by The Roanoke Times as a tight end ... A first-team All-Region III pick for his 11-1 team ... Caught 22 passes for 360 yards, including a game-winning touchdown late in the fourth quarter against Hidden Valley ... Also started at defensive end ... Hauled in 18 passes for 343 yards and four touchdowns his junior season ... Also had 14 tackles for a loss and 5.5 sacks his junior year ... A first-team All-Group AA tight end his junior season by The Associated Press and the Virginia High School Coaches Association ... Listed as the No. 17 prospect in Virginia by Rivals ... Rated the No. 22 prospect in Virginia by The Roanoke Times ... Ranked as the No. 20 player in the state of Virginia by SuperPrep ... Ranked as the No. 21 tight end in the country and the No. 25 player in his state by 247Sports ... Listed as the No. 42 tight end in the country by Scout ... Ranked as the No. 32 tight end in the country, the No. 86 player in his region and the No. 18 player in the state by ESPN Recruiting Nation.

**Personal:** Dakota Cole Jackson ... Born 10/5/93 in Roanoke, VA ... Son of Rodger and Gayle Jackson ... Contemplated major is business management or finance.

#### JARONTAY JONES

DEFENSIVE END • 6-2 • 240 LITHONIA, GA. • STEPHENSON H.S.

A *PrepStar* All-American for Coach Ron Gartrell at Stephenson High ... A member of the Super 11 squad by The Atlanta Journal-Constitution ... A member of the All-Met team as a defensive lineman by The Atlanta Journal-Constitution ... Tallied 115 tackles, including 22 for a loss, and 14.5 sacks his senior season ... A first-team Class AAAAA selection his junior and senior seasons as a defensive lineman ... Recorded 90 tackles, including 20 for a loss, and 13 sacks as a junior ... Ranked as the No. 19 weakside defensive end in the country and the No. 25 player in his state by 247Sports ... Listed as the No. 23 weakside defensive end in the country and the No. 60 defensive end in the country by Scout ... Ranked as the No. 41 player in the state of Georgia by SuperPrep ... Listed as the No. 60 defensive end in the country by Scout ... Ranked as the No. 131 overall prospect in the country and the No. 24 defensive end in the country by Tom Lemming on MaxPreps.

**Personal:** Jarontay D. Jones ... Born 3/31/94 in Flint, MI ... Son of Ivan Dawson and Sherry Daniels ... Has an older brother and an older sister, as well as a younger brother and sister ... Major is undecided.

#### **CHRIS MANGUS**

TAILBACK • 6-0 • 180 RALEIGH, N.C. • BROUGHTON H.S.

A member of the PrepStar All-Atlantic Region squad for Coach Chris Martin at Broughton High ... Rushed for 1,658 yards and 28 touchdowns his senior season ... Averaged 150.7 yards rushing per game as a senior ... Rushed for 1,312 yards and 13 touchdowns as a junior ... As a junior, was the CAP Eight Conference Offensive Player of the Year and earned first-team all-conference honors ... Had 1,184 yards rushing and 13 touchdowns his sophomore season

... Ranked the No. 25 wingback in the country by Tom Lemming on MaxPreps ... Listed as the No. 30 running back in the country and the No. 21 prospect in North Carolina by Rivals ... Ranked as the No. 32 running back in the country and the No. 20 player in his state by 247Sports ... Ranked as the No. 34 player in the state of North Carolina by SuperPrep ... Listed as the No. 46 running back in the country by Scout ... Ranked as the No. 47 running back in the country, the No. 456 player in his region and the No. 44 player in the state by ESPN Recruiting Nation ... Rated the No. 18 player in the state of North Carolina by The Charlotte Observer following his senior season ... Participated in track, competing in many of the sprints.

**Personal:** Christopher Jamal Mangus ... Born 12/2/93 in Raleigh, NC ... Son of Andrea Mangus ... Major is undecided.

#### DAHMAN MCKINNON

OUTSIDE LINEBACKER • 6-1 • 210 HOPE MILLS, N.C. • SOUTH VIEW H.S.

A member of the PrepStar All-Atlantic Region squad for Coach Robert Ledford at South View High ... Selected to play in the Shrine Bowl of the Carolinas ... Named the All-Mid-South 4-A Conference defensive player of the year as a senior ... Recorded 155 tackles his senior season ... Tallied 144 tackles, five sacks and two interceptions as a junior ... Earned All-Mid-South 4-A Conference honors as a defensive back his junior year ... Registered 88 tackles and two interceptions as a sophomore ... Left high school holding the school record for career tackles with 389 ... Listed as the No. 38 safety in the country by Scout ... Listed as the No. 57 outside linebacker in the country and the No. 24 prospect in North Carolina by Rivals ... Ranked as the No. 59 outside linebacker in the country and the No. 23 player in his state by

# 2012 RECRUITING CLASS

247Sports ... Ranked as the No. 36 player in the state of North Carolina by SuperPrep ... Ranked as the No. 67 outside linebacker in the country, the No. 284 player in his region and the No. 23 player in the state by ESPN Recruiting Nation ... Rated the No. 23 player in the state of North Carolina by The Charlotte Observer following his senior season.

Personal: Dahman Jae McKinnon ... Born 10/20/93 in Fort Knox, KY ... Son of Rahman and Anna McKinnon ... Has a younger brother and a younger sister ... Contemplated major is engineering or biochemistry.

#### **BRENDEN MOTLEY**

QUARTERBACK • 6-3 • 195 CHRISTIANSBURG, VA. • CHRISTIANSBURG H.S.

A member of the PrepStar All-Atlantic Region squad for Coach Tim Cromer at Christiansburg High ... A first-team Group AA all-state selection at defensive back by VirginiaPreps and and a first-team utility selection by the Virginia High School Coaches Association ... A first-team All-Timesland selection by The Roanoke Times as a senior as a utility player ... Passed for 951 yards and 12 touchdowns his final year ... Ran for 646 yards and 13 scores with four alone coming in the Region IV Division 4 final ... Blocked a punt in state semifinal win at Broadway ... Had 17 tackles and forced a fumble in state final vs. Briar Woods ... Completed 50 of 93 passes for 982 yards and eight touchdowns as a junior ... Rushed for eight touchdowns as well his junior season ... Led Christiansburg to the Group AA Division 4 championship game appearance as a senior ... Also led the Blue Demons to the state semifinals as a junior ... Rated the No. 16 prospect in Virginia by The Roanoke Times ... Ranked as the No. 16 player in the state of Virginia by SuperPrep ... Ranked as the No. 50 "athlete" in the country and the No. 22 player in his state by 247Sports ... Listed as the No. 20 prospect in Virginia by Rivals ... Listed as the No. 80 quarterback in the country by Scout ... Ranked as the No. 105 "athlete" in the country, the No. 141 player in his region and the No. 26 player in the state by ESPN Recruiting Nation.

Personal: Brenden Curtis Motley ... Born 6/17/94 in Radford, VA ... Son of Andre and Brenda Motley ... Has an older sister, Daniella, who plays basketball at Wofford ... The nephew of former Tech wide receiver Donald Wayne Snell ... Contemplated major is business.

#### DONOVAN RILEY

DEFENSIVE BACK • 6-0 • 190 **REISTERTOWN, MD. • BALTIMORE POLY** 

A member of the PrepStar All-Atlantic Region squad for Coach Roger Wrenn at Baltimore Polytechnic Institute ... Selected to play in the Chesapeake Bowl for the South (all stars from Maryland, Virginia, Washington, D.C. and West Virginia) against the North (all stars from Delaware, New Jersey and Pennsylvania) ... Recorded 48 tackles (18 solo) and five interceptions his senior season ... Was a first-team Baltimore Sun All-Met defensive back as a senior ... Was a consensus all-state selection ... Caught 18 passes for 340 yards and five touchdowns as a receiver his senior year ... A first-team big school all-state selection as a defensive back following his senior season ... As a junior, had 46 tackles and six interceptions as a defensive back, and offensively, caught 43 passes for 900 yards and six touchdowns ... Also returned two punts for touchdowns as a junior ... Had 16 career interceptions and 14 career touchdowns ... Was a second-team Baltimore Sun All-Met player as a junior ... Listed as the No. 22 prospect in Maryland by Rivals ... Ranked as the No. 20 player in the Maryland/D.C. area by SuperPrep ... Ranked as the No. 78 safety in the country and the No. 24 player in his state by 247Sports ... Listed as the No. 142 safety in the country by Scout ... Ranked as the No. 58 safety in the country, the No. 142 player in his region and the No. 22 player in the state by ESPN Recruiting Nation.

# **ALSTON SMITH**

DEFENSIVE LINE • 6-3 • 270 VIRGINIA BEACH, VA. • COX H.S.

A member of the PrepStar All-Atlantic Region squad for Coach Bill Stachelski at Frank W. Cox High ... A second-team All-Eastern Region selection as a defensive lineman as a senior ... Also, a first-team All-Beach District choice as a senior ... Recorded 42 tackles, including 13 for loss and four sacks, along with two fumble recoveries as a senior ... Missed two games with an injury ... Tallied 30 tackles, including four for a loss and six sacks as a junior ... Listed as the No. 24 prospect in Virginia by Rivals ... Rated the No. 25 prospect in Virginia by The Roanoke Times ... Ranked as the No. 30 player in the state of Virginia by SuperPrep ... Ranked as the No. 88 defensive tackle in the country and the No. 34 player in his state by 247Sports ... Listed as the No. 117 defensive tackle in the country by Scout ... Ranked as the No. 91 defensive tackle in the country, the No. 158 player in his region and the No. 31 player in the state by ESPN Recruiting Nation.

Personal: Alston Bernard Smith ... Born 2/28/94 in Norfolk, VA ... Son of Bruce and Carmen Smith ... Father is a former Hokie defensive lineman and NFL Hall of Famer ... Contemplated major is business technology or philosophy or pre-law.

#### THOMAS SMITH

WIDE RECEIVER • 6-4 • 200 WILLIAMSBURG, VA. • LAFAYETTE H.S.

A first-team Group AA all-state selection at wide receiver by VirginiaPreps for Coach Andy Linn at Lafayette High ... Also named a first-team Group AA all-state selection by the Virginia High School Coaches Association ... Named a Newport News Daily Press All-Star as a returner ... Hauled in 36 passes for 843 yards and 13 touchdowns his senior season ... Scored 17 touchdowns as a senior, including a punt and kickoff return for a score ... A first-team All-Bay Rivers District selection at receiver after his senior season ... Also a first-team all-district selection as a kick returner and a second-team selection as a defensive back ... Caught 27 passes for 558 yards as a junior despite not playing receiver for nearly three games because of a broken hand ... Rated the No. 24 prospect in Virginia by The Roanoke Times ... Ranked as the No. 29 player in the state of Virginia by SuperPrep ... Ranked as the No. 186 wide receiver in the country and the No. 39 player in his state by 247Sports ... Listed as the No. 213 wide receiver in the country by Scout ... Ranked as the No. 71 tight end in the country, the No. 167 player in his region and the No. 35 player in the state by ESPN Recruiting Nation.

Personal: Thomas Isaiah Domonique Smith ... Born 10/19/94 in Richmond, VA ... Son of Thomas and Denise Smith ... Has lived in seven different places because of his father's military career ... Has a younger brother ... Contemplated major is human development.

#### **JOSHUA STANFORD**

WIDE RECEIVER • 6-1 • 180 LITHONIA, GA. • MARTIN LUTHER KING H.S.

As a senior, caught 56 passes for 1,018 yards for Coach Michael Carson at Martin Luther King High ... Had 12 touchdowns, 11 receiving and one on a return ... A first-team Group 2AAAAA all-region selection ... Played his senior vear at Martin Luther King High after transferring from Duluth High ... Ranked as the No. 52 wide receiver in the country, the No. 173 player in his region and the No. 39 player in the state by ESPN Recruiting Nation ... Ranked as the No. 193 wide receiver in the country by Scout ... Ranked as the No. 280 wide receiver in the country and the No. 138 player in his state by 247Sports.

Personal: Joshua G. Stanford ... Born 7/25/94 in Toronto, Ontario ... Son

Personal: Donovan Riley ... Born 12/14/93 in Baltimore, MD ... Son of Reginald Riley and Leslie Byrd ... Has a younger sister ... Major is undecided.

of Michael and June Stanford ... Has an older brother ... Family still lives in Toronto ... Contemplated major is business.

#### **ADAM TARASCHKE**

OFFENSIVE LINE • 6-5 • 270 FREDERICKSBURG, VA. • RIVERBEND H.S.

A member of the *PrepStar* All-Atlantic Region squad for Coach Todd Campbell at Riverbend High ... A first-team All-Commonwealth District selection as an offensive lineman as a senior ... Named first-team all-Fredericksburg area by The Free Lance-Star ... Rated the No. 35 prospect in Virginia by The Roanoke Times ... Ranked as the No. 38 player in the state of Virginia by SuperPrep ... Listed as the No. 94 offensive tackle in the country by Scout ... Ranked as the No. 138 offensive tackle in the country and the No. 48 player in his state by 247Sports ... Ranked as the No. 158 offensive tackle in the country, the No. 229 player in his region and the No. 46 player in the state by ESPN Recruiting Nation.

**Personal:** Adam V. Taraschke ... Born 9/15/93 in Bethesda, MD ... Son of John and Chris Taraschke ... Has a younger brother and two younger sisters ... Contemplated major is business.

#### **DAVION TOOKES**

DEFENSIVE BACK • 5-11 • 165 FAIRBURN, GA. • CREEKSIDE H.S.

A member of the All-Met team as a defensive back by The Atlanta Journal-Constitution for Coach J.T. White at Creekside High ... Finished with 55 tackles and had 14 pass break-ups as a senior ... Also blocked six punts his senior season ... Had three interceptions as a junior – and returned all three for a touchdown ... Listed as the No. 25 cornerback in the country and the No. 34 prospect in Georgia by Rivals ... Ranked as the No. 42 player in the state of Georgia by SuperPrep ... Ranked as the No. 57 cornerback in the country and the No. 59 player in his state by 247Sports ... Listed as the No. 66 cornerback in the country by Scout ... Ranked as the No. 40 cornerback in the country, the No. 352 player in his region and the No. 78 player in the state by ESPN Recruiting Nation.

**Personal:** Davion Cortez Tookes ... Born 10/12/93 in Atlanta ... Son of Anthony Harris and Shun Tookes-Harris ... Has an older sister, a younger sister and four younger brothers ... Contemplated major is psychology.

#### **DEVIN VANDYKE**

LINEBACKER • 6-0 • 205 LORTON, VA. • SOUTH COUNTY H.S.

A member of the PrepStar All-Atlantic Region squad for Coach Pete Bendorf at South County High ... A first-team Group AAA all-state selection at linebacker by both VirginiaPreps and the Virginia High School Coaches Association ... A first-team All-Met selection his senior year by The Washington Post ... Had 96 tackles, including 15.5 for loss and 4.5 sacks, to go along with three forced fumbles as his team made it to Virginia Group AAA Division 5 final ... The Patriot District defensive player of the year as a senior ... A firstteam All-Patriot District and All-Northern Region choice as a linebacker his senior season ... Finished with 92 tackles as a junior ... Listed as the No. 41 outside linebacker in the country and the No. 11 prospect in Virginia by Rivals ... Rated the No. 13 prospect in Virginia by both The Roanoke Times and SuperPrep ... Ranked as the No. 45 outside linebacker in the country and the No. 12 player in his state by 247Sports ... Listed as the No. 66 outside linebacker in the country by Scout ... Ranked as the No. 35 outside linebacker in the country, the No. 44 player in his region and the No. 7 player in the state by ESPN Recruiting Nation.

**Personal:** Devin K. Vandyke ... Born 3/12/94 in Fairfax, VA ... Son of James Vandyke and Gifty Addy ... Has an older brother, Ronny, who plays football for the Hokies, as well as an older sister and a younger sister ... Contemplated major is criminal justice, business management or pre-law.

#### JACK WILLENBROCK

OFFENSIVE LINE • 6-2 • 260 GLENMOORE, PA. • DOWNINGTOWN EAST H.S.

A member of the PrepStar All-East Region squad for Coach Mike Matta at Downingtown East High ... A first-team choice to The Daily Local's all-area team as an offensive lineman his senior season ... Ranked as the No. 32 player in the state of Pennsylvania by SuperPrep ... Listed as the No. 73 offensive guard in the country by Scout ... Ranked as the No. 62 offensive guard in the country, the No. 106 player in his region and the No. 32 player in the state by ESPN Recruiting Nation ... Ranked as the No. 88 offensive guard in the country and the No. 52 player in his state by 247Sports.

**Personal:** Jack Stefon Willenbrock ... Born 2/10/94 in West Chester, PA ... Son of Pete and Stephanie Willenbrock ... Has a younger sister and an older brother ... Contemplated major is business.

#### NIGEL WILLIAMS

DEFENSIVE LINE • 6-3 • 270 RICHMOND, VA. • BENEDICTINE H.S.

A member of the PrepStar All-Atlantic Region squad for Coach Greg Lilly at Benedictine High ... A first-team Virginia Independent School Division I allstate selection as a defensive lineman following both his junior and senior seasons ... Also a first-team All VIS Division I choice as a tight end his senior year ... A first-team All-Met selection at tight end by The Richmond Times-Dispatch as a senior ... Was used as an H-back, fullback and tight end in the running game ... Had 13 receptions for 169 yards and two scores ... On defense, had 57 tackles (34 solo), including 20.5 for loss and eight sacks ... Recorded 17.5 tackles for a loss and 6.5 sacks as a junior ... Also caught 15 passes for 236 yards from his tight end position as a junior ... Ranked as the No. 35 defensive tackle in the country and the No. 16 player in his state by 247Sports ... Listed as the No. 49 defensive tackle in the country and the No. 15 prospect in Virginia by Rivals ... Rated the No. 11 prospect in Virginia by The Roanoke Times ... Ranked as the No. 12 player in the state of Virginia by SuperPrep ... Listed as the No. 82 defensive tackle in the country by Scout ... Ranked as the No. 100 defensive end in the country, the No. 110 player in his region and the No. 22 player in the state by ESPN Recruiting Nation.

**Personal:** Nigel L. Williams ... Born 12/20/93 in Richmond, VA ... Son of Lamar and Charlene Williams ... Has two younger brothers ... Contemplated major is engineering or management.

#### JEROME WRIGHT

RICHMOND, VA. • HIGHLAND SPRINGS H.S.

A member of the PrepStar All-Atlantic Region squad for Coach Loren Johnson at Highland Springs High ... Named the "Sleeper of the Year" in the state of Virginia by The Roanoke Times ... Ran for 607 yards and 15 touchdowns this season, with a 13.0-yard rushing average as a senior ... Had 37 tackles, two sacks and an interception on defense his senior season ... An honorable mention All-Met selection at running back by The Richmond Times-Dispatch as a senior ... A first-team All-Capital District selection as a senior ... Listed as the No. 29 prospect in Virginia by Rivals ... Ranked as the No. 35 player in the state of Virginia by SuperPrep ... Ranked as the No. 41 running back in the country, the No. 93 player in his region and the No. 21 player in the state by ESPN Recruiting Nation ... Ranked as the No. 90 "athlete" in the country and the No. 33 player in his state by 247Sports.

**Personal:** Jerome Elex Wright ... Born 1/30/94 in Richmond, VA ... Son of Jerome and Sonya Wright ... Has a younger sister ... Contemplated major is communications or sports medicine.

# WALK-ONS AT VIRGINIA TECH

From walk-on to NFL draftee. Sound improbable? Not at Virginia Tech, where it's happened numerous times.

Take John Engelberger for example. The San Francisco 49ers selected Engelberger as the 35th overall pick in the 2000 NFL Draft.

Engelberger, who arrived in Blacksburg as a walk-on in 1995, was following in the footsteps of tight end John Burke, who graduated from Tech's walk-on program as a fourth-round draft pick of the New England Patriots in 1994.

Six years ago, Will Montgomery was taken by the Carolina Panthers in the seventh round and ended up starting four games at offensive guard as a rookie and almost every game for the Washington Redskins each of the past two seasons.


And in April of 2010, Cody Grimm completed his fairy tale story by being selected in the seventh round by Tampa Bay. He arrived at Tech as an undersized walk-on who played special teams for three years, earning a scholarship along the way for his hard work. But he had a breakout senior season, one in which he earned All-America honors and caught the eyes of NFL scouts in the end. He has started several games at safety for the Bucs in his first two seasons, returning an interception for a touchdown.

Walk-on players are an important part of Virginia Tech football. With scholarship reductions, not all high school football players earn scholarships to compete in college. But that doesn't mean there isn't an opportunity for those individuals, especially at Virginia Tech, where walk-on athletes have a history of contributing.

The walk-ons at Virginia Tech are treated in the same first-class manner as the rest of the squad. Former walk-ons have eventually earned scholarships, earned starting positions, gained all-conference and All-America honors and some eventually played pro football.

"The important thing for a walk-on is to know he's going to be given a chance," Tech head coach Frank Beamer said. "The way you track that is to look at programs around the country to see how many scholarships are given to walk-ons.

"We're one of the top two or three programs in the country in that category.



So for a guy who's interested in walking on, there's not a better place than right here at Virginia Tech. We give people a chance and we treat them the same as everybody else."

Engelberger was a recruited walk-on, meaning he was invited to try out for the team. He arrived in Blacksburg in 1995 as a 6-foot-4, 210-pound tight end and got into the weight room, transforming his body into that of a bigtime college football player. After his redshirt year, he earned a scholarship for his tireless work ethic. Thanks to endless hours of work on the practice field and in the weight room, Engelberger finished his career as one of the best defensive ends in Tech history. His dedication to the game paid off as he played nine years in the NFL as a starting defensive end for the San Francisco 49ers and Denver Broncos.

Burke walked on in 1989 and eventually earned a starting position for the Hokies. He was a four-year letterman at Virginia Tech (1990-93) where he caught 21 passes for 303 yards and two touchdowns. Burke was drafted by the New England Patriots in 1994 and was a member of the Patriots' 1997 Super Bowl XXXI team. He also saw action with the New York Jets, San Diego Chargers and the Oakland Raiders.

Burke, Engelberger, Grimm and Montgomery aren't the only Hokies to excel in the walk-on program. Tech had five walk-on players start or see playing time in the 1996 Orange Bowl against Nebraska. All five of those former walkons earned scholarships and paid big dividends for Tech in the 1996 season.

None of these players would have lived their dream and reached their potential if Virginia Tech hadn't extended the opportunity they were seeking. Their eventual success has become a cherished part of the Hokie football tradition and heritage.

"Our walk-on program is so successful for two reasons," said John Ballein, the associate athletics director for football operations, who directs the program. "First, our coaches work at it. When they're out on the road, they're looking for players who can fit into our program. Secondly, we have a head coach in Coach Beamer who is loyal to each player in this program."

Tech's walk-on program has provided countless young men a chance to play

collegiate football and prove that the evaluation and recruiting process is far from flawless. It allows a young man to mature physically, improve his football skills and contribute to the success of Virginia Tech football.

"No one really knows the difference between a walk-on and a scholarship player because each person is treated exactly the same," Ballein said. "Players know they have an opportunity to earn a scholarship and that they'll be in the best weight program in the country. Combine all those factors and you have the reason why Tech's walk-on program has been successful."

There are two types of walk-ons at Virginia Tech: the invited walk-on and the true walk-on. The invited walk-ons are players recruited by coaches to come into the Tech program. The true walk-ons are students already enrolled at Tech who try to earn a spot in the program. Tech has two workouts (one in the spring and one in the fall) for these players. From there, some are invited back to try and earn a spot on the team.

Hokie walk-ons not only get the chance to play in one of the best programs in the nation, they get a chance to play for one of the best coaches in college football as well.

"I think our walk-on program is successful because we work at it," Beamer said. "We work at recruiting guys who will have a chance to be a player in our program. We evaluate them very carefully. We only have so many spots for walk-ons now and so it is very important that we get kids who have a chance to earn a scholarship.

"I've always liked walk-ons because a lot of them have something to prove and they work harder and they go right by some scholarship guys as far as playing time."

The success of the Tech walk-on program continues to grow right along with the success of the football program. This year the Hokies will welcome another class of walk-ons who are anxious to prove they could be the next great walk-on story at Virginia Tech.

# SERVICES



Virginia Tech student-athletes have the advantages of top-notch services to prepare them for action on the field and for after graduation.

# STUDENT-ATHLETE ACADEMIC

**IERMAINE HOLMES** 

oversees the development and execution of

Education: B.S. Virginia Tech, 1996

Of Note: A former Hokie himself.

as director of student life at Virginia Tech before taking an athletic academic

Holmes was a member of the Tech football

Before Virginia Tech: Holmes served

and achieve success in both areas.

management).

daughter Ava.

squad from 1991-1996.

# SUPPORT SERVICES

#### **PROVIDING THE TOOLS** NEEDED FOR SUCCESS IN THE CLASSROOM

Student-Athlete Academic Support Services (SAASS) is committed to providing a comprehensive academic and personal development program with counseling and advising for student-athletes, offering academic counseling to ensure students receive a complete system of support consistent with university and NCAA policies.

Student-athletes have access to the department's spacious facilities, located in the West Side of Lane Stadium. Opened during the 2006-07 academic year, the SAASS suite, located in the Quillen Family Academic Center, features 18 private tutor rooms, a state-of-the-art classroom, a 36-station computer lab with printer access, a conference room, three quiet areas for reading and studying and a reference library. The office is available between classes, after practice and in the evenings. Hours of operation are flexible and may be tailored to maximize the student-athlete's limited time. The collection of SAASS programs housed in Lane Stadium guarantees that all student-athletes achieve success during their time at Virginia Tech.

#### SAASS STAFF



Sarah Armstrong Associate Director



Katie Cross Associate Director



Greg Beatty Assistant Director (football)



92

Antone Belt

Assistant Director







Cory Byrd

Assistant Director



**Terrie Repass** Administrative Assistant

**Justin King** Intern

# ACADEMIC SERVICES

#### ATHLETIC TRANSITIONS

counselor position at Cal State Fullerton. He then returned to Tech in 2009 after serving

as assistant director of Student-Athlete Support Services at The Ohio State University. He

started with the Buckeyes in 2004 as an athletic academic counselor and was promoted

to assistant director of a support unit that served nearly 1,000 student-athletes. Holmes

managed that department's day-to-day activities, office operations, facilities and staff, in

Family: Holmes and his wife LaTanya reside in Blacksburg with their son Aiden and

the academic counselor for Ohio State's football and track programs.

addition to overseeing the academic support programs for all student-athletes and serving as

Freshman studentathletes – An optional course designed to ease the transition from high school to college.

#### ORIENTATION

Freshman and transfer student-athletes - SAASS schedules team and individual sessions to acclimate new students to Virginia Tech.

#### TUTORING

All student-athletes -Individual and group tutoring appointments are available on-site.

#### ACADEMIC PROGRESS

Freshman and transfer student-athletes – Professors send academic progress reports to his/her athletic advisors twice a semester.

#### SAASS COMPUTER LAB

All student-athletes - The lab features computer and printer access conveniently located in Lane Stadium.

#### ACADEMIC RECOGNITION

Qualified student-athletes - SAASS recognizes each student-athlete with a GPA of 3.0 and above at the end of each semester on the Athletic Director's Honor Roll.

#### STUDY HALL


Freshman student-athletes and upperclassmen with a GPA below the team requirement - Study Hall is mandatory for all freshmen, transfers and currently enrolled students with an overall GPA below 2.30.

#### ADVISING/COUNSELING

All student-athletes -SAASS works closely with each student's academic advisor within the college of their major.

#### ACADEMIC AND ATHLETIC ELIGIBILITY

All student-athletes – The department monitors each student-athlete's academic record to ensure that they are making progress toward their degree.



# ATHLETICS OFFICE OF STUDENT LIFE

#### ASSISTING IN THE DEVELOPMENT OF THE TOTAL PERSON

At Virginia Tech, student-athletes don't just play sports. With help from the Athletics Office of Student Life, Hokie student-athletes work outside the athletic venue to develop into responsible adults who are assets to their communities.

Led by the Virginia Tech Student-Athlete Advisory Committee, Hokie student-athletes volunteered countless hours in the local community last year. In addition, over 400 Virginia Tech student-athletes earned a 3.00 grade-point average during one or both semesters, while achieving great success within athletics as well.

Inspired by the NCAA Student-Athlete Affairs commitment areas, the Athletics Office of Student Life creates programs designed to enhance student-athletes in five areas: athletic excellence, academic excellence, personal and leadership development, and community outreach and career development. The program has been previously honored for its commitment to serving the good of the student-athletes by the Division I-A Athletic Director's Association as a program of excellence.

#### STUDENT-ATHLETE ADVISORY COMMITTEE

The Student-Athlete Advisory Committee (SAAC) is a committee made up of studentathletes assembled to provide insight on the student-athlete experience. It also offers input on the rules, regulations and policies that affect student-athletes' lives on NCAA member institution campuses. Two members of each sports team serve on SAAC each academic year.

#### PERSONAL DEVELOPMENT

The Office of Student Life aims to help studentathletes lead balanced lifestyles, encouraging emotional well-being, personal growth and decision-making skills. Each team is required to attend two personal development programs during the year to educate student-athletes.

#### CAREER DEVELOPMENT

Virginia Tech student-athletes go through their collegiate athletic experiences with the understanding that they will need to secure a job upon graduation. The Office of Student Life works to enhance student-athlete career development by collaborating with the Virginia Tech Career Services Office. Student-athletes also receive assistance in learning about majors and minors, preparing for career fairs, and obtaining postgraduate scholarships and internships.

#### ACADEMIC EXCELLENCE

The Office of Student Life is also responsible for nominating student-athletes for academic honors and awards. Athletes are nominated for on-campus, Atlantic Coast Conference and national awards. Student-athletes with a 3.0 GPA are rewarded and honored on the Athletic Director's Honor Roll. In 2011-12, 401 studentathletes were named to this prestigious list, 39 more than the 362 who were honored during 2010-11.

#### COMMUNITY OUTREACH

Virginia Tech student-athletes are now involved more than ever in the local community. In conjunction with the mission of the Office of Student Life and the Ut Prosim motto, studentathletes are encouraged to volunteer throughout their college experience. Each team partners with a local community organization and volunteers time at community-wide events. Along with large volunteer efforts, student-athletes engage in community support with visits to local hospitals and elementary and middle schools. Community organizations can also request Tech student-athletes to attend local outreach events. Involvement in this program helps maintain and improve the positive relationship between student-athletes and the surrounding community.

In 2011-12, the Virginia Tech football team once again partnered with The United Way of Montgomery, Radford and Floyd to raise funds for local programs and services.

Student-athletes Danny Coale, Logan Thomas and Eddie Whitley participated in the Rachel's Rally Anti-Bullying Campaign by filming a PSA for Andrew Lewis Middle School. The PSA was in affiliation with the Rachel's Challenge Organization, a nonprofit aimed at encouraging students to be kind and compassionate.

The team held its annual Breast Cancer Awareness Day at Lane Stadium at the Oct. 22 game last season against Boston College and sold pink bracelets to raise funds for breast cancer research. This season, the team is leading the way in raising money for the Wounded Warrior Project and will sport special helmets against Bowling Green.

#### STUDENT LIFE STAFF



Director of Student-Athlete Affairs

Becca Heterick Scott Assistant Director, Career Services/ Career Coordinator for Student Athletes



#### **REYNA GILBERT-LOWRY** ASSISTANT ATHLETICS DIRECTOR FOR STUDENT LIFE

**Responsibilities:** As assistant athletics director for student life, Gilbert-Lowry develops programs geared to enhance student-athletes' personal development, career awareness and community service endeavors. This includes coordinating each team's philanthropic projects, working with the Student-Athlete Advisory Committee and nominating student-athletes for academic awards. She also helps plan the annual Athletics Director Honors Breakfast and the All Sports Banquet.

Joined VT Staff: 2008; fifth year.

**Prior to Virginia Tech:** Before joining the Hokies, Gilbert-Lowry served as the compliance coordinator and CHAMPS/Life Skills coordinator at Nova Southeastern University in Ft. Lauderdale, Fla. In 2005, she was also the coordinator of athletic academic services. Prior to NSU, Gilbert-Lowry served as an academic advisor at the University of Central Florida.

**Education:** Northern Illinois University, 2001 (psychology), where she lettered four years on the women's gymnastics team and was named MVP her senior year; Ball State University, 2004, earning a master's in sport and exercise psychology, and a minor in counseling.

**Personal:** A native of Orlando, Fla., Gilbert-Lowry currently lives in Christiansburg with her husband Spencer and their infant daughter, Brooklyn.

For more information on the Athletics Office of Student Life, visit the website hokiesports.com/studentlife

# ATHLETIC PERFORMANCE

#### ONE OF THE NATION'S TOP PROGRAMS HELPS STUDENT-ATHLETES GET BIGGER, FASTER AND STRONGER

Before the lights ever come on, before the players run out of the tunnel for the first game and before the first touchdown is ever scored, college football players work on getting themselves physically and mentally prepared for the rigors of a five-month season. Crucial to this process is the athletic performance program, which includes strength and conditioning, sports nutrition and sport psychology.

Thanks to the direction of Associate Athletics Director for Athletic Performance Mike Gentry, the Virginia Tech athletic performance program is among the best in the nation, helping to make the football program one of the best as well.

One of the main support centers of Tech football is the strength and conditioning program. The results of hard work by the staff and the studentathletes have paid huge dividends as the Hokies have pushed their streak to 19 consecutive bowl game appearances.

The Tech football strength program centers around four major lifts. The bench press and squat are lifts for building all-around strength; the push jerk and power clean help players develop explosive power. Gentry's program also includes conditioning and speed development, which the players do in the speed and agility room, Rector Field House (Tech's indoor practice facility) and on the Hokies' track facilities.

Each player has personal goals which he works to achieve. The team is broken down into four groups based on positions relevant to the players' body size. The players work to progress from Maroon, Orange, Hokie, Iron Hokie and Super Iron Hokie status to the Excalibur Award.

The Excalibur Award was created in 2000 in order to recognize the elite performers in a comprehensive battery of physical performance tests. These tests include: the previously mentioned weightlifting exercises, as well as 10and 40-yard sprints, vertical jump, stand and reach flexibility test and the five-ten-five yard shuffle. All players are evaluated in this system during each evaluation period and ranked from superior to poor in each event. Players achieving a mean score of superior across all events earn the Excalibur Award. Among current players, only James Gayle has achieved this recognition.

Assisting Gentry in the weight room this year are four full-time assistant strength and conditioning coaches. Former football players Jarrett Ferguson and Keith Short serve as the director and coordinator, respectively, of strength and conditioning for football. Former Hokie players Brandon Dillard and Ryan Shuman are the graduate assistants for football's strength and conditioning program.

#### DR. MIKE GENTRY ASSOCIATE ATHLETICS DIRECTOR FOR ATHLETIC PERFORMANCE

**Responsibilities:** As associate athletics director for athletic performance, Gentry's duties include overseeing the strength and conditioning training of athletes in all 21 varsity sports at Virginia Tech, and he is directly involved in training the football team. Gentry also supervises the sports nutrition and sport psychology programs.

Joined VT Staff: 1987; 26th season.

**Record at Virginia Tech:** Gentry was inducted into the USA Strength and Conditioning Coaches Hall of Fame in 2010. He was named the second-annual Samson Strength & Conditioning Coach of the Year in the March 2005 issue of *American Football Monthly*.

In May 2003, Gentry was honored by the Collegiate Strength and Conditioning Coaches when he was named a Master Strength and Conditioning Coach. Gentry is currently one of only 36 coaches in the country to have received the CSCC's highest award. In 1995 and 1996, Gentry was recognized by the National Strength and Conditioning Association as a finalist for the National Strength and Conditioning Professional of the Year.

**Prior to Virginia Tech:** Gentry worked as an assistant strength coach at UNC and as the head strength and conditioning coach at East Carolina University prior to coming to Virginia Tech in February 1987.

**Education:** Western Carolina, 1979 (physical education); UNC Chapel Hill, 1981 (master's degree); Virginia Tech, 1999 (doctorate; curriculum and instruction with emphasis in motor behavior).

**Family:** Gentry has a son, Roy Christopher (BO), 22, a member of the Hokie football team from 2008-2011. Gentry is married to the former Wendy Ann Williams.



The football strength staff for 2012: (I-r) Mike Gentry, Brandon Dillard, Ryan Shuman, Jarrett Ferguson, and Keith Short.

#### THE FOOTBALL PROGRAM BOASTS TOP-OF-THE-LINE FACILITIES AND TRAINING PROGRAMS

• The team trains in the 17,000-square foot training center on the first level of the Merryman Athletic Center. The weight room facility features free-weight equipment, a full line of Hammer Strength equipment, 12 platforms and a 6,000-square foot state-of-the-art speed and agility room.

• Tech also uses a 10-by-40-yard sand pit located outdoors and adjacent to the weight room for resistive running drills to improve speed. The Hokies also have the practice fields for use in running drills.

• Players can also train in a brand-new, stateof-the-art weight room located on the second floor of Cassell Coliseum. The new weight room, opened in June of this year, is a two-level, 7,800-square foot facility that cost \$1 million to build. It features 10 weight stations, a new sound systems, televisions, a plyometrics and agility platform, new offices and the latest in weight room flooring. With the two facilities, the Hokies have more than 24,800-square feet of strength and conditioning training space.

VIF	<b>RGINIA TE</b>	CH FOOTE	ALL STR	ENGTH &	CONDITIO	NING REC	ORDS
POSITION	BENCH PRESS	FRONT SQUAT	BACK SQUAT	POWER CLEAN	PUSH JERK	VERTICAL JUMP	40 YD TIME
Tight Ends	D. Carter 420 '99	G. Boone 495 '08	G. Boone 620 '09	J. Kinzer 360 '05	J. Kinzer 366 '05	J. Kinzer 37" '05	K. Willis 4.58 '01
Offensive Tackles	B. Frye 485 '06	V. Painter 500 '12	B. Frye 705 '06	J. Martin 360 ′03	B. DeChristopher 395 '09	W. Flowers 36" '96	V. Painter 4.74 '12
Offensive Guards	J. Redding 500 '99	T. Barfield 515 '12	W. Boatwright 755 '91	N. Marshman 391 '08	W. Montgomery 410 '05	D. Wang 35" '11	A. Lambo 4.75 '99
Centers	J. Grove 500 '03	A. Miller 410 '11	T. Washington 680 '97	J. Grove 376 '00	K. Short 387 '98	J. Grove 35" '99	K. Short 4.81 '98
Quarterbacks	S. Glennon 375 '07	T. Taylor 405 '10	B. Randall 575 '03	L. Thomas 326 '11	B. Randall 331 '03	M. Vick 41" '00	M. Vick 4.25 '00
Fullbacks	W. Briggs 450 '01	K. Younger 500 '10	D. Easlick 640 '03	J. Allen 395 '05	W. Briggs 401 '01	J. Spence 40.0" '02	E. Jones 4.37 '86
Tailbacks	D. Evans 405 '10	D. Wilson 445 '11	C. Humes 590 '05	D. Wilson 351 '11	J. Oglesby 361 '11	K. Jones 41.5" '03	L. Suggs 4.27 '00
Wide Receivers	E. Royal 390 ′06	D.J. Coles 450 '11	E. Wilford 555 '03	J. Boykin 354 '10	E. Wilford 346 '03	M. Davis 44″ '11	E. Royal 4.22 '06
Defensive Tackles	D. Taylor 475 '09	D. Hopkins 505 '11	P. Moronta 700 '88	K. Robertson 405 '07	D. Taylor 410 '09	C. Marshall 37" '12	C. Bradley 4.64 '98
Defensive Ends	A. Chamblee 475 '89	T. Wilson 440 '12	D. Tapp 660 ′04	J. Gayle 366 '11	J. Engelberger 401 '99	J. Gayle 39.5" '12	C. Moore 4.38 '99
Inside Linebackers	J. Houseright 425 '01	P. Sturdivant 450 '08	R. Cockrell 670 '90	M. Muncey 360 '07	B. Rivers 380 '10	V. Robinson 40.5" '02	X. Adibi 4.41 '06
Whip Linebackers	D. McGreevy 420 '07	W. Brown 435 '11	J. Anderson 555 '05	C. Grimm 326 '09	J. Anderson 370 '05	P. Summers 42" '98	A. Tweedy 4.33 '11
Rovers	C. Bird 400 '00	D. Porch 450 '08	C. Bird 575 '00	C. Bird 341 '01	C. Bird 390 '00	P. Prioleau 43.5" '97	P. Prioleau 4.39 '98
Cornerbacks	A. Banks 400 '96	A. Exum 420 '12	R. Whitaker 555 '02	A. Exum 324 '12	L. Austin 341 '00	L. Austin 42.5" '00	D. Hall 4.15 '03
Free Safeties	K. Chancellor 380 '09	K. Chancellor 450 '08	M. Daniels 550 '04	K. Chancellor 346 '09	K. McCadam 316 '00	R. Cooper 41.5" '06	D. Russell 4.23 '90
Specialists	C. Anders 400 '99	J. Eadie 400 '10	N. Schmitt 605 '04	N. Schmitt 360 '05	N. Schmitt 370 '05	J. Eadie 36″ '10	V. Burns 4.35 '01

#### SUPER IRON HOKIES

Horatio Moronta.	Malcolm Blacken		Chris Peduzzi	
Karl Borden         1989,90         Hank Coleman         1992,93           David Hackbirth         1989         John Burke         1992,93           John Burke         1992,93         John Burke         1992,93           Frank Mooney         1989,90         George DelRicco         1992,93,94,95           Scott Rice         1990         Jim Druckenmiller         1992,94,95,96           Al Chamblee         1990         Jim Druckenmiller         1993,94,95,96           Al Chamblee         1990         Waverly Jackson         1994,95,96           Phil Bryant         1991         Keith Gray         1994,95,96           William Boatwright         1991         Ken Oxendine         1996,697           Jon Jeffries         1991         Jim Baron         1995,69,71	Horatio Moronta		Jim Pyne	1992,93
David Hackbirth	Myron Richardson			
Sean Lucas	Karl Borden	1989,90	Hank Coleman	
Frank Mooney         1989,90         George DelRicco         1992,94,95           Scott Rice         1990         Rafael Williams         1992,94,95           Marvin Arrington         1990         Jim Druckenmiller         1993,94,95,96           Al Chamblee         1990         Waverly Jackson         1993,94,95,96           Phil Bryant         1991         Keith Gray         1994,95,96           William Boatwright         1991         Ken Oxendine         1996,97           Jon Jeffries         1991         Jim Baron         1995,96	David Hackbirth		John Burke	
Scott Rice.	Sean Lucas		Joe Swarm	
Marvin Arrington	Frank Mooney	1989,90	George DelRicco	1992,93,94,95
Al Chamblee	Scott Rice		Rafael Williams	1992,94,95
Bryant         1991         Keith Gray.         1994           William Boatwright.         1991         Ken Oxendine         1995,96,97           Jon Jeffries         1991         Jim Baron         1995	Marvin Arrington		Jim Druckenmiller	1993,94,95,96
William Boatwright         1991         Ken Oxendine         1995,96,97           Jon Jeffries         1991         Jim Baron         1995	Al Chamblee		Waverly Jackson	
William Boatwright         1991         Ken Oxendine         1995,96,97           Jon Jeffries         1991         Jim Baron         1995	Phil Bryant		Keith Gray	
			Jim Baron	
Kirk Gray 1995,96,97 Danny Wheel 1995,96,97			Danny Wheel	1995,96,97

HOKIE FOOTBALL ALL-TIME ELITE CLUB						
BENCH PRESS	BACK SQUAT	POWER CLEAN				
J. Grove 500 '03	W. Boatwright 755 '91	K. Robertson 405 '07				
J. Redding 500 '99	N. Marshman 710 '06	J. Allen 395 '05				
B. Frye 485 '06	B. Frye 705 '06	N. Marshman 391 '08				
S. Render 480 '06	P. Moronta 700 '89	D. Taylor 390 '08				
A. Chamblee 475 '89	M. Lehr 700 '00	W. Montgomery 390 '05				
M. Udinski 475 '82	A. Nelson 700 '02	D. Perez 380 '07				
D. Taylor 475 '09	C. Burnett 700 '04	D. Wang 380 '11				
W. Jackson 475 '96	J. Redding 685 '99	J. Grove 376 '00				
N. Acree 465, '11	T. Washington 680 '97	J. Brooks 375 '11				
V. Painter 465 '11	R. Cockrell 670 '88	J. Phillips 370 '11				
PUSH JERK	VERTICAL JUMP	40 YARD DASH				
D. Taylor 410 '09	M. Davis 44″ '11	D. Hall 4.15 ′03				
W. Montgomery 410 '05	P. Prioleau 43.5″ '97	K. Burnell 4.21 '02				
C. Burnett 405 '05	L. Austin 42.5" '00	E. Royal 4.22 '06				
W. Briggs 401 '01	I. Charlton 42" '98	D. Russell 4.23 '03				
J. Engelberger 401 '99	P. Summers 42" '97	M. Vick 4.25 '00				
D. Wang 400, '11	K. Jones 41.5″ ′03	R. Carmichael 4.26 '09				
B. DeChristopher 395 '09	J. Anderson 41.5" '04	L. Austin 4.26 '00				
C. Bird 390 '00	G. Wilds 41.5" '02	L. Suggs 4.27 '00				
J. Martin 390 '05	A. Midget 41.5" '97	T. Drakeford 4.28 '92				
E. Wang 390 '09	R. Cooper 41.5" '08	B. Dillard 4.28 '08				

Bold type indicates records set in 2011/2012 school year testings

Antonio Banks Myron Newsome	
Cornelius White	
Billy Conaty	
Torrian Gray	
Steve Tate	
Brian Edmonds	
Ryan Smith	
Cory Bird	. 1996,97,98,99,00
Gennaro DiNapoli	
Corey Moore	
Shawn Scales	
Al Clark	
Jason Buckland	
John Engelberger	
Brad Baylor	
Todd Washington	
Brian Welch	1997,98,99,01
Wayne Briggs	. 1997,98,99,00,01
Tyron Edmond	
Josh Redding	
Pierson Prioleau	
Carl Bradley	
Daniel Nihipali	
Terrell Parham	1998,99,00,01
Rick Wright	
Jarrett Ferguson	
André Kendrick	
Derrius Monroe	
Matt Lehr	
Browning Wynn	
Shyrone Stith	
Ricky Hall	
Chad Beasley	
Jake Houseright	
J	

Ike Charlton	
Jake Grove	1999.00
Mike Davis	
Larry Austin	
Tee Butler	
Dave Mever	
Michael Vick	
André Davis	
Lee Suggs	
Ernest Wilford	
Josh Spence	2000,01,02
Cols Colas	
Vegas Robinson	
Jason Lallis	
Brandon Manning	
Bryan Randall	
Doug Easlick	
Mikal Baaqee	2002,03,04
Ken Keister	2002
Kevin Jones	
James Anderson	2002,03,04,05
Richard Johnson	2002,03
Brandon Gore	2003.04.05
Will Montgomery	2003.04.05
Jesse Allen	
Chris Clifton	
Justin Hamilton	
Nathaniel Adibi	
Darryl Tapp	
Nic Schmitt	
Cedric Humes	
Mike Imoh	
Jason Meyers	
Travis Conway	
John Kinzer	2003,04,05,06

#### **ELITE LEVEL HOKIES**

James Gayle • defensive end • 2011 Jason Worilds • defensive end • 2007, 2008 Purnell Sturdivant • linebacker • 2007 Kenny Younger • fullback • 2007, 2008 John Kinzer • fullback • 2005 Chris Burnett • defensive tackle • 2004 Brandon Frye • offensive lineman • 2004, 2005, 2006 Jimmy Martin • offensive lineman • 2004 Will Montgomery • offensive lineman • 2004, 2005 Darryl Tapp • defensive end • 2004 James Anderson • linebacker • 2003, 2004, 2005 Cols Colas • defensive end • 2002 Vegas Robinson • linebacker • 2002 Josh Spence • fullback • 2002 Ernest Wilford • wide receiver • 2002, 2003 Larry Austin • defensive back • 2001 Jarrett Ferguson • fullback • 2000, 2001 Matt Lehr • offensive lineman • 2000 Browning Wynn • tight end • 2000

Umar Hasnish	
Nick Leeson	2004,05,06
Jimmy Martin	2004,05
Brandon Frye	2005,06
Duane Brown	
Corey Gordon	
Danny McGrath	
Greg Boone 2005	
Greg Boone 2005	5,06,07,08,09
Devin Perez2	005,06,07,08
Demetrius Taylor 2005	,06,07,08,09
Josh Morgan	2005,06,07
Noland Burchette	2006
Nick Marshman	2006,07,08
Jake Patten	
Scott King	
Dustin Pickle	
Eddie Royal	
Ryan Shuman	
Carltan Waathanfand	2006.07
Carlton Weatherford	2000,07
Kenny Younger 2006	
Kam Chancellor	
Matt Davidson	
Josh Hyman	
Zach Luckett	2007,08
Dylan McGreevy	2007,08
Dorian Porch	
Barguell Rivers	
Purnell Sturdivant	
Blake DeChristopher2	008 00 10 11
Jonas Houseright	2008
Jonas Houseright Josh Oglesby 2007	7 09 00 10 11
Josep Worilds	,00,09,10,11
Jason Worilds	
Mark Muncey	
Tyrod Taylor	2009,10
Kenny Jefferson	
Josh Call	
Jake Johnson	
Joey Phillips2	
Danny Coale	
Marcus Davis	2009,10,11
James Brown	
Tim Richardson	
Jeff Wardach	
Mark Carter	
Davon Morgan	
Kwamaine Battle	
James Gayle	
Eddie Whitley	
Rashad Carmichael	2010
Riley Beiro	2010,11,12
Vinston Painter	
Tyler Barfield	
David Wang	
Wiley Brown	2011
D.J. Coles	
Antone Exum	2011,12
Cris Hill	
Logan Thomas	
Martin Scales	
Nick Acree	2012
Brent Benedict	2012
Laurence Gibson	

Bold type indicates records set in 2011/2012 school year testings

 Chris Burnette
 2004,05,06

 John Candelas
 2004,05

 Jeff King
 2004,05

 Omar Hashish
 2004,05


Laurence Gibson ......2012

# ATHLETIC PERFORMANCE SPORT PSYCHOLOGY

Virginia Tech offers another important service to all of its student-athletes - sport psychology. Dr. Gary Bennett coordinates the sport psychology department, which offers psychological and performance enhancement services for student-athletes. Bennett works to serve the needs of Tech student-athletes. He is also affiliated with the Cook Counseling Center on campus.

The sport psychology department offers an injury group to afford injured athletes the opportunity to meet with a sport psychologist and other injured athletes and talk about the recovery process. On average, Bennett conducts over 50 individual sessions per week and meets weekly with teams as the need arises.

The response to the sport psychology program has been positive. The student-athletes are very receptive to the services offered by the doctors. The sport psychology office reaches out to student-athletes who may not have considered going to the counseling service that is offered to all students at Virginia Tech.



Responsibilities: Bennett meets with student-athletes on an individual basis for personal counseling and to discuss the mental aspects of the game. He also works on team building, communication and performance enhancement. Bennett has taught and supervised pre-doctoral level interns.

Joined VT Athletics Staff: 2000 (full time since 2007); 13th year.

Record at Virginia Tech: Bennett began working at Virginia Tech in 1995 at the Cook Counseling Center. Now, as the sport psychologist, he also serves on the committees for nutrition, performance and substance abuse; and the planning committee for the "Summit for Student-Athlete Success" events. He also works with various teams in the area of performance enhancement.

Education: Centre (Ky.) College, 1981, B.A. English, where he played baseball; University of Kentucky, 1988, master's in rehabilitation counseling; UK, 1995, Ph.D. in counseling psychology.

Of Note: Bennett is licensed as a clinical psychologist and has additional training in sport psychology. He is certified as a sport psychology consultant by the Association of Applied Sport Psychology and is a member of Division 47 (exercise and sport psychology) of the American Psychology Association.

Personal: Bennett lives in Blacksburg and enjoys playing golf and basketball, as well as hiking and skiing, in his spare time.

#### SPORTS NUTRITION

Eating healthy and choosing nutritious diets are important aspects of a Virginia Tech student-athlete's life, and that's why the athletics department implemented the sports nutrition program in July of 2002. Jennie Schafer is the department's director of sports nutrition.

The sports nutrition program offers a wide variety of services that aim to enhance the performance of each student-athlete. Services include individual assessments, team talks, body composition analysis using the Bod Pod, grocery store tours, supplement management and education, disordered eating counseling, travel meal arrangements, and football training table menu planning and management. Schafer works closely with coaches, team physicians, athletic trainers, strength coaches and the sport psychologist to address any performance concerns. She directs the nutrition and performance committee that meets monthly to discuss student-athletes of concern.

The sports nutrition staff manages two facilities, the Nutrition Oasis and Fueling Station, that provide athletes fuel in between workouts, classes and meals. Each facility has chocolate milk, lactose-free recovery beverages, Gatorade, fresh fruit, bagels, and nuts along with nutrition handouts and bulletin boards. Gatorade bars and multivitamins are also available in the sports nutrition office.



**Responsibilities:** Schafer is responsible for all nutrition and performance related concerns for varsity student-athletes including individual counseling, team talks, body composition analysis using the Bod Pod, recovery nutrition plans, grocery store tours, training table menu planning, travel meal arrangements, managing the Nutrition Oasis and Fueling Station, and supplement education. Joined VT Staff: 2011; 2nd year.

At Virginia Tech: Schafer worked as the sports nutrition graduate assistant under former director Amy Freel, before being hired as director. Directs the nutrition and performance committee.

Education: Roanoke College, 2005 (B.A., in sociology) while competing in basketball for four years; Virginia Tech, 2009 (B.S., in human nutrition, foods and exercise: dietetics option); Virginia Tech, 2010 (dietetic internship); Virginia Tech, 2012 (master of arts in education).

Of Note: Schafer is in her second year as director. She is a member of the Collegiate and Professional Sports Dietitians Association (CPSDA).

Family: A native of Centreville, Va., Schafer currently lives in Christiansburg.

# SPORTS MEDICINE PROVIDING THE HOKIES WITH EXPERIENCED, PROFESSIONAL CARE

The Sports Medicine Department at Virginia Tech is constantly evolving to incorporate new ideas utilizing state-of-the-art resources for the betterment of all Hokie student-athletes. Under the leadership of Associate Athletics Director for Sports Medicine Mike Goforth, the department is constantly improving and developing new strategies to provide the most current and comprehensive care.

Their team of certified athletic trainers, orthopaedic surgeons, Board Certified primary care physicians, chiropractors, physical therapists, sport psychologists, nutritionists, massage therapists and orthotists are available on site to manage the health care needs of Tech athletes. The staff continually looks for ways to enhance the services provided for their athletes as evidenced by its participation in local and national projects pertaining to related topics such as concussion management, prevention of antibiotic resistant types of staph infection (MRSA), high ankle sprains and collegiate health care management strategies. Research is considered instrumental to the sports medicine department. The department has participated in several projects with the engineering department and school of education, respectively.

Tech is entering its ninth full year in the 4,300-square-foot Eddie Ferrell Memorial Training Room, which consolidated the training rooms that existed in the Merryman Center and Cassell Coliseum. The facility gives the training staff a centralized area to care for the needs of all Virginia Tech student-athletes. There is topof-the-line equipment and a unique style of architecture, developed by Glenn Reynolds, AIA and Larry Perry as the consulting engineer. In 2010, Reynolds again helped Tech spearhead another 3,000-square-foot expansion of the training room that will be completed by 2013.

The Ferrell Training Room nearly doubled the size of the former Merryman Center facility. Tech now has more than 10,000 square feet dedicated to sports medicine, placing it in the top five percent nationally. The \$10 million Merryman Center includes 2,400 square feet of medical space and a physician's suite. The suite is equipped with a new state-of-the-art X-ray system, a fluoroscopy unit and a minor procedure room. The training room also has offices for the staff, dozens of training tables, two cold tubs, whirlpools, an underwater treadmill, a Biodex System 3 and various other pieces of rehabilitation equipment and treatment modalities.

In addition, a training room has been constructed in Rector Field House to serve the football team when it practices indoors, and the Gordon Family Mobile Sports Medicine Unit is a portable training room that can be transported to various venues.

Athletes have many options to help prevent or protect them from injuries. The sports medicine staff takes great pride in treating athletes yearround. Special attention is paid to offseason activity. The staff will analyze past injury data from each participant and construct a preventative program that is followed over a nine-week period between the end of the season and the beginning of spring practice. This same procedure is followed during the summer.

A vital part of student-athlete medical services is access to the LewisGale Hospital at Montgomery's SWVA Center for Orthopaedics and various specialty services offered through HCA Southwest Virginia and its affiliated hospitals.

"We are privileged to have access to the finest physicians and services that HCA has at its disposal," Goforth said. "It is comforting knowing that our local hospital has the best care available in this region of the country for our studentathletes."

If physical therapy is needed, student-athletes can be seen in the Ferrell Training Room by physical therapists Chris Rogers and Erin Gibson, both of whom play a large role in the overall program developed to return an injured athlete to 100 percent. Team chiropractor, Dr. Greg Tilley, provides Tech athletes with specialized treatment for spine-related conditions and plays a huge role in performance enhancement through various chiropractic techniques.

"As certified athletic trainers, for us to have the resources of folks like Erin Gibson, Chris Rogers, Greg Tilley and Gary Bennett is a tremendous asset," Goforth said. "The knowledge and skills that they bring is invaluable."

Team orthopaedic surgeons Dr. Marc Siegel and Dr. James Farmer bring a wealth of experience and skill to assist when athletes need orthopaedic consultation for certain types of sports-related injuries. Both surgeons bring a unique skill set and have an excellent bedside manner that ensures that athletes and parents alike are comfortable and confident whenever surgery may be indicated.

Over the past 13 years, Tech has developed the reputation for producing top-level certified athletic trainers. Graduates are now employed in positions across the country at various levels of the profession. This year, the staff will consist of three graduate assistant athletic trainers: Jon Clark Teglas, Brian Baldwin and Brett Buckner.



# MIKE GOFORTH

ASSOCIATE ATHLETICS DIRECTOR FOR SPORTS MEDICINE

**Responsibilities:** As associate athletics director for sports medicine, Goforth oversees healthcare needs of all student-athletes and organizes all trainers and doctors while supervising all other services Tech offers.

Joined VT Staff: 1998; 14th year.

Prior to Virginia Tech: Goforth came to Tech from the Hamilton Medical Center/Bradley Wellness Center in Dalton, Ga., where he was the director of wellness and sports medicine. He has an extensive background in sports medicine, working at East Tennessee State University, William Fleming High School, Tusculum College, Greene County Sports Medicine/Industrial Cooperative and Pioneer Sports Medicine/Physical Therapy Clinic. He also has numerous opportunities to consult on program development throughout the country.

**Education:** East Tennessee State University, 1991, physical education; Virginia Tech, 1995, master's in sport management.

**Family:** Goforth and his wife, Tracy, a teacher at Blacksburg Middle School, have two sons – Ethan, 15, and Luke, 11.

VICES

# SPORTS MEDICINE VIRGINIA TECH LEADING THE WAY IN HEAD IMPACT RESEARCH


In 2003, Virginia Tech was the first school to use the HIT System to monitor head impacts experienced by its football players. The HIT System consists of a sensor array that integrates into existing football helmets. This device measures head acceleration for every impact that players experience during each game and practice that they participate in. After each impact is recorded, data is sent to a computer on the sideline for real-time feedback.

While researchers have used the HIT System to better understand the biomechanics of concussion and head impact exposure in football, the athletic training and medical staff have used the system as another tool improve concussion identification in athletes. The 2012 football season will be the 10th year that Virginia Tech has collected head impact data from its players. To date, over 165,000 head impacts have been collected and analyzed. The head acceleration data collected at Virginia Tech using the HIT System has allowed researchers to quantify the head impact exposure that collegiate football players experience. In addition, these data have produced valuable insight to the head accelerations associated with concussion.

Knowing the location, severity, and frequency of head impacts experienced during a season of collegiate football, Virginia Tech researchers developed the STAR, an acronym for the Summation of Tests for the Analysis of Risk, Evaluation System. This system evaluates the ability of football helmets to reduce the probability of concussion, and disseminates the results to the public so that consumers can make informed decisions when purchasing helmets.

The STAR Evaluation System involves of a series of 20 drop tests consisting of different impact locations and energies that represents impacts experienced by collegiate football players. Each drop test is weighted based on how often a player experiences that impact scenario throughout a season of play. For each test, risk of concussion is determined based on the head acceleration produced by each helmet.

An overall predicted incidence of concussion is calculated for each helmet for the given impact exposure to assess helmet performance. This is the first tool to assess helmet performance and make the results available to the public, allowing consumers to make informed decisions when purchasing a new helmet. Led by Dr. Stefan Duma, this work has resulted in a paradigm shift in the way consumers purchase helmets, as well as how helmets are designed. Duma's work and data has been featured nationally on ESPN and NBC, as wekk as in the New York Times and other nationally recognized media outlets.





Keith Doolan, ATC Athletic Trainer



James Farmer, M.D. Team Physician/ Surgeon



Freddy Purnell, ATC Athletic Trainer



Dr. Greg Tilley Team Chiropractor



SPORTS MEDICINE STAFF NOT PICTURED:

Gunnar Brolinson. DO Team Physician



Dr. Mark Rogers, DO Head Team Physician



Marc Siegel, M.D. Team Physician/ Surgeon

	es & Dr. Patrick Curran Optometrists
Dr. Jose Rivero	Cardiologist
Dr. John Robertson	Dentist
Dr. Jay Bass	Dentist
	Team Physician
Dr. Amy Doolan	
Erin Gibson	Physical Therapist
Chris Roaers	Physical Therapist

# 2011 REVIEW

**David Wilson** 

#### TECH IN THE 2011 NCAA RANKINGS

#### TEAM STATISTICS (TOP 30 ONLY)

Time of PossessionAvg Per Game3.VIRGINIA TECH34:07
Scoring DefensePts. Per Game 7. VIRGINIA TECH17.64
SacksSacks Per Game 12. VIRGINIA TECH2.93
Pass Efficiency Defense14.VIRGINIA TECH
Rushing Defense
Interceptions T18. VIRGINIA TECH16
Rushing Offense Yds. Per Game 28. VIRGINIA TECH 186.86
Punt ReturnsYds. Per Return 30. VIRGINIA TECH10.77
50. VINGINIA IECH10.//
Sacks AllowedSacks Per Game 22. VIRGINIA TECH1.21
Sacks Allowed Sacks Per Game 22. VIRGINIA TECH1.21 INDIVIDUAL STATISTICS
Sacks Allowed Sacks Per Game 22. VIRGINIA TECH1.21
Sacks Allowed Sacks Per Game 22. VIRGINIA TECH1.21 INDIVIDUAL STATISTICS (TOP 50 ONLY) Rushing
Sacks Allowed Sacks Per Game 22. VIRGINIA TECH1.21 INDIVIDUAL STATISTICS (TOP 50 ONLY) Rushing
Sacks Allowed Sacks Per Game 22. VIRGINIA TECH1.21 INDIVIDUAL STATISTICS (TOP 50 ONLY) Rushing
Sacks Allowed Sacks Per Game 22. VIRGINIA TECH1.21 INDIVIDUAL STATISTICS (TOP 50 ONLY) RushingYds. Per Game 8. DAVID WILSONYds. Per Game 8. DAVID WILSONYds. Per Game 8. DAVID WILSONYds. Per Return 11. JAYRON HOSLEYYds. Per Game
Sacks Allowed Sacks Per Game 22. VIRGINIA TECH1.21 INDIVIDUAL STATISTICS (TOP 50 ONLY) RushingYds. Per Game 8. DAVID WILSONYds. Per Game 8. DAVID WILSONYds. Per Game 8. DAVID WILSONYds. Per Game 11. JAYRON HOSLEYYds. Per Game 36. LOGAN THOMASYds. Per Game

# 2011 SEASON IN REVIEW SUGAR BOWL BERTH HIGHLIGHTS EIGHTH-STRAIGHT 10-WIN CAMPAIGN

The Virginia Tech football team entered the 2011 season looking to defend its ACC title despite losing several key players from last season. After a loss to Stanford in the 2011 Orange Bowl, the Hokies began the season ranked 13th in the nation. Hokie fans were anxious to see the much-anticipated debut of Logan Thomas, who had big shoes to fill as Tyrod Taylor's successor. The offense was looking to have a big season with the electrifying David Wilson, a veteran offensive line and a talented group of wide receivers. With All-American Jayron Hosley and several returning defensive starters from last season, the defense wanted to maintain their reputation as one of the best in the nation.

In the season opener, the No.13 Hokies hosted Appalachian State on Sept. 3 and were able to score on their first three possessions. Thomas threw for 149 yards in his first career start and Wilson rushed for 162 yards and three touchdowns. The Tech defense added three interceptions and the special teams blocked a punt that was recovered by Kyle Fuller in the end zone as the Hokies cruised past Appalachian State 66-13.

The following week Tech traveled to Greenville, N.C. to face East Carolina. After a slow first half for the Hokies, the Pirates led 7-3 going into halftime but tailback Josh Oglesby rushed for his second touchdown of the day late to give Tech a 17-10 edge over the Pirates, a lead it wouldn't relinquish.

Tech was back in Blacksburg the following week to face Arkansas State on Sept. 17, looking to start the season 3-0 for the first time since 2006. Tech's offense got going as Thomas threw for 292 yards and wide receiver Danny Coale had seven

catches for 128 yards and a score. Hosley had two interceptions as Tech's defense held Arkansas State scoreless for the remainder of the game, knocking off the Red Wolves 26-7.

On Sept. 24, the Hokies arrived in Huntington, W.Va., to face the Marshall Thundering Herd. The Tech defense was the highlight of the game as they held Marshall to just 6 yards rushing and 251 total yards. Defensive ends James Gayle and J.R. Collins combined for four sacks and 5.5 tackles for a loss as the Hokies defeated Marshall 30-10.

100

After the win against Marshall, Tech began to prepare for its ACC showdown against the No. 13 Clemson Tigers on Oct. 1. This was the first matchup between the two teams since 2007. Clemson led the Hokies just 10-3 going into halftime, but the Tigers were able to hold Tech scoreless in the second half and went on to hand Tech a 23-3 defeat.

The Hokies were looking to

bounce back with a win against the Miami Hurricanes the following week. Tech led 21-7 going into halftime, but the Hurricanes' 28 second-half points put Miami up 35-31 with 2:51 remaining in the game. Following the Miami score, the Tech offense marched down the field 77 yards and scored on fourth-and-1 from the Miami 19 when Thomas burst up the middle and into the end zone with 56 seconds remaining. The defense held on late as Tech won 38-35 in dramatic fashion.

The Hokies traveled to Winston-Salem, N.C., the following week to face Wake Forest and got off to a slow start, finding themselves trailing 10-0 after the first quarter. The offense, however, was able to score three touchdowns in the second quarter and after giving up 10 points in the first quarter, the defense held Wake Forest to just one other score for the remainder of the game as the Hokies defeated the Demon Deacons 38-17.

The Hokies welcomed Boston College to Blacksburg on Oct. 22 for Homecoming. After a sluggish first half, the Hokies trailed the Eagles 7-6 at the break. But Tech was able to score on its first three possessions of the second half to pull away for the 30-14 win.

Tech was on the road to face the Duke Blue Devils in Durham, N.C., on Oct. 29. The game was highlighted by two big defensive plays made by the Hokies. Late in the fourth quarter, with Tech up 14-10, the Blue Devils decided to go for it on fourth-and-2 but cornerback Kyle Fuller sacked Duke quarterback Sean Renfree and the Hokies took over on downs. After a three-and-out, Tech was forced to punt, and the Blue Devils had one last chance to win the game. Duke's drive was stopped when senior linebacker Barquell Rivers intercepted Renfree with 55 seconds remaining, sealing the 14-10 win for the Hokies.

The Hokies had a week off to prepare for their matchup against Georgia Tech in Atlanta on Nov. 10. Trailing 26-21 in the third quarter, the Hokies responded when Thomas took it in from 12 yards out and reclaimed the lead 27-26 with 32 seconds remaining in the third quarter. Tech sealed the game when Thomas found tight end Chris Drager for a 14-yard touchdown pass, and then Cody Journell kicked a 23-yard field goal with 3:02 remaining to help to pick up a 37-26 road victory.

Tech was back in Blacksburg a week later for a Thursday night matchup against the North Carolina Tar Heels. After falling behind early, the Hokies went on to score 24 unanswered points to go up 24-10 heading into the fourth quarter. The Tech defense gave up two touchdowns late in the game, but held on to beat the Tar Heels 24-21 as the Hokies picked up their 10th win of the season.

Tech traveled to Charlottesville for the final game of the season with the Coastal Division on the line, but the defense was stout and the Hokies rolled up big numbers in the 38-0 win.

The last two games of the season didn't go as planned as the Hokies fell to Clemson once again, this time in the ACC Championship Game, 38-10. Depsite the loss, Tech was invited to the Allstate Sugar Bowl as an at-large selection in the BCS.

In the Sugar Bowl, Tech got a big game from the defense, but the offense couldn't capitalize in the red zone. Despite four field goals from senior Justin Myer, the Hokies fell to the Michigan Wolverines 23-20 in overtime in New Orleans, ending Tech's season with a record of 11-3 overall, including a 7-1 mark in the ACC.

Offense	SE	LT	LG	C	RG	RT	TE	QB	FB	TB	FL
Appalachian St	Boykin	Lanier	Nosal	Miller	Brooks	DeChristopher	Drager	Thomas	Phillips	Wilson	Coale
E. Carolina	Boykin	Lanier	Nosal	Miller	Brooks	DeChristopher	Drager	Thomas	Phillips	Wilson	Coale
Arkansas St	Boykin	Lanier	Nosal	Miller	Brooks	DeChristopher	Drager	Thomas	Davis (WR)	Wilson	Coale
Marshall	Coles	Lanier	Nosal	Miller	Brooks	DeChristopher	Drager	Thomas	Davis (WR)	Wilson	Coale
Clemson	Boykin	Lanier	Nosal	Miller	Brooks	DeChristopher	Drager	Thomas	Davis (WR)	Wilson	Coale
Miami	Boykin	Lanier	Nosal	Miller	Brooks	DeChristopher	Drager	Thomas	Davis (WR)	Wilson	Coale
Wake Forest	Boykin	Lanier	Nosal	Miller	Brooks	DeChristopher	Drager	Thomas	Phillips	Wilson	Coale
Boston College	Boykin	Lanier	Nosal	Miller	Brooks	DeChristopher	Drager	Thomas	Phillips	Wilson	Coale
Duke	Boykin	Lanier	Nosal	Miller	Brooks	DeChristopher	Drager	Thomas	Phillips	Wilson	Coale
Georgia Tech	Boykin	Lanier	Nosal	Miller	Brooks	DeChristopher	Drager	Thomas	Davis (WR)	Wilson	Coale
N. Carolina	Boykin	Lanier	Nosal	Miller	Brooks	DeChristopher	Drager	Thomas	Martin (TE)	Wilson	Coale
Virginia	Boykin	Lanier	Nosal	Miller	Brooks	DeChristopher	Drager	Thomas	Davis (WR)	Wilson	Coale
Clemson	Boykin	Lanier	Nosal	Miller	Brooks	DeChristopher	Coles (WR)	Thomas	Davis (WR)	Wilson	Coale
Michigan	Boykin	Lanier	Nosal	Miller	Brooks	DeChristopher	Coles (WR)	Thomas	Davis (WR)	Wilson	Coale
Defense	DE	DT	DT	DE	ILB	ILB	WHIP	СВ	ROVER	FS	FC
Appalachian St	Gayle	D Hopkins	A Hopkins	Collins	Taylor	Edwards	Gouveia-Winslow	K Fuller	Whitley	Exum	Hosley
E. Carolina	Gayle	D Hopkins	A Hopkins	Collins	Taylor	Edwards	Gouveia-Winslow	K Fuller	Whitley	Exum	Hosley
Arkansas St	Gayle	D Hopkins	A Hopkins	Collins	Taylor	Edwards	Gouveia-Winslow	K Fuller	Whitley	Exum	Hosley
Marshall	Gayle	D Hopkins	A Hopkins	Collins	Taylor	Edwards	Gouveia-Winslow	K Fuller	Whitley	Exum	Hosley
Clemson	Gayle	D Hopkins	A Hopkins	Collins	Taylor	Edwards	K Fuller (NB)	Hill	Whitley	Exum	Hosley
Miami	Gayle	D Hopkins	Marshall	Collins	Taylor	Edwards	Gouveia-Winslow	K Fuller	Whitley	Exum	Hosley
Wake Forest	T Wilson	D Hopkins	Maddy	Collins	Taylor	Edwards	K Fuller (NB)	Hill	Whitley	Exum	Hosley
Boston College	Gayle	D Hopkins	Maddy	Collins	Taylor	Edwards	Tweedy	K Fuller	Whitley	Exum	Hosley
Duke	Gayle	D Hopkins	Maddy	Collins	Rivers	Edwards	K Fuller (NB)	Hill	Whitley	Exum	Hosley
Georgia Tech	Gayle	D Hopkins	Collins	T Wilson	Tyler	Edwards	K Fuller (NB)	Hill	Whitley	Exum	Hosley
N. Carolina	Gayle	D Hopkins	Maddy	Collins	Rivers	Edwards	Bonner (NB)	Hosley	Exum	Whitley	K Fuller
Virginia	Gayle	D Hopkins	Maddy	Collins	Tyler	Edwards	K Fuller (NB)	Bonner	Exum	Whitley	Hosley
Clemson	Gayle	D Hopkins	Maddy	Collins	Tyler	Edwards	K Fuller (NB)	Hill	Exum	Whitley	Hosley
Michigan	Gayle	D Hopkins	Maddy	Collins	Tyler	Edwards	K Fuller (NB)	Bonner	Whitley	Exum	Hosley

#### 2011 STARTERS GAME BY GAME



Lane Stadium/Worsham Field • Blacksburg, Va. Sept. 3, 2011 • Attendance: 66,233

GAME 1: HOKIES ROLL TO OPEN BEAMER'S 25TH SEASON

#### **APPALACHIAN STATE** 13 NO. 13 **VIRGINIA TECH** 66

Арра	lachian State	0	0	6	7	—	13
Virgi	nia Tech	17	21	21	7	—	66
VT	(14:13 re 1st)	- Wilsor	ı 20 rı	ın (Joi	ırnell	kick)	
VT	(8:59 re 1st)	- FG Jou		•			
VT	(6:17 re 1st)	- Oglest	y 4 ru	ın (Jou	ırnell	kick)	
VT	(13:38 re 2nd)	) - Wilsor	ັ 19 ru	ın (Jou	ırnell	. kick)	
VT	(2:23 re 2nd)	- Wilsor	i 3 rur	ı (Jour	nell	kick)	
VT	(0:22 re 2nd)	- Dunn	7 pass	from	Thom	ias (Jo	ournell kick)
VT	(13:20 re 3rd)	- Boykir	1 4 pa	ss fron	1 Tho	mas (	Journell kick)
VT	(12:30 re 3rd)	- Fuller	0 bloc	cked pi	int re	eturn (	(Journell kick)
ASU	(3:29 re 3rd)	- Quick	46 pa	ss from	ı Jacl	kson (	team kick failed)
VT	(0:20 re 3rd)	- Davis	22 pa:	ss from	ı Leal	l (Joui	rnell kick)
ASU	(13:27 re 4th)	- Jackso	n 15	run (M	artin	kick)	
VT	(8:11 re 4th)	- Davis	63 pa:	ss from	I Leal	l (Joui	mell kick)
Tean	1 Stats	ASU	VT	Inc	livid	ual To	tals

Team Stats	A30	V I
First downs	11	21
Rushes-yds.	36-117	45-256
Passing yds.	176	262
Return yds.	0	190
Passes	9-26-3	15-28-0
Punts-avg.	8-45.0	5-32.4
Fumbles-lost	1-1	0-0
Penalties-yds.	1-5	4-31
Time of poss.	25:54	34:06
Sacks by	1-3	1-6

Rushing — ASU, Jackson 6-46, Presley 13-43, Miller 2-15, Baker Boney 5-9, Cadet 7-6, Wilson 2-0, McLean 1-(-2); VT, Wilson 16-162, Oglesby 10-46, Dyer 6-30, Thomas 3-16, Leal 1-5, Gregory 5-3, Team 4-(-6). Passing — ASU, Presley 7-18-2-89, Jackson 2-8-1-87; VT, Thomas 9-19-0-149, Leal 6-9-0-113. Receiving — ASU, Quick 3-110,

Peacock 2-24, Cadet 2-4, Washington 1-41, Baker Boney 1-(-3); VT, Coles 4-29, Davis 3-140, Roberts 3-45, Coale 2-25, Boykin 2-16, Dunn 1-7.

Dowdy-Ficklen Stadium • Greenville, N.C. Sept. 10, 2011 • Attendance: 49,404



Sacks by

5-25

0-0

GAME 2: HOKIES GRIND OUT ROAD WIN OVER EAST CAROLINA

		17 10
0 3	77—	17
70	30—	10
FG Journell Oglesby 1 r FG Barbour	39 un (Journell kick 48	<)
/T ECU	Individual	Totals
20 11	Rushing	— VT, Wilson 25-137,
41 16-(-15)	Thomas 12-	67, Oglesby 9-43, Davis
91 127	1-(-2), Tear	n 3-(-4); ECU, Dobson 4-11,
-6 -13	Bullock 5-1	0, Davis 7-(-36).
-1 20-38-1	Passing	— VT, Thomas 8-20-1-91;
.8 6-45.5	ECU, Davis	20-38-1-127.
-1 1-0	Receivin	<b>Ig —</b> VT, Boykin 4-48,
92 0-0	Coale 2-25,	Davis 1-14, Wilson 1-4;
22 22:38	ECU, Bowm	an 3-34, Hardy 3-31, Lewis
43 0-0	3-17, Bullo	ck 3-10, Bodenheimer 2-20,
		en 5 10, 20 dennen 2 20,
	EAST C/           0         3           7         0           Dobson 2 rr         FG           FG Journell         0glesby 1 r           Oglesby 10         FG           /T         ECU           20         11           161         16-(-15)           01         127           -6         -13           -1         20-38-1           .8         6-45.5           -1         1-0           02         0-0           22         22:38	7         0         3         0           Dobson 2 run (Barbour kick FG Journell 39         0glesby 1 run (Journell kick FG Barbour 48           Oglesby 10 run (Journell kick FG Barbour 48         0 glesby 10 run (Journell kick FG Barbour 48           Oglesby 10 run (Journell kick FG Barbour 48         1 Guernell kick FG Barbour 48           Oglesby 10 run (Journell kick FG 10         Individual Rushing FG 11           20         11         Rushing Rushing FG -13           11         16-(-15)         Thomas 12- FG -13           21         127         1-(-2), Tear FG -13           -6         -13         Bullock 5-1 FG -13           -1         20-38-1         Passing Receivin FG -13           -3         6-45.5         ECU, Davis FG -13           -1         1-0         Receivin FG -25, FG -22           -2         0-0         Coale 2-25, FG -22

Webster 1-1.

	Sept. 1	7, 2011 •	am Field • Blacksburg, Va. • Attendance: 66,233 3-0 WITH WIN OVER RED WOLVES
NO.		RKANS/ IRGINIA	AS STATE 7 A TECH 26
Arkansas State Virginia Tech		7 0 16 7	$\begin{array}{rrrrrrrrrrrrrrrrrrrrrrrrrrrrrrrrrrrr$
AS (11:59 re VT (7:25 re VT (5:30 re VT (0:52 re VT (4:12 re VT (9:49 re	1st) - Te 1st) - Co 1st) - Co 2nd) - W	am safety oles 49 pas oale 4 pass	ss from Thomas (Journell kick) 5 from Thomas (Journell kick) 1 (Journell kick)
Team Stats	AS	VT	Individual Totals
First downs	15	22	<b>Rushing —</b> AS, Aplin 13-29, Jackson
Rushing yds.	31-64	40-135	10-20, Lawson 7-12, Robertson 1-3; VT,
Passing yds.	205	292	Wilson 20-85, Thomas 9-31, Oglesby
Return yds.	38	61	5-10, Coale 1-9, Phillips 3-2, Team 2-(-
Passes	10 00 1	21-33-2	2).
Punts-avg. Fumbles-lost	6-37.8 0-0	3-33.0 2-0	<b>Passing</b> — AS, Aplin 16-36-2-205; VT, Thomas 21-33-2-292.
Penalties-yds.	6-40		Receiving — AS, Frampton 6-59,
Time of poss.		36:45	Jarboe 4-38, Stockemer 3-77. Jackson
Sacks by	2-6	3-22	2-22, Lucas 1-9; VT, Coale 7-128, Boykin 4-29, Davis 4-27, Coles 2-61, Wilson 2-7, George 1-37, Dunn 1-3.



Joan C. Edwards Stadium • Huntington, W.Va. Sept. 24, 2011 • Attendance: 34,424

GAME 4: DEFENSE STRONG ONCE AGAIN IN ROAD VICTORY

NO.		IRGINI IARSHA		H		30 10		
Virginia Tech Marshall		13 10 0 10	-	/ )	30 10			
<ul> <li>VT (7:00 re 1st) - Thomas 5 run (Journell kick)</li> <li>VT (2:21 re 1st) - Wilson 3 run (kick blocked)</li> <li>MU (14:48 re 2nd) - FG Warner 45</li> <li>VT (10:31 re 2nd) - Oglesby 4 run (Journell kick)</li> <li>VT (1:10 re 2nd) - FG Journell 41</li> <li>MU (0:32 re 2nd) - Dobson 29 pass from Cato (Warner kick)</li> <li>VT (13:52 re 4th) - Oglesby 5 run (Journell kick)</li> </ul>								
Team Stats	VT	MU	Indi	vidual 1	Totals			
First downs	21	12	R	ushing	— VΤ, N	Wilson 26-132,		
Rushing yds.	41-215	24-6	Ogle	sby 12-	75, Tho	mas 3-8; MU,		
Passing yds. 229 245 Martinez 7-10, Van 9-8, Cato 8-(-12								
Return yds.	69	-7		-		homas 22-33-1-229;		
Passes	22-33-1	17-33-1	MU,	Cato 17	-33-1-2	245.		
Punts-avg.	4-34.5	8-35.0				, Coles 8-66, Coale		
Fumbles-lost	2-1					, Martin 1-15, Drager		
Penalties-yds.	5-41				<b>J</b>	C. Fuller 1-7, Davis		
Time of poss.	35:58	24:02	1-4;	MU, Do	bson 5-	-103, Wilson 3-72,		

101

Martinez 3-16, Kelson 2-26, Hoskins

2-14, Van 2-14.



GAME !		Attendance: 66,2 TOO MUCH F	1. Sec. 1. Sec	GAN	1e 7: Afte		<ul> <li>Attendance: 3</li> <li>Γ, TECH ROLLS</li> </ul>	5,026 S PAST WAKE FORES
NO. 13 NO. 11	CLEMSON VIRGINIA		23 3		NO. 19	VIRGINIA WAKE FO		38 17
lemson irginia Tech	3 7 0 3	7 6 — 23 0 0 — 3			ia Tech Forest	0 21 10 0		38 17
U (1:49 re 2nd) U (10:42 re 3rd) U (6:12 re 4th) <b>Team Stats</b> iirst Downs	- Allen 32 pass	i n (Catanzaro kick) from Boyd (Catanz (team kick failed) <b>Individual Totals</b> <b>Rushing —</b> CU Ellington 16-40, F		WF VT VT VT WF 3-4; VT	(6:47 re 1st) (8:43 re 2nd) (4:43 re 2nd) (0:04 re 2nd) (12:36 re 3rd) (2:04 re 3rd) (10:49 re 4th	- Thomas 1 run	ss from Price (Ne (Journell kick) ss from Thomas ( Journell kick) (Journell kick) rom Price (Newmas from Thomas (J	Journell kick) an kick)
eturn yds. asses 13- unts-avg. 8- umbles-lost enalties-yds. ime of poss. 2	3 53 32-1 15-27-1 41.4 8-29.4 0-0 3-1 5-61 6-60 5:09 34:51 4-31 1-9	1-2, Oglesby 6-1, <b>Passing</b> — CU, Thomas 15-21-1-1 <b>Receiving</b> — C 3-56, Watkins 3-3 Hopkins 1-15; VT,	Team 1-(-1). Boyd 13-31-1-204; 25. CU, Allen 4-75, Brow	VT, First I Rushe Passir Return 44, Passe D. Punts Fumbl Penalt	owns s-yds. 40 g yds. yds. avg. 7 es-lost cies-yds. of poss. 2	VT         WF           19         17           0-193         31-59           280         261           25         1           -32-0         20-36-1           -42.1         7-43.0           0-0         0.0           4-28         2-15           32:30         27:30           4-35         1-14	Thomas 11-30, Pendergrass 21 1-5, Price 7-(- <b>Passing</b> — WF, Price 19-3 7, Givens 0-1-0 <b>Receiving</b> – 4-30, Davis 2- 1-13, Wilson 1 Campanaro 5-3	VT Wilson 17-136, Oglesby 12-27; WF, -80, Statchitas 2-7, Kno 33). VT, Thomas 17-32-0-280 3-1-254, Statchitas 1-2-
	0ct. 8, 2011 •	am Field • Blacks Attendance: 66,2 AS HOKIES PUI					• Attendance: 6	
NO. 21	MIAMI VIRGINIA		35 38		NO. 16	BOSTON VIRGINIA	COLLEGE	14 30
1iami 'irginia Tech	0 7 7 14	7 21 — 35 3 14 — 38			n College ia Tech	7 0 3 3	0 7 — 14 10 —	14 30
/T         (14:53 re 2nd)           JM         (3:29 re 2nd)           /T         (0:04 re 2nd)           JM         (10:29 re 3rd)           /T         (2:55 re 3rd)           JM         (12:15 re 4th)           JM         (12:05 re 4th)           JM         (8:25 re re 4th)           JM         (2:51 re 4th)	<ul> <li>Hurns 15 pass</li> <li>Wilson 3 pass</li> <li>Benjamin 77 p</li> <li>FG Journell 28</li> <li>Streeter 4 pas</li> <li>Boykin 60 pas</li> </ul>	from Thomas (Jou from Harris (Wiecl from Thomas (Jou bass from Harris (W 3 s from Harris (Wiec s from Thomas (Jo from Dorsett (Wie (Wieclaw kick)	.aw kick) rnell kick) /ieclaw kick) claw kick) urnell kick)	VT VT VT VT BC VT <b>Team</b>	(6:32 re 1st) (0:00 re 2nd) (12:14 re 3rd) (4:22 re 3rd) (13:42 re 4th) (9:08 re 4th) (3:43 re 4th) <b>Stats</b>	) - Wilson 42 rur - Davis 20 pass ) - Thomas 1 run - Pantale 7 pas - FG Journell 2 BC VT	6 6 1 (Journell kick) 5 from Thomas (J 1 (Journell kick) 15 from Rettig (Fr 4 <b>Individual Tot</b>	eese kick) als
Passing yds. Return yds. Passes 14-1	UM VT 21 26 -236 38-172 283 310 7 17 22-0 23-25-0 41.5 2-42.0 0-0 2-1	James 10-65, Be Hagens 1-0, Wh 23-128, Thomas Gregory 1-3, Lar <b>Passing —</b> UM	<b>ls</b> JM, Miller 18-166, enjamin 1-6, Harris ipple 1-(-2); VT, Wil 11-38, Oglesby 2-4 nier 0-2, Davis 1-(-3 4, Harris 13-21-0-267 ; VT, Thomas 23-25-1-	r-1, Return con Passes Punts . Fumbl Penalt	s-yds. g yds. n yds. s 13 -avg. 7 es-lost cies-yds. of poss. 2	15         24           29-91         40-214           181         268           0         3           -30-1         22-36-0           -40.3         5-31.0           1-1         0-0           1-15         3-13           26:27         33:33           0-0         4-13	5-8, Rettig 6-( Thomas 16-60, 2-3, Team 1-(- <b>Passing</b> — VT, Thomas 22- <b>Receiving</b> – Finch 3-53, Pa Anderson 1-9,	BC, Rettig 13-30-1-181;

102

Oglesby 1-1.



#### Oct. 29, 2011 • Attendance: 27,392 GAME 9: STRONG DEFENSE LEADS TECH TO HARD-FOUGHT WIN

Wallace Wade Stadium • Durham, N.C.

NO.		RGINIA JKE	TECH			14 10		
Virginia Tech		7 7	0 0	_	14			
Duke		0 7	3 0	—	10			
DU (14:22 re VT (10:20 re	DU (14:22 re 2nd) - Scott 3 run (Snyderwine kick) VT (10:20 re 2nd) - Oglesby 1 run (Weiss kick)							
Team Stats	VT	DU	Indivi	dual 1	Fotals			
First Downs	21	16	Rus	hing	- VT, W	ilson 23-148,		
Rushes-yds.	42-243	28-100	Oglesby 6-44, Thomas 10-27, Coale					
Passing yds.	190	226	1-26, Team 2-(-2); DU, Scott 10-72					
Return yds.	19	100						
Passes	17-28-2	19-40-3	• • • • • • • • • • • • • • • • • • • •					
Punts-avg.	6-37.0	3-42.0	Pas	sing -	· VT, Th	omas 17-28-2-190;		
Fumbles-lost	2-0	1-1	DU, Renfree 17-35-3-204, Boone					

Penalties-yds.

Time of poss.

Sacks by

5-36

1-2

Sack by

9-94

32:30

1-10

3-15

27:30

1-7

-5-0-22. Receiving - VT, Boykin 6-63, Drager 4-39, Coale 2-62, Davis 2-16, Coles 1-5, Wilson 1-3, Martin 1-2; DU, Vernon 4-88, Scott 4-29, Haflet 4-25, Varner 3-46, Braxton 3-35, Parker 1-3.



#### Nov. 10, 2011 • Attendance: 50,140 GAME 10: THOMAS, DEFENSE LEAD HOKIES TO HUGE ROAD WIN

NO. 10 NO. 21		RGINIA ORGIA	-		37 26			
Virginia Tech		0 21 6 10 — 37						
Georgia Tech		7 6 13 0 — 26						
GT (4:54 re 1st)	- Washington 2 run (Moore kick)							
VT (8:38 re 2nd)	- Tho	omas 1 run	ı (Journel	kick)				
VT (4:21 re 2nd)	- Boy	ykin 9 pas	s from The	omas (	Journell kick)			
GT (1:00 re 2nd)	- FG	Moore 41						
VT (0:44 re 2nd)			s from Tho	omas (C	Journell kick)			
GT (0:00 re 2nd)		Moore 36						
GT (11:17 re 3rd)		shington 1						
GT (4:29 re 3rd)		- Washington 1 run (Moore kick)						
VT (0:32 re 3rd)		omas 12 ru						
VT (9:49 re 4th)		J 1		omas	(Journell kick)			
VT (3:02 re 4th)	- FG	Journell 2	3					
Team Stats	VT	GT	Individ	ual Tot	tals			
First Downs	20	16	Rush	ing —	VT, Wilson 23-175, Thomas			
Rushes-yds. 52	-267	49-243	18-70, (	glesby	y 9-24, Team 2-(-2); GT,			
Passing yds.	209	97	Peeples	3-84,	Washington 24-77, Sims			
Return yds.	0	0	8-32, Ly	ons 7-	26, Smith 4-17, Jones 3-7.			
Passes 7-	13-0	5-11-0	Passi	ng —	VT, Thomas 7-13-0-209; GT,			
Punts-avg. 2-	-34.5	3-37.3	Washing	ton 5-	10-0-97, Team 0-1-0-0.			
Fumbles-lost	3-1	3-0	Rece	iving -	— VT, Coale 2-97, Coles			
Penalties-yds.	6-56	3-35	2-56, B	oykin 2	2-42, Drager 1-14; GT,			
Time of poss. 3	4:13 25:47 Melton 2-55, Hill 2-43, Peeples 1-(-1).							

Lane Stadium/Worsham Field • Blacksburg, Va. Nov. 17, 2011 • Attendance: 66,233 GAME 11: TECH PICKS UP WIN NO. 10 THE HARD WAY								
NO. 9	NOR VIRG		-	-	NA		21 24	
North Carolina Virginia Tech		0 10	0 14		_			

(13:42 re 1st) - Bernard 4 run (Moore kick) NC VT (9:18 re 2nd) - Drager 11 pass from Thomas (Journell kick) VT - FG Journell 22 (4:58 re 2nd) VT (9:02 re 3rd) - Thomas 23 run (Journell kick) VT

- Coles 4 pass from Thomas (Journell kick) (0:25 re 3rd) - Highsmith 5 pass from Renner (Moore kick) NC

(7:06 re 4th) NC (2:32 re 4th) - Houston 1 run (Moore kick)

	,		· · · · · · · · · · · · · · · · · · ·
Team Stats	NC	VT	Individual Totals
First downs	18	23	Rushing — NC, Bernard 10-45,
Rushes-yds.	34-134	40-145	Houston 9-42, Blue 9-32, Highsmith
Passing yds.	. 224	187	1-7, Jones 1-7, Thorpe 2-6, Renner
Return yds.	9	-1	2-(-5); VT, Wilson 21-82, Thomas 13-32,
Passes	14-27-0	19-33-0	Oglesby 5-31, Team 1-0.
Punts-avg.	4-27.5	3-30.0	Passing — NC, Renner 14-26-0-224,
Fumbles-los	t 1-1	4-1	Blue 0-1-0-0; VT, Thomas 19-32-0-195,
Penalties-yo	ls. 6-59	2-25	Team 0-1-0-0.
Time of pos	s. 27:16	32:44	Receiving — NC, Jones 6-105,
Sacks by	2-17	1-7	Highsmith 5-90, Ebron 1-18, Hurst 1-10,
			Byrd 1-1; VT, Boykin 10-106, Coale

5, Coale 4-37, Coles 2-23, Drager 1-11, Davis 1-10, Wilson 1-8.



#### GAME 12: HOKIES CLINCH COASTAL CROWN

NO. NO.		'IRGINI/ 'IRGINI/				38 0		
Virginia Tech		77	7 17	_	38			
Virginia		0 0	0 0	—	0			
<ul> <li>VT (8:46 re 1st) - Thomas 14 run (Journell kick)</li> <li>VT (11:36 re 2nd) - Boykin 20 pass from Thomas (Journell kick)</li> <li>VT (10:45 re 3rd) - Wilson 27 run (Journell kick)</li> <li>VT (13:54 re 4th) - Wilson 38 run (Journell kick)</li> <li>VT (11:28 re 4th) - Davis 7 pass from Thomas (Journell kick)</li> <li>VT (6:45 re 4th) - FG Journell 40</li> </ul>								
Team Stats	VT	VA	Individ	ual To	tals			
First downs	21	14	Rush	ing –	- VT, Wi	ilson 24-153,		
Rushes-yds.	45-183	26-30	Thomas 7-27, Oglesby 6-6, Gregory					
Passing yds.	227	211	5-1, Coale 1-(-2), Team 2-(-2); VA,					
Return yds.	55	9	Parks 7-17, Jones 6-13, Jennings 1-1					
Passes	16-25-0	16-30-2	Richardson 3-5, Millien 1-4, Shepherd					
Punts-avg.	4-47.5	6-39.2	1-2, Watford 1-1, Rocco 6-(-24).					
Fumbles-lost	1-0	3-2	Passing — VT, Thomas 13-21-0-18					
Penalties-yds.	5-60	6-54	Leal 3-4	4-40-0	; VA, Ro	occo 16-27-2-211,		
Time of poss.	34:57	25:03	Watford	0-3-0	-0.			
Sacks by	4-31	1-3	Rece	iving	— VT, I	Davis 5-119, Boyk		
					. 5	rn 1-15, Drager		
						lson 1-5, Coles 1-		
	VA, Burd 7-100, Smith 2-42, Mill							
			2-33, K	eys 1-	24, Mat	his 1-6, Freedman		

1-4, Parks 1-2, Terrell 1-0.

A statistics



 Bank of America Stadium • Charlotte, N.C. Dec. 3, 2011 • Attendance: 73,675

 GAME 13: TECH FALLS IN ACC CHAMPIONSHIP GAME

 NO. 5
 VIRGINIA TECH
 10

 NO. 21
 CLEMSON
 38

to break a 10-10 tie and seize the Atlantic Coast Conference Football Championship with a lopsided 38-10 win over No. 5 Virginia Tech at soldout Bank of America Stadium.

Tech lost a fumble on its first offensive play and never seemed to get in sync during its quest for a fifth ACC title. The Hokies turned the ball over three times and committed nine penalties, while amassing just 330 total yards. The Tech ground game that had averaged 199.8 yards per game on the season was limited to just 56 yards.

The Tigers scored on four consecutive second-half possessions. Clemson quarterback Tajh Boyd accounted for two touchdowns passing and a TD on the ground, leading his team to 262 yards of offense in the half and 457 yards for the night.

Logan Thomas accounted for Tech's only touchdown with a 45-yard pass to D.J. Coles, who had career bests of seven catches and 116 yards receiving during the game. Thomas competed 22 of 44 passes for 274 yards.

#### GAME NOTES

• Jarrett Boykin caught three passes in the game to set a school season record for pass receptions with 57. Boykin surpassed the old mark of 55 catches set by Ernest Wilford in 2005.

• Clemson, which defeated the Hokies 23-3 in Blacksburg during regular-season play, became the first team ever to defeat Virginia Tech twice in the same football season.

• Kicker Cody Journell booted a career-best 42-yard field goal in the game. His previous best was a 41-yarder against Marshall.

• Clemson became the first Tech opponent all season to finish a game with more time of possession than the Hokies. The Tigers controlled the ball for 30:10, while the Hokies had it for 29:50.

Virginia Tech		7 3	0 0	—	10			
Clemson		7 3	21 7	_	38			
U (11:17 re 1st) - Allen 24 pass from Boyd (Catanzaro kick)								
VT (0:04 re 1	lst) - Co	les 45 pass	s from Thomas (Journell kick)					
CU (7:54 re 2	2nd) - FG	i Catanzaro	o 20					
``	2nd) - FG	i Journell 4	2					
					anzaro kick)			
CU (8:02 re 3	,			<b>.</b> .	Catanzaro kick)			
CU (6:21 re 3		lington 29			kick)			
CU (13:04 re	4th) - Bo	oyd 1 run ((	Catanzaro	kick)				
Team Stats	VT	CU	Individ	lual T	otals			
First downs	19	25	Rus	hing -	- VT, Wilson 11-32, Oglesby			
Rushes-yds.	29-56	45-217	6-22, T	homa	s 12-2; CU, Ellington 20-			
Passing yds.	274	240	125, Watkins 5-55, Boyd 11-28, Howar					
Return yds.	0	108	3-11, Stoudt1-1, McDowell 3-0,					
Passes	22-44-2	20-30-0	Team 2	-(-3).				
Punts-avg.	6-44.2	5-41.6	Pass	ing –	- VT, Thomas 22-44-2-274;			
Fumbles-lost	2-1	1-0	CU, Boyd 20-29-0-240, Hopkins 0-1-0					
Penalties-yds.	9-91	5-35	Reco	eiving	– VT, Coles 7-116, Davis			
Time of poss.	29:50	30:10	4-50, E	Boykin	3-58, Wilson 3-14, Drager			
Sacks by	1-6	2-22	2-23, 0	ioale 2	2-11, Oglesby 1-2; CU,			
			Hopkin	s 7-92	2, Watkins 5-80, Allen 2-32,			
			Ellingto	on 2-(	-5), Peake 1-17, Ja. Brown			

1-17, Ford 1-5, Bryant 1-2.



NEW ORLEANS – Michigan kicker Brendan Gibbons booted a game-winning 37-yard field goal in overtime, as the Wolverines knocked off Virginia Tech 23-20 in a wild Sugar Bowl game played at the Superdome.

"I'm proud of our football team," Tech head coach Frank Beamer said. "We battled back and showed great heart ... Our guys hung in there great. A couple of close calls were probably the difference in the ball game, so I'm proud of our football team and the way they hung in there and battled when things didn't look great."

The biggest call of the night went against the Hokies. Tech lost the coin flip in overtime, and Michigan decided to play defense first. On third-and-5 from the Michigan 20, Tech quarterback Logan Thomas appeared to have thrown a touchdown pass to receiver Danny Coale in the corner of the end zone. Officials originally ruled the play a touchdown, but reviewed it, and then reversed the call, saying Coale didn't maintain control of the ball.

The reversal forced Tech to attempt a field goal, and Justin Myer, subbing for starting kicker Cody Journell, pushed a 37-yard attempt wide right. That meant Michigan only needed a field goal to win.

The Wolverines (11-2) ran the ball three straight times to set up Gibbons' attempt. He nailed it, giving Michigan the victory.

For the Hokies, it marked a bitter end to a game in which they dominated statistically. They finished 377 yards of offense and held the Wolverines to just 184. More impressively, Tech's defense – outstanding all night – kept elusive Michigan quarterback Denard Robinson under wraps. Robinson rushed for just 13 yards and completed only 9 of 21 attempts, though he did throw two touchdown passes compared to one interception.

Still, the Hokies showed resiliency, coming back to tie the game twice. Trailing 17-6, Tech got a field goal from Myer with 4:48 left in the third and a 1-yard touchdown from Thomas with 10:22 left in the game. Thomas' pass to Marcus Davis gave the Hokies the needed two points to tie the game at 17.

Virginia Tech Michigan		3 3 0 10	3 11 7 3	0 3	_	20 23
VT (7:04 re VT (14:10 n M (0:49 re M (0:00 re M (9:43 re VT (4:48 re VT (10:22 n M (4:00 re VT (0:02 re M (0T)	re 2nd) - FC 2nd) - Ha 2nd) - FC 3rd) - FC 3rd) - FC re 4th) - Th 4th) - FC 4th) - FC	Gibbons emingway GMyer 36	24 18 pass fr un (Davis p 39	om Rol		(Gibbons kick) (Gibbons kick)
Team Stats First downs Rushes-yds. Passing yds. Return yds. Passes Punts-avg. Fumbles-lost Penalties-yds. Time of poss. Sacks by		5-36.2 2-0 4-26	16-53, Toussa 1-7, 0 <b>Pas</b> M, Rob <b>Rec</b> 4-30, 1 1-11, 1 1-2; M Toussa	hing – Oglesl int 13- doms 1 sing – inson eiving Coles 2 Martin , Hemi int 1-1	- VT, ' by 7-3 -30, Ru -5, Sn - VT, T 9-21-2 - VT -31, C 1-5, V ngway 4, Gra	Wilson 24-82, Thomas 5, Coale 1-(-7); M, obinson 13-13, Gallon nith 1-2). 'homas 19-28-1-214; 1-117, Dileo 1-1-0-11. ', Coale 8-117, Boykin brager 1-15, Davis Vilson 1-3, Phillips y 2-63, Koger 2-9, Idy, 1-11, Glanda 10, Smith 1-7, Gallon

## 2011 SUPERLATIVES

#### INDIVIDUAL GAME HIGHS

Rushes	26	David Wilson at Marshall (Sep 24, 2011)
Yards Rushing	175	David Wilson at Georgia Tech (Nov 10, 2011)
TD Rushes	3	David Wilson vs Appalachian State (Sep 03, 2011)
Long Rush	57	David Wilson at Wake Forest (Oct 15, 2011)
Pass attempts	44	Logan Thomas vs Clemson (Dec 03, 2011)
Pass completions	23	Logan Thomas vs Miami (Oct 08, 2011)
Yards Passing	310	Logan Thomas vs Miami (Oct 08, 2011)
TD Passes	3	Logan Thomas vs Miami (Oct 08, 2011)
		Logan Thomas at Georgia Tech (Nov 10, 2011)
Long Pass	63	Mark Leal vs Appalachian State (Sep 03, 2011)
5		Logan Thomas at Georgia Tech (Nov 10, 2011)
Receptions	10	Jarrett Boykin vs North Carolina (Nov 17, 2011)
Yards Receiving	149	Jarrett Boykin at Wake Forest (Oct 15, 2011)
TD Receptions	2	Marcus Davis vs Appalachian State (Sep 03, 2011)
Long Reception	63	Marcus Davis vs Appalachian State (Sep 03, 2011)
5		Danny Coale at Georgia Tech (Nov 10, 2011)
Field Goals	4	Justin Myer vs Michigan (Jan. 3, 2012)
Long Field Goal	43	Justin Myer vs Michigan (Jan. 3, 2012)
Punts	8	Scott Demler vs Clemson (Oct 01, 2011)
Punting Avg	47.5	Danny Coale at Virginia (Nov 26, 2011)
Long Punt	75	Michael Branthover at Duke (Oct 29, 2011)
Punts inside 20	3	Michael Branthover at Wake Forest (Oct 15, 2011)
		Danny Coale vs Clemson (Dec 03, 2011)
Long Punt Return	55	Jayron Hosley vs Appalachian State (Sep 03, 2011)
Long Kickoff Return	35	Dyrell Roberts vs Appalachian State (Sep 03, 2011)
Tackles	12	Eddie Whitley vs Clemson (Oct 01, 2011)
		Jack Tyler at Georgia Tech (Nov 10, 2011)
		Antone Exum vs North Carolina (Nov 17, 2011)
		Eddie Whitley vs North Carolina (Nov 17, 2011)
		Eddie Whitley vs Clemson (Dec 03, 2011)
Sacks	2.5	J.R. Collins at Marshall (Sep 24, 2011)
Tackles For Loss	3.0	James Gayle at Marshall (Sep 24, 2011)
		James Gayle at Virginia (Nov 26, 2011)
Interceptions	2	Jayron Hosley vs Arkansas State (Sep 17, 2011)

#### TEAM GAME HIGHS

Rushes	52	at Georgia Tech (Nov 10, 2011)
Yards Rushing	267	at Georgia Tech (Nov 10, 2011)
Yards Per Rush	5.8	at Duke (Oct 29, 2011)
TD Rushes	4	vs Appalachian State (Sep 03, 2011)
		at Marshall (Sep 24, 2011)
Pass attempts	44	vs Clemson (Dec 03, 2011)
Pass completions	23	vs Miami (Oct 08, 2011)
Yards Passing	310	vs Miami (Oct 08, 2011)
Yards Per Pass	16.1	at Georgia Tech (Nov 10, 2011)
TD Passes	4	vs Appalachian State (Sep 03, 2011)
Total Plays	76	vs Boston College (Oct 22, 2011)
		vs Michigan (Jan. 3, 2012)
Total Offense	518	vs Appalachian State (Sep 03, 2011)
Yards Per Play	7.7	vs Miami (Oct 08, 2011)
Points	66	vs Appalachian State (Sep 03, 2011)
Sacks By	5	at East Carolina (Sep 10, 2011)
		at Marshall (Sep 24, 2011)
		at Georgia Tech (Nov 10, 2011)
First Downs	26	vs Miami (Oct 08, 2011)
Penalties	12	at East Carolina (Sep 10, 2011)
Penalty Yards	94	at Duke (Oct 29, 2011)
Turnovers	3	vs Clemson (Dec 03, 2011)
Interceptions By	3	vs Appalachian State (Sep 03, 2011)
		at Duke (Oct 29, 2011)
Punts	8	vs Clemson (Oct 01, 2011)
Punting Avg	47.5	at Virginia (Nov 26, 2011)
Long Punt	75	at Duke (Oct 29, 2011)
Punts inside 20	3	at Wake Forest (Oct 15, 2011)
		vs Clemson (Dec 03, 2011)
Long Punt Return	55	vs Appalachian State (Sep 03, 2011)

### OPPONENT INDIVIDUAL GAME HIGHS

Rushes	24	Tevin Washington, at Georgia Tech (Nov 10, 2011)
Yards Rushing	166	Lamar Miller, vs Miami (Oct 08, 2011)
TD Rushes	3	Tevin Washington, at Georgia Tech (Nov 10, 2011)
Long Rush	47	Desmond Scott, at Duke (Oct 29, 2011)
Pass attempts	38	Dominique Davis, at East Carolina (Sep 10, 2011)
Pass completions	20	Dominique Davis, at East Carolina (Sep 10, 2011)
	20	Tajh Boyd, vs Clemson (Dec 03, 2011)
Yards Passing	267	Jacory Harris, vs Miami (Oct 08, 2011)
TD Passes	3	Jacory Harris, vs Miami (Oct 08, 2011)
		Tajh Boyd, vs Clemson (Dec 03, 2011)
Long Pass	79	Tanner Price, at Wake Forest (Oct 15, 2011)
Receptions	7	Chris Givens, at Wake Forest (Oct 15, 2011)
		KevinBurd, at Virginia (Nov 26, 2011)
		DeAndre Hopkins, vs Clemson (Dec 03, 2011)
Yards Receiving	140	Chris Givens, at Wake Forest (Oct 15, 2011)
TD Receptions	2	Dwayne Allen, vs Clemson (Dec 03, 2011)
		Junior Hemingway, vs Michigan (Jan. 3, 2012)
Long Reception	79	Chris Givens, at Wake Forest (Oct 15, 2011)
Field Goals	3	Brendan Gibbons, vs Michigan (Jan. 3, 2012)
Long Field Goal	48	Mike Barbour at East Carolina (Sep 10, 2011)
Punts	8	Sam Martin vs Appalachian State (Sep 03, 2011)
		Kase Whitehead at Marshall (Sep 24, 2011)
		Dawson Zimmerman, vs Clemson (Oct 01, 2011)
Punting Avg	45.5	Ben Ryan at East Carolina (Sep 10, 2011)
Long Punt	59	Sam Martin vs Appalachian State (Sep 03, 2011)
Punts inside 20	3	Ben Ryan at East Carolina (Sep 10, 2011)
		Alex King, at Duke (Oct 29, 2011)
		Jimmy Howell, at Virginia (Nov 26, 2011)
Long Punt Return	26	Jamison Crowder, at Duke (Oct 29, 2011)
Long Kickoff Return	35	Darius Jennings, at Virginia (Nov 26, 2011)
Tackles	19	Luke Kuechly, vs Boston College (Oct 22, 2011)
Sacks	4.0	Andre Branch, vs Clemson (Oct 01, 2011)
Tackles For Loss	6.0	Andre Branch, vs Clemson (Oct 01, 2011)
Interceptions	2	Matt Daniels, at Duke (Oct 29, 2011)

#### **OPPONENT TEAM GAME HIGHS**

Rushes	49	at Georgia Tech (Nov 10, 2011)
Yards Rushing	243	at Georgia Tech (Nov 10, 2011)
Yards Per Rush	6.2	vs Miami (Oct 08, 2011)
TD Rushes	3	at Georgia Tech (Nov 10, 2011)
Pass attempts	40	at Duke (Oct 29, 2011)
Pass completions	20	at East Carolina (Sep 10, 2011)
		at Wake Forest (Oct 15, 2011)
		vs Clemson (Dec 03, 2011)
Yards Passing	283	vs Miami (Oct 08, 2011)
Yards Per Pass	12.9	vs Miami (Oct 08, 2011)
TD Passes	4	vs Miami (Oct 08, 2011)
Total Plays	75	vs Clemson (Dec 03, 2011)
Total Offense	519	vs Miami (Oct 08, 2011)
Yards Per Play	8.6	vs Miami (Oct 08, 2011)
Points	38	vs Clemson (Dec 03, 2011)
Sacks By	4	vs Clemson (Oct 01, 2011)
First Downs	25	vs Clemson (Dec 03, 2011)
Penalties	9	vs Miami (Oct 08, 2011)
Penalty Yards	84	vs Miami (Oct 08, 2011)
Turnovers	4	vs Appalachian State (Sep 03, 2011)
		at Duke (Oct 29, 2011)
		at Virginia (Nov 26, 2011)
Interceptions By	2	vs Arkansas State (Sep 17, 2011)
		at Duke (Oct 29, 2011)
		vs Clemson (Dec 03, 2011)
Punts	9	vs Appalachian State (Sep 03, 2011)
Punting Avg	45.5	at East Carolina (Sep 10, 2011)
Long Punt	59	vs Appalachian State (Sep 03, 2011)
Punts inside 20	3	at East Carolina (Sep 10, 2011)
		at Duke (Oct 29, 2011)
		at Virginia (Nov 26, 2011)
Long Punt Return	26	at Duke (Oct 29, 2011)

## 2011 STATISTICS

Score

66-13

17-10

26-7

30-10

3-23

38-35

38-17

30-14

14-10

37-26

24-21

38-0

10-38

0Т

0

3

L 0T 20-23

4th

93

65

W

W

W

W

L

W

W

W

W

W

W

W

L

3rd

85

74

Attend

66233

49404

66233

34424

66233

66233

35026

66233

27392

50140

66233

61124

73675

64512

Total

391

247

Opponent

at Marshall

MIAMI

at Duke

\* ACC Game † ACC championship game

#13 CLEMSON

at Wake Forest

BOSTON COLLEGE

NORTH CAROLINA

at #24 Virginia

vs #21 Clemson

vs #13 Michigan

80

55

2nd

133

50

at #20 Georgia Tech

APPALACHIAN STATE

at East Carolina

ARKANSAS STATE

Date

Sep 03, 2011

Sep 10, 2011

Sep 17, 2011

Sep 24, 2011

Oct 01, 2011

0ct 15, 2011

Oct 22, 2011

Oct 29, 2011

Nov 17, 2011

\* Nov 10, 2011

\* Nov 26, 2011

† Dec 03, 2011

Virginia Tech

Opponents

Jan. 3, 2012

SCORE BY QUARTERS 1st

\* Oct 08, 2011

\*

\*


\*

\*

RECORD & I ALL GAM			<b>/ERALL</b> 11-3	HOME 5-1		<b>WAY</b> 6-0	NEUTR	AL	
) CONFERE	NCE		7-1	3-1		4-0	0-0		
NON-CON	IFERENCE		4-2	2-0		2-0	0-2		
RUSHING	GP	Att	Gain	Loss	Net	Avg	TD	Long	Avg/G
David Wilson	14	290	1846	137	1709	5.9	9	57	122.1
Logan Thomas	14	153	627	158	469	3.1	11	23	33.5
Josh Oglesby	14	97	406	35	371	3.8	6	44	26.5
Daniel Dyer	10	6	30	0	30	5.0	0	13	3.0
Tony Gregory	14	16	32	5	27	1.7	0	6	1.9
Danny Coale	14	4	35	9	26	6.5	0	26	1.9
Mark Leal	3	1	5	0	5	5.0	0	5	1.7
Andrew Lanier	14	0	2	0	2	0.0	0	0	0.1
Joey Phillips	14	3	3	1	2	0.7	0	3	0.1
Marcus Davis	14	2	0	5	-5	-2.5	0	0	-0.4
Team	11	18	0	20	-20	-1.1	0	0	-1.8
Total	14	590	2986	370	2616	4.4	26	57	186.9
Opponents	14	452	1855	398	1457	3.2	15	47	104.1
PASSING	G	Effic	Cmp-	Att-Int	Pct	Yds	TD	Lng	Avg/G
Logan Thomas	14 1	35.50	234-	391-10	59.8	3013	19	63	215.2
Mark Leal	32	18.86		9-13-0	69.2	153	2	63	51.0
Team	11	0.00		0-1-0	0.0	0	0	0	0.0
Total	14 1	37.84	243-	405-10	60.0	3166	21	63	226.1
Opponents	14 1	12.03	206-	413-16	49.9	2808	16	79	200.6

TEAM STATISTICS	VT	OPP														
SCORING	391	247									<b>C</b>					
Points Per Game	27.9	17.6				DE	:FE	NDIV	ELEA	<b>UER</b>	5					
FIRST DOWNS	296	221														
Rushing	146	86		~ ~				s	-Sacks-	Pass			-Fumb		Blkd	
Passing	140	113		GP	Solo			TFL/Yds	No-Yards		BU	PD	Rcv-Yd		Kick	Saf
Penalty	135	22	Antone Exum	14	43	46	89	5.0-18	1.5-14	1-36	10	2	1-0	2	•	•
RUSHING YARDAGE	2616	1457	Eddie Whitley	14	40	43	83	1.0-7	•	2-47	4	1	•	1	·	•
	2010	1457	Tariq Edwards	14	35	36	71	11.5-46	3.5-31	21	2	6	1-0	·	•	•
Yards gained rushing			Kyle Fuller	14	46	19	65	14.5-58	4.5-39	2-2	7	5	1-0	1	•	•
Yards lost rushing	370	398	Jayron Hosley	13	33	26	59	1.0-2		3-56	12	1	1-0	2	•	•
Rushing Attempts	590	452	J.R. Collins	14	22	35	57	9.5-48	6.0-43	1-22	•	29		•	•	•
Average Per Rush	4.4	3.2	Bruce Taylor	8	21	32	53	7.0-36	5.0-27			16		•	•	
Average Per Game	186.9	104.1	Derrick Hopkins	14	26	25	51	5.0-26	3.0-19	•	1	12	1-0	1	•	•
TDs Rushing	26	15	Jack Tyler	14	20	22	42	2.5-16	1.5-13			5	1-0			
PASSING YARDAGE	3166	2808	James Gayle	13	22	16	38	12.5-54	7.0-44			20				
Comp-Att-Int	243-405-10	206-413-16	Cris Hill	14	16	18	34	1.0-2		1-8	7					
Average Per Pass	7.8	6.8	Tyrel Wilson	14	14	15	29	3.0-24	2.5-23			8				.
Average Per Catch	13.0	13.6	Detrick Bonner	13	17	10	27	3.5-10		1-0	4		1-3			.
Average Per Game	226.1	200.6	Alonzo Tweedy	11	11	12	23	4.0-15	1.0-5			2				.
TDs Passing	21	16	Luther Maddy	13	10	9	19	2.0-5	1.0-1	•		6		1		.
TOTAL OFFENSE	5782	4265	Barguell Rivers	12	8	8	16	0.5-1		1-7		2				
Total Plays	995	865	Zack McCray	14	7	7	14	1.0-1		-		2				
Average Per Play	5.8	4.9	Corey Marshall	14	, 7	, 6	13	3.0-13	3.0-13	:		3				
Average Per Game	413.0	304.6	Wiley Brown	14	, 6	7	13	5.0 15	510 15							•
KICK RETURNS: #-Yards	47-941	46-951	Chase Williams	14	6	4	10	•	•	•	•	•	•	•	•	•
PUNT RETURNS: #-Yards	31-334	17-70	J. Gouveia-Winslow	6	4	5	9	1.0-7	0.5-6	1-26	1	5	•	•	•	•
INT RETURNS: #-Yards	16-203	10-189	Duan Perez-Means	14	2	6	8	0.5-1	0.5 0	1-20	-	1	•	•	•	•
KICK RETURN AVERAGE	20.0	20.7	Antoine Hopkins	14 6	2	6	о 8	0.5-1	•	•	2	6	•	•	·	•
PUNT RETURN AVERAGE	10.8	4.1	Martin Scales	0 14	4	3	0 7	0.5-2	•	•	2	0	•	•	·	•
INT RETURN AVERAGE	12.7	18.9	Kyshoen Jarrett	14 14	4	3	7	•	•	·	•	•	•	•	•	•
FUMBLES-LOST	24-8	10.5	Nick Dew		4		7	•	•	•	·	·	•	·	·	·
PENALTIES-Yards	82-745	55-477		14		4				•	•	. 2	•	•	•	•
Average Per Game	53.2	34.1	Isaiah Hamlette	13	2	5	7	2.0-8	1.0-6	•	•	2	•	•	•	·
PUNTS-Yards	61-2241	79-3109	Telvion Clark	4	1	5	6	0.5-1	•	•	•	•	•	•	•	·
Average Per Punt	36.7	79-3109 39.4	Boye Aromire	10	3	1	4	•	•	•	•	·	•	•	·	•
5	30.7	39.4 33.9	Logan Thomas	14	3	1	4	•	•	•	•	•	•	•	•	•
Net punt average			Justin Myer	14	·	3	3	•	•	•	·	•	•	•	•	•
TIME OF POSSESSION/Gar		25:53	James Hopper	14	1	1	2		•	•	1	•	•	•	•	•
3RD-DOWN Conversions	94/205	62/192	Derek DiNardo	14	1	1	2		•	1-0	•	•	•	•	•	•
3rd-Down Pct	46%	32%	Theron Norman	3	•	2	2	•		•	•			•	•	•
4TH-DOWN Conversions	9/20	7/20	David Wilson	14	1	•	1	•		•	•			•	•	•
4th-Down Pct	45%	35%	Michael Via	12		1	1									
SACKS BY-Yards	41-284	17-109	Jarrett Boykin	13	1		1									
MISC YARDS	0	0	George George	14		1	1									
TOUCHDOWNS SCORED	48	31	Greg Nosal	14		1	1									
FIELD GOALS-ATTEMPTS	18-25	11-19	Blake DeChristopher	14		1	1									
ON-SIDE KICKS	0-0	0-2	Chris Drager	14		1	1									
RED-ZONE SCORES	(52-70) 74%	(28-40) 70%	Dwight Tucker	2		1	1									
RED-ZONE TOUCHDOWNS	(35-70) 50%	(21-40) 52%	Daniel Dyer	10	1		1									
PAT-ATTEMPTS	(45-46) 98%	(28-30) 93%	Danny Coale	14	1		1									
ATTENDANCE	397398	257510	Tony Gregory	14	-		-								1	
Games/Avg Per Game	6/66233	6/42918	Team	11	•	•	•			•	•	•	•	•	-	1
Neutral Site Games	,	2/69094	Total	14	444	448	892	92-401	41-284	16-203	51	134	7-3	8	1	1
		,	Opponents	14	466			91.0-318	17-109	10-189	50	29	8-8	13	1	-
			opponents	14	400	094	1100	91.0-510	17-109	10-109	50	29	0-0	15	1	•


<b>RECEIVING</b> Jarrett Boykin Danny Coale D.J. Coles		<b>G</b> 13 14 14	<b>No.</b> 61 60 36	<b>Yds</b> 761 904 480	Av 12. 15. 13.	5 1	<b>D L</b> o 5 3 3	<b>ong</b> 60 63 49	Avg/G 58.5 64.6 34.3	Tony Gregory Danny Coale Andrew Lanier Joey Phillips	1 1	.4 .4 .4	16 4 0 3	27 26 2 2		0 0 0 0	27 26 2 2	1.9 1.9 0.1 0.1
Marcus Davis		14	30	510	17.	0	5	63	36.4	Marcus Davis		.4	2	-5		0	-5	-0.4
David Wilson		14 14	22 15	129 201	5. 13.		1 2	15 23	9.2	Team		1	19	-20		0	-20	-1.8
Chris Drager Josh Oglesby		14 14	15 6	31	13. 5.		2 0	23 9	14.4 2.2	Total			995	2616	310		5782	413.0
Dyrell Roberts		3	3	45	15.	0	0	31	15.0	Opponents	1	.4	865	1457	280	J8	4265	304.6
Eric Martin Corey Fuller		10 6	3 2	22 19	7. 9.		1 0	15 12	2.2 3.2	FIELD GOALS FGM	-FGA	Pct (	01-19	20-29	30-39	40-49	50-99	Lg Blk
Randall Dunn		0 14	2	19	9. 5.		0 1	7	0.7	5	4-17	82.4	0-0	8-8	3-5	3-4		42 0
George George		14	1	37	37.		0	37	2.6	Tyler Weiss	0-1 4-7	0.0 57.1	0-0 0-0	0-1 1-1	0-0 2-3	0-0 1-1	0-0 0-2	0 0 43 0
Willie Byrn		3 14	1 1	15 2	15. 2.		0 0	15 2	5.0 0.1	Justin Myer	4-7	57.1	0-0	1-1	2-3	1-1	0-2	45 0
Joey Phillips Total		14 14	243	ے 3166	2. 13.			2 63	226.1	FG SEQUENCE		Virgini	a Tech		Орро	onents		
Opponents		14	206	2808	13.			79	200.6	Appalachian State			(28)			-		
PUNT RETURNS		No.	v	ds	Av	~	TD		Long	East Carolina Arkansas State			0,(39) 0,(31)		5	53,(48) 30		
Jayron Hosley		18		us 28	12.		0		<b>LONG</b> 55	Marshall			41),37			(45)		
Danny Coale		8		52	6.		0		19	Clemson		``	(24)			(31)		
Kyle Fuller Kyshoen Jarrett		2 2		18 12	9. 6.		1 0		9 9	Miami			(28)			-		
Tony Gregory		1		24	24.		0		0	Wake Forest Boston College		(26),(36	(24) 5) (24)			(28)		
Total		31		34	10.		1		55	Duke		(20),(30	29		38,57,(	26),29		
Opponents		17		70	4.	1	0		26	Georgia Tech			(23)		(42	1),(36)		
INTERCEPTIONS		No.	Y	ds	Av	g	TD	)	Long	North Carolina Virginia			22),57 3,(40)			43,38 38		
Jayron Hosley		3		56	18.		0		22	Clemson		1	(40)			(20)		
Tariq Edwards Kyle Fuller		2 2		-1 2	-0. 1.		0		0 2		37),(43	3),(36),(	• •		(24),(39	• •		
Eddie Whitley		2	4	47	23.	5	0		43	Number in (nemet)			Gald and					
Derek DiNardo		1 1		0 26	0.		0		0 26	Numbers in (parenth	neses)	inaicate	пеιа доа	u was ma	ae.			
J. Gouveia-Winslow Cris Hill		1	4	20 8	26. 8.		0		20	PUNTING	No.	Yds	Avg	Long	ТВ	FC	120	Blkd
J.R. Collins		1	2	22	22.	0	0		22	Michael Branthover		915	36.6	75	3	3	7	0
Barquell Rivers Detrick Bonner		1 1		7 0	7. 0.		0		7 0	Scott Demler Danny Coale	23 13	761 565	33.1 43.5	51 61	2 1	5 1	4 3	0 0
Antone Exum		1	3	36	36.		0		36	Total	61	2241	43.5 36.7	75	6	9	14	0
Total		16		03	12.		0		43	Opponents	79	3109	39.4	59	5	19	17	1
Opponents		10	18	39	18.	9	0		64	VICKOEEC	Na	Vda	A	TD	<b>AB</b>	Data	Not	VdI
KICK RETURNS		No.	Y	ds	Av	g	TD	)	Long	KICKOFFS Justin Myer	<b>No.</b> 79	<b>Yds</b> 5214	Avg 66.0	<b>TB</b> 31	<b>0B</b> 2	Retn	Net	YdLn
David Wilson		22	42		18.		0		34	Total	79	5214	66.0	31	2	951	46.1	23
Tony Gregory Dyrell Roberts		17 5	33 14	35 48	19. 29.		0		28 35	Opponents	52	3304	63.5	3	2	941	44.3	25
Chase Williams		2		14	7.	0	0		14	ALL PURPOSE	G	Rush	Rec	PR	KOR	IR	Tot	Avg/G
Jayron Hosley Total.		1 47		29 41	29. 20.		0		29 35	David Wilson	14	1709	129	0	415	0	2253	160.9
Opponents		46		+1 51	20.		0		35	Danny Coale	14	26	904	52	0	0	982	70.1
										Jarrett Boykin	13	0 -5	761	0	0 0	0	761	58.5
FUMBLE RETURNS Detrick Bonner		<b>No.</b> 1	Y	<b>ds</b> 3	Av 3.		<b>TD</b> 0		Long 3	Marcus Davis D.J. Coles	14 14	 0	510 480	0 0	0	0 0	505 480	36.1 34.3
Total		1		3	3.		0		3	Logan Thomas	14	469	0	0	0	0	469	33.5
Opponents		2		8	4.	0	0		5	Josh Oglesby	14	371	31	0	0	0	402	28.7
			1	PAT:	s					Tony Gregory Jayron Hosley	14 13	27 0	0 0	24 228	335 29	0 56	386 313	27.6 24.1
SCORING	TD	FGs	' Kick	Rush	Rcv	Pass	DXP		Points	Chris Drager	14		201	0	0	0	201	14.4
Cody Journell Logan Thomas	0 11	14-17 0-0	43-44 0-0	0-0 0-0	0 0	0-0 1-2	0 0	0 0		Dyrell Roberts	3	0	45	0	148	0	193	64.3
David Wilson	10	0-0	0-0	0-0	0	0-0	0	0		Eddie Whitley George George	14 14		0 37	0 0	0 0	47 0	47 37	3.4 2.6
Josh Oglesby	6	0-0	0-0	0-0	0	0-0	0	0		Antone Exum	14	0	0	0	0	36	36	2.6
Marcus Davis Jarrett Boykin	5 5	0-0 0-0	0-0 0-0	0-0 0-0	1 0	0-0 0-0	0 0	0 0		Daniel Dyer	10		0	0	0	0	30	3.0
D.J. Coles	3	0-0	0-0	0-0	0	0-0	0	0		J. Gouveia-Winslow			0	0	0	26	26	4.3
Danny Coale	3	0-0	0-0	0-0	0	0-0	0	0		J.R. Collins Eric Martin	14 10		0 22	0	0 0	22 0	22 22	1.6 2.2
Chris Drager Justin Myer	2 0	0-0 4-7	0-0 0-0	0-0 0-0	0 0	0-0 0-0	0 0	0 0		Kyle Fuller	14		0	18	0	2	20	1.4
Eric Martin	1	0-0	0-0	0-0	Ő	0-0	0	0		Corey Fuller	6	0	19	0	0	0	19	3.2
Kyle Fuller Randall Dunn	1	0-0	0-0	0-0	0 0	0-0	0 0	0		Willie Byrn Chase Williams	3 14	0 0	15 0	0	0 14	0 0	15 14	5.0 1.0
Randall Dunn Tyler Weiss	1 0	0-0 0-1	0-0 2-2	0-0 0-0	0	0-0 0-0	0	0 0		Kyshoen Jarrett	14 14		0	12	14 0	0	14	0.9
Team	0	0-0	0-0	0-0	0	0-0	0	1	2	Randall Dunn	14	0	10	0	0	0	10	0.7
Total Opponents	48 31	18-25 11-19	45-46 28-30	0-0 0-1	1 0	1-2 0-0	0 0	1 0		Cris Hill Barquell Pivers	14		0	0	0 0	8	8	0.6
opponents	1	11-19	20-30	0-1	U	0-0	0	U	241	Barquell Rivers Mark Leal	12 3		0 0	0	0	7 0	7 5	0.6 1.7
TOTAL OFFENSE			Plays	Rush		ass		tal	Avg/G	Joey Phillips	14	2	2	0	0	0	4	0.3
Logan Thomas David Wilson		14 14	544 290	469 1709	30	013 0		82 09	248.7 122.1	Andrew Lanier	14		0	0	0	0	2	0.1
Josh Oglesby		14	97	371		0	3	71	26.5	Tariq Edwards Team	14 11	0 -20	0 0	0	0 0	-1 0	-1 -20	-0.1 -1.8
Mark Leal Daniel Dyer		3 10	14 6	5 30	1	153 0		58 30	52.7 3.0	Total	14		3166	334	941	203	7260	518.6
buillet byer		10	0	20		0		50	5.0	Opponents	14	1457	2808	70	951	189	5475	391.1



# HISTORY AND RECORDS

Danny Coale

## SCORING



Shayne Graham

#### TEAM SCORING RECORDS MOST POINTS SCORED

Game	77	vs. Akron (since 1950)	1995
	99	vs. Emory & Henry (all-time)	1919
Season	474		2010
MOST TO	оисн	DOWNS	
Game	11	vs. Akron	1995
Season	61		2003
MOST P	OINTS	S BY KICKING	
Game	18	vs. Vanderbilt	1989
Season	116		2010
EXTRA I	POINT	'S ATTEMPTED	
Game	10	vs. VMI	1966
		vs. Akron	1995
Season	61		2003

#### EXTRA POINTS MADE

Game	10	vs. VMI1966
Season	58	

#### MOST TWO-POINT CONVERSIONS

Game	4	vs. Richmond1959
Season	7	

#### INDIVIDUAL SCORING MOST POINTS SCORED

Game	36	tb Tommy Francisco vs. VMI 1966
Season	168	tb Lee Suggs 2000
Career	371	pk Shayne Graham1996-99

#### MOST TOUCHDOWNS

Game	6	tb Tommy Francisco vs. VMI 1966
Season	28	tb Lee Suggs 2000
Career	56	tb Lee Suggs1999-02

Game	18	Mickey Thomas vs. Vanderbilt 1989
Season	116	Chris Hazley 2010
Career	371	Shayne Graham1996-99

#### EXTRA POINTS ATTEMPTED

Game	10	Jon Utin vs. VMI 1966
Season	57	Shayne Graham 1999
		Carter Warley 2000 & 2003
Career	195	Carter Warley2000-03

#### EXTRA POINTS MADE

Game	10	Jon Utin vs. VMI 1966			
Season	56	Shayne Graham 1999			
		Carter Warley 2000			
Career	190	Carter Warley2000-03			
FIELD GO/	FIELD GOALS ATTEMPTED				
Game	6	Wayne Latimer vs. Florida St 1973			
		Mickey Thomas vs. Vanderbilt 1989			
		Atle Larsen vs. Miami 1995			
Season	32	Shayne Graham 1998			
Career	93	Shayne Graham1996-99			

#### FIELD GOALS MADE

Game	6	Mickey Thomas vs. Vande	rbilt 1989
Season	23	Dustin Keys	2008
Career	68	Shayne Graham	1996-99

#### MOST CONSECUTIVE FIELD GOALS MADE


Season	21	Chris Hazley	
Career	22	Brandon Pace	2005-06

#### MOST CONSECUTIVE PAT KICKS MADE

100 Carter Warley ......2000-02

## CAREER SCORING LEADERS

Pos.	Name	Yrs. Played	TDs	EPK/other	FGs	TP
pk	Shayne Graham	1996-99	0	167	68	.371
tb	Lee Suggs	1999-02	56			.336
	Brandon Pace					
	Carter Warley					
pk	Ryan Williams	1991-94	0	137	39	. 254
pk	Chris Kinzer	1985-88	0	93	47	. 234
	Don Wade					
tb	Kevin Jones	2001-03	35			. 210
	Branden Ore					
tb	Ryan Williams	2009-10	32			. 192
	James Barber					
tb	Cyrus Lawrence	1979-82	30			. 180
rb	Roscoe Coles	1974-77	29	1		. 176
tb	Ken Oxendine	1994-97	27			. 162
tb	Tony Kennedy	1989-92	26	1		. 158
wr	André Davis	1998-01	26			. 156
	Maurice Williams					
tb	Dwayne Thomas	1992-95	25			. 150
	David Wilson					
	Wayne Latimer					
tb	Terry Smoot	1967-69	24			. 144
se	Antonio Freeman	1991-94	23			. 138
qb	Tyrod Taylor	2007-10	23			. 138
	Mickey Thomas					
qb	Bob Schweickert	1962-64	22			. 134
ťb	Tommy Francisco	1964-66	22			. 134
fb	Sonny Utz	1962-64	22			. 132
	Eddie Hunter					
tb	Darren Evans	2008-10	22			. 132



Accomplishments from 2011 listed in **bold** type.

## YEAR-BY-YEAR SCORING LEADERS


Year	Player	TDs	EPK/other	FGs	TP
1952	Dickie Beard	5			30
1953	Jack Williams	5			30
1954	Dickie Beard	4	15		39
1955	Don Divers	7			42
	Leo Burke				
1956	Jimmy Lugar	8			48
1957	Barry Frazee				
1958	Pat Henry				
1959	Alger Pugh				
1960	Terry Strock				
1961	Terry Strock				
	Warren Price				
1962	Bob Schweickert.				
1963	Sonny Utz				
1964	Sonny Utz				
1965	Bobby Owens				
1966	Tommy Francisco				
1967	Jon Utin				
1968	Jack Simcsak				
1969	Terry Smoot				
1970	Perry Tiberio				

Year	Player	TDs	EPK/other	FGs	TP
1971	James Barber	9			54
1972	James Barber	13			78
1973	Wayne Latimer	0	22	. 13	61
1974	Bruce Arians	11	1		68
1975	Roscoe Coles	10			60
1976	Roscoe Coles	9	1		56
1977	David Lamie	8			48
1978	Kenny Lewis	10			60
1979	Cyrus Lawrence .	9			54
1980	Cyrus Lawrence	8			48
	Sidney Snell	8			48
1981	Don Wade	0	23	. 13	62
1982	Don Wade	0	14	9	41
1983	Don Wade	0	37	8	61
1984	Don Wade	0	24	. 12	60
1985	Maurice Williams	9			54
1986	Chris Kinzer	0	27	. 22	93
1987	Chris Kinzer	0	23	8	47
1988	Chris Kinzer	0	20	. 12	56
1989	Mickey Thomas	0	14	. 21	77
1990	Mickey Thomas	0	29	. 10	59

Year	Player	TDs	EPK/other	FGs	TP
1991	Tony Kennedy	11			66
1992	Ryan Williams	0	28	12	64
1993	Dwayne Thomas	12			72
1994	Ryan Williams	0	27	17	78
1995	Atle Larsen	0	33	12	69
1996	Ken Oxendine	13			78
1997	Shayne Graham				
1998	Shayne Graham	0	37	22	103
1999	Shayne Graham				
2000	Lee Suggs				
2001	Carter Warley				
2002	Lee Suggs				
2003	Kevin Jones				
2004	Brandon Pace				
2005	Brandon Pace				
2006	Branden Ore				
2007	Jud Dunlevy				
2008	Dustin Keys				
2008	Ryan Williams				
2009					
	Chris Hazley				
2011	Cody Journell	0	43	14	85

#### **HIGHEST SCORING TEAMS**

Year	Pts.	Avg.	Year	Pts.	Avg.
1999	455	41.4	2004.	400	. 30.8
2000	443	40.3	2002.	429	. 30.6
1993	400	36.4	1905.	305	. 30.5
2003	460	35.4	1995.	321	. 29.2
2010	474	33.9	1997.	321	. 29.2
2005	440	33.8	2007.	402	. 28.7
2001	359	32.6	2011	391	.27.9
2009	414	31.8	1972.	307	. 27.9
1996	349	31.7	1994.	304	. 27.6
1998	343	31.2	1983.	301	. 27.4



## **TECH IN THE NCAA RECORD BOOK**

#### **CURRENT INDIVIDUAL RECORD HOLDERS**

GAME Most Yards on Interception Returns Ashley Lee, 182 vs. Vanderbilt, 1983

Highest Average Gain Per Interception Ashley Lee, 91.0 vs. Vanderbilt, 1983

Most Field Goals Made by a Freshman Mickey Thomas, 6 vs. Vanderbilt, 1989

SEASON Most Games Scoring a Touchdown Lee Suggs, 14, 2002 (nationally tied)

Highest Passing Efficiency by a Freshman Michael Vick, 180.4, 1999

Most Rushing Touchdowns Scored by a Freshman Ryan Williams, 21, 2009 (nationally tied)

CAREER Most Consecutive Games Scoring a Touchdown Lee Suggs, 27, 2001-2003

#### STATISTICAL CHAMPIONS

TEAM **Total Defense** 2005 – 1. Virginia Tech, 247.6 ypg. 2006 - 1. Virginia Tech, 219.46 ypg.

**Scoring Defense** 1983 – 1. Virginia Tech, 8.3 ppg. 1999 – 1. Virginia Tech, 10.5 ppg. 2006 - 1. Virginia Tech, 11.0 ppg.

**Rushing Defense** 1982 – 1. Virginia Tech, 49.5 ypg. 1983 - 1. Virginia Tech, 69.4 ypg. 1995 – 1. Virginia Tech, 77.4 ypg.

Pass Defense 2006 – 1. Virginia Tech, 128.23 ypg.

Scoring Offense 1999 – 1. Virginia Tech, 41.4 ppg.

Passing 1972 – 1. Virginia Tech, 304.4 ypg.

Punt Return Yards 2000 - 1. Virginia Tech, 18.23

Interceptions 2002 - 1. Virginia Tech, 24

Turnover Margin 2010 – 1. Virginia Tech, 1.36 pg (+19)

INDIVIDUAL Total Offense 1972 – 1. Don Strock, 288.2 ypg.

Passing 1972 - 1. Don Strock, 3,243 yds.

Scoring 2000 - 1. Lee Suggs, 15.27 ppg.


Field Goals 1986 - 1. Chris Kinzer, 2.0 pg.

**Punt Returns** 1991 - 1. Bo Campbell, 18.2 ypr.

Passing Efficiency 1999 - 1. Michael Vick, 180.4

Interceptions 2010 - 1. Jayron Hosley, .69 pg (9)

## RUSHING



### INDIVIDUAL RUSHING

MUSI KU	JSHES	
Game	42	tb Cyrus Lawrence vs. Memphis St 1981
Season	325	tb Cyrus Lawrence 1981
Career	843	tb Cyrus Lawrence 1979-82

#### MOST NET YARDS

Game	253	tb Darren Evans vs. Maryland 2008
Season	1709	tb David Wilson2011
Career	3767	tb Cyrus Lawrence 1979-82

#### MOST TOUCHDOWNS SCORED RUSHING

Game	6	tb Tommy Francisco vs. VMI 1	966
Season	27	tb Lee Suggs 2	000
Career	53	tb Lee Suggs 1999	9-02

#### HIGHEST YARDS-PER-CARRY AVERAGE

Season	6.3	tb André	Kendrick	1999
(min. 10	0 carri	es)		
Career	5.76	tb David	l Wilson	2009-11
(min. 30	0 carri	es)		

#### **TEAM RUSHING**

RUSHING ATTEMPTS				
Game	Most:	87 vs. Wake Forest	1975	
Fev	vest:17	vs. Virginia	1994	
Season	Most:	728	1975	

#### MOST NET YARDS GAINED RUSHING

Game	500	vs. Pittsburgh 1993
Season	3076	1975

#### MOST TOUCHDOWNS SCORED RUSHING

Game	8	vs. Akron 1995
Season	46	2000

#### HIGHEST YARDS-PER-CARRY AVERAGE

Season 5.28 20	003
----------------	-----

#### MOST FIRST DOWNS RUSHING

Game	25	vs. South Carolina	1974
Season	171		1970


### SINGLE-SEASON 1,000-YARD RUSHERS

Name	Year	Carries	Yards
David Wilson	2011	290	1709
Ryan Williams	2009	293	1655
Kevin Jones	2003	281	1647
Cyrus Lawrence	1981	325	1403
Lee Suggs	2002	257	1325
Darren Evans	2008	287	1265
Cyrus Lawrence	1980	271	1221
Lee Suggs	2000	222	1207
Branden Ore	2006	241	1137
Dwayne Thomas	1993	214	1130
Roscoe Coles	1976	209	1119
Shyrone Stith	1999	226	1119
Roscoe Coles	1975	194	1045
Phil Rogers	1973	175	1036
Maurice Williams	1986	166	1029
Kenny Lewis	1978	184	1020

## YEAR-BY-YEAR RUSHING LEADERS

Year	Player	Carries	Net Yds.	TDs	Year
1952	Don Welsh	102	392	2	1982
1953	Dickie Beard	60	349	1	1983
1954	Dickie Beard	128	647	2	1984
1955	Dickie Beard	92	382	2	1985
1956	Bobby Wolfenden.	74	459	4	1986
1957	Corbin Bailey	89	366	0	1987
1958	Pat Henry	78	375	5	1988
1959	Alger Pugh	112	615	6	1989
1960	Warren Price	98	350	5	1990
1961	Warren Price	93	356	3	1991
1962	Gerald Bobbitte	95	312	3	1992
1963	Bob Schweickert	155	839	7	1993
1964	Sonny Utz	175	777	10	1994
1965	Bobby Owens	146	526	7	1995
1966	Tommy Francisco	203	753	13	1996
1967	Terry Smoot	68	356	4	1997
1968	Terry Smoot	196	820	8	1998
1969	Terry Smoot	246	940	11	1999
1970	Perry Tiberio	184	764	8	2000
1971	James Barber	93	501	9	2001
1972	James Barber	186	624	13	2002
1973	Phil Rogers	175	1036	1	2003
1974	Phil Rogers	153	663	7	2004
1975	Roscoe Coles	194	1045	10	2005
1976	Roscoe Coles	209	1119	9	2006
1977	Roscoe Coles	158	672	4	2007
1978	Kenny Lewis	184	1020	10	2008
1979	Cyrus Lawrence	177	791	9	2009
1980	Cyrus Lawrence	271	1221	8	2010
1981	Cyrus Lawrence	325	1403	8	2011

Year	Player	Carries	Net Yds.	TDs
1982	Billy Hite	145	622	3
1983	Otis Copeland	158	709	7
1984	Maurice Williams	149	574	6
1985	Maurice Williams	167	936	9
1986	Maurice Williams	166	1029	6
1987	Jon Jeffries	125	599	3
1988	Ralph Brown	140	514	4
1989	Vaughn Hebron	134	584	1
1990	Vaughn Hebron	133	640	3
1991	Tony Kennedy	143	684	. 10
1992	Vaughn Hebron	105	579	5
1993	Dwayne Thomas	214	1130	. 11
1994	Dwayne Thomas	142	655	5
1995	Dwayne Thomas	167	673	7
1996	Ken Oxendine	150	890	.13
1997	Ken Oxendine	237	904	8
1998	Lamont Pegues	178	745	7
1999	Shyrone Stith	226	1119	.13
2000	Lee Suggs			
2001	Kevin Jones	175	957	5
2002	Lee Suggs	257	1325	. 22
2003	Kevin Jones	281	1647	.21
2004	Mike Imoh	158	720	6
2005	Cedric Humes	162	752	. 11
2006	Branden Ore	241	1137	.16
2007	Branden Ore	276	992	9
2008	Darren Evans	287	1265	. 11
2009	Ryan Williams	293	1655	.21
2010	Darren Evans	151	854	. 11
2011	David Wilson	290	1709	9



#### 100-YARD+ RUSHING GAMES

No.	Pos.	Player	Best		Year
16	tb	Cyrus Lawrence			
15	tb	Kevin Jones	.241 v	s. Pittsburgh	2003
14	rb	Roscoe Coles	.214 v	s. Tulsa	1976
12	tb	David Wilson	.175 v	s. Georgia Tech	2011
11	tb	Eddie Hunter	.160 v	s. VMI	1984
11	tb	Ken Oxendine	.163 v	s. Temple	1996
11	tb	Lee Suggs	.197 v	s. Rutgers	2002
11	tb	Ryan Williams	.183 v	s. Virginia	2009
10	tb	Kenny Lewis	.223 v	s. VMI	1978
9	rb-qb	Phil Rogers	.168 v	s. Houston	1975
9	tb	Branden Ore	.207 v	s. Southern Miss	2006
8	tb	Terry Smoot	.171 v	s. VMI	1969
8	tb	Maurice Williams	.190 v	s. Louisville	1985
8	tb	Shyrone Stith	.162 v	s. Clemson	1999
7	hb	James Barber	.164 v	s. SMU	1973
7	tb	Vaughn Hebron	.165 v	s. Bowling Green	1990
7	tb	Dwayne Thomas	.172 v	s. Rutgers	1994
6	qb	Bob Schweickert	.204 v	s. Richmond	1963
6	fb	Mickey Fitzgerald	.144 v	s. West Virginia	1977
6	qb	Tyrod Taylor	.137 v	s. Virginia	2008
5	tb	Cedric Humes	.134 v	s. North Carolina	2005
5	tb	Darren Evans	.253 v	s. Maryland	2008
4	fb	Sonny Utz			
4	tb	Jon Jeffries	.160 v	s. Cincinnati	1987
4	tb	Tony Kennedy	.133 v	s. East Carolina	1991
4	tb	Lamont Peques			
4	qb	Michael Vick	.210 v	s. Boston College	2000
3	tb	Mike Imoh	.243 v	s. North Carolina	2004
3	tb	Perry Tiberio	.170 v	s. Duke	1969
3	tb	Tommy Francisco	.133 v	s. Wake Forest	1965
2	hb	Alger Pugh	.129 v	s. Wake Forest	1959
2	fb	Ken Edwards	.197 v	s. Florida St	1968
2	fb	Paul Adams	.113 v	s. Virginia	1975
2	tb	Johnnie Edmonds			
2	tb	Otis Copeland	.132 v	s. Wake Forest	1983
2	tb	Desmar Becton	.129 v	s. William & Mary	1983
2	tb	Ralph Brown	.125 v	s. Cincinnati	1988
2	qb	Al Clark	.120 v	s. Akron	1995
2	fb-tb	Marcus Parker	.117 v	s. East Carolina	1996
2	tb	Keith Burnell	.111 v	s. Boston College	2001
2	qb	Bryan Randall	.132 v	s. Miami	2002
1	hb	Dickie Longerbeam			
1	qb	Bobby Owens			
1	qb	Tommy Stafford	.105 v	s. Tulane	1966
1	fb	George Constantinides	.117 v	s. Richmond	1967
1	tb	Rich Matijevich			
1	fb	George Heath			
1	qb	David Lamie			
1	qb	Steve Casey			
1	qb	Mark Cox		5	
1	fb	Earnie Jones			
1	fb	Phil Bryant			
1	tb	Tommy Edwards			
1	tb	André Kendrick		3	
1	qb	Marcus Vick		5	
-	1-			······	

#### THREE 100+ PERFORMANCES IN SAME GAME:

Rogers (120), Coles (111) & Heath (104) vs. South Carolina	974
--	-----

### TWO 100+ PERFORMANCES IN SAME GAME:

	40.00
Schweickert (204) & Utz (132) vs. Richmond	
Smoot (147) & Matijevich (119) vs. Wm. & Mary	
Tiberio (170) & Edwards (105) vs. Duke	
Barber (138) & Rogers (136) vs. Virginia	
Rogers (155) & Barber (124) vs. Florida State	1973
Coles (135) & Rogers (128) vs. Auburn	
Adams (113) & Coles (104) vs. Virginia	
Rogers (143) & Adams (109) vs. VMI	1975
Lewis (120) & Fitzgerald (112) vs. Wake Forest	1978
Lewis (161) & Fitzgerald (115) vs. Appalachian St	1979
Lewis (108) & Lawrence (103) vs. Wm. & Mary	1979
Lawrence (169) & Edmonds (105) vs. James Madison	1980
Hunter (160) & Becton (114) vs. VMI	1984
M. Williams (165) & Hunter (159) vs. Wm. & Mary	1985
E. Jones (116) & M. Williams (102) vs. Vanderbilt	1985
M. Williams (159) & Hunter (125) vs. Syracuse	1986
M. Williams (143) & Hunter (130) vs. Virginia	



Cyrus Lawrence

## CAREER RUSHING LEADERS

Pos.	Name	Yrs. Played		
tb	Cyrus Lawrence	1979-82	843	3767
tb	Kevin Jones	2001-03	616	
rb	Roscoe Coles	1974-77	656	3459
tb	Maurice Williams	1983-86	550	2981
tb	Branden Ore	2005-07	617	2776
tb	Lee Suggs	1999-02	535	2767
tb	Dwayne Thomas	1992-95	576	2696
tb	David Wilson	2009-11	462	
tb	Ken Oxendine	1994-97	526	
tb	Eddie Hunter	1983-86	466	2523
rb-qb	Phil Rogers	1973-75	528	2461
tb	Vaughn Hebron	1989-92	481	2327
tb	Shyrone Stith	1996-99	448	2292
tb	Tony Kennedy	1989-92	535	2259
qb	Tyrod Taylor	2007-10	501	2196
tb	Ryan Williams	2009-10	403	
tb	Darren Evans	2008-10		2119
tb	Terry Smoot	1967-69	510	2116
rb	James Barber	1971-73	454	2052
fb	Paul Adams	1972-76	470	1984
tb	Kenny Lewis	1976-79	358	1928
tb	Cedric Humes	2002-05	373	
qb	Bob Schweickert	1962-64	337	1723
fb	Sonny Utz	1962-64	375	1605
tb	Tommy Francisco	1964-66	366	1555
qb	Bryan Randall	2001-04	409	1526
fb	Mickey Fitzgerald	1976-79	303	

M. Williams (149) & Hunter (139) vs. Richmond	1986
Hebron (135) & Kennedy (114) vs. East Carolina	1989
Bryant (120) & Kennedy (114) vs. Akron	
Oxendine (135) & Clark (120) vs. Akron	1995
Clark (118) & Parker (101) vs. Rutgers	1997
Pegues (166) & Stith (117) vs. Temple	
Vick (210) & Suggs (145) vs. Boston College	
K. Jones (174) & Suggs (153) vs. Marshall	2002
Suggs (154) & K. Jones (144) vs. Boston College	2002
Suggs (197) & K. Jones (132) vs. Rutgers	2002
Ore (115) & Humes (113) vs. Virginia	2005
Humes (134) & Ore (104) vs. North Carolina	2005
Wilson (165) & R. Williams (164) vs. Marshall	2009
Evans (160) & T.Taylor (121) vs. NC State	

#### MOST IN SINGLE SEASON:

10 by Ryan Williams ..... 2009

David Wilson ......2011

SEASONS WITH NO 100+ PERFORMANCES:

1957, '58, '60, '61, '72

## PASSING

#### INDIVIDUAL PASSING

#### MOST PASSES ATTEMPTED

Game	53	Don Strock vs. Houston 1972
		Sean Glennon vs. Georgia Tech2006
Season	427	Don Strock 1972
Career	920	Will Furrer1988-91

#### MOST PASSES COMPLETED

Game	34	Don Strock vs. Houston 1972
Season	234	Logan Thomas2011
Career	495	Tyrod Taylor2007-10

#### MOST YARDS GAINED PASSING

Game	527	Don Strock vs. Houston 1972
Season	3243	Don Strock 1972
Career	7017	Tyrod Taylor2007-10

#### MOST TOUCHDOWN PASSES THROWN

Game	5	Bryan Randall vs. Syracuse 2002
Season	24	Tyrod Taylor 2010
Career	48	Brvan Randall 2001-04

#### MOST INTERCEPTIONS THROWN

Game	5	Don Strock vs. Kentucky 1971
		Steve Casey vs. Duke 1981
		Will Furrer vs. N.C. State 1991
		Maurice DeShazo vs. Virginia 1994
Season	27	Don Strock 1972
Career	47	Don Strock1970-72

#### HIGHEST YARDS-PER-GAME AVERAGE

Season	294.8	Don Strock 1972
Career	207.2	Don Strock1970-72

#### HIGHEST YARDS-PER-COMPLETION AVERAGE

Season	20.4	Michael	Vick	1999
Career	14.4	Maurice	DeShazo	1991-94
(min. 200 c	ompleti	ons)		

#### HIGHEST YARDS-PER-ATTEMPT AVERAGE

12.1 Michael Vick......1999 Season (min. 150 attempts) 9.82 Michael Vick..... 1999-00 Career (min. 200 attempts)

#### HIGHEST COMPLETION PERCENTAGE

Season	.637	Bryan Randall2002	2
(min. 150	attempts)	1	
Career	.598	Marcus Vick 2003, 05	5
(min. 300	attempts)		
	.588	Bryan Randall 2001-04	í
(min. 500	attempts)	)	

## **CAREER PASSING LEADERS**

Name	Yrs. Played	Comp-Att.	TDs	Tot. Yds
Tyrod Taylor				7017
Bryan Randall				6508
Don Strock				6009
Will Furrer				
Maurice DeShazo				
Sean Glennon				
Jim Druckenmiller				
Steve Casey				
Mark Cox				
Logan Thomas				
Erik Chapman			20	
Todd Greenwood				
Al Clark				

### **TEAM PASSING**

MOST PASSI	S ALLE	MPIED
Game	54	vs. Georgia Tech2006
Season	440	1972

#### MOST PASSES COMPLETED

Game	34	vs. Houston1972
Season	243	2011

#### MOST YARDS GAINED PASSING Game 527 vs Houston

PIOST TAKES	, OVIU	
Game	527	vs. Houston1972
Season	3348	1972

#### MOST TOUCHDOWN PASSES THROWN

Game	5	vs. Temple	. 1993
		vs. Syracuse	. 2002
Season	24	1993, 2004 & 2010	

#### MOST INTERCEPTIONS THROWN

Game	7	vs. Florida State 1959
Season	28	

#### HIGHEST YARDS-PER-GAME AVERAGE

304.4 .....1972 Season



#### HIGHEST YARDS-PER-COMPLETION AVERAGE

Seasor	n 18.6	
(min.	100 completion	ns)

#### HIGHEST YARDS-PER-ATTEMPT AVERAGE

Season	9.6	
(min. 200	attempts)	

#### HIGHEST COMPLETION PERCENTAGE

Season	.618	2002
(min. 200	attempts)	

#### MOST FIRST DOWNS PASSING

Game	22	vs. Houston1972
Season	152	

### YEAR-BY-YEAR **PASSING LEADERS**

				1	
Year	Player	Comp-Att	Yds.	TDs In	ıt.
1952	Johnny Dean		878.		.7
1953	Johnny Dean				
1954	Billy Cranwell			7	
1955	Billy Cranwell				
1956	Jimmy Lugar	32-76	556	6	8
1957	Billy Cranwell				
1958	Billy Holsclaw				
1959	Frank Eastman				
1960	Warren Price				
1961	Warren Price				
1962	Pete Cartwright				
1963	Bob Schweickert.				
1964	Bob Schweickert.				
1965	Bobby Owens				
1966	Tommy Stafford				
1967	Al Kincaid				
1968	Al Kincaid				
1969	Bob German				
1970	Gil Schwabe				
1971	Don Strock				
1972	Don Strock				
1972	Rick Popp				
1974	Bruce Arians				
1974	Phil Rogers			3 3	
1975	Mitcheal Barnes			5 5	
1977	David Lamie				
1978	Steve Casey				
1979	Steve Casey				
1980	Steve Casey				
1981	Steve Casey				
1982	Todd Greenwood		1005.	<del>-</del> 6	7
1983	Mark Cox	86-156	1188	0 Q	7
1984	Mark Cox				
1985	Todd Greenwood.				
1986	Erik Chapman				
1987	Erik Chapman				
1988	Will Furrer				
1989	Will Furrer				
1990	Will Furrer				
1991	Will Furrer				
1992	Maurice DeShazo	101-215	1504	12 1	1
1993	Maurice DeShazo				
1994	Maurice DeShazo				
1995	Jim Druckenmiller				
1996	Jim Druckenmiller	142-250	2071		5
1997	Al Clark	110-192	. 1476	10	3
1998	Al Clark				
1999	Michael Vick				
2000	Michael Vick				
2001	Grant Noel				
2002	Bryan Randall				
2003	Bryan Randall				
2003	Bryan Randall				
2005	Marcus Vick				
2005	Sean Glennon				
2000	Sean Glennon				
2008	Tyrod Taylor				
2009	Tyrod Taylor				
2010	Tyrod Taylor				
2010	Logan Thomas				

## RECEIVING

#### **INDIVIDUAL RECORDS**

MOST PASSES CAUGHT				
Game	13	se Donald Snell vs. Cincinnati	1985	
		se Nick Cullen vs. So. Miss	1990	
Season	61	se Jarrett Boykin	.2011	
Career	184	se Jarrett Boykin 20	08-11	


#### MOST YARDS GAINED BY RECEIVING

Game	279	se Ernest Wilford vs. Syracus	e 2002
Season	962	fl André Davis	
Career	2884	se Jarrett Boykin	2008-11

#### MOST TOUCHDOWN RECEPTIONS

Game	4	se Ernest Wilford vs. Syracuse 2002	
Season	9	se Antonio Freeman1993	
		fl André Davis1999	
Career	22	se Antonio Freeman 1991-94	
BEST AVERAGE PER CATCH			

DEDITAVENAGETER	CAICII	
Season 27.5 fl	l André Davis199	9
(min. 30 catches)		
Career 20.1 w	vr Ricky Scales 1972-7-	4





### CAREER RECEIVING LEADERS

Pos.	Name	Yrs. Played 2008-11	Cgt.	TDs	Yds.
se fl					
se					
se					
se					
fl					
wr					
fl					
se					
se					
fl					
se te					
te wb					
te					
se		2004-07 2004-07			
se					
se			•••••••		
fl					
fl ,					
se-wb					
se					
wr					
se		1989-92			
te		1965-67			
se		1956-59			
se		1992-95			
fl					
se	Ricky Hall			11	1048

## YEAR-BY-YEAR RECEIVING LEADERS

Voor			Yds.	TDs
Year 1952	Player Bob Luttrell	Cgt.		
1952	Tom Petty			
1955	Tom Petty			
1955	Roger Simmons			
1956	Carroll Dale			
1957	Carroll Dale			
1958	Carroll Dale			
1959	Carroll Dale			
1960	Terry Strock			
1961	Terry Strock			
1962	Tommy Marvin	11	137	1
1963	Tommy Marvin	28	303	1
1964	Tommy Marvin			
1965	Gene Fisher			
1966	Ken Barefoot			
1967	Ken Barefoot			
1968	Danny Cupp			
1969	Terry Smoot			
1970	Jimmy Quinn			
1971	Mike Burnop			
1972	Ricky Scales			
1973 1974	Ricky Scales			
	Ricky Scales			
1975 1976	Moses Foster			
1976	Ellis Savage			
1977	Dennis Scott			
1978	Sidney Snell			
1980	Sidney Snell			
1981	Mike Giacolone			
1982	Mike Giacolone			
1983	Mike Shaw			
1984	Joe Jones			
1985	Donald Snell	31	369	0
1986	Donald Snell	34	661	6
1987	Steve Johnson	38	475	3
1988	Myron Richardson			
1989	Myron Richardson	27	450	4
1990	Marcus Mickel	38	409	0
1991	Bo Campbell			
1992	Antonio Freeman			
1993	Antonio Freeman			
1994	Antonio Freeman			
1995	Bryan Still			
1996	Shawn Scales			
1997	Marcus Parker			
1998	Ricky Hall			
1999	André Davis			
2000	Emmett Johnson			
2001			623	
2002	Ernest Wilford			
2003 2004	Ernest Wilford			
2004 2005	Eddie Royal			
2005	David Clowney			
2006				
2007	Josh Morgan Danny Coale	40		5
2008	Jarrett Boykin			
2009	Jarrett Boykin			
2010	Jarrett Boykin			
	ouncer boykin			





Ernest Wilford

## TOTAL OFFENSE

#### INDIVIDUAL RECORDS

MOST	PLAYS

Game	69	qb Marcus Vick vs. Florida State 20	05
Season	544	qb Logan Thomas 20	11
Career	1366	qb Tyrod Taylor 2007-	-10

#### MOST YARDS

Game	516	qb Don Strock vs. Houston1972
Season	3482	qb Logan Thomas 2011
Career	9213	qb Tyrod Taylor 2007-10

#### MOST YARDS PER GAME

Season	288.2	qb Don Strock	
Career	202.4	qb Don Strock	1970-72

#### MOST YARDS PER PLAY

Season	9.3	qb Michael Vick	1999
Career	8.14	qb Michael Vick	1999-00

#### **TEAM RECORDS**

MOST PL	AYS	
Game	98	vs. Cincinnati1985
Season	995	
MOST YA	RDS	
Game	675	vs. Pittsburgh 1993
Season	5782	

#### MOST YARDS PER GAME

FIRST DO	WNS		
<b>MOST YAR</b> Season		PLAY	
Season	451.8	•••••	

Game	36	vs. UCF 2003
Season	296	



Michael Vick

116



Don Strock



Bryan Randall

Maurice DeShazo

## YEAR-BY-YEAR TOTAL OFFENSE LEADERS

U	FLENSE LE		RD
Year	Player	Plays	Yds.
1952	Johnny Dean	208	914
1953	Jack Williams		
1954	Dickie Beard	131	729
1955	Billy Cranwell	120	593
1956	Jimmy Lugar		
1957	Billy Cranwell		
1958	Billy Holsclaw		
1959	Alger Pugh		
1960	Warren Price		
1961	Warren Price		
1962	Bob Schweickert		
1963	Bob Schweickert		
1964 1965	Bob Schweickert Bobby Owens		
1965	Tommy Stafford	200 270	1417
1900	Al Kincaid		
1968	Terry Smoot		
1969	Terry Smoot		
1970	Gil Schwabe		
1971	Don Strock		
1972	Don Strock		
1973	Phil Rogers		
1974	Bruce Arians	225	1195
1975	Phil Rogers	264	1141
1976	Roscoe Coles		
1977	David Lamie		
1978	Kenny Lewis		
1979	Steve Casey		
1980	Steve Casey		
1981 1982	Cyrus Lawrence Todd Greenwood		
1982	Mark Cox		
1984	Mark Cox		
1985	Maurice Williams		
1986	Erik Chapman		
1987	Erik Chapman		
1988	Will Furrer	337	1297
1989	Will Furrer		
1990	Will Furrer	329	2046
1991	Will Furrer		
1992	Maurice DeShazo		
1993 1994	Maurice DeShazo Maurice DeShazo		
1994	Jim Druckenmiller		
1995	Jim Druckenmiller		
1997	Al Clark		
1998	Al Clark		
1999	Michael Vick		
2000	Michael Vick	265	1851
2001	Grant Noel	315	1812
2002	Bryan Randall	419	2641
2003	Bryan Randall	327	2400
2004	Bryan Randall		
2005	Marcus Vick		
2006	Sean Glennon		
2007	Sean Glennon		
2008 2009	Tyrod Taylor Tyrod Taylor		
2009 2010	Tyrod Taylor		
2010	Logan Thomas		

## CAREER TOTAL OFFENSE LEADERS

Pos.	Name	Yrs. Played	Plays	Tot. Yds.
qb	Tyrod Taylor	2007-10	1366	9213
qb	Bryan Randall	2001-04	1242	8034
qb	Maurice DeShazo	1991-94	1026	6105
qb	Don Strock	1970-72		
qb	Will Furrer	1988-91	1047	5782
qb	Steve Casey	1978-81		4987
qb	Sean Glennon	2004-08		
qb	Jim Druckenmiller	1993-96		4634
qb	Michael Vick	1999-00		4276
qb	Mark Cox	1981-85	754	
ťb	Cyrus Lawrence	1979-82		3767
qb	Logan Thomas	2010	576	
tb	Kevin Jones	2001-03	616	3475
rb	Roscoe Coles	1974-77		3458
qb	Bob Schweickert	1962-64	603	

Pos.	Name	Yrs. Played	Plays	Tot. Yds.
qb	Marcus Vick	2003, 05		
qb	Al Clark	1995-98		
rb-qb	Phil Rogers	1973-75		
tb .	Maurice Williams	1983-86		
qb	Erik Chapman	1985-87		
tb	Branden Ore			
tb	Lee Suggs	1999-02		2767
tb	Dwayne Thomas	1992-95		
qb		1982-85		
tb	Ken Oxendine	1994-97		
tb	Eddie Hunter	1983-86		
tb	Tony Kennedy	1989-92		2336
tb		1989-92		
tb	5	1996-99		

## RCEPTIONS



Gene Bunn

#### INDIVIDUAL RECORDS MOST INTERCEPTIONS

Game	3	hb Ron Davidson vs. Florida St.1967s Lenny Smith vs. Wake Forest1968hb John Bell vs. Florida St.1973hb John Bell vs. West Va.1974cb Paul Davis vs. Florida St.1979cb Derek Carter vs. VMI1982olb Lorenzo Ferguson vs. Clemson1998fs Keion Carpenter vs. Pittsburgh1998cb Ike Charlton vs. West Va.1998cb/s Anthony Midget vs. Miami1999fs Willie Pile vs. Syracuse2000cb Garnell Wilds vs. Syracuse2002
		cb Jayron Hosley vs. NC State 2010
Season	9	hb Ron Davidson 1967
		cb Jayron Hosley 2010
Career	18	cb-fs Gene Bunn1976-78

#### MOST YARDS GAINED ON INTERCEPTION RETURNS

Game *182	fs Ashley Lee vs. Vanderbilt 1983
Season 210	hb Johnny Watkins 1960
Career 351	fs Ashley Lee 1980-84

#### MOST TOUCHDOWNS ON INTERCEPTION RETURNS

Game	2	lb Don Divers vs. VMI	. 1954
		fs Ashley Lee vs. Vanderbilt	. 1983
Season	2	lb Don Divers	. 1954
		lb Mike Widger	. 1968
		fs Ashley Lee	. 1983
		cb Eric Green	. 2003
		cb Victor Harris	. 2008
Career	4	cb Victor Harris20	05-08
*NCAA record			

#### **TEAM RECORDS**

#### MOST INTERCEPTIONS

Game	6	vs. Florida State 1	968
		vs. Rutgers1	992
		vs. Rutgers1	998
Season	27		967

#### MOST YARDS ON INTERCEPTION RETURNS

Game	182	vs. Vanderbilt	1983
Season	594		1954

#### MOST INTERCEPTION TOUCHDOWN RETURNS

Game	2	vs. VMI
		vs. Vanderbilt 1983
		vs. South Carolina 1988
		vs. Rutgers 1998
		vs. Boston College 2008
Season	5	

## CAREER INTERCEPTION LEADERS

Pos.	Name	Yrs. Played	Int.	TDs	Ret.Yds.
cb-s	Gene Bunn	1976-78	18	0	106
cb	Tyronne Drakeford	1990-93	16	1	144
cb	Victor Harris	2005-08	15	4	278
S	Willie Pile	1999-02	14	2	270
hb	Ron Davidson	1966-68	13	0	174
S	Lenny Smith	1968-70	13	0	120
lb	Mike Widger	1967-69	12	3	220
cb	John Granby	1987-91	12	0	
cb	Jayron Hosley	2009-11	12	0	166
lb	Mike Johnson	1980-83	11	1	173
fs	Ashley Lee	1980-84	11	2	351
cb-fs	William Yarborough	1992-95	11	0	30
s-cb	John Bell	1972-74	10	1	155
cb	Billy Hardee	1973-75	10	1	168
cb	Derek Carter	1981-84	10	0	77
S	Keion Carpenter	1995-98	10	2	244
cb	Brandon Flowers	2004-07	10	2	172
hb	Frank Beamer	1966-68	9	1	
S	Carter Wiley	1984-87	9	1	143
S	Torrian Gray	1993-96	9	1	122
cb	Garnell Wilds	2000-03	9	0	32
cb	Jimmy Williams	2002-05	9	2	173



Jayron Hosley



Macho Harris

### YEAR-BY-YEAR INTERCEPTION LEADERS

Long

Year	Player	Int.	Yds.	TDs	Lond
1952	Julian King	4	27		
1953	Don Booth	2	53	1	
	Leo Burke	2	35	0	
1954	Dickie Beard		119		
	Leo Burke	3	55	0	
1955	Leo Burke	3	12	0	
1956	Jimmy Lugar	3		0	37
1957	Carroll Dale	2	43	0	37
1958	Ken Byrd	2	43	0	
	Billy Holsclaw	2	2	0	
1959	Alger Pugh	5	103	0	59
1960	Johnny Watkins	4	210	1	88
1961	Buddy Perry	4	45	0	32
1962	Gerald Bobbitte	5	51	0	25
1963	Mike Cahill	4	32	0	11
1964	Vic Kreiter	2	19	0	12
1965	Billy Edwards	2	12	0	12
	Jimmy Richards	2	0	0	0
	George Foussekis	2	0	0	0
1966	Frank Beamer		22		
1967	Ron Davidson		149		
1968	Mike Widger	7	203	2	74
1969	Tim Bosiack	4	36	0	18
	Lenny Smith		29		
1969	Mike Widger		9		
1970	Ronnie Holsinger		82		
1971	Kent Henry	5	57	0	25
1972	Jerry Scharnus		31		
1973	John Bell		84		
1974	John Bell		71		
1975	Billy Hardee		83		
1976	Gene Bunn		23		
1977	Gene Bunn		69		
1978	Gene Bunn		14		
1979	Jerome Pannell		39		
	Matt Mead		36		
	Paul Davis		27		
1980	Mike Scharnus		59		
	Paul Davis		14		
	Rick Miley		7		
1981	Mike Johnson		75		
	Gillett Ford	4	73	1	34

Year	Player	Int.	Yds.	TDs	Long
1982	Derek Carter		18		
1983	Jake Clarke	4	44	0	33
	Mike Johnson	4	13	0	9
1984	Ashley Lee	7	155	0	44
1985	Carter Wiley	5	53	0	32
1986	Carter Wiley	3	15	0	15
	Billy Myers	3	9	0	9
1987	six players with 1	1	90	1	90
1988	John Granby	4	27	0	27
1989	Roger Brown	3	55	1	55
	John Granby		53		
	Randy Cockrell		14		
1990	Tyronne Drakeford		22		
1991	Tyronne Drakeford	5	1	0	1
1992	Tyronne Drakeford	7	121	1	40
1993	Antonio Banks		22		
	Torrian Gray		48		
1994	Torrian Gray	4	74	1	66
	William Yarboroug	h 4	0	0	0
1995	William Yarboroug		14		
1996	Antonio Banks	4	63	0	45
1997	Keion Carpenter		52		
1998	Keion Carpenter	5	92	1	40
	Ike Charlton		81		
1999	Anthony Midget		5		
2000	Willie Pile		22		
2001	Willie Pile	4	77	0	53
2002	Garnell Wilds		8		
2003	Eric Green		166		
2004	Jimmy Williams		81		
2005	Aaron Rouse		52		
2006	Victor Harris		75		
2007	Brandon Flowers		93		
	Victor Harris		61		
2008	Victor Harris		142		
	Stephan Virgil		94		
2009	Rashad Carmichae		71		
2010	Jayron Hosley		110		
2011	Jayron Hosley	3	56	0	22

117

O

## PUNTRETURNS

#### INDIVIDUAL RECORDS

MOST RET	URNS		
Game	10	John Ludlow vs. Virginia	1982
		Bo Campbell vs. Akron	1989
Season	51	John Ludlow	1982
Career	136	John Ludlow	1979-82

#### MOST YARDAGE ON RETURNS

Game	164	Antonio Freeman vs. Pitt	1994
Season	510	Ricky Hall	1999
Career	1296	Eddie Royal	. 2004-07

#### MOST TOUCHDOWNS ON RETURNS

Game	2	DeAngelo Hall vs. Syracuse.	
Season	3	Frank Loria	
		André Davis	
		DeAngelo Hall	
Career	5	DeAngelo Hall	2001-03

#### **BEST RETURN AVERAGE**

Season	22.0	André Davis2000	
(15 or mc	re returi	ıs)	
Career	15.9	André Davis 1998-01	

#### TEAM RECORDS

#### MOST RETURNS

Game	10	vs. VMI	1971
		vs. Virginia	1982
		vs. Clemson	1989
		vs. Clemson	1998
Season	53		1982

#### MOST YARDAGE ON RETURNS

Game	164	vs. Pittsburgh1994
Season	711	


#### MOST TDS ON RETURNS

Season	3	1966,	2000,	2003	&	2007

#### **BEST RETURN AVERAGE**

Season	18.2	(39 returns)	
--------	------	--------------	--





## YEAR-BY-YEAR PUNT RETURN LEADERS

Year	Plaver	No.	Yds.	TDs
1952	Billy Anderson			
1952	Billy Anderson			
1955	Billy Anderson			
1954	Dave Ebert			
1955	Bobby Wolfenden			
1950	Corbin Bailey			
1957	Pat Henry	15 7	1/2	0
1958	Alger Pugh		120	1
1959	Bobby Watkins			
1961	Terry Strock			
1962	Mike Cahill			
1963	Mike Cahill			
1964	Tommy Francisco			
1965	Frank Loria			
1966	Frank Loria			
1967	Frank Loria			
1968	Ron Davidson			
1969	Wayne Humphries	s 24	89	0
1970	Tim Bosiack			
1971	Jerry Scharnus	25	238	0
1972	Jerry Scharnus	26	229	0
1973	Billy Hardee	6	118	0
1974	Billy Hardee	30	263	0
1975	Billy Hardee	27	148	1
1976	Greg Payne			
1977	Henry Bradley			
1978	Gene Bunn			
1979	John Ludlow			
1980	John Ludlow			
1981	John Ludlow			
1982	John Ludlow			
1983	Derek Carter			
1984	Billy Myers			
1985	Billy Myers			
1986	Billy Myers			
1987	Myron Richardson			
1988 1989	Myron Richardsor Bo Campbell			
1989	Marcus Mickel			
1990	Bo Campbell			
1991	Bo Campbell			
1993	Antonio Freeman			
1994	Antonio Freeman			
1995	Larry Green			
1996	Angelo Harrison.			
1997	Angelo Harrison.			
1998	Angelo Harrison.			
1999	Ricky Hall			
2000	André Davis	18	396	3
2001	André Davis	35	437	1
2002	DeAngelo Hall	22	352	2
2003	DeAngelo Hall	33	487	3
2004	Eddie Royal	25	274	0
2005	Eddie Royal	32	263	0
2006	Eddie Royal			
2007	Eddie Royal			
2008	Victor Harris			
2009	Jayron Hosley			
2010	Jayron Hosley			
2011	Jayron Hosley	18	228	0

## CAREER PUNT RETURN LEADERS

Name	Yrs. Played	No.	Yds.	TDs	Avg.
Eddie Royal	2004-07	111	1296	3	11.7
André Davis	1998-01	55	872	4	15.9
DeAngelo Hall	2001-03	56	839	5	15.0
John Ludlow	1979-82	136	837	0	6.2
Jayron Hosley	2009-11	68	815	2	12.0
Frank Loria	1965-67	61	813	4	13.3
Billy Myers	1984-87	90	750	0	8.3
Angelo Harrison	1995-98	73	697	0	9.5
Antonio Freeman	1991-94	63	651	1	10.3
Bo Campbell	1989-92	67	587	0	8.8
Billy Anderson	1952-54	43	557	1	13.0
Ricky Hall	1998-99	41	534	1	13.0
Billy Hardee	1973-75	63	529	1	8.4



118

Frank Loria

## **KICKOFF RETURNS**

#### **INDIVIDUAL RECORDS**

#### MOST RETURNS

Game	9	James Barber vs. Tulsa	1971
		Billy Hardee vs. Alabama	1973
Season	33	Billy Hardee	1973
Career	67	Jon Jeffries	1987-91

#### MOST YARDAGE ON RETURNS

008-
1973
1989

#### MOST TDS ON RETURNS

Season	2	David Wilson	2010
Career	2	Terry Strock	1959-61
		David Wilson	2009-11

#### **BEST RETURN AVERAGE**

Season	34.3	Tommy Fram	ncisco 1965
(10	) or more	returns)	
Career	25.4	Mike Imoh	

#### **TEAM RECORDS**

MOST R	ETURNS
--------	--------

Game	12	vs. Alabama 1973
Season	67	

#### MOST YARDAGE ON RETURNS

Game	245	vs. South Carolina 1973
Season	1431	

#### MOST TDS ON RETURNS

Season	2	

#### **BEST RETURN AVERAGE**


Season	27.4	1965
--------	------	------



Billy Hardee







## CAREER KICKOFF RETURN LEADERS

Name	Yrs. Played	No.	Yds.	TDs	Avg
Dyrell Roberts	2008	61	1577		
Jon Jeffries	1987-91				21.6
Eddie Roval					
David Wilson	2009-11		1324		
Bob Thomas	1981-84				
Marcus Mickel					20.5
Eddie Hunter	1983-86				23.4
Mike Imoh					25.4
Dickie Longerbeam	1965-68				
Billy Hardee					22.
Tommy Francisco					23.2
Rich Matiievich	1969-71				
5					
Sonny Utz				0	
Larry Fallen					

## YEAR-BY-YEAR KICKOFF RETURN LEADERS

No.

Yds. TDs

Player

Year

Year	Player	No.	Yds.	TDs
1952	Don Booth			
1953	Howie Wright			
1954	Billy Anderson			
1955	Dickie Beard			
1956	Bobby Wolfenden	5	173	0
1957	Frank Eastman			
1958	Jay Whitesell	5	192	1
1959	Alger Pugh	12		0
1960	Terry Strock	6	208	1
1961	Warren Price	13	273	0
1962	Sonny Utz	11	242	0
1963	Tommy Walker	7	259	1
1964	Tommy Francisco	15	301	0
1965	Dickie Longerbeam	12	404	1
1966	Tommy Francisco	9	145	0
1967	Dickie Longerbeam	14		0
1968	Ron Davidson	6	105	0
1969	Rich Matijevich	7	192	1
1970	Rich Matijevich	25	501	0
1971	Jimmy Quinn	14		0

1972	Don Testerman	11	2940
1973	Billy Hardee	33	1
1974	Morris Blueford	15	3050
1975	Roscoe Coles	14	3120
1976	Ellis Savage	17	3110
1977	Kenny Lewis	24	5400
1978	Larry Fallen	23	5261
1979	Billy Hite	8	1560
1980	Sidney Snell	11	2640
1981	Bob Thomas	9	1720
1982	Bob Thomas	22	4870
1983	Eddie Hunter	7	1620
1984	Bob Thomas	14	2780
1985	Eddie Hunter	12	2650
1986	Eddie Hunter	19	4621
1987	Jon Jeffries	22	
1988	Jon Jeffries	15	
1989	Marcus Mickel	25	5461
1990	Marcus Mickel	15	2850
1991	Jon Jeffries	16	2730

Year	Player	No.	Yds.	TDs
1992	Tony Kennedy	16		1
1993	Dwayne Thomas	14	305	0
1994	Bryan Still	19		0
1995	Dwayne Thomas	13	238	0
1996	Shawn Scales	12	312	0
1997	Ike Charlton	18	373	0
1998	Shyrone Stith	14	282	0
1999	Shyrone Stith	15		0
2000	André Kendrick	22		0
2001	Richard Johnson	12	267	0
2002	Richard Johnson	23	485	0
2003	Mike Imoh	18		1
2004	Eddie Royal	12		0
2005	Eddie Royal	14	293	0
2006	Eddie Royal	19	431	0
2007	Eddie Royal	14		0
2008	Dyrell Roberts	22	545	0
2009	Dyrell Roberts	18	574	1
2010	David Wilson	22	584	2
2011	David Wilson			

## PUNTING

#### MOST PUNTS

Game	14	Jack Simscak vs. Alabama 1968
Season	88	Gene Fisher 1967
		Brent Bowden 2007
Career	237	Vinnie Burns2001-04
MOST YAR	DS PUNTI	NG

Game	564	Jack Simcsak vs. Alabama 1968
Season	3742	Brent Bowden 2007
Career	9387	Vinnie Burns

#### BEST PUNTING AVERAGE

Season	45.1	Jimmy Kibble	1997
Career	42.6	Nic Schmitt	2002-06
(min. 100	punts)		

#### PRINCIPAL PLACE-KICKERS

FRINCI				
Season(s)	Player	EP	FG	TP
1920-21	J.G. (Rip) Wallace			
1922-24	Don Rutherford			
1925	Paul Robertson			
1926-28	J.B. (Scotty) MacArthur.			
1928-30	Bird Hooper	21		41
1931	Heinie Groth	3		3
1932	Gene Hite	8		8
1933	Ray Mills	5		5
1934	George Sodaro	5		5
1935	Herman (Foots) Dickerso	n 5		
1936	George Sodaro	6	1	9
1937	C.L. Shockey	6		6
1938	Frank Pierce	6		12
1939	Ward Boswell	5		5
1940-42	Roger McClure		9	74
1945-48	Ross M. Orr, Jr			
1949	Ralph Beard			
1950	Ronnie Raugh			
1951	0			
1952	Don (Duckie) Welsh		1	
1953-55	Dickie Beard			
1955-57	Barry Frazee		2	
1958-59	Chuck Stephens	17-27	2-4	23
1960-62	Aster (Cat) Sizemore	39-46	1-9	
1962-64	Dickie Cranwell			
1965-67	Jon Utin	63-69	20-36	123
1968-70	Jack Simscak	59-64	21-48	122
1971-72	Dave Strock	50-56	22-42	116
1973-75	Wayne Latimer	72-77	25-55	147
1976-78	Paul Engle			
1979-80	Dennis Laury			
1981-84	Don Wade	98-107	42-70	224
1985	Tom Taricani	9-10	3-6	
1985-88	Chris Kinzer	93-95	47-69	234
1989-91	Mickey Thomas	44-45	31-41	137
1991-94	Ryan Williams			
1994-95	Atle Larsen	36-37	15-26	
1996-99	Shayne Graham			
2000-03	Carter Warley			
2004-06	Brandon Pace	136-140	58-68	310
2007	Jud Dunlevy			
2008	Dustin Keys			
2009	Matt Waldron			
2010	Chris Hazley			
2010	Cody Journell			
	,			

## CAREER PUNTING LEADERS

Avg.

Name	Yrs. Kicked	No.	Yds.	Avg.
Nic Schmitt	2002-06	114	4862	42.6
Brent Bowden	2007-09	214	9022	42.2
George Roberts	1976-77	128	5345	41.8
Dave Smigelsky	1978-80	172	7065	41.1
Jimmy Kibble	1996-99	180	7372	41.0
Jack Williams	1951-53	157	6229	39.7
Vinnie Burns	2001-04	237	9387	39.6
Robbie Colley	1991-94	169	6676	39.5
Jack Simcsak	1968-70	210	8257	39.3
Andy Hromyak	1970-72	115	4513	39.2
David Cox	1982-85	173	6785	39.2
Bruce McDaniel	1972-75	171	6675	39.0
Bill Renner	1981-82	141	5492	39.0
Gene Fisher	1965-67	205	7840	38.2

(Minimum 100 punts)



1

## YEAR-BY-YEAR PUNTING LEADERS

Year	Player N	lo. Punts	Avg.	Year	Player	No. Punts	Avg.
1952	Jack Williams		40.7	1982	Bill Renner.		38.6
1953	Jack Williams	30	40.9	1983	David Cox	61	41.0
1954	Tom Petty	40	35.6	1984	David Cox		41.9
1955	Bobby Wolfender	n 29	39.9	1985	David Cox		34.9
1956	Bobby Wolfender	n 30	37.3	1986	Tony Romero	47	36.0
1957	Bobby Conner			1987	Tony Romero		37.9
1958	Carroll Dale		33.6	1988	Kelly Fitzger	ald 39	36.7
1959	Carroll Dale		32.8	1989	Chris Baucia	77	37.5
1960	Terry Strock	47	37.2	1990	Chris Baucia		38.5
1961	Terry Strock	35	36.5	1991	Jack Wiltshi	e 55	37.2
1962	Jake Adams	25	38.8	1992		y 57	
1963	Bob Schweickert	45	39.1	1993	Robbie Colle	y51	38.4
1964	Bob Schweickert			1994		y 57	
1965	Gene Fisher			1995		s 61	
1966	Gene Fisher			1996	Jimmy Kibbl	e 32	37.3
1967	Gene Fisher			1997	Jimmy Kibbl	e50	45.1
1968	Jack Simcsak			1998		e52	
1969	Jack Simcsak		41.2	1999	Jimmy Kibbl	e46	38.4
1970	Jack Simcsak			2000		ee 44	
1971	Andy Hromyak			2001			
1972	Andy Hromyak			2002		64	
1973	Bruce McDaniel.			2003			
1974	Bruce McDaniel.			2004			
1975	Bruce McDaniel.			2005			
1976	George Roberts .			2006		61	
1977	George Roberts .			2007		n 88	
1978	Dave Smigelsky.			2008		n 69	
1979	Dave Smigelsky.			2009		n 57	
1980	Dave Smigelsky.			2010		ers 60	
1981	Bill Renner		39.5	2012	Michael Brar	thover 25	36.6

## TEAM DEFENSE

#### GAME HIGHS & LOWS SINCE 1950

<b>GAME HIGHS</b>				
TOTAL DEFENSE		west	Most	h. W.m. 9 Mars. 1071
Plays	37	by Richmond, 1963 West Virginia, 1966	100	by Wm. & Mary, 1971 Ohio,1971 &
		west virginia, 1900		Syracuse, 2002
Yards Allowed	35	vs. Duke, 2005	833	vs. Alabama, 1973
TDs	55	151 Dane, 2005		by Alabama, 1973
RUSHING DEFENSE				
Rushing Attempts	16	by East Carolina, 2011	78	by Wake Forest, 1971
Yards Allowed	(-28)	vs. Tampa, 1967	748	vs. Alabama, 1973
		Arkansas St., 1997		
TDs			9	by Alabama, 1973
PASS DEFENSE				1 61 0007
Passing Attempts		by Clemson, 1956		by Clemson, 2007
Completions		six times		by Clemson, 2007
Yards Allowed	0	vs. Clemson, 1950	498	vs. Maryland, 1993
TDs		West Virginia, 1957	6	by Vanderbilt, 1982
PUNT RETURNS			0	by valuerbitt, 1902
Returns	0	numerous times	9	by Syracuse, 1988
Yards Allowed		vs. East Carolina, 2011		vs. Maryland, 1950
TDs	• •			numerous times
KICKOFF RETURNS				
Returns		four times	9	several times
Yards Allowed	(-1)	vs. Wake Forest, 1979	205	vs. Houston, 1973
				Fla. State, 1974
TDs			1	numerous times
FIRST DOWNS	,	Dependencia 1055	27	
FDs Allowed Rushing FDs Allowed		vs. Pennsylvania, 1955		vs. Wm. & Mary, 1971 vs. Alabama, 1973
Passing FDs Allowed		vs. Maryland, 2008 10 times		vs. East Carolina, 1975
FDs by Penalty		numerous times		by Villanova, 1970
FUMBLES	0	numerous times	0	by vittanova, 1970
Fumbles Caused			11	vs. Fla. State, 1958
Fumbles Recovered				several times
SEASON HIGH	IS & I	LOWS SINCE 1950		
TOTAL DEFENSE	Fev	west	Most	
Plays		in 1954 (9 games)	960	in 2007 (14 games <b>)</b>
		in 1955 (10 games)		
Yards Allowed		in 1997 (11 games)	F 400	· 4072 (44 · · · · · )
Talus Allowed		in 1954 (9 games)	5,130	in 1973 (11 games)
	2,108	in 1957 (10 games)	5,130	in 1975 (11 games)
	2,108 2,401	in 1957 (10 games) in 1980 (11 games)		
Yards Per Game	2,108 2,401 210.8	in 1957 (10 games) in 1980 (11 games) in 1957 (10 games)		in 1973
Yards Per Game	2,108 2,401 210.8 218.3	in 1957 (10 games) in 1980 (11 games) in 1957 (10 games) in 1980 (11 games)	466.9	in 1973
	2,108 2,401 210.8 218.3 3.30	in 1957 (10 games) in 1980 (11 games) in 1957 (10 games)	466.9	
Yards Per Game	2,108 2,401 210.8 218.3 3.30	in 1957 (10 games) in 1980 (11 games) in 1957 (10 games) in 1980 (11 games) in 1966 (10 games)	466.9	in 1973
Yards Per Game Yards Per Play	2,108 2,401 210.8 218.3 3.30 3.34 363	in 1957 (10 games) in 1980 (11 games) in 1957 (10 games) in 1980 (11 games) in 1966 (10 games) in 1984 (11 games) in 1966 (10 games)	466.9 6.3	in 1973
Yards Per Game Yards Per Play <b>RUSHING DEFENSE</b> Rushing Attempts	2,108 2,401 210.8 218.3 3.30 3.34 363 367	in 1957 (10 games) in 1980 (11 games) in 1957 (10 games) in 1980 (11 games) in 1980 (11 games) in 1986 (10 games) in 1984 (11 games) in 1983 (11 games)	466.9 6.3 610	in 1973 in 1973 in 1973 (11 games)
Yards Per Game Yards Per Play <b>RUSHING DEFENSE</b> Rushing Attempts Yards Allowed	2,108 2,401 210.8 218.3 3.30 3.34 363 367 544	in 1957 (10 games) in 1980 (11 games) in 1957 (10 games) in 1960 (11 games) in 1966 (10 games) in 1984 (11 games) in 1966 (10 games) in 1983 (11 games) in 1982 (11 games)	466.9 6.3 610 3,453	in 1973 in 1973 in 1973 (11 games) in 1973
Yards Per Game Yards Per Play <b>RUSHING DEFENSE</b> Rushing Attempts Yards Allowed Yards Per Game	2,108 2,401 210.8 218.3 3.30 3.34 363 367 544 49.5	in 1957 (10 games) in 1980 (11 games) in 1957 (10 games) in 1980 (11 games) in 1986 (10 games) in 1984 (11 games) in 1983 (11 games) in 1983 (11 games) in 1982 (11 games)	466.9 6.3 610 3,453 313.9	in 1973 in 1973 in 1973 (11 games) in 1973 in 1973
Yards Per Game Yards Per Play <b>RUSHING DEFENSE</b> Rushing Attempts Yards Allowed Yards Per Game Yards Per Carry	2,108 2,401 210.8 218.3 3.30 3.34 363 367 544 49.5 1.4	in 1957 (10 games) in 1980 (11 games) in 1957 (10 games) in 1980 (11 games) in 1980 (11 games) in 1984 (11 games) in 1984 (11 games) in 1983 (11 games) in 1982 (11 games) in 1982 (11 games) in 1982 (11 games)	466.9 6.3 610 3,453 313.9 5.7	in 1973 in 1973 in 1973 (11 games) in 1973 in 1973 in 1973 in 1973
Yards Per Game Yards Per Play <b>RUSHING DEFENSE</b> Rushing Attempts Yards Allowed Yards Per Game	2,108 2,401 210.8 218.3 3.30 3.34 363 367 544 49.5 1.4	in 1957 (10 games) in 1980 (11 games) in 1957 (10 games) in 1960 (11 games) in 1966 (10 games) in 1984 (11 games) in 1983 (11 games) in 1982 (11 games) in 1982 (11 games) in 1982 (11 games) in 1988 (10 games)	466.9 6.3 610 3,453 313.9 5.7	in 1973 in 1973 in 1973 (11 games) in 1973 in 1973
Yards Per Game Yards Per Play <b>RUSHING DEFENSE</b> Rushing Attempts Yards Allowed Yards Per Game Yards Per Carry TDs Rushing	2,108 2,401 210.8 218.3 3.30 3.34 363 367 544 49.5 1.4	in 1957 (10 games) in 1980 (11 games) in 1957 (10 games) in 1980 (11 games) in 1980 (11 games) in 1984 (11 games) in 1984 (11 games) in 1983 (11 games) in 1982 (11 games) in 1982 (11 games) in 1982 (11 games)	466.9 6.3 610 3,453 313.9 5.7	in 1973 in 1973 in 1973 (11 games) in 1973 in 1973 in 1973 in 1973
Yards Per Game Yards Per Play <b>RUSHING DEFENSE</b> Rushing Attempts Yards Allowed Yards Per Game Yards Per Carry TDs Rushing <b>PASS DEFENSE</b>	2,108 2,401 210.8 218.3 3.30 3.34 363 367 544 49.5 1.4 2	in 1957 (10 games) in 1980 (11 games) in 1957 (10 games) in 1960 (11 games) in 1966 (10 games) in 1984 (11 games) in 1983 (11 games) in 1982 (11 games)	466.9 6.3 610 3,453 313.9 5.7 37	in 1973 in 1973 in 1973 (11 games) in 1973 in 1973 in 1973 in 1973 in 1973
Yards Per Game Yards Per Play <b>RUSHING DEFENSE</b> Rushing Attempts Yards Allowed Yards Per Game Yards Per Carry TDs Rushing	2,108 2,401 210.8 218.3 3.30 3.34 363 367 544 49.5 1.4 2 108	in 1957 (10 games) in 1980 (11 games) in 1987 (10 games) in 1980 (11 games) in 1986 (10 games) in 1984 (11 games) in 1983 (11 games) in 1982 (11 games)	466.9 6.3 610 3,453 313.9 5.7 37	in 1973 in 1973 in 1973 (11 games) in 1973 in 1973 in 1973 in 1973
Yards Per Game Yards Per Play <b>RUSHING DEFENSE</b> Rushing Attempts Yards Allowed Yards Per Game Yards Per Carry TDs Rushing <b>PASS DEFENSE</b>	2,108 2,401 210.8 218.3 3.30 3.34 363 367 544 49.5 1.4 2 108 177	in 1957 (10 games) in 1980 (11 games) in 1957 (10 games) in 1960 (11 games) in 1966 (10 games) in 1984 (11 games) in 1983 (11 games) in 1982 (11 games)	466.9 6.3 610 3,453 313.9 5.7 37 518	in 1973 in 1973 in 1973 (11 games) in 1973 in 1973 in 1973 in 1973 in 1973
Yards Per Game Yards Per Play <b>RUSHING DEFENSE</b> Rushing Attempts Yards Allowed Yards Per Game Yards Per Carry TDs Rushing <b>PASS DEFENSE</b> Passing Attempts Completions	2,108 2,401 210.8 218.3 3.30 3.34 363 367 544 49.5 1.4 2 108 177 38 87	in 1957 (10 games) in 1980 (11 games) in 1987 (10 games) in 1967 (10 games) in 1966 (10 games) in 1984 (11 games) in 1983 (11 games) in 1982 (11 games) in 1957 (10 games) in 1952 (11 games) in 1952 (11 games)	466.9 6.3 610 3,453 313.9 5.7 37 518	in 1973 in 1973 in 1973 (11 games) in 1973 in 1973 in 1973 in 1973 in 1973 in 1973 in 1973
Yards Per Game Yards Per Play <b>RUSHING DEFENSE</b> Rushing Attempts Yards Allowed Yards Per Game Yards Per Carry TDs Rushing <b>PASS DEFENSE</b> Passing Attempts	2,108 2,401 210.8 218.3 3.30 3.34 363 367 544 49.5 1.4 49.5 1.4 2 108 177 38 87 485	in 1957 (10 games) in 1980 (11 games) in 1980 (11 games) in 1980 (11 games) in 1980 (11 games) in 1984 (11 games) in 1984 (11 games) in 1983 (11 games) in 1982 (11 games) in 1957 (10 games) in 1957 (10 games) in 1957 (11 games) in 1957 (11 games) in 1957 (11 games) in 1957 (11 games) in 1957 (10 games) in 1957 (10 games) in 1957 (10 games) in 1957 (10 games)	466.9 6.3 610 3,453 313.9 5.7 37 518 277	in 1973 in 1973 in 1973 (11 games) in 1973 in 1973 in 1973 in 1973 in 1973 in 1973 in 1973
Yards Per Game Yards Per Play <b>RUSHING DEFENSE</b> Rushing Attempts Yards Allowed Yards Per Game Yards Per Carry TDs Rushing <b>PASS DEFENSE</b> Passing Attempts Completions Yards Allowed	2,108 2,401 210.8 218.3 3.30 3.34 363 363 363 544 49.5 1.4 2 108 177 38 877 485 1,064	in 1957 (10 games) in 1980 (11 games) in 1987 (10 games) in 1980 (11 games) in 1980 (11 games) in 1984 (11 games) in 1984 (11 games) in 1983 (11 games) in 1982 (11 games) in 1982 (11 games) in 1982 (11 games) in 1982 (11 games) in 1957 (10 games) in 1952 (11 games) in 1952 (11 games)	466.9 6.3 610 3,453 313.9 5.7 37 518 277 3,009	in 1973 in 1973 in 1973 (11 games) in 1973 in 1973 in 1973 in 1973 in 1973 in 2007 (14 games) in 2007 (14 games) in 2003
Yards Per Game Yards Per Play <b>RUSHING DEFENSE</b> Rushing Attempts Yards Allowed Yards Per Game Yards Per Carry TDs Rushing <b>PASS DEFENSE</b> Passing Attempts Completions	2,108 2,401 210.8 218.3 3.30 3.34 363 367 544 49.5 1.4 2 108 177 38 87 485 1,064 48.5	in 1957 (10 games) in 1980 (11 games) in 1957 (10 games) in 1957 (10 games) in 1980 (11 games) in 1986 (10 games) in 1984 (11 games) in 1983 (11 games) in 1982 (11 games) in 1957 (10 games)	466.9 6.3 610 3,453 313.9 5.7 37 518 277 3,009	in 1973 in 1973 in 1973 (11 games) in 1973 in 1973 in 1973 in 1973 in 1973 in 2007 (14 games) in 2007 (14 games)
Yards Per Game Yards Per Play RUSHING DEFENSE Rushing Attempts Yards Allowed Yards Per Game Yards Per Carry TDs Rushing PASS DEFENSE Passing Attempts Completions Yards Allowed Yards Per Game	2,108 2,401 210.8 3.30 3.34 363 367 544 49.5 1.4 2 108 177 38 87 485 1,064 48.5 96.7	in 1957 (10 games) in 1980 (11 games) in 1957 (10 games) in 1957 (10 games) in 1966 (10 games) in 1984 (11 games) in 1983 (11 games) in 1983 (11 games) in 1982 (11 games) in 1982 (11 games) in 1982 (11 games) in 1982 (11 games) in 1957 (10 games) in 1952 (11 games) in 1952 (11 games) in 1952 (11 games)	466.9 6.3 610 3,453 313.9 5.7 37 518 277 3,009 251.0	in 1973 in 1973 in 1973 (11 games) in 1973 in 1973 in 1973 in 1973 in 2007 (14 games) in 2007 (14 games) in 2003 in 1993 (11 games)
Yards Per Game Yards Per Play <b>RUSHING DEFENSE</b> Rushing Attempts Yards Allowed Yards Per Game Yards Per Carry TDs Rushing <b>PASS DEFENSE</b> Passing Attempts Completions Yards Allowed	2,108 2,401 210.8 218.3 3.30 3.34 363 367 544 49.5 1.4 2 108 177 38 87 485 1,064 48.5 96.7 4.5	in 1957 (10 games) in 1980 (11 games) in 1980 (11 games) in 1967 (10 games) in 1966 (10 games) in 1984 (11 games) in 1984 (11 games) in 1983 (11 games) in 1982 (11 games) in 1982 (11 games) in 1982 (11 games) in 1982 (11 games) in 1957 (10 games) in 1957 (11 games) in 1957 (10 games) in 1957 (11 games) in 1957 (11 games) in 1957 (10 games) in 1957 (10 games)	466.9 6.3 610 3,453 313.9 5.7 37 518 277 3,009 251.0	in 1973 in 1973 in 1973 (11 games) in 1973 in 1973 in 1973 in 1973 in 1973 in 2007 (14 games) in 2007 (14 games) in 2003
Yards Per Game Yards Per Play <b>RUSHING DEFENSE</b> Rushing Attempts Yards Allowed Yards Per Game Yards Per Carry TDS Rushing <b>PASS DEFENSE</b> Passing Attempts Completions Yards Allowed Yards Per Game Yards Per Attempt	2,108 2,401 210.8 218.3 3.30 3.34 363 363 363 363 364 49.5 1.4 2 108 177 38 87 485 1,064 48.5 96.7 4.5 5.16	in 1957 (10 games) in 1980 (11 games) in 1980 (11 games) in 1980 (11 games) in 1980 (11 games) in 1984 (11 games) in 1984 (11 games) in 1983 (11 games) in 1982 (11 games) in 1957 (10 games) in 1951 (11 games)	466.9 6.3 610 3,453 313.9 5.7 37 518 277 3,009 251.0 8.3	in 1973 in 1973 in 1973 (11 games) in 1973 in 1973 in 1973 in 1973 in 2007 (14 games) in 2007 (14 games) in 2003 in 1993 (11 games) in 1973 (11 games)
Yards Per Game Yards Per Play RUSHING DEFENSE Rushing Attempts Yards Allowed Yards Per Game Yards Per Carry TDs Rushing PASS DEFENSE Passing Attempts Completions Yards Allowed Yards Per Game	2,108 2,401 210.8 3.30 3.34 363 367 544 49.5 1.4 49.5 1.4 49.5 1.4 48.5 96.7 4.5 5.166 10.0	in 1957 (10 games) in 1980 (11 games) in 1957 (10 games) in 1957 (10 games) in 1980 (11 games) in 1980 (11 games) in 1984 (11 games) in 1983 (11 games) in 1982 (11 games) in 1957 (10 games) in 1957 (10 games) in 1952 (11 games) in 1957 (10 games) in 2001 (11 games) in 2001 (11 games) in 1962 (10 games)	466.9 6.3 610 3,453 313.9 5.7 37 518 277 3,009 251.0 8.3	in 1973 in 1973 in 1973 (11 games) in 1973 in 1973 in 1973 in 1973 in 2007 (14 games) in 2007 (14 games) in 2003 in 1993 (11 games)
Yards Per Game Yards Per Play RUSHING DEFENSE Rushing Attempts Yards Allowed Yards Per Game Yards Per Carry TDs Rushing PASS DEFENSE Passing Attempts Completions Yards Allowed Yards Per Game Yards Per Attempt Yards Per Attempt	2,108 2,401 210.8 3.30 3.34 363 367 544 49.5 1.4 2 108 177 38 87 485 1,064 48.5 96.7 4.5 5.16 10.0 10.35	in 1957 (10 games) in 1980 (11 games) in 1957 (10 games) in 1957 (10 games) in 1980 (11 games) in 1986 (10 games) in 1984 (11 games) in 1983 (11 games) in 1982 (11 games) in 1957 (10 games) in 2006 (13 games)	466.9 6.3 610 3,453 313.9 5.7 37 518 277 3,009 251.0 8.3 16.0	in 1973 in 1973 in 1973 (11 games) in 1973 in 1973 in 1973 in 1973 in 2007 (14 games) in 2007 (14 games) in 2003 in 1993 (11 games) in 1973 (11 games) in 1973
Yards Per Game Yards Per Play <b>RUSHING DEFENSE</b> Rushing Attempts Yards Allowed Yards Per Game Yards Per Carry TDS Rushing <b>PASS DEFENSE</b> Passing Attempts Completions Yards Allowed Yards Per Game Yards Per Attempt	2,108 2,401 210.8 218.3 3.30 3.34 363 367 544 49.5 1.4 2 108 107 38 87 485 1,064 485 5,166 10.0 10.35 2	in 1957 (10 games) in 1980 (11 games) in 1957 (10 games) in 1957 (10 games) in 1980 (11 games) in 1980 (11 games) in 1984 (11 games) in 1983 (11 games) in 1982 (11 games) in 1957 (10 games) in 1957 (10 games) in 1952 (11 games) in 1957 (10 games) in 2001 (11 games) in 2001 (11 games) in 1962 (10 games)	466.9 6.3 610 3,453 313.9 5.7 37 518 277 3,009 251.0 8.3 16.0 19	in 1973 in 1973 in 1973 (11 games) in 1973 in 1973 in 1973 in 1973 in 2007 (14 games) in 2007 (14 games) in 2003 in 1993 (11 games) in 1973 (11 games)
Yards Per Game Yards Per Play RUSHING DEFENSE Rushing Attempts Yards Allowed Yards Per Game Yards Per Carry TDs Rushing PASS DEFENSE Passing Attempts Completions Yards Allowed Yards Per Game Yards Per Attempt Yards Per Attempt	2,108 2,401 210.8 218.3 3.30 3.34 363 367 544 49.5 1.4 2 108 107 38 87 485 1,064 485 5,166 10.0 10.35 2	in 1957 (10 games) in 1980 (11 games) in 1987 (10 games) in 1997 (10 games) in 1986 (11 games) in 1984 (11 games) in 1984 (11 games) in 1983 (11 games) in 1982 (11 games) in 1957 (10 games) in 1962 (11 games) in 2006 (13 games) in 2006 (13 games) in 1963 (10 games)	466.9 6.3 610 3,453 313.9 5.7 37 518 277 3,009 251.0 8.3 16.0 19	in 1973 in 1973 in 1973 (11 games) in 1973 in 1973 in 1973 in 1973 in 2007 (14 games) in 2007 (14 games) in 2003 in 1993 (11 games) in 1973 (11 games) in 1973
Yards Per Game Yards Per Play RUSHING DEFENSE Rushing Attempts Yards Allowed Yards Per Game Yards Per Carry TDs Rushing PASS DEFENSE Passing Attempts Completions Yards Allowed Yards Per Game Yards Per Attempt Yards Per Attempt	2,108 2,401 210.8 3.30 3.34 363 367 544 49.5 1.4 2 108 177 38 87 485 1,064 48.5 96.7 4.5 5.166 10.0 10.35 2 6 35.2	in 1957 (10 games) in 1980 (11 games) in 1957 (10 games) in 1957 (10 games) in 1960 (11 games) in 1984 (11 games) in 1984 (11 games) in 1983 (11 games) in 1982 (11 games) in 1952 (11 games) in 1957 (10 games) in 1963 (11 games) in 1963 (11 games) in 1953 (11 games) in 1953 (11 games) in 1953 (11 games) in 1953 (11 games) in 1957 (10 games)	466.9 6.3 610 3,453 313.9 5.7 37 518 277 3,009 251.0 8.3 16.0 19	in 1973 in 1973 in 1973 (11 games) in 1973 in 1973 in 1973 in 1973 in 2007 (14 games) in 2007 (14 games) in 2003 in 1993 (11 games) in 1973 (11 games) in 1973
Yards Per Game Yards Per Play RUSHING DEFENSE Rushing Attempts Yards Allowed Yards Per Game Yards Per Carry TDs Rushing PASS DEFENSE Passing Attempts Completions Yards Allowed Yards Per Game Yards Per Game Yards Per Attempt Yards Per Completion TDs Passing Completion Pct.	2,108 2,401 210.8 3.30 3.34 363 367 544 49.5 1.4 2 108 177 38 87 485 1,064 48.5 96.7 4.5 5.166 10.0 10.35 2 6 35.2	in 1957 (10 games) in 1980 (11 games) in 1957 (10 games) in 1957 (10 games) in 1980 (11 games) in 1986 (10 games) in 1984 (11 games) in 1983 (11 games) in 1982 (11 games) in 1952 (11 games) in 1957 (10 games) in 1957 (10 games) in 1952 (11 games) in 1957 (10 games) in 1957 (10 games) in 1952 (11 games) in 1957 (10 games) in 1952 (11 games) in 1957 (10 games) in 1956 (11 games) in 2001 (11 games) in 2006 (13 games) in 1976 1983 (11 games); 2006 (13 games)	466.9 6.3 610 3,453 313.9 5.7 37 518 277 3,009 251.0 8.3 16.0 19	in 1973 in 1973 in 1973 (11 games) in 1973 (11 games) in 1973 in 1973 in 1973 in 2007 (14 games) in 2007 (14 games) in 2003 in 1993 (11 games) in 1973 (11 games) in 1973 in 2003 & 2010
Yards Per Game Yards Per Play RUSHING DEFENSE Rushing Attempts Yards Allowed Yards Per Game Yards Per Carry TDs Rushing PASS DEFENSE Passing Attempts Completions Yards Allowed Yards Per Game Yards Per Game Yards Per Attempt Yards Per Attempt TDs Passing Completion Pct.	$\begin{array}{c} 2,108\\ 2,401\\ 210.8\\ 218.3\\ 3.30\\ 3.34\\ \end{array}\\ \begin{array}{c} 363\\ 367\\ 544\\ 49.5\\ 1.4\\ 2\\ \end{array}\\ \begin{array}{c} 108\\ 107\\ 38\\ 87\\ 485\\ 1.064\\ 48.5\\ 96.7\\ 4.5\\ 5.16\\ 10.0\\ 10.35\\ 2\\ 6\\ \end{array}$	in 1957 (10 games) in 1980 (11 games) in 1980 (11 games) in 1980 (11 games) in 1986 (10 games) in 1984 (11 games) in 1984 (11 games) in 1983 (11 games) in 1982 (11 games) in 1957 (10 games) in 2001 (11 games) in 2006 (13 games) in 1965 (10 games) in 1975 & 1983 (11 games); 2006 (13 games) in 1957 (10 games) in 1957	466.9 6.3 610 3,453 313.9 5.7 37 518 277 3,009 251.0 8.3 16.0 19 5 60.2	in 1973 in 1973 in 1973 (11 games) in 1973 (11 games) in 1973 in 1973 in 1973 in 2007 (14 games) in 2007 (14 games) in 2003 in 1993 (11 games) in 1973 (11 games) in 1973 in 2003 & 2010 in 2003 (13 games)
Yards Per Game Yards Per Play RUSHING DEFENSE Rushing Attempts Yards Allowed Yards Per Game Yards Per Carry TDs Rushing PASS DEFENSE Passing Attempts Completions Yards Allowed Yards Per Game Yards Per Game Yards Per Attempt Yards Per Completion TDs Passing Completion Pct.	2,108 2,401 210.8 218.3 3.30 3.34 363 367 544 49.5 1.4 49.5 1.4 49.5 1.4 49.5 1.4 49.5 1.4 48.5 96.7 4.5 5.16 10.0 10.35 2 6 35.2 43.0 75	in 1957 (10 games) in 1980 (11 games) in 1957 (10 games) in 1957 (10 games) in 1960 (11 games) in 1984 (11 games) in 1984 (11 games) in 1983 (11 games) in 1982 (11 games) in 1952 (11 games) in 1957 (10 games) in 2057 (11 games) in 2057 (11 games) in 2061 (11 games) in 2006 (13 games) in 1957 (10 g	466.9 6.3 610 3,453 313.9 5.7 37 518 277 3,009 251.0 8.3 16.0 19 5 60.2 430	in 1973 in 1973 in 1973 (11 games) in 1973 (11 games) in 1973 in 1973 in 1973 in 1973 in 2007 (14 games) in 2007 (14 games) in 2003 in 1993 (11 games) in 1973 (11 games) in 1973 in 2003 & 2010 in 2003 (13 games) in 1950 (10 games)
Yards Per Game Yards Per Play RUSHING DEFENSE Rushing Attempts Yards Allowed Yards Per Game Yards Per Carry TDs Rushing PASS DEFENSE Passing Attempts Completions Yards Allowed Yards Per Game Yards Per Game Yards Per Attempt Yards Per Attempt TDs Passing Completion Pct.	$\begin{array}{c} 2,108\\ 2,401\\ 210.8\\ 218.3\\ 3.30\\ 3.34\\ 363\\ 367\\ 544\\ 49.5\\ 1.4\\ 49.5\\ 1.4\\ 2\\ 108\\ 177\\ 38\\ 87\\ 485\\ 1,064\\ 48.5\\ 96.7\\ 4.5\\ 5.166\\ 10.0\\ 10.35\\ 2\\ 6\\ 35.2\\ 43.0\\ 75\\ 90\end{array}$	in 1957 (10 games) in 1980 (11 games) in 1957 (10 games) in 1957 (10 games) in 1980 (11 games) in 1980 (11 games) in 1984 (11 games) in 1984 (11 games) in 1982 (11 games) in 1957 (10 games) in 1963 (10 games) in 1957 (10 g	466.9 6.3 610 3,453 313.9 5.7 37 518 277 3,009 251.0 8.3 16.0 19 5 60.2 430	in 1973 in 1973 in 1973 (11 games) in 1973 (11 games) in 1973 in 1973 in 1973 in 2007 (14 games) in 2007 (14 games) in 2003 in 1993 (11 games) in 1973 (11 games) in 1973 in 2003 & 2010 in 2003 (13 games)
Yards Per Game Yards Per Play RUSHING DEFENSE Rushing Attempts Yards Allowed Yards Per Game Yards Per Carry TDs Rushing PASS DEFENSE Passing Attempts Completions Yards Allowed Yards Per Game Yards Per Game Yards Per Attempt Yards Per Completion TDs Passing Completion Pct. SCORING DEFENSE Points Allowed	2,108 2,401 210.8 218.3 3.30 3.34 363 367 544 49.5 1.4 2 108 177 38 87 485 1,064 48.5 96.7 4.5 5.16 10.0 10.35 2 6 35.2 43.0 10.35 90,0 91	in 1957 (10 games) in 1980 (11 games) in 1957 (10 games) in 1957 (10 games) in 1980 (11 games) in 1986 (10 games) in 1984 (11 games) in 1983 (11 games) in 1982 (11 games) in 1957 (10 games) in 1963 (10 games) in 1963 (10 games) in 1957 (10 games) in 1955 (10 games) in 1955 (10 games) in 1954 (9 games) in 1954 (9 games) in 1953 (11 games)	466.9 6.3 610 3,453 313.9 5.7 37 518 277 3,009 251.0 8.3 16.0 19 60.2 430 380	in 1973 in 1973 in 1973 (11 games) in 1973 (11 games) in 1973 in 1973 in 1973 in 2007 (14 games) in 2007 (14 games) in 2003 (11 games) in 1973 (11 games) in 1973 in 2003 & 2010 in 2003 (13 games) in 1950 (10 games) in 1973 (11 games)
Yards Per Game Yards Per Play RUSHING DEFENSE Rushing Attempts Yards Allowed Yards Per Game Yards Per Carry TDs Rushing PASS DEFENSE Passing Attempts Completions Yards Allowed Yards Per Game Yards Per Game Yards Per Attempt Yards Per Attempt TDs Passing Completion Pct.	2,108 2,401 210.8 218.3 3.30 3.34 363 367 544 49.5 1.4 2 108 177 38 87 485 1,064 48.5 96.7 4.5 5.16 10.0 10.35 2 6 35.2 43.0 10.35 90,0 91	in 1957 (10 games) in 1980 (11 games) in 1957 (10 games) in 1957 (10 games) in 1980 (11 games) in 1980 (11 games) in 1984 (11 games) in 1984 (11 games) in 1982 (11 games) in 1957 (10 games) in 1963 (10 games) in 1957 (10 g	466.9 6.3 610 3,453 313.9 5.7 37 518 277 3,009 251.0 8.3 16.0 19 60.2 430 380 43.0	in 1973 in 1973 in 1973 (11 games) in 1973 (11 games) in 1973 in 1973 in 1973 in 2007 (14 games) in 2007 (14 games) in 2007 (14 games) in 2003 in 1993 (11 games) in 1973 in 2003 & 2010 in 2003 (13 games) in 1950 (10 games) in 1950 (10 games) in 1950 (10 games)
Yards Per Game Yards Per Play RUSHING DEFENSE Rushing Attempts Yards Allowed Yards Per Game Yards Per Carry TDs Rushing PASS DEFENSE Passing Attempts Completions Yards Allowed Yards Per Game Yards Per Game Yards Per Attempt Yards Per Completion TDs Passing Completion Pct. SCORING DEFENSE Points Allowed	2,108 2,401 210.8 218.3 3.30 3.34 363 367 544 49.5 1.4 2 108 177 38 87 485 1,064 48.5 5.16 10.0 10.35 5.16 10.0 10.35 2 6 35.2 43.0 75 90 91 8.27	in 1957 (10 games) in 1980 (11 games) in 1980 (11 games) in 1967 (10 games) in 1966 (10 games) in 1984 (11 games) in 1984 (11 games) in 1982 (11 games) in 1957 (10 games) in 1962 (11 games) in 1962 (11 games) in 1963 (10 games) in 1964 (10 games) in 1966 (10 games) in 1983 (11 games) in 1983	466.9 6.3 610 3,453 313.9 5.7 37 518 277 3,009 251.0 8.3 16.0 19 60.2 430 380 43.0 34.5	in 1973 in 1973 in 1973 (11 games) in 1973 (11 games) in 1973 in 1973 in 1973 in 1973 in 2007 (14 games) in 2007 (14 games) in 2007 (14 games) in 2003 (11 games) in 1973 (11 games) in 1973 in 2003 & 2010 in 2003 (13 games) in 1950 (10 games) in 1950 (10 games) in 1973 (11 games)
Yards Per Game Yards Per Play RUSHING DEFENSE Rushing Attempts Yards Allowed Yards Per Game Yards Per Carry TDS Rushing PASS DEFENSE Passing Attempts Completions Yards Allowed Yards Per Game Yards Per Completion TDS Passing Completion Pct. SCORING DEFENSE Points Allowed	2,108 2,401 210.8 218.3 3.30 3.34 363 367 544 49.5 1.4 2 108 177 38 87 485 1,064 48.5 5.16 10.0 10.35 5.16 10.0 10.35 2 6 35.2 43.0 75 90 91 8.27	in 1957 (10 games) in 1980 (11 games) in 1957 (10 games) in 1957 (10 games) in 1980 (11 games) in 1980 (11 games) in 1984 (11 games) in 1984 (11 games) in 1982 (11 games) in 1952 (11 games) in 1957 (10 games) in 2006 (13 games) in 1957 (10 games) in 1957 (10 games) in 1957 (10 games) in 1957 (10 games) in 1963 (11 games) in 1957 (10 games) in 1954 (11 games) in 1954 (11 games) in 1983 in 1983 in 1954 (9 games)	466.9 6.3 610 3,453 313.9 5.7 37 518 277 3,009 251.0 8.3 16.0 19 60.2 430 380 43.0 34.5	in 1973 in 1973 in 1973 (11 games) in 1973 (11 games) in 1973 in 1973 in 1973 in 2007 (14 games) in 2007 (14 games) in 2007 (14 games) in 2003 in 1993 (11 games) in 1973 in 2003 & 2010 in 2003 (13 games) in 1950 (10 games) in 1950 (10 games) in 1950 (10 games)
Yards Per Game Yards Per Play RUSHING DEFENSE Rushing Attempts Yards Allowed Yards Per Game Yards Per Carry TDS Rushing PASS DEFENSE Passing Attempts Completions Yards Allowed Yards Per Game Yards Per Completion TDS Passing Completion Pct. SCORING DEFENSE Points Allowed	2,108 2,401 210.8 218.3 3.30 3.34 363 367 544 49.5 1.4 2 108 177 38 87 485 1,064 48.5 5.16 10.0 10.35 5.16 10.0 10.35 2 6 35.2 43.0 75 90 91 8.27	in 1957 (10 games) in 1980 (11 games) in 1980 (11 games) in 1967 (10 games) in 1966 (10 games) in 1984 (11 games) in 1984 (11 games) in 1982 (11 games) in 1957 (10 games) in 1962 (11 games) in 1962 (11 games) in 1963 (10 games) in 1964 (10 games) in 1966 (10 games) in 1983 (11 games) in 1983	466.9 6.3 610 3,453 313.9 5.7 37 518 277 3,009 251.0 8.3 16.0 19 60.2 430 380 43.0 34.5 52	in 1973 in 1973 in 1973 (11 games) in 1973 (11 games) in 1973 in 1973 in 1973 in 1973 in 2007 (14 games) in 2007 (14 games) in 2007 (14 games) in 2003 (11 games) in 1973 (11 games) in 1973 in 2003 & 2010 in 2003 (13 games) in 1950 (10 games) in 1950 (10 games) in 1973 (11 games)

## TACKLING RECORDS SINCE 1974

MOST TACKLES		
Game:	30	lb Rick Razzano vs. Kentucky1977
Season:	177	lb Rick Razzano1975
		dt Scott Hill1987
Career:	634	lb Rick Razzano 1974-77
MOST UNASSIS	TED TACK	KLES
Game:	21	lb Rick Razzano vs. Richmond1975
Season:	102	lb Rick Razzano1975
Career:	368	lb Rick Razzano 1974-77
MOST ASSISTE	D TACKLE	S
Game:	15	lb Ashley Lee vs. Richmond1981
		lb Mike Johnson vs. Miami (Fla.)1982
Season:	110	dt Scott Hill1987
Career:	266	lb Rick Razzano 1974-77
MOST QUARTER	RBACK SA	скѕ
Game:	4	dt Bruce Smith vs. Duke1983
		dt Bruce Smith vs. Wm. & Mary1984
		de Morgan Roane vs. Wm. & Mary1985
Season:	22	dt Bruce Smith1983
Career:	46	dt Bruce Smith 1981-84
MOST TACKLES	FOR LOS	S (INCLUDES SACKS)
Season:	31	dt Bruce Smith

#### Saacon 31 dt Bruce Smith ...

Jeason.	51	at blace shifth	1905
Career:	71	dt Bruce Smith 1983	1-84

## YEAR-BY-YEAR LEADERS

1974	lb Rick Razzano165	1993	lb Ken Brown113
1975	lb Rick Razzano177	1994	lb George DelRicco130
1976	lb Rick Razzano140	1995	lb George DelRicco137
1977	lb Rick Razzano152	1996	olb Brandon Semones 88
1978	lb Chip Keatley102	1997	ilb Steve Tate104
1979	lb Chris Cosh 86	1998	ilb Jamel Smith 99
1980	lb Ashley Lee	1999	ilb Jamel Smith 89
1981	lb Ashley Lee146	2000	ilb Ben Taylor103
1982	lb Mike Johnson148	2001	ilb Ben Taylor121
1983	lb Mike Johnson135	2002	ilb Mikal Baaqee112
1984	lb Vince Daniels113	2003	rov Michael Crawford131
1985	lb Paul Nelson103	2004	ilb Mikal Baaqee71
1986	lb Paul Nelson104	2005	ilb Vince Hall112
1987	dt Scott Hill177	2006	ilb Vince Hall128
1988	dt Horacio Moronta 81	2007	ilb Xavier Adibi115
1989	ilb Bobby Martin	2008	ilb Purnell Sturdivant 99
1990	olb Archie Hopkins	2009	olb Cody Grimm106
1991	de Wooster Pack 70	2010	ilb Bruce Taylor 91
1992	olb P.J. Preston 89	2011	fs Antone Exum 89
1992	ilb Melendez Byrd 89		

#### PUNT RETURNS Returns Allowed

PUNI KEIUKNS				
Returns Allowed	9	in 1999 (11 games <b>)</b>		in 1966 (10 games) in 1970 & 1988 (11 games)
Yards Allowed	36	in 1999 (11 games)	529	in 1952 (11 games)
Yards Per Return		in 1986 (11 games)		in 1974 (11 games)
TD Returns				in 1970 (11 games)*
				in 2008 (14 games)*
KICKOFF RETURNS				
Returns Allowed	19	in 1961 (9 games)	63	in 2007 (14 games)
	26	in 1968 (10 games)		in 2009 (13 games)
		in 1978 (11 games)		
Yards Allowed		in 1961 (9 games)	1,461	in 2010 (14 games)
		in 1953 (10 games)		
		in 1975 (11 games)		
Yards Per Return	15.3	in 1980 (11 games)		in 1968 (10 games)
				in 1970 (11 games)
TD Returns			1	numerous seasons
FIRST DOWNS				
FDs Allowed		in 1955 (10 games)	252	in 1971 (11 games)
		in 1980 (11 games)		• • • • • • • • • • • • • • • • • • • •
Rushing FDs Allowed		in 1967 (10 games)	151	in 1973 (11 games)
		in 1982 (11 games)	400	
Passing FDs Allowed		in 1957 (10 games)	138	in 2007 (14 games)
CDa hu Davaltu		in 1952 (11 games)	26	:= 1000 (11 =====)
FDs by Penalty FUMBLES	2	in 1952 (11 games)	20	in 1988 (11 games)
Opp. Fumbles	1/	in 1992, 1997, 2000, 2010	/0	in 107E (11 games)
Fumbles Recovered		in 2000 (11 games)		in 1975 (11 games) in 1972 (11 games)
i unintes Recovered	0	in 2000 (11 games)	29	III 1975 (11 Games)

\*Does not include blocked punts.

s) s) s) s)

## INDIVIDUAL RECORDS

#### HIGHEST TOTAL OFFENSE GAMES (BY TECH)

516 (527 pass	, -11 rush)	.Don Strock vs. Houston	1972
495 (504 pass	, -9 rush)	.Bryan Randall vs. Syracuse	2002
390 (398 pass	, -8 rush)	.Bryan Randall vs. California	2003
386 (376 pass	, 10 rush)	.Don Strock vs. Ohio U	1971
386 (385 pass	, 1 rush)	.Don Strock vs. Wake Forest	1972
368 (304 pass	, 64 rush)	.Bryan Randall vs. Georgia Tech	2004
HIGHEST TOTAL (	OFFENSE GAMES (BY O	DPPONENT)	
	•	DPPONENT) .Scott Milanovich of Maryland	1993
516 (498 pass	, 18 rush)	,	
516 (498 pass 445 (448 pass	, 18 rush) , -3 rush)	.Scott Milanovich of Maryland	1993
516 (498 pass 445 (448 pass 428 (394 pass	, 18 rush) , -3 rush) , 34 rush)	.Scott Milanovich of Maryland .Glenn Foley of Boston College	1993 1986
516 (498 pass 445 (448 pass 428 (394 pass 396 (362 pass	, 18 rush) , -3 rush) , 34 rush) , 34 rush)	.Scott Milanovich of Maryland .Glenn Foley of Boston College .Todd Ellis of South Carolina	1993 1986 2010

#### HIGHEST PASSING GAMES (BY TECH)

527 (34 of 53)	Don Strock vs. Houston	1972
	Bryan Randall vs. Syracuse	
398 (24 of 34)	Bryan Randall vs. California	2003
385 (25 of 47)	Don Strock vs. Wake Forest	1972
376 (19 of 31)	Don Strock vs. Ohio U	1971
355 (20 of 40)	Don Strock vs. Oklahoma State	1972
HIGHEST PASSING GAMES	(BY OPPONENT)	
498 (29 of 52)	Scott Milanovich of Maryland	1993
448 (21 of 29)	Glenn Foley of Boston College	1993

#### 

#### MOST PASSING ATTEMPTS (BY TECH)

53 (34 for 527 yards)	Don Strock vs. Houston	1972
53 (27 for 339)	Sean Glennon vs. Georgia Tech	2006
52 (26 for 335)	Marcus Vick vs. Florida State	2005
50 (27 for 268)	Will Furrer vs. Oklahoma	1991
48 (22 for 276)	Don Strock vs. Florida State	1972
47 (25 for 385)	Don Strock vs. Wake Forest	1972
MOST PASSING ATTEMPTS (BY OPI	PONENT)	
66 (38 for 272 yards)	Cullen Harper of Clemson	2007
54 (28 for 269)	Dean May of Louisville	1983
53 (28 for 312)	Gary Pajcic of Florida State	1966
53 (22 for 272)	Todd Ellis of South Carolina	1988
52 (27 for 302)	Randy Joyce of Appalachian St	1981
52 (29 for 498)	Scott Milanovich of Maryland	1993
52 (25 for 285)	Matt Ryan of Boston College	2007
52 (33 for 305)	Matt Ryan of Boston College	2007

#### MOST PASSING COMPLETIONS (BY TECH)

34 (of 53, 527 yards)	Don Strock vs. Houston	1972
29 (of 44, 349)	Don Strock vs. South Carolina	1972
27 (of 50, 268)	Will Furrer vs. Oklahoma	1991
27 (of 53, 339)	Sean Glennon vs. Georgia Tech	2006
26 (of 52, 335)	Marcus Vick vs. Florida State	2005
25 (of 47, 385)	Don Strock vs. Wake Forest	1972
MOST PASSING COMPLETION	IS (BY OPPONENT)	
38 (of 66, 272 yards)	Cullen Harper of Clemson	2007

30 (01 00, 272	yurus)	·
33 (of 52, 305)		7
32 (of 46, 358)		3
31 (of 49, 406)	Byron Leftwich of Marshall	2
30 (of 47, 350)	Danny McCoin of Cincinnati	б
30 (of 50, 332)		4
30 (of 44, 251)	Dominique Davis of East Carolina	0

#### MOST YARDS RUSHING (BY TECH)

253(32 carries)	Darren Evans vs. Maryland 2008	8
	Mike Imoh vs North Čarolina 2004	
241 (30)	Kevin Jones vs. Pittsburgh 2003	3
	Kenny Lewis vs. VMI 1978	
214 (28)	Roscoe Coles vs. Tulsa 1976	6
210 (16)	Michael Vick vs. Boston College	0
207 (23)	Branden Ore vs. Southern Miss 2006	6
	Bob Schweickert vs. Richmond 1963	
203 (37)	Branden Ore vs. Clemson 2006	6
MOST YARDS RUSHING (BY OPPONEN	NT)	
241 (20)	Josh Harris of Wake Forest 2010	0
239 (44 carries)	Paul Palmer of Temple 1986	6
233 (48)	Barry Redden of Richmond 1980	0
226 (21)	Wesley McFadden of Clemson 1983	7
223 (32)	Barry Redden of Richmond 1983	1
205 (39)	Willis McGahee of Miami 2002	2
201 (27)	Robert Newhouse of Houston 1972	1

#### MOST RUSHING ATTEMPTS (BY TECH)

	42 (179 yards)	Cyrus Lawrence vs. Memphis St	1981
	40 (194)	Cyrus Lawrence vs. Virginia	1980
	38 (202)	Cyrus Lawrence vs. Virginia	1981
	37 (181)	Kevin Jones vs. Virginia	2001
	37 (203)	Branden Ore vs. Clemson	2006
10	ST RUSHING ATTEMPTS (BY OPPON	NENT)	
	48 (233 yards)	Barry Redden of Richmond	1980
		Barry Redden of Richmond Paul Palmer of Temple	
	44 (239)	5	1986
	44 (239) 39 (205)	Paul Palmer of Temple	1986 2002
	44 (239) 39 (205) 38 (197)	Paul Palmer of Temple Willis McGahee of Miami	1986 2002 2003
	44 (239) 39 (205) 38 (197) 34 (149)	Paul Palmer of Temple Willis McGahee of Miami Derrick Knight of Boston College	1986 2002 2003 1971

#### MOST POINTS SCORED (BY TECH)

м

36 (6 TDs)	Tommy Francisco vs. VMI19	66
	Lee Suggs vs. UCF 20	
	.George Constantinides vs. UR	
	Terry Smoot vs. VMI	
	Kenny Lewis vs. Tulsa 19	
	Cyrus Lawrence vs. Wm. & Mary	
. ,		
. ,	Lee Suggs vs. Rutgers 20	
. ,	Lee Suggs vs. Virginia 20	
. ,	Ernest Wilford vs. Syracuse	
	Kevin Jones vs. Pittsburgh 20	
	Ryan Williams vs. NC State	
	Ryan Williams vs. Virginia	
ST POINTS SCORED (BY OPPONENT	5	
	Willis McGahee of Miami 20	02
	Jim Bakhtiar of Virginia19	
24 (3 TDs, 6 PATs)	Dickie Lewis of Wm. & Mary	50
	Marvin Allen of Tulane	
	Mike Dingle of South Carolina	
. ,	5	

#### MOST RECEPTIONS (BY TECH)

13 (133 yards)	Donald Snell vs. Cincinnati	1985
13 (170)	Nick Cullen vs. Southern Miss	1990
10 (106)	Sidney Snell vs. Virginia	1979
10 (106)	Jarrett Boykin vs. North Carolina	2011
9 (213)	Ricky Scales vs. Wake Forest	1972
	Ernest Wilford vs. UCF	
MOST RECEPTIONS (BY OPPONENT)	)	
14 (106 yards)	Frank Wycheck of Maryland	1990
	Frank Wycheck of Maryland	
13 (138)		1966
13 (138) 13 (215)	Ron Sellers of Florida State	1966 1999
13 (138) 13 (215) 13 (145)	Ron Sellers of Florida State Antonio Bryant of Pittsburgh	1966 1999 2003
13 (138) 13 (215) 13 (145) 13 (92)	Ron Sellers of Florida State Antonio Bryant of Pittsburgh Heath Miller of Virginia	

24 (4 TDs)...... Chris Brantley of Rutgers...... 1992

#### MOST RECEIVING YARDAGE (BY TECH)

279 (8 receptions)	Ernest Wilford vs. Syracuse	2002
213 (9)	Ricky Scales vs. Wake Forest	1972
194 (8)	Antonio Freeman vs. Temple	1993
172 (5)	André Davis vs. Boston College	1999
171 (5)	Sidney Snell vs. VMI	1979
170 (13)	Nick Cullen vs. Southern Miss	1990
MOST RECEIVING YARDAGE (		
229 (8 receptions)	Ron Sellers of Florida State	1967
	Ron Sellers of Florida State David Tyree of Syracuse	
229 (9)		2002
229 (9) 215 (13)	David Tyree of Syracuse	2002 1999
229 (9) 215 (13) 193 (6)	David Tyree of Syracuse Antonio Bryant of Pittsburgh	2002 1999 2002
229 (9) 215 (13) 193 (6) 188 (12)	David Tyree of Syracuse Antonio Bryant of Pittsburgh Andre Johnson of Miami	

## TEAM RECORDS

	FENSE (BY TECH)
675	vs. Pittsburgh
641	vs. Maryland 9/25/93
638	vs. Akron10/14/95
617	vs. William & Mary10/29/83
606	vs. Connecticut9/1/01
605	vs. Wake Forest10/16/10
605	vs. Marshall 9/12/09
605	vs. Houston 10/7/72
	FENSE (BY OPPONENT)
833	Alabama10/27/73
649	Maryland
646 617	Houston
608	Boston College 11/6/93 Florida State
606	Rutgers
TOTAL PL	AYS (BY TECH)
98	vs. Cincinnati 8/31/85
96	vs. Wake Forest11/22/75
95	vs. South Carolina11/11/72
94	vs. Richmond10/26/74
94	vs. Houston 10/7/72
94	vs. N.C. State
	AYS (BY OPPONENT)
100 100	Syracuse
100	Ohio10/23/71 William & Mary10/16/71
98	Cincinnati10/19/91
98	South Carolina
92	Alabama
2	/
RUSHING	ATTEMPTS (BY TECH)
87	vs. Wake Forest11/22/75
87	vs. South Carolina10/12/74
86	vs. Richmond10/26/74
85	vs. N.C. State
81	vs. Virginia
RUSHING 78	ATTEMPTS (BY OPPONENT) Wake Forest
78	Kentucky
77	Alabama
74	Kentucky
73	SMU
73	Oklahoma State10/14/72
RUSHING	
	YARDS (BY TECH)
500	vs. Pittsburgh 9/11/93
500 469	vs. Pittsburgh
500 469 467	vs. Pittsburgh
500 469 467 453	vs. Pittsburgh
500 469 467 453 451	vs. Pittsburgh
500 469 467 453 451 <b>RUSHING</b>	vs. Pittsburgh
500 469 467 453 451 <b>RUSHING</b> 748	vs. Pittsburgh
500 469 467 453 451 <b>RUSHING</b> 748 577	vs. Pittsburgh
500 469 467 453 451 <b>RUSHING</b> 748 577 500	vs. Pittsburgh
500 469 467 453 451 <b>RUSHING</b> 748 577	vs. Pittsburgh
500 469 467 453 451 <b>RUSHING</b> 748 577 500 461 457	vs. Pittsburgh
500 469 467 453 451 <b>RUSHING</b> 748 577 500 461 457 <b>RUSHING</b>	vs. Pittsburgh
500 469 467 453 <b>RUSHING</b> 748 577 500 461 457 <b>RUSHING</b> 8	vs. Pittsburgh
500 469 467 453 451 <b>RUSHING</b> 748 577 500 461 457 <b>RUSHING</b>	vs. Pittsburgh
500 469 467 453 <b>RUSHING</b> 748 577 500 461 457 <b>RUSHING</b> 8 7	vs. Pittsburgh
500 469 467 453 <b>RUSHING</b> 748 577 500 461 457 <b>RUSHING</b> 8	vs. Pittsburgh
500 469 453 451 <b>RUSHING</b> 748 577 500 461 457 <b>RUSHING</b> 8 7 6	vs. Pittsburgh
500 469 467 453 <b>RUSHING</b> 748 577 500 461 457 <b>RUSHING</b> 8 7	vs. Pittsburgh
500 469 467 453 <b>RUSHING</b> 748 577 500 461 457 <b>RUSHING</b> 8 7 6 5	vs. Pittsburgh
500 469 467 453 <b>RUSHING</b> 748 577 500 461 457 <b>RUSHING</b> 8 7 6 5	vs. Pittsburgh
500 469 453 451 <b>RUSHING</b> 748 577 500 461 457 <b>RUSHING</b> 8 7 6 5 <b>RUSHING</b>	vs. Pittsburgh
500 469 453 451 <b>RUSHING</b> 748 577 500 461 457 <b>RUSHING</b> 8 7 6 5 <b>RUSHING</b> 9	vs. Pittsburgh
500 469 467 453 577 500 461 457 <b>RUSHING</b> 8 7 6 5 <b>RUSHING</b> 9 8 6 6 5	vs. Pittsburgh
500 469 467 453 451 <b>RUSHING</b> 748 577 500 461 457 <b>RUSHING</b> 8 7 6 5 <b>RUSHING</b> 9 8 6	vs. Pittsburgh
500 469 467 453 <b>RUSHING</b> 748 577 500 461 457 <b>RUSHING</b> 8 7 6 5 <b>RUSHING</b> 9 8 6 6	vs. Pittsburgh

#### ATTEMPTE (DV TECH) PA

PASSING	ATTEMPTS (BY TECH)
54	vs. Georgia Tech 9/30/06
53	vs. Houston 10/7/72
52	vs. Florida State 12/3/05
51	vs. Cincinnati
50 49	vs. Oklahoma
49 48	vs. Florida State
	ATTEMPTS (BY OPPONENT)
67	Clemson
58	East Carolina
57	Maryland 9/25/93
57	Appalachian State10/23/82
56	Marshall
56	Appalachian State
56	Florida State10/29/66
	COMPLETIONS (BY TECH)
34	vs. Houston 10/7/72
31	vs. South Carolina11/11/72
29	vs. UCF
28 27	vs. Southern Miss10/27/90 vs. Georgia Tech
27	vs. Oklahoma
26	vs. Florida State
26	vs. Cincinnati
26	vs. Wake Forest11/25/72
	COMPLETIONS (BY OPPONENT)
38	Clemson 10/6/07
36	Marshall
34	East Carolina
34 33	William & Mary
32	Virginia11/29/03
52	
	YARDS (BY TECH)
527 504	vs. Houston 10/7/72
504 413	vs. Syracuse
413	vs. Wake Forest11/25/72
398	vs. California12/26/03
380	vs. UCF
376	vs. Ohio University10/23/71
	YARDS (BY OPPONENT)
498	Maryland
448 442	Boston College 11/6/93 Marshall 9/12/02
442	Pittsburgh
426	East Carolina
408	Florida State10/14/89
403	Syracuse 11/9/02
DACCINC	
5	TOUCHDOWNS (BY TECH) vs. Syracuse 11/9/02
5	vs. Temple
4	on <b>11</b> occasions
	(most recent: vs. Appalachian St. 9/3/11)
PASSING	TOUCHDOWNS (BY OPPONENT)
6	Vanderbilt11/13/82
5	Rutgers10/31/92
5	Florida State11/11/67
4	on 10 occasions (most recent: S tanford 1/3/11)
	RST DOWNS (BY TECH)
36	vs. UCF
35	vs. Wake Forest10/16/10
34 31	vs. Akron
31 30	vs. Virginia
30	vs. Houston 10/7/72
30	vs. Pittsburgh10/28/00
	RST DOWNS (BY OPPONENT)
34	William & Mary10/16/71
32	Rutgers10/31/92
31	Kentucky
31	Florida State

East Carolina ...... 9/12/92 Alabama......10/27/73

31 30

30

#### RUSHING FIRST DOWNS (BY TECH)

RUSHING	FIRST DOWNS (BY TECH)
25	vs. South Carolina10/12/74
24	vs. N.C. State 9/29/56
23	vs. Pittsburgh 9/11/93
23	vs. Wake Forest11/19/77
23	vs. VMI 10/9/76
	FIRST DOWNS (BY OPPONENT)
26	Alabama10/27/73
23	Alabama
23	
	Wake Forest
22	Kentucky 9/13/75
DACCINC	
	FIRST DOWNS (BY TECH)
23	vs. UCF
22	vs. Houston 10/7/72
19	vs. Wake Forest11/25/72
18	vs. South Carolina11/11/72
17	vs. Duke 10/9/82
PASSING	FIRST DOWNS (BY OPPONENT)
22	East Carolina 9/12/92
21	Marshall 9/12/02
21	Cincinnati
20	William & Mary10/16/71
	, , ,
KICKOFF	RETURN YARDAGE (BY TECH)
245	vs. South Carolina 10/6/73
243	
	vs. Alabama
240	vs. Alabama10/27/73
214	vs. Clemson
213	vs. Alabama11/18/72
211	vs. NC State 10/2/10
206	vs. Maryland 12/2/50
KICKOFF	RETURN YARDAGE (BY OPPONENT)
205	Florida State11/16/74
205	Houston10/12/73
203	VMI11/28/68
203	Richmond10/20/56
189	Rutgers
164 155	FURN YARDAGE (BY TECH)           vs. Pittsburgh
154	vs. Richmond10/21/67
152	vs. West Virginia10/12/00
141	vs. Duke 9/16/06
135	vs. William & Mary 9/22/07
PUNT RET	TURN YARDAGE (BY OPPONENT)
187	Maryland 12/2/50
171	Florida State
155	N.C. State10/28/50
127	Kentucky 11/4/78
122	Southern Mississippi
166	5000000 9/1//00
INTERCER	TIONS (BY TECH)
6 6	vs. Rutgers
	vs. Rutgers
6	vs. Florida State 11/2/68
5	on nine occasions
	(most recent: vs. Georgia Tech 11/1/07)
INTERCEP	TIONS (BY OPPONENT)
7	Florida State10/10/59
5	on nine occasions
	(most recent: Virginia 11/19/94)
INTERCEP	TION RETURN YARDAGE (BY TECH)
182	vs. Vanderbilt11/12/83
162	vs. Rutgers
109	vs. Miami
	vs. William & Mary 9/23/67
151	vc Waynochurg 11/12/5/
148	
148 INTERCEP	TION RETURN YARDAGE (BY OPPONENT)
148 INTERCEP 132	TION RETURN YARDAGE (BY OPPONENT) Clemson
148 INTERCEP 132 128	Clemson
148 INTERCEP 132	TION RETURN YARDAGE (BY OPPONENT)           Clemson         9/16/89           Quantico         9/30/50           Florida State         9/29/90
148 INTERCEP 132 128	TION RETURN YARDAGE (BY OPPONENT)
148 INTERCEP 132 128 108	TION RETURN YARDAGE (BY OPPONENT)           Clemson         9/16/89           Quantico         9/30/50           Florida State         9/29/90
148 INTERCEP 132 128 108 107	PTION RETURN YARDAGE (BY OPPONENT)           Clemson         9/16/89           Quantico         9/30/50           Florida State         9/29/90           East Carolina         11/16/91
148 INTERCEP 132 128 108 107	PTION RETURN YARDAGE (BY OPPONENT)           Clemson         9/16/89           Quantico         9/30/50           Florida State         9/29/90           East Carolina         11/16/91

## SEASON RECORDS

#### TOTAL OFFENSE Individual Team 3482 qb Logan Thomas, 2011 5782 in 2011 3402 gb Tyrod Taylor, 2010 5632 in 2010 3170 gb Don Strock, 1972 5223 in 2003 2775 qb Bryan Randall, 2004 5203 in 2002 2773 gb Marcus Vick, 2005 5097 in 2009 2681 qb Tyrod Taylor, 2009 4970 in 1999 2641 qb Bryan Randall, 2002 4952 in 2005 2425 qb Michael Vick, 1999 4885 in 1993 2404 ab Don Strock, 1971 4752 in 2004 2400 gb Bryan Randall, 2003 4690 in 2000 2276 qb Jim Druckenmiller, 1996 4627 in 2007 2177 qb Maurice DeShazo, 1993 4587 in 1996 2160 gb Jim Druckenmiller, 1995 4534 in 1983 TOTAL PLAYS Individual Team 544 gb Logan Thomas, 2011 995 in 2011 939 in 2007 480 gb Don Strock, 1972 461 qb Tyrod Taylor, 2010 936 in 2008 442 gb Bryan Randall, 2004 931 in 2002 436 gb Marcus Vick, 2005 913 in 2010 419 qb Bryan Randall, 2002 900 in 2005 413 qb Don Strock, 1971 871 in 2004 379 gb Maurice DeShazo, 1994 857 in 1972 365 gb Sean Glennon, 2006 853 in 1988 355 qb Jim Druckenmiller, 1995 838 in 1974 349 qb Tyrod Taylor, 2009 834 in 1993 RUSHING ATTEMPTS Individual Team 325 tb Cyrus Lawrence, 1981 728 in 1975 293 tb Ryan Williams, 2009 710 in 1976 290 tb David Wilson, 2011 704 in 1974 287 tb Darren Evans, 2008 659 in 2002 281 tb Kevin Jones, 2003 649 in 1977 271 tb Cvrus Lawrence, 1980 645 in 2008 267 tb Branden Ore, 2007 621 in 1956 257 tb Lee Suggs, 2002 615 in 1983 246 tb Terry Smoot, 1969 599 in 1978 241 tb Branden Ore, 2006 599 in 2005 237 tb Ken Oxendine, 1997 597 in 1969 226 tb Shyrone Stith, 1999 597 in 1969 590 in 2011 **RUSHING YARDS** Individual Team 1709 tb David Wilson, 2011 3076 in 1975 1655 tb Ryan Williams, 2009 3069 in 1983 1647 tb Kevin Jones, 2003 2992 in 1993 1403 tb Cyrus Lawrence, 1981 2975 in 2000 1325 tb Lee Suggs, 2002 2974 in 2002 1265 tb Darren Evans, 2008 2932 in 1974 1221 tb Cyrus Lawrence, 1980 2835 in 1956 1207 tb Lee Suggs, 2000 2793 in 1999 1137 tb Branden Ore, 2006 2782 in 2010 1130 rb Dwayne Thomas, 1993 2757 in 1976 1119 rb Roscoe Coles, 1976 2721 in 2003 1119 tb Shyrone Stith, 1999 2706 in 2009 1045 rb Roscoe Coles, 1975 2616 in 2011 1036 rb Phil Rogers, 1973 2600 in 1978 1029 tb Maurice Williams, 1986 RUSHING TOUCHDOWNS Individual Team 46 in 2000 27 tb Lee Suggs, 2000

35 in 1999 22 tb Lee Suggs, 2002 tb Kevin Jones, 2003 35 in 2002 21 21 tb Ryan Williams, 2009 33 in 1974 16 tb Branden Ore, 2006 33 in 2003 13 tb Tommy Francisco, 1966 33 in 2009 13 tb James Barber, 1972 32 in 1956 13 tb Ken Oxendine, 1996 30 in 2005

13	tb Shyrone Stith, 1999	30	in 2010
11	tb Terry Smoot, 1969	28	in 1993
11	qb Bruce Arians, 1974	27	in 1983
11	tb Dwayne Thomas, 1993	27	in 1996
11	tb Cedric Humes, 2005		
11	tb Darren Evans, 2008		
11	tb Darren Evans, 2010		
11	qb Logan Thomas, 2011		
PAS	SING ATTEMPTS		
Individu	al	Team	
427	qb Don Strock, 1972	440	in 1972
391	qb Logan Thomas, 2011	405	in 2011
356	qb Don Strock, 1971	379	in 2007
315	qb Tyrod Taylor, 2010	368	in 1971
306	qb Bryan Randall, 2004	343	in 2010
302	qb Sean Glennon, 2006	329	in 1990
296	qb Will Furrer, 1990	324	in 1988
296	qb Maurice DeShazo, 1994	322	in 2006
294	qb Jim Druckenmiller, 1995	319	in 2004
289	qb Marcus Vick, 2005	317	in 1994
279	qb Will Furrer, 1988	313	in 1991
257	qb Will Furrer, 1991	313	in 1995
254	qb Grant Noel, 2001	305	in 2003
250	qb Jim Druckenmiller, 1996	301	in 2005

#### PASSING COMPLETIONS

Individu	ıal	Team		
234	qb Logan Thomas, 2011	243	in 2011	
228	qb Don Strock, 1972	233	in 1972	
195	qb Don Strock, 1971	219	in 2007	
188	qb Tyrod Taylor, 2010	202	in 1971	
177	qb Marcus Vick, 2005	200	in 2010	
173	qb Will Furrer, 1990	192	in 1990	
170	qb Bryan Randall, 2004	181	in 2003	
170	qb Sean Glennon, 2006	181	in 2005	
164	qb Maurice DeShazo, 1994	181	in 2006	
158	qb Bryan Randall, 2002	180	in 1991	
151	qb Jim Druckenmiller, 1995	179	in 2004	
150	qb Bryan Randall, 2003			
PASSING YARDS				

Individual Team 3243 gb Don Strock, 1972 3348 in 1972 3013 qb Logan Thomas, 2011 3166 in 2011 qb Tyrod Taylor, 2010 2850 in 2010 2743 qb Don Strock, 1971 2756 in 2007 2577 2393 gb Marcus Vick, 2005 2695 in 1971 qb Tyrod Taylor, 2009 2502 in 2003 2311 2264 gb Bryan Randall, 2004 2473 in 2005 qb Sean Glennon, 2006 2191 2435 in 2004 2134 qb Bryan Randall, 2002 2391 in 2009 2122 gb Will Furrer, 1990 2373 in 1990 gb Maurice DeShazo, 1994 2363 in 2006 2110 2103 gb Jim Druckenmiller, 1995 2229 in 2002 2080 qb Maurice DeShazo, 1993 2214 in 1993

#### PASSING TOUCHDOWNS Inc

dividu	al	Team	
24	qb Tyrod Taylor, 2010	24	in 1993
22	qb Maurice DeShazo, 1993	24	in 2004
21	qb Brian Randall, 2004	24	in 2010
19	qb Will Furrer, 1990	21	in 2011
19	qb Logan Thomas, 2011	20	in 1990
17	qb Jim Druckenmiller, 1996	18	in 1972
17	qb Marcus Vick, 2005	18	in 2005
16	qb Don Strock, 1972	17	in 1996
16	qb Grant Noel, 2001	17	in 2003
15	qb Will Furrer, 1991	17	in 2007
15	qb Bryan Randall, 2003	16	in 1959
14	qb Jim Druckenmiller, 1995	16	in 1991
		16	in 2001

#### PASS RECEPTIONS Individual

aividual			
61	se Jarrett Boykin	2011	
60	fl Danny Coale	2011	
55	se Ernest Wilford	2003	
53	se Jarrett Boykin		
51	se Ernest Wilford		
46	te Mike Burnop		
46	se Josh Morgan	2007	
43	wr Ricky Scales		
43	wb Sidney Snell		
43	wb Sidney Snell		
41	se Justin Harper		
40	se Jarrett Boykin	2009	
39	te Joe Jones		
39	fl André Davis		
39	fl Danny Coale		

#### **RECEIVING YARDS**

Individual			
962	fl André Davis	1999	
925	se Ernest Wilford	2002	
904	fl Danny Coale	2011	
886	se Ernest Wilford	2003	
847	se Jarrett Boykin	2010	
835	se Jarrett Boykin	2009	
826	wr Ricky Scales		
772	wr Ricky Scales	1973	
761	se Jarrett Boykin	2011	
732	fl Danny Coale		
706	wb Sidney Snell	1979	
705	wr Donnie Reel	1971	
703	se Antonio Freeman	1992	
674	wr Ricky Scales	1974	
661	se Donald Snell	1986	
650	se Ricky Hall	1998	

#### **RECEIVING TDS**

#### Individual

Iviuu	al	
9	se Antonio Freeman	1993
9	fl André Davis	1999
8	wb Sidney Snell	1980
8	se Ricky Hall	1998
7	wr Ricky Scales	1972
7	wr Ricky Scales	1973
7	wb Sidney Snell	1979
7	se Mike Giacolone	1981
7	se Bo Campbell	1991
7	fl André Davis	2001
7	se Ernest Wilford	2002
6	eight times, incl. Jarrett Boykin	

#### TOTAL TOUCHDOWNS

Individu	ıal	Tea	am	
28	tb Lee Suggs, 2000	61	in 2000	
22	tb Lee Suggs, 2002	61	in 2003	
22	tb Ryan Williams, 2009	59	in 2010	
21	tb Kevin Jones, 2003	57	in 1999	
17	tb Branden Ore, 2006	56	in 2002	
14	tb Tommy Francisco, 1966	55	in 1993	
13	rb James Barber, 1972	55	in 2005	
13	tb Ken Oxendine, 1996	51	in 2009	
13	tb Shyrone Stith, 1999	48	in 2004	
12	tb Terry Smoot, 1969	48	in 2007	
12	tb Dwayne Thomas, 1993	48	in 2011	
12	fl André Davis, 1999			
TOTAL POINTS				
Individu	ıal	Tea	am	
168	tb Lee Suggs, 2000	474	in 2010	
144	tb Lee Suggs, 2002	460	in 2003	

168	tb Lee Suggs, 2000	474	ın 2010
144	tb Lee Suggs, 2002	460	in 2003
132	tb Ryan Williams, 2009	455	in 1999
126	tb Kevin Jones, 2003	443	in 2000
116	pk Chris Hazley, 2010	440	in 2005

108	pk Brandon Pace, 2005	429	in 2002
108	pk Jud Dunlevy, 2007	414	in 2009
108	pk Matt Waldron, 2009	402	in 2007
107	pk Shayne Graham, 1999	400	in 1993
106	pk Brandon Pace, 2004	400	in 2004
103	pk Shayne Graham, 1998	391	in 2011
102	tb Branden Ore, 2006	359	in 2001
101	pk Dustin Keys, 2008	349	in 1996

#### PUNTS

### Individual

88	Gene Fisher, 1967	89	in 2007
88	Brent Bowden, 2007	88	in 1967
82	Jack Simcsak, 1968	82	in 1968
79	Bill Renner, 1982	80	in 1982
77	Chris Baucia, 1989	79	in 1970
69	Brent Bowden, 2008	79	in 1989
68	Gene Fisher, 1966	74	in 1988
68	George Roberts, 1976	72	in 2008
66	Jack Williams, 1952	71	in 1950
66	Jack Simcsak, 1969	69	in 1962
66	Chris Baucia, 1990	69	in 1966

Team

#### PUNTING AVERAGE

Individu	ial	Team		
45.1	Jimmy Kibble, 1997	43.8	in 2009	
44.0	Brian Saunders, 2010	43.3	in 2010	
43.8	Brent Bowden, 2009	43.2	in 2005	
43.2	Nic Schmitt, 2005	42.3	in 2007	
42.5	Brent Bowden, 2007	42.3	in 1979	
42.3	Dave Smigelsky, 1979	42.1	in 1994	
42.2	Nic Schmitt, 2006	42.0	in 1997	
42.1	George Roberts, 1977	41.9	in 1984	
42.1	Robbie Colley, 1994	41.6	in 2006	
41.9	David Cox, 1984	41.5	in 1976	
41.5	George Roberts, 1976	41.4	in 1977	
41.5	Jimmy Kibble, 1998	41.2	in 1969	
41.4	Andy Hromyak, 1972	40.8	in 1998	
41.2	Jack Simcsak, 1969	40.7	in 1952	
41.0	Dave Smigelsky, 1978	40.4	in 1978	
41.0	David Cox, 1983	40.3	in 1983	

#### PUNT RETURNS Inc

dividu	ıal	Team
51	John Ludlow, 1982	53 in 1982
40	Ricky Hall, 1999	47 in 1998
39	Antonio Freeman, 1994	47 in 2004
38	Angelo Harrison, 1998	46 in 2005
37	John Ludlow, 1980	45 in 1969
37	Derek Carter, 1983	45 in 1983
35	John Ludlow, 1981	44 in 1980
35	André Davis, 2001	44 in 1994
34	Tim Bosiack, 1970	44 in 1996
34	Billy Myers, 1984	43 in 1970
33	DeAngelo Hall, 2003	

#### PUNT RETURN YARDAGE

Individual		Tea	ım		
510	Ricky Hall, 1999	711	in 2000		
487	DeAngelo Hall, 2003	659	in 2007		
467	Antonio Freeman, 1994	589	in 1994		
455	Eddie Royal, 2007	572	in 1998		
420	Frank Loria, 1967	572	in 2002		
437	André Davis, 2001	560	in 2001		
396	André Davis, 2000	558	in 1952		
376	Angelo Harrison, 1998	554	in 1967		
375	Billy Anderson, 1952	537	in 1957		
352	DeAngelo Hall, 2002	537	in 2003		
348	Jayron Hosley, 2009	518	in 1999		
335	Billy Myers, 1984	451	in 1956		
304	Eddie Royal, 2006	446	in 1958		
KICKOFF RETURNS					
Individu	ıal	Tea	im		
33	Billy Hardee, 1973	67	in 1950		

64 in 1973

50 in 1988

50 in 2010

48 in 1971

47 in 2011

46 in 1974

46 in 2008

45 in 1977

45 in 2007

#### 33 Billy Hardee, 1973 Rich Matijevich, 1970 25 Marcus Mickel, 1989 25 24 Kenny Lewis, 1977 23 Larry Fallen, 1978 Richard Johnson, 2002 23 22 Bob Thomas, 1982 Jon Jeffries, 1987 22 22 André Kendrick, 2000 22 Dyrell Roberts, 2008 22 David Wilson, 2010 22 David Wilson, 2011

#### **KICKOFF RETURN YARDAGE**

Individu	Individual		
758	Billy Hardee, 1973	1431	in 1973
584	David Wilson, 2010	1136	in 2010
574	Dyrell Roberts, 2009	1075	in 1950
561	Jon Jeffries, 1987	994	in 2009
549	Mike Imoh, 2003	962	in 1971
546	Marcus Mickel, 1989	947	in 2008
545	Dyrell Roberts, 2008	941	in 2011
540	Kenny Lewis, 1977	909	in 1987
526	Larry Fallen, 1978	872	in 1988
501	Rich Matijevich, 1970	866	in 1977
493	Bryan Still, 1994	832	in 1952
INTE	RCEPTIONS		
Individu	al	Tea	ım
9	hb Ron Davidson, 1967	27	in 1967
9	cb Jayron Hosley, 2010	25	in 1968
7	lb Mike Widger, 1968	24	in 2002
7	cb Billy Hardee, 1975	23	in 1954
7	cb Gene Bunn, 1976	23	in 1998

ç	cb Jayron Hosley, 2010	25	in 1968
7	lb Mike Widger, 1968	24	in 2002
7	cb Billy Hardee, 1975	23	in 1954
7	cb Gene Bunn, 1976	23	in 1998
7	′ fs Ashley Lee, 1984	23	in 2000
7	cb Tyronne Drakeford, 1992	23	in 2010
6	5 s Lenny Smith, 1968	22	in 1984
6	o cb Gene Bunn, 1977	22	in 2007
6	5 fs Willie Pile, 2000	21	in 1983
6	o cb Victor Harris, 2008	20	in 1963
6	o cb Stephan Virgil, 2008	20	in 2008
6	cb Rashad Carmichael, 2009		

### INTERCEPTION YARDAGE

Individu	ıal	Team	
210	hb Johnny Watkins, 1960	594	in 1954
203	lb Mike Widger, 1968	475	in 1998
182	fs Ashley Lee, 1983	423	in 1968
171	fs Willie Pile, 2002	409	in 2002
166	cb Eric Green, 2003	404	in 2003
155	fs Ashley Lee, 1984	397	in 1967
149	hb Ron Davidson, 1967	365	in 2004
142	cb Victor Harris, 2008	364	in 2010
121	cb Tyronne Drakeford, 1992	355	in 1983
119	hb Dickie Beard, 1954	350	in 1984
119	rov Davon Morgan, 2010	335	in 2008
		325	in 1960

## MISCELLANEOUS RECORDS

- Overall record: \*690-434-46 (118 seasons)
- Overall winning seasons: 82
- Overall losing seasons: 27
- Overall .500 seasons: 9
- Most wins in a season: 11 in 1999, 2000, 2005, 2007, 2010 & 2011
- Most losses in a season: 10 in 1950
- Most consecutive wins: 13 (Sept. 23, 1995 vs. Miami through Sept. 21, 1996 vs. Rutgers ... Ended by Syracuse, Sept. 28, 1996)
- Most consecutive losses: 10 (Sept. 30, 1950 vs. Quantico through Dec. 2, 1950 vs. Maryland ... Ended against Marshall, Sept. 15, 1951)
- Most wins at home in a season: 7 in 1996 8, 2006
- Most losses at home in a season: 4 in 1992
- Most consecutive wins at home: 23 (Nov. 7, 1914 vs. Marshall through Oct. 9, 1920 vs. Emory & Henry ... Ended by Maryland, Oct. 23, 1920)
- Most consecutive losses at home: 9 (Sept. 25, 1948 vs. George Washington through Oct. 27, 1951 vs. N.C. State ... Ended against Richmond, Nov. 17, 1951)
- Most wins on the road in a season: 7 in 1963 & 1995 (includes neutral sites)

- Most consecutive wins on the road: 9 (Sept.
- 30, 1995 vs. Pittsburgh through Sept.
- 14, 1996 vs. Boston College ... Ended by Syracuse, Sept. 28, 1996)
- Most losses on the road in a season: 7 in 1950 (includes neutral sites)
- Most consecutive losses on the road: 9

(Sept. 19, 1987 vs. Virginia through Sept. 24, 1988 vs. Syracuse ... Ended against Cincinnati, Oct. 15, 1988)

- Undefeated seasons: 2; 1918 (7-0) & 1954 (8-0-1)
- Winless seasons: 3; 1893 (0-2), 1948 (0-8-1) & 1950 (0-10)
- Undefeated seasons at home: 55

#### Winless seasons at home: 6

Undefeated seasons on the road: 4; 1901, 1918, 1954 & 1995 (includes neutral sites)

Winless seasons on the road: 7 (includes neutral sites)

- Most consecutive winning seasons: 19 (1993 through present)
- Most consecutive losing seasons: 8 (1945 through 1952)
- Overall record in season openers: 82-35-1 Overall record in season openers at home: 62-13-0

- Most consecutive opening-game wins: 40 (1903 through 1942)
- Most consecutive opening-game losses: 8 (1968 through 1975)
- Most consecutive games scoring: 217 (Sept. 23, 1996 vs. Miami ... still ongoing at start of the 2012 season)
- Most shutouts in a season: 7 in 1905 & 1906
- Most consecutive shutouts: 7 (Nov. 7, 1903 vs.

UNC through Oct. 22, 1904 vs. William & Mary ... Ended by UNC, Oct. 29, 1904)

Most shutouts by opponents in a season: 5 in five different seasons

Most consecutive shutouts by opponents: 5 (Sept. 25, 1948 vs. George Washington through Oct. 23, 1948 vs. Duke ... Ended against Army, Oct. 30, 1948)

Most ties in a season: 3; 1924, 1933 & 1946 Most consecutive ties: 2; five different times

\*Temple forfeited a win to Tech during the 1986 season because of an ineligible player. (This win is not recognized by the NCAA.)

## LONGEST PLAYS SINCE 1954

#### PUNT RETURNS

Yds.	Player	Opponent	Date
95	Frank Loria	Miami	. 11/4/67
87	André Davis	East Carolina	9/7/00
84	Justin Harper	Kansas	1/3/08
82	Bob Schweickert	VMI	11/28/63
82	Eddie Royal	Clemson	. 10/6/07
80	Frank Loria	Geo. Washington	.9/24/66
80	Frank Loria	Florida State	10/29/66
80	Antonio Freeman	Pittsburgh	10/22/94
80	Jayron Hosley	Central Michigan	. 10/9/10
77n	Billy Hardee	Virginia	10/19/74
76	André Davis	West Virginia	10/12/00

#### **KICKOFF RETURNS**

Yds.	Player	Opponent	Date
100	Larry Fallen	Clemson	10/7/78
100	Victor Harris	Clemson	10/6/07
99	Tommy Walker	VMI	11/28/63
99	Eddie Hunter	South Carolina	10/11/86
98	Dyrell Roberts	Alabama	9/5/09
96	Terry Strock	Virginia	10/21/61

#### Billy Hardee ......South Carolina...... 10/6/73 96 95 Dickie Longerbeam ...... Richmond ....... 9/25/65

Tommy Francisco .......VMI ...... 11/25/65 93

#### INTERCEPTION RETURNS

Yds.	Player	Opponent	Date
100	s Keion Carpenter	.Miami	11/16/96
98	lb Jamel Smith	.Rutgers	11/21/98
96	fs Willie Pile	.Miami	12/7/02
95	s Kirk Alexander	.Cincinnati	10/19/91
94	s Ashley Lee	.Vanderbilt	11/12/83
90	lb Randy Cockrell	.Navy	. 10/3/87
88n	hb Johnny Watkins	.William & Mary	10/15/60
88	fs Ashley Lee	.Vanderbilt	11/12/83
87	lb Clarence Culpepper.	.William & Mary	. 9/23/67
85	lb Mike Johnson	.Appalachian St	10/23/82
85	rov Pierson Prioleau	.Boston College	10/8/98

### FIELD GOALS

Yds. Player Opponent 61 c Wayne Latimer .......Florida State ...... 10/11/75 59

c Dave Strock ......So. Mississippi...... 11/4/72

RUNNING PLAYS				S PL	AYS
Yds.		Player Opponent Date	Yds.		Players (Opponent) Date
96	qb	Bob Schweickert	91	qb	Steve Casey to wb Sidney Snell (VMI) 11/17/79
89	rb	Roscoe Coles	88	qb	Erik Chapman to se Donald Wayne Snell (UR)11/8/86
88	fb	Ken Edwards11/2/68	87	qb	Bryan Randall to se Ernest Wilford (Syracuse)11/9/02
87	tb	Kevin Jones	87n	qb	Bryan Randall to te Keith Willis (Syracuse)11/9/02
84	tb	Ryan Williams11/20/10	85n	qb	Jim Druckenmiller to fl Bryan Still (Pittsburgh)
82	hb	Phil Rogers 11/15/75	83	qb	Treg Koel to se Antonio Freeman (West Va.)
82	qb	Michael Vick9/30/00	81n	db	Tyrod Taylor to fl Danny Coale (Nebraska)
81	qb	Al Clark	80	hb	Phil Rogers to wr Ricky Scales (Virginia) 10/20/73
80	tb	Kevin Jones11/8/03	80	qb	Jim Druckenmiller to fl Bryan Still (Boston College)9/7/95
77	qb	Warren Price9/16/61	80	db	Al Clark to fl Marcus Gildersleeve (Rutgers)
77n	tb	Tommy Francisco9/18/65	80	qb	Bryan Randall to Eddie Royal (Georgia Tech) 10/28/04
77	qb	David Lamie	80	qb	Bryan Randall to Josh Morgan (Auburn)1/3/05
76	fb	George ConstantinidesRichmond10/21/67	80	db	Ju-Ju Clayton to se Marcus Davis (Boston College) 10/10/09
76	fb	Jarrett Ferguson11/14/98	78	db	Don Strock to se Jimmy Quinn (Ohio) 10/23/71
75	qb	Michael Vick	78	qb	Will Furrer to tb Vaughn Hebron (West Va.) 10/6/90
75	qb	Bryan Randall10/11/03	75	qb	Bryan Randall to se Ernest Wilford (Syracuse)11/9/02

n: non-scoring plays

#### THE LAST TIME .... A PUNT WAS RETURNED FOR A TOUCHDOWN: Jayron Hosley vs. Central Michigan, at Blacksburg, Va., 80 yards Rich Gunnell of Boston College, at Boston, Mass., 65 yards Oct. 18, 2008 A KICKOFF WAS RETURNED FOR A TOUCHDOWN: David Wilson vs. Georgia Tech, at Blacksburg, Va., 90 yards

Opp.	Nov. 13, 1993	Jeyson Wilson of Syracuse, at Blacksburg, Va., 86 yards
A PASS IN	TERCEPTION WAS R	ETURNED FOR A TOUCHDOWN:
VT	Dec. 4, 2010	Jeron Gouveia-Winslow vs. Florida State, at Charlotte, N.C., 24 yards
Opp.	Jan. 3, 2008	Aqib Talib of Kansas, at Miami, Fla., 60 yards
A PUNT W	AS BLOCKED:	
VT	Sept. 3, 2011	Tony Gregory vs. Appalachian State, at Blacksburg, Va.
Opp.	Sept. 6, 2010	Austin Pettis of Boise State, at Landover, Md.
A PUNT W	AS BLOCKED FOR A	TOUCHDOWN:
VT	Sept. 3, 2011	Tony Gregory blocked an Appalachian State punt and Kyle Fuller recovered for a TD,
		at Blacksburg, Va.
Opp.	Aug. 30, 2008	T.J. Lee of ECU blocked a punt and returned it for a TD, at Charlotte, N.C.
A SAFETY	WAS RECORDED:	
VT	Sept. 7, 2011	Arkansas St., quarterback sacked in the end zone, at Blacksburg, Va.
Opp.	Dec. 6, 2008	Tech punter intentionally ran out of end zone vs. Boston College, at Tampa, Fla.
A FUMBLE	WAS RECOVERED F	OR A TOUCHDOWN:
VT	Oct. 16, 1999	Tee Butler vs. Syracuse, at Blacksburg, Va.
Opp.	Nov. 14, 2009	Jared Harrell of Maryland, at College Park, Md.
A FUMBLE	OR INTERCEPTED F	UMBLE WAS RETURNED FOR A TOUCHDOWN:
VT	Dec. 6, 2008	Orion Martin vs. Boston College, at Tampa, Fla., returned fumble 17 yards
Opp.	Dec. 1, 2007	Jamie Silva of Boston College, at Jacksonville, Fla., returned fumble 51 yards
TEAMMATE	S RUSHED FOR 100	) YARDS IN SAME GAME:
VT	Oct. 2, 2010	Darren Evans (160) and Tyrod Taylor (121) vs. NC State, at Raleigh, N.C.
Opp.	Oct. 1, 1994	Malcolm Thomas (185) and Kirby Dar Dar (108) of Syracuse, at Syracuse, N.Y.
A QB SURF	PASSED THE CENTU	RY MARK IN RUSHING AND PASSING IN ONE GAME:
VT	Oct. 9, 2010	Tyrod Taylor (127 yds. rushing; 161 yds. passing) vs. Central Michigan, at Blacksburg, Va.
Opp.	Nov. 28, 2009	Jameel Sewell (104 yds. rushing; 120 yds. passing) of Virginia, at Charlottesville, Va.

## **OPPONENTS'** LONGEST PLAYS

- Longest run from scrimmage: 97 yards, rb Larry Key of Florida State, Nov. 20, 1976, at Tallahassee
- Longest pass completion: 97 yards, qb Tim Hasselbeck to wr Dedrick Dewalt of Boston College, Nov. 26, 1999, at Blacksburg

s Paul Engle ......Virginia ..... 10/15/77

c Jack Simcsak ......Kentucky ..... 10/11/69

c Dave Strock ......So. Mississippi...... 11/4/72

c Wayne Latimer ......Virginia ..... 10/20/73

c Dave Strock ......Oklahoma State ..... 10/14/72

s Shayne Graham ......Pittsburgh ..... 10/30/99

s Jud Dunlevy ......9/29/07 s Chris Hazley.....UNC ..... 11/13/10

c Wayne Latimer ...... Houston ..... 10/12/73

Opponent

Gene Fisher.....at West Virginia .... 10/28/67

Jimmy Kibble .....at Pittsburgh ...... 11/22/97

Michael Branthover....at Duke ...... 10/29/11

Bill Renner .....Appalachian State.. 10/24/81

Jack Simcsak.....at Richmond ..... 10/4/69

Date

c: conventional-style s: soccer-style

56

55

55

53 55

53 52

52

52

51

78

75

75

71 70

Date

PUNTS Yds. Player

- Longest kickoff return: 100 yards, Leon Bright of Florida State, Nov. 16, 1974, at Tallahassee and Jim Stewart of Tulsa, Nov. 6, 1976, at Blacksburg
- Longest punt return: 89 yards, Tommy Warner of Tulane, Sept. 20, 1957, at New Orleans
- Longest interception return: 99 yards, Marcus Mauney of West Virginia, Nov. 23, 1974, at Blacksburg
- Longest field goal: 56 yards, Ken Stadlin of Virginia, Sept. 29, 1984, at Blacksburg
- Longest punt: 78 yards, Mark Fazzolari of West Virginia, Nov. 6, 1999, at Morgantown, W.Va

126

Oct. 9, 2010

Nov. 4, 2010

VT

Opp.

VT

## VARSITY LETTERMEN (1932-2011)

А			
Abraham, Jack	1969,	1970,	1971
Adams, Jake	1961,	1962,	1963
Adams, Jim		1946,	1947
Adams, Paul 1972,	1974,	1975,	1976
Adibi, Nathaniel 2000,	2001,	2002,	2003
Adibi, Xavier 2004,	2005,	2006,	2007
Agee, Peery		1983,	1984
Agemy, Jamel 1984,	1985,	1986,	1987
Aguilar, Art			1968
Albright, Kyle	1961,	1962,	1963
Albrittain, Chris		1977,	1978
Alexander, Kirk 1989,	1990,	1991,	1992
Allen, Bob			1952
Allen, Bobby	1979,	1980,	1981
Allen, Jesse	2004,	2005,	2006
Ambers, Andy			
Amos, Mike			
Anders, Cliff			
Anderson, Billy	1952,	1953,	1954
Anderson, James 2002,			
Anderson, Lars			
Anderson, Van			
Andreadis, Chris			
Arbaugh, Mike			
Arians, Bruce	,		
Aromire, Boye			
Arrington, Marvin			
Arthur, Richard			
Ashworth, Fred			
Ausbrooks, Dwight			
Austin, Larry 1998,	1999,	2000,	2001

	В			
Baaqee, Mikal				
Babb, Billy				
Babione, Dale				
aggett, Mason				
ailey, Corbin				
ailey, Darryl ailey, Dave				
ailey, Dave ailey, Jeff				
ailey, Leslie	. 1977, 1986	1970,	1979,	1980
Bailey, Ricky		,		.1983
Ballance, Jeff		1984,	1985,	1986
Ballard, Frank				
Banks, Antonio	1993,	1994,	1995,	1996
3anks, Jim				
Banks, Mac				
Barber, J.B				
Barbour, Billy				
Barefoot, Ken				
Barefoot, Ken (Jr.)				
Barile, Ray Barnes, Mitcheal	•••••	1959,	1960,	1901
arnette, Clyde				
Barns, Clinton				
aron, Jim				
arry, Chris				
arton, Bill				
artrug, Ed		1957,	1958,	1959
Basham, Bernard				
ass, Trenton				
Battle, Kwamaine				
Baucia, Chris				
Baylor, Brad				
Beamer, Frank				
Beamer, Shane				
Beard, Dickie Beard, Ralph				
Bearekman, Larry				
Beasley, Chad				
Beasley, Ray				
Beasley, Tom				
Becton, Desmar				
Becton, Nick				
Behl, Dennis			. 1979,	1980
Beiro, Riley				.2011

Belcher, A.H.		
Belcher, Gippy 1976, Belcher, J.R.		
Bell, John 1972,		
Bennett, Bill		
Bennett, Kevin		
Berish, Jason		
Bertovich, Tony		.1971
Beyer, Jeff		
Bianchin, Mike 1993,		
Bigelow, Jud Bird, Cory 1997, 1998,	. 1964,	1967
Birtsch, Greg 1997, 1998, Birtsch, Greg		
Blackburn, Preston 1974, 1970,	1977,	1978
Blacken, Malcolm 1985, 1986,	1987	1988
Blackmon, Tony		
Blandford, Mason		
Blankenship, Bo	. 1985,	1986
Blankenship, Charlie		
Blankenship, Herb		
Bledsoe, Brent		
Bloomer, Joe Blueford, Morris	1962,	1904
Bluerora, Morris 1973, Blunt, Larry 1973, 1974,		
Boatwright, William 1988, 1989,		
Bobbitte, Gerald		
Bocko, Steve 1967,		
Boitnott, Tim 1987,		
Bolton, Jeff 1979,		
Bond, Bob		.1971
Bonner, Detrick		
Booker, Barry 2005,		
Boone, Greg 2006, 2007,		
Booth, Don		
Booth, Jack		
Borden, Karl1987, Borden, Mike		
Bosiack, Tim 1969,		
Boswell, I.W.		
Botnick, Benny		
Bowden, Brent		
Bowe, Nigel 1982,		
Bowen, Rich		.1995
Bowles, Floyd (Jr.) 1945,		
Bowling, Andy 1964,		
Bowling, Herb		
Bowman, Andrew Bowser, Franklin		
Boyce, Xavier		
Boykin, Jarrett 2008, 2009,		
Boyle, Dean		
Bradley, Carl 1996, 1997,		
Bradley, Frank		
Bradley, Henry 1974, 1975,	1976,	1977
Bradley, Nate		
Bradshaw, Bill		
Brammer, Mike		
Branch, Tyrone Breen, Gene		
Breheny, Chris		
Bria, Sammy 1969,		
Briggs, Wayne		
Brilliant, Ricky		
Brinkley, Ed 1956,	1957,	1958
Briscoe, Mark	.1987,	1988
Britts, Bill		
Brooks, Greg 1982, 1983,		
Brooks, Jaymes 2008, 2009, Brown, Cornell 1003, 1007		
Brown, Cornell 1993, 1994, Brown, Duane		
Brown, Frank 1952, 1953,		
Brown, Geoff 1952, 1953, 1980,		
Brown, Glenn		
Brown, Ken 1991, 1992,	1993,	1994
Brown, Nekos 2006, 2007,	2008,	2009
Brown, Ralph 1987,		
Brown, Robert	. 1980,	1981
Brown, Roger 1986, 1987, Brown, Todd		
Brown, Todd Brown, Wiley		
510mil, miley	. 2010,	2011

		•		
Brown, Wilson			1935,	1936
Browne, Wally				
Brownell, Jud			1967,	1968
Bruce, Donnie		1964,	1965,	1966
Bruce, George				1987
Bruce, Maynard			1946,	1947
Bryant, Phil	1988,	1989,	1990,	1991
Bryant, Tommy				1951
Bryson, Jimmy			1989,	1990
Buchanan, G.S				1939
Buckland, Jason				1998
Buie, Chris			2000,	2002
Bulheller, Eddie		1964,	1965,	1966
Bunn, Gene		1976,	1977,	1978
Burchette, Noland				
Burke, John	1990,	1991,	1992,	1993
Burke, Leo	1952,	1953,	1954,	1955
Burks, Jim				
Burleigh, Bryan				
Burleson, Hayes				
Burnell, Keith			2000,	2001
Burnett, Chris				2006
Burnette, Gene				
Burnop, Mike				
Burns, Tommy				
Burns, Vinnie	2001,	2002,	2003,	2004
Bush, Rickey				
Buskirk, Blair				
Butler, Reggie				
Butler, Tee			1999,	2000
Byrd, Ken				
Byrd, Melendez	1989,	1990,	1991,	1992

	С
Cahill, Mike	
Callison, Mike	
Camaioni, Alex	
Camp, Cass	1979, 1980, 1981
Campbell, Bo	. 1989, 1990, 1991, 1992
	. 1988, 1989, 1990, 1991
Campbell, David	
Campbell, Johnny	
Candelas, John	
Cannaday, Mike	
Cannon, Steve	
Canter, Steve	
Capps, Larry	1974, 1975, 1976
	. 2007, 2008, 2009, 2010
	1970, 1971, 1972
Carpenter, Keion	. 1995, 1996, 1997, 1998
	. 2008, 2009, 2010, 2011
	. 1997, 1998, 1999, 2000
	. 1981, 1982, 1983, 1984
Cary, Phil	
Casey, Rickie	
	. 1978, 1979, 1980, 1981
	. 1987, 1988, 1989, 1990
	. 2006, 2007, 2008, 2009
Chapman, Erik	
	. 1988, 1989, 1990, 1991
,	
	. 1995, 1996, 1997, 1998
,	



#### Eugene Chung

Clark, Daniel	
Clark, Gerald	. 1939, 1940, 1941
Clarke, Jake 1980,	1981, 1982, 1983
Clayton, Ju-Ju	
Clifton, Chris 2002,	
Clowney, David 2003,	
Coale, Danny 2008,	
Cobb, Freddie	
Cobb, Lamar	
Cockrell, Randy 1986,	1987, 1988, 1989
Cogan, Dennis	
Colas, Cols 2000,	2001, 2002, 2003
Coleman, Hank 1992,	1993, 1994, 1995
Coleman, Jim	. 1938, 1939, 1940
Coleman, Rainer	
Coles, D.J.	2009, 2010, 2011
Coles, Roscoe 1974,	1975, 1976, 1977
Colley, Robbie	
Collins, J.R	
Collis, Chris	
Collum, Pete	
Colobro, Nick	
Comer, Glen	
Conaty, Billy 1993,	1994 1995 1996
Conlin, Jon	
Connor, Bobby	1055 1056 1057
Constantinides, George	
Conway, Travis	
Cook, Rusty	
Cooke, Donnie	
Cooke, Jack	
Cooper, Chad 2001,	
Cooper, Ron Cooper, Tom	
Copeland, Otis	
Copenhaver, Jim	
Cosh, Chris	
Cothran, Bo	
Courtney, Chris	
Cowan, Howard	
Cowne, John 1980,	1981, 1982, 1983
Cox, David	
Cox, Joe	
Cox, Mark 1982,	
Cox, Mike	
Cox, Rod	
Coyner, Doug	
Crabtree, Bob	
Cramer, Bryson	
Cranwell, Billy	
Cranwell, Dickie	
Crawford, James	
Crawford, Michael 2000,	
Creasey, Skip	
Creekmore, Larry	
Creger, Doug	

## VARSITY LETTERMEN



Tyronne Drakeford

Cregger, Pete 1935, 1936, 1937
Crigger, Dee 1967, 1968, 1969
Crittenden, Ray1992
Cruickshank, Bobby 1954, 1955, 1956
Cruise, Scott 1983, 1984, 1985
Cuba, Chuck1954, 1955
Culicerto, Phil1982
Cullen, Nick 1987, 1988, 1989, 1990
Culpepper, Clarence 1965, 1966, 1967
Cupp, Danny1966, 1968
Cure, Allen 1974, 1975
Cyrus, Chris 1997, 1998, 1999

D	
Dabbs, Bobby	
Dahl, Jeff	981
Dale, Carroll 1956, 1957, 1958, 19	959
Daley, Bill	
Dalzell, Tom	956
Daniels, Greg 1988, 1989, 1990, 19	991
Daniels, Mike 2001, 2002, 2003, 20	004
Daniels, Sam19	992
Daniels, Vince19	
Darnell, W.T19	
Davidson, Ron 1966, 1967, 19	
Davie, Jim 1983, 1984, 1985, 19	
Davis, André 1998, 1999, 2000, 20	
Davis, Anthony 1999, 2000, 2001, 20	
Davis, Don 1990, 1991, 19	
Davis, Ernie 1986, 1987, 0000, 19	
Davis, George19	
Davis, Jim 2000, 2001, 2002, 20	
Davis, Junior1936, 19	
Davis, Marcus 2009, 2010, 20	
Davis, Paul	
Davis, Robert19	
Davis, Ron 1973, 1974, 19	
Davis, Rondal 1974, 1975, 19	
Davis, William	
Dawson, Scott	
Dean, Johnny 1951, 1952, 1953, 19	
Dechristopher, Blake 2008, 2009, 2010, 20	
Dedo, Damon	
DeHart, David	
DelRicco, George 1992, 1993, 1994, 19	
DelViscio, Nick	
DeMarr, Buddy 1970, 19700, 1970, 1970, 1970, 1970, 1970, 1970, 1970, 19	
DeMasi, Steve	
DeMuro, Phil 1937, 1938, 19	
Denardo, Bruce	
Denardo, Pat	
DePoy, James 1990, 1991, 19	
DeShazo, Dick	
DeChana Maurice 1002 1002 1	

128

Develli, Jared 2004, 2005, 2006, 2007
Devlin, W.H1937, 1938
Dew, Nick2011
Dick, Kevin 1973, 1974, 1975
Dickerson, Herman 1934, 1935, 1936
Dillard, Brandon2007, 2009
DiNapoli, Gennaro 1994, 1995, 1996, 1997
DiNardo, Derek2011
Divers, Don 1954, 1955, 1956
Dobbins, John 1970, 1971, 1972
Dodge, Ben 1934, 1935
Dodson, Dennis 1971, 1972, 1973
Dodson, George1973
Dolphin, Dave 1975, 1976, 1978
Donahue, Mike1999, 2000
Donnelly, Sean 1985, 1986, 1987
Dotson, William 1990, 1991
Doty, Jeff1991
Dove, Mitch1986, 1988
Dovel, Scott 1978, 1979, 1980, 1981
Doxey, Lloyd 1935, 1936, 1937
Dozier, Vernon 1993, 1994
Drager, Chris 2008, 2009, 2010, 2011
Drakeford, Tyronne 1990, 1991, 1992, 1993
Drew, Greg 1986, 1987
Drinkard, John 1977, 1978, 1979
Druckenmiller, Jim 1993, 1994, 1995, 1996
Dudley, Tim1985
Dunlevy, Jud2007
Dunn, Jon 2001, 2002, 2003, 2004
Dunn, Randall2011
Dutton, Hubert 1947, 1948, 1949
Dyer, Daniel2011

	E	
Eadie, Josh		2010
Eakin, Lowell		
Easlick, Doug		2003
Eastman, Frank		1959
Ebert, Dave		
Eddy, Danny		
Edison, Pedro		1996
Edmond, Tyron	1995, 1996, 1997,	1998
Edmonds, Brian	1993, 1994, 1995,	1996
Edmonds, Johnnie		1980
Edwards, Billy	1963, 1964,	1965
Edwards, Danny		
Edwards, Ken		
Edwards, Lacy	1962, 1963,	1964
Edwards, Randall		1961
Edwards, Tariq		2011
Edwards, Tommy		1994
Ellenbogen, Bill		1972
Ellis, Chris	2004, 2005, 2006,	2007
Ellison, M.L		1939
Ellison, Shelly		1997
Ellsworth, Steve	1983, 1984, 1985,	1986
Engelberger, John	1996, 1997, 1998,	1999
England, Ray	1955, 1956,	1957
Engle, Paul	1976, 1977,	1978
English, Red		1933
Evans, Darren		2010
Evans, George	1979, 1980, 1981,	1982
Everett, David	1985, 1986,	1987
Exum, Antone		2011

#### 

Fisher, Gene 1965, 1966, 1967
Fittro, Louis 1934, 1935
Fitts, Ray 1982, 1983, 1984, 1985
Fitzgerald, John 1980, 1981, 1982
Fitzgerald, Kelly
Fitzgerald, Mickey 1976, 1977, 1978, 1979
FitzHugh, John 1970, 1977, 1978, 1987
Fixx, Jimmy
Fleenor, Glen
Flowers, Brandon 2005, 2006, 2007
Flowers, William1996
Foltz, Joe1942
Foran, Jay1990
Forbes, Charles1945
Ford, Gillett 1979, 1980, 1981, 1982
Forrest, Chris1985
Forrest, Jamie
Foster, Moses
Foussekis, George 1965, 1966, 1967
Fox, Bill
Fox, Rich 1986, 1987, 1988, 1989
Francisco, Tommy
Frank, Ron
Franklin, Milton
Frazee, Barry
Frederick, Eustace 1950, 1951
Freeman, Antonio 1991, 1992, 1993, 1994
Freund, Scott1991
Friday, Steven 2008, 2009, 2010
Frontain, Ken1982, 1983
Frulla, Bob 1984, 1985, 1986
Fry, Hannon
Fry, Keener
Frye, Brandon
Fuerst, Gary
Fuller, Austin
Fuller, Kyle
Fuller, Nelson
Fuller, Vincent
Furrer, Will 1988, 1989, 1990, 1991

### G

<b>v</b>	
Gaines, Jerry	
Gallagher, Jack	
Galloway, Steve	1972, 1973, 1975
Gambone, John	1978, 1979, 1980
Garber, Barry	1972, 1973, 1974
Garcia, Sal	1964, 1965, 1966
Garland, Roger	
Gates, Chester	1951
Gaugler, Jim	
Gayle, James	
Gentry, Bo	2011
George, George	
German, Bob	
Giacolone, Mike 1979,	1980, 1981, 1982
Gibson, Jacob	
Gibson, Keith 1973,	1974, 1975, 1976
Gibson, Lyndell	
Gilchrist, Jeremy	
Gildersleeve, Marcus	
Gillespie, Dave	
Gilley, Richard	
Glatthorn, Bruce	
Glennon, Sean 2004,	2006, 2007, 2008
Glick, Chris	
Goff, Lance	
Good, Rodney	
Goode, Dick	
Goodman, Richard	
Goodwin, John	
Gordon, Corey 2004,	
Gordon, Leon 1981,	
Gore, Brandon 2003,	
Gorham, Billy	
Gosney, H.W.	
Gouveia-Winslow, Jeron	
Gowin, Will	
Graham, Richard	,,
Graham, Shayne 1996,	1997, 1998, 1999

Granby, John 1987, 1988, 1989, 1991
Grantham, Todd 1985, 1986, 1987, 1988
Grantz, Shon1989
Graves, John 2007, 2008, 2009, 2010
Graves, Preston
Gray, Keith
Gray, Torrian 1993, 1994, 1995, 1996
Grayson, Shawn 1990, 1992
Green, Dave 1961, 1962, 1963
Green, Eric 2000, 2001, 2003, 2004
Green, Jerry 1967, 1968, 1969
Green, Larry 1993, 1994, 1995, 1997
Green, Newt 1961, 1962, 1963
Greenwood, Todd 1982, 1983, 1984, 1985
Gregory, Bob1962
Gregory, Tony
Gresh, Trey2011
Griffin, James
Griffith, Bob 1965, 1966, 1967
Grimm, Chad
Grimm, Cody 2006, 2007, 2008, 2009
Grinus, Bill
Grizzard, Harold 1951, 1952, 1953
Groom, Tommy 1964, 1965, 1966
Grove, Jake 2000, 2002, 2003
Grube, Chad1989, 1990
Gwaltney, Dwayne 1984, 1985, 1986

### Н

11	
Hackbirth, David1989, 199	0
Hagood, Jay 1993, 1994, 1995, 199	
Hair, Tally199	
Hairston, Kerwin 1996, 199	
Hale, Steve 1985, 1986, 1987, 198	
Hall, Bus193	
Hall, DeAngelo 2001, 2002, 200	
Hall, George 1968, 1969, 197	
Hall, John 1954, 1955, 195	6
Hall, Ricky 1998, 199	9
Hall, Ricky197	
Hall, Tom 1986, 1987, 198	8
Hall, Vince 2004, 2005, 2006, 200	7
Halstead, David1972, 1972	3
Hamilton, J.L	5
Hamilton, Justin 2002, 2003, 2004, 200	5
Hamlette, Isaiah201	
Hamlin, Jared 1992, 1993, 1994	4
Handy, Ken 1996, 1997, 1998	8
Hanly, Les 1963, 1964, 196	
Hansrote, Larry	0
Hardee, Billy (III) 2000, 2001, 200	
Hardee, Billy (Jr.) 1973, 1974, 197	5
Haren, Jim 1952, 1953, 195	
Hargrove, Frank	
Hargrove, James 1989, 1990, 199	
Harman, Rick	
Harper, Justin	
Harris, Alan 1982, 1984, 198	
Harris, Bob 1958, 196	
Harris, Victor 2005, 2006, 2007, 200	8
Harris, Walt	
Harrison, Angelo 1995, 1996, 1997, 199	
Hartman, Tom 1982, 1983, 198	4
Hartzog, Jeff	
Harvey, Waddey 1966, 1967, 196	
Hash, Ryan	
Hawkes, Michael 1996, 1997, 1998, 199	
Hawkins, Cullen 1996, 1997, 1999, 200	n
Hawkins, Ron	
Hawkins, Scott	
Hawkins, Tommy	
Hayes, Eric	
Haynes, Jeff	
Hazley, Chris	
Hazzard, Noland 1982, 1983, 1984, 198	
Heath, George 1973, 1974, 1975, 197	
Hebron, Vaughn 1973, 1974, 1975, 197 Hebron, Vaughn	2
Hedrick, Jim	
Hedrick, Jim	
Hegamyer, Wittiam	
1972, 197	5

DeShazo, Maurice..... 1992, 1993, 1994

Heizer, Mike 1975, 1976,	1977
Henderson, Bert 1967, 1968,	1969
Henderson, Chris 1986, 1987,	
Henderson, John 1938, 1939, 1940,	1941
Henley, Stacy 1991, 1992, 1993,	1994
Henry, Kent 1971, 1972,	
Henry, Mel 1935, 1936,	1937
Henry, Pat1958,	1959
Herb, Charlie 1950, 1952,	
Herdman, Darwin 1987, 1988, 1990,	1990
Herndon, John 1954, 1955,	1957
Herndon, Larry	
Hess, Bob 1945, 1946,	
Hewitt, Wayne	.1964
Hickam, Jim 1962,	1963
Hicks, Philip	
Hiler, Dick	.1950
Hill, Brenden 2004, 2005,	2006
Hill, Cris	
Hill, Danny 1976, 1977, 1978,	1979
Hill, Mike1981,	1982
Hill, Robert	
Hill, Scott 1986, 1987, 1988,	1989
Hilman, J.B	1051
Hines, Charlie 1959, 1960,	1961
Hite, Billy 1979, 1980, 1981,	1982
Hite, Gene	
Hobbs, Fran	.1950
Hodges, G.D.	
Hodges, Mike 1990, 1991,	1992
Hodgson, Andy	.1950
Hoestine, G.W	
Hoffmann, Joe1942,	1946
Holbrook, Gerald	1961
Holbrook, Wynston	.1962
Holland, Brandon	.2007
Holland, Jeff 1993, 1994,	
Holloway, Stephan 1989, 1990,	1991
Holmes, Jermaine 1992, 1994,	1995
Holsclaw, Billy 1956, 1957,	
Holsclaw, Duncan 1932, 1933,	1934
Holsclaw, Duncan 1957, 1958,	
Holsinger, Ron 1969, 1970,	1971
-	
Holt, Chris 1990, 1991,	1992
Holt, Chris 1990, 1991, Holt, Cory 2005, 2006, 2007,	1992 2008
Holt, Chris 1990, 1991,	1992 2008
Holt, Chris	1992 2008 1978
Holt, Chris	1992 2008 1978 2011
Holt, Chris         1990, 1991,           Holt, Cory         2005, 2006, 2007,           Holway, Dickie         1976, 1977,           Hopkins, Antoine         2009, 2010,           Hopkins, Archie         1988, 1989,	1992 2008 1978 2011 1990
Holt, Chris         1990, 1991,           Holt, Cory         2005, 2006, 2007,           Holway, Dickie         1976, 1977,           Hopkins, Antoine         2009, 2010,           Hopkins, Archie         1988, 1989,	1992 2008 1978 2011 1990
Holt, Chris         1990, 1991,           Holt, Cory         2005, 2006, 2007,           Holway, Dickie         1976, 1977,           Hopkins, Antoine         2009, 2010,           Hopkins, Archie         1988, 1989,           Hopkins, Derrick         2010,	1992 2008 1978 2011 1990 2011
Holt, Chris         1990, 1991,           Holt, Cory         2005, 2006, 2007,           Holway, Dickie         1976, 1977,           Hopkins, Antoine         2009, 2010,           Hopkins, Archie         1988, 1989,           Hopkins, Derrick         2010,           Hopkins, Oren         1946, 1947, 1948,	1992 2008 1978 2011 1990 2011 2011 1949
Holt, Chris         1990, 1991,           Holt, Cory         2005, 2006, 2007,           Holway, Dickie         1976, 1977,           Hopkins, Antoine         2009, 2010,           Hopkins, Archie         1988, 1989,           Hopkins, Derrick         2010,           Hopkins, Oren.         1946, 1947, 1948,           Hopper, James         2010,	1992 2008 1978 2011 1990 2011 1949 2011
Holt, Chris         1990, 1991,           Holt, Cory         2005, 2006, 2007,           Holway, Dickie         1976, 1977,           Hopkins, Antoine         2009, 2010,           Hopkins, Archie         1988, 1989,           Hopkins, Derrick         2010,           Hopkins, Oren.         1946, 1947, 1948,           Hopper, James         2010,	1992 2008 1978 2011 1990 2011 1949 2011
Holt, Chris         1990, 1991,           Holt, Cory         2005, 2006, 2007,           Holway, Dickie         1976, 1977,           Hopkins, Antoine         2009, 2010,           Hopkins, Archie         1988, 1989,           Hopkins, Derrick         2010,           Hopkins, Oren         1946, 1947, 1948,           Hopper, James         2010,           Horoszko, Pete         1971, 1972,	1992 2008 1978 2011 1990 2011 1949 2011 1949 2011 1973
Holt, Chris         1990, 1991,           Holt, Cory         2005, 2006, 2007,           Holway, Dickie         1976, 1977,           Hopkins, Antoine         2009, 2010,           Hopkins, Archie         1988, 1989,           Hopkins, Derrick         2010,           Hopkins, Oren         1946, 1947, 1948,           Hopper, James         2010,           Horoszko, Pete         1971, 1972,           Hosley, Jayron         2009, 2010,	1992 2008 1978 2011 1990 2011 1949 2011 1973 2011
Holt, Chris         1990, 1991,           Holt, Cory         2005, 2006, 2007,           Holway, Dickie         1976, 1977,           Hopkins, Antoine         2009, 2010,           Hopkins, Archie         1988, 1989,           Hopkins, Derrick         2010,           Hopkins, Oren         1946, 1947, 1948,           Hopper, James         2010,           Horoszko, Pete         1971, 1972,	1992 2008 1978 2011 1990 2011 1949 2011 1973 2011
Holt, Chris         1990, 1991,           Holt, Cory         2005, 2006, 2007,           Holway, Dickie         1976, 1977,           Hopkins, Antoine         2009, 2010,           Hopkins, Archie         1988, 1989,           Hopkins, Derrick         2010,           Hopkins, Derrick         2010,           Hopkins, Oren         1946, 1947, 1948,           Hopper, James         2010,           Horoszko, Pete         1971, 1972,           Hosley, Jayron         2009, 2010,	1992 2008 1978 2011 1990 2011 1949 2011 1973 2011 .1969
Holt, Chris         1990, 1991,           Holt, Cory         2005, 2006, 2007,           Holway, Dickie         1976, 1977,           Hopkins, Antoine         2009, 2010,           Hopkins, Archie         1988, 1989,           Hopkins, Derrick         2010,           Hopkins, Derrick         2010,           Hopkins, Oren         1946, 1947, 1948,           Hopper, James         2010,           Horoszko, Pete         1971, 1972,           Hosley, Jayron         2009, 2010,           Hosp, Bob         1974, 1975,	1992 2008 1978 2011 1990 2011 1949 2011 1973 2011 .1969 1976
Holt, Chris         1990, 1991,           Holt, Cory         2005, 2006, 2007,           Holway, Dickie         1976, 1977,           Hopkins, Antoine         2009, 2010,           Hopkins, Archie         1988, 1889,           Hopkins, Derrick         2010,           Hopkins, Oren.         1946, 1947, 1948,           Hopper, James         2010,           Horoszko, Pete         1971, 1972,           Hosley, Jayron         2009, 2010,           Hosp, Bob         1974, 1975,           House, Bill         1969, 1970,	1992 2008 1978 2011 1990 2011 1949 2011 1973 2011 .1969 1976 1971
Holt, Chris         1990, 1991,           Holt, Cory         2005, 2006, 2007,           Holway, Dickie         1976, 1977,           Hopkins, Antoine         2009, 2010,           Hopkins, Archie         1988, 1989,           Hopkins, Derrick         2010,           Hopkins, Derrick         2010,           Hopkins, Oren         1946, 1947, 1948,           Hopper, James         2010,           Horoszko, Pete         1971, 1972,           Hosley, Jayron         2009, 2010,           Hosp, Bob         1974, 1975,	1992 2008 1978 2011 1990 2011 1949 2011 1973 2011 .1969 1976 1971
Holt, Chris         1990, 1991,           Holt, Cory         2005, 2006, 2007,           Holway, Dickie         1976, 1977,           Hopkins, Antoine         2009, 2010,           Hopkins, Archie         1988, 1989,           Hopkins, Derrick         2010,           Hopkins, Oren         1946, 1947, 1948,           Hopper, James         2010,           Hospkins, Oren         2009, 2010,           Horoszko, Pete         1971, 1972,           Hosles, Jayron         2000, 2010,           Hosp, Bob.         1974, 1975,           Houff, Tony         1974, 1975,           House, Bill         1963, 1970,           Houseright, Bill.1973, 1974, 1975, 1976,         1976, 1976,	1992 2008 1978 2011 1990 2011 1949 2011 1973 2011 .1969 1976 1971 1977
Holt, Chris         1990, 1991,           Holt, Cory         2005, 2006, 2007,           Holway, Dickie         1976, 1977,           Hopkins, Antoine         2009, 2010,           Hopkins, Archie         2009, 2010,           Hopkins, Archie         2010,           Hopkins, Oren.         1946, 1947, 1948,           Hopper, James         2010,           Horoszko, Pete         1971, 1972,           Hosley, Jayron         2009, 2010,           Hosp, Bob.         1974, 1975,           Houseright, Bill.         1973, 1974, 1975, 1976,           Houseright, Bill (Jr.)         1974, 1975, 1976,	1992 2008 1978 2011 1990 2011 1949 2011 1973 2011 .1969 1976 1971 1977 .1995
Holt, Chris       1990, 1991,         Holt, Cory       2005, 2006, 2007,         Holway, Dickie       1976, 1977,         Hopkins, Antoine       2009, 2010,         Hopkins, Archie       1988, 1989,         Hopkins, Derrick       2010,         Hopkins, Oren       1946, 1947, 1948,         Hopper, James       2010,         Horoszko, Pete       1971, 1972,         Hosley, Jayron       2009, 2010,         Hosp, Bob       1974, 1975,         Houser, Bill       1973, 1974, 1975, 1976,         Houseright, Bill (Jr.)       Houseright, Jake         Houseright, Jake       1998, 1999, 2000,	1992 2008 1978 2011 1990 2011 1949 2011 1973 2011 .1969 1976 1971 1977 .1995 2001
Holt, Chris       1990, 1991,         Holt, Cory       2005, 2006, 2007,         Holway, Dickie       1976, 1977,         Hopkins, Antoine       2009, 2010,         Hopkins, Archie       1988, 1989,         Hopkins, Derrick       2010,         Hopkins, Oren       1946, 1947, 1948,         Hopper, James       2010,         Horoszko, Pete       1971, 1972,         Hosley, Jayron       2009, 2010,         Hosp, Bob       1974, 1975,         Houser, Bill       1973, 1974, 1975, 1976,         Houseright, Bill (Jr.)       Houseright, Jake         Houseright, Jake       1998, 1999, 2000,	1992 2008 1978 2011 1990 2011 1949 2011 1973 2011 .1969 1976 1971 1977 .1995 2001
Holt, Chris         1990, 1991,           Holt, Cory         2005, 2006, 2007,           Holway, Dickie         1976, 1977,           Hopkins, Antoine         2009, 2010,           Hopkins, Archie         1988, 1989,           Hopkins, Crenic         1984, 1987,           Hopkins, Oren.         1946, 1947, 1948,           Hopper, James         2010,           Horoszko, Pete         1971, 1972,           Hosley, Jayron         2009, 2010,           Hosp, Bob.         1969, 1970,           Houseright, Bill .1973, 1974, 1975, 1976,         Houseright, Bill .1973, 1974, 1975, 1976,           Houseright, Jake         1998, 1999, 2000,           Houseright, Jonas         2006, 2007,	1992 2008 1978 2011 1990 2011 1949 2011 1979 2011 1976 1976 1971 1977 .1995 2001 2008
Holt, Chris         1990, 1991,           Holt, Cory         2005, 2006, 2007,           Holway, Dickie         1976, 1977,           Hopkins, Antoine         2009, 2010,           Hopkins, Archie         1988, 1989,           Hopkins, Crenic         1988, 1989,           Hopkins, Oren         1946, 1947, 1948,           Hopper, James         2010,           Horoszko, Pete         1971, 1972,           Hosley, Jayron         2009, 2010,           Hosp, Bob.         1969, 1970,           Houseright, Bill. 1973, 1974, 1975, 1976,         Houseright, Jake           Houseright, Jake         1998, 1999, 2000,           Houseright, Jonas         2006, 2007,           Howard, Harry         2006, 2007,	1992 2008 1978 2011 1990 2011 1949 2011 1973 2011 1976 1976 1977 .1995 2001 2008 .1934
Holt, Chris         1990, 1991,           Holt, Cory         2005, 2006, 2007,           Holway, Dickie         1976, 1977,           Hopkins, Antoine         2009, 2010,           Hopkins, Archie         1988, 1989,           Hopkins, Crenic         1984, 1987,           Hopkins, Oren.         1946, 1947, 1948,           Hopper, James         2010,           Horoszko, Pete         1971, 1972,           Hosley, Jayron         2009, 2010,           Hosp, Bob.         1969, 1970,           Houseright, Bill .1973, 1974, 1975, 1976,         Houseright, Bill .1973, 1974, 1975, 1976,           Houseright, Jake         1998, 1999, 2000,           Houseright, Jonas         2006, 2007,	1992 2008 1978 2011 1990 2011 1949 2011 1973 2011 1976 1976 1977 .1995 2001 2008 .1934
Holt, Chris       1990, 1991,         Holt, Cory       2005, 2006, 2007,         Holway, Dickie       1976, 1977,         Hopkins, Antoine       2009, 2010,         Hopkins, Antoine       1988, 1989,         Hopkins, Archie       1988, 1989,         Hopkins, Oren       1946, 1947, 1948,         Hopper, James       2010,         Horoszko, Pete       1971, 1972,         Hosley, Jayron       2009, 2010,         Hosp, Bob.       1969, 1970,         Houseright, Bill .1973, 1974, 1975, 1976,       Houseright, Bill .1973, 1974, 1975, 1976,         Houseright, Bill .017,       1998, 1999, 2000,         Houseright, Jake       1998, 1999, 2000,         Houseright, Jonas       2006, 2007,         Howard, Harry       1982, 1983, 1984	1992 2008 1978 2011 1990 2011 1949 2011 1973 2011 .1969 1976 1977 .1995 2001 2008 .1934 1985
Holt, Chris       1990, 1991,         Holt, Cory       2005, 2006, 2007,         Holway, Dickie       1976, 1977,         Hopkins, Antoine       2009, 2010,         Hopkins, Archie       1988, 1989,         Hopkins, Derick       2010,         Hopkins, Oren       1946, 1947, 1948,         Hopper, James       2010,         Horoszko, Pete       1971, 1972,         Hosles, Ball       2009, 2010,         Hosp, Bob.       1969, 1970,         Houser, Bill       1973, 1974, 1975, 1976,         Houseright, Bill (Jr.)       1908, 1999, 2000,         Houseright, Jake       2006, 2007,         Houseright, Janas       2006, 2007,         Houseright, Janas       2006, 2007,         Howard, Harry       Howell, Terrence         Howell, Terrence       1982, 1983, 1984,         Hromyak, Andy       1971,	1992 2008 1978 2011 1990 2011 1949 2011 1973 2011 .1969 1976 1977 .1995 2001 2008 .1934 1985 1972
Holt, Chris       1990, 1991,         Holt, Cory       2005, 2006, 2007,         Holway, Dickie       1976, 1977,         Hopkins, Antoine       2009, 2010,         Hopkins, Antoine       1988, 1989,         Hopkins, Archie       1988, 1989,         Hopkins, Oren       1946, 1947, 1948,         Hopper, James       2010,         Horoszko, Pete       1971, 1972,         Hosley, Jayron       2009, 2010,         Hosp, Bob.       1969, 1970,         Houseright, Bill .1973, 1974, 1975, 1976,       Houseright, Bill .1973, 1974, 1975, 1976,         Houseright, Bill .017,       1998, 1999, 2000,         Houseright, Jake       1998, 1999, 2000,         Houseright, Jonas       2006, 2007,         Howard, Harry       1982, 1983, 1984	1992 2008 1978 2011 1990 2011 1949 2011 1973 2011 .1969 1976 1977 .1995 2001 2008 .1934 1985 1972
Holt, Chris       1990, 1991,         Holt, Cory       2005, 2006, 2007,         Holway, Dickie       1976, 1977,         Hopkins, Antoine       2009, 2010,         Hopkins, Archie       1988, 1989,         Hopkins, Derick       2010,         Hopkins, Oren       1946, 1947, 1948,         Hopper, James       2010,         Horoszko, Pete       1971, 1972,         Hosles, Ball       2009, 2010,         Hosp, Bob.       1969, 1970,         Houser, Bill       1973, 1974, 1975, 1976,         Houseright, Bill (Jr.)       1908, 1999, 2000,         Houseright, Jake       2006, 2007,         Houseright, Janas       2006, 2007,         Houseright, Janas       2006, 2007,         Howard, Harry       Howell, Terrence         Howell, Terrence       1982, 1983, 1984,         Hromyak, Andy       1971,	1992 2008 1978 2011 1990 2011 1949 2011 1973 2011 1973 2011 1976 1976 1977 .1995 2001 2008 .1934 1985 1972 1940
Holt, Chris       1990, 1991,         Holt, Cory       2005, 2006, 2007,         Holway, Dickie       1976, 1977,         Hopkins, Antoine       2009, 2010,         Hopkins, Archie       1988, 1989,         Hopkins, Derick       2010,         Hopkins, Oren       1946, 1947, 1948,         Hopper, James       2010,         Horszko, Pete       1971, 1972,         Hosley, Jayron       2009, 2010,         Hosp, Bob.       1969, 1970,         Houff, Tony       1974, 1975,         Houseright, Bill       1973, 1974, 1975, 1976,         Houseright, Bill (Jr.)       190seright, Jaka.         Howard, Harry       2006, 2007,         Howard, Harry       1971, 1972,         Howard, Harry       1974, 1975, 1976,         Howard, Harry       1988, 1939, 1984,         Howard, Rankin       1938, 1939,         Hudson, Rankin       1938, 1939,	1992 2008 1978 2011 1990 2011 1949 2011 1973 2011 1973 2011 1976 1977 .1995 2001 2008 .1934 1985 1972 1940 .1992
Holt, Chris       1990, 1991,         Holt, Cory       2005, 2006, 2007,         Holway, Dickie       1976, 1977,         Hopkins, Antoine       2009, 2010,         Hopkins, Archie       1988, 1989,         Hopkins, Oren.       1946, 1947, 1948,         Hopper, James       2010,         Horoszko, Pete       1971, 1972,         Hosley, Jayron       2009, 2010,         Hosp, Bob.       1974, 1975,         Houseright, Bill       1973, 1974, 1975, 1976,         Houseright, Jake       1998, 1999, 2000,         Houseright, Jonas       2006, 2007,         Howard, Harry       1938, 1939,         Howell, Terrence       1932, 1933, 1934,         Hromyak, Andy       1938, 1939,         Hudson, Rakin       1938, 1939,         Hudson, Robby       Huff, Dick	1992 2008 1978 2011 1990 2011 1949 2011 1973 2011 1973 2011 1976 1977 1977 1995 2001 2008 .1934 1985 1972 1940 .1992 .1949
Holt, Chris       1990, 1991,         Holt, Cory       2005, 2006, 2007,         Holway, Dickie       1976, 1977,         Hopkins, Antoine       2009, 2010,         Hopkins, Archie       1988, 1989,         Hopkins, Derick       2010,         Hopkins, Oren       1946, 1947, 1948,         Hopper, James       2010,         Horszko, Pete       1971, 1972,         Hosley, Jayron       2009, 2010,         Hosp, Bob.       1969, 1970,         Houff, Tony       1974, 1975,         Houseright, Bill       1973, 1974, 1975, 1976,         Houseright, Bill (Jr.)       190seright, Jaka.         Howard, Harry       2006, 2007,         Howard, Harry       1971, 1972,         Howard, Harry       1974, 1975, 1976,         Howard, Harry       1988, 1939, 1984,         Howard, Rankin       1938, 1939,         Hudson, Rankin       1938, 1939,	1992 2008 1978 2011 1990 2011 1949 2011 1973 2011 1973 2011 1976 1977 1977 1995 2001 2008 .1934 1985 1972 1940 .1992 .1949
Holt, Chris       1990, 1991,         Holt, Cory       2005, 2006, 2007,         Holway, Dickie       1976, 1977,         Hopkins, Antoine       2009, 2010,         Hopkins, Archie       1988, 1989,         Hopkins, Oren       1946, 1947, 1948,         Hopper, James       2010,         Horoszko, Pete       1971, 1972,         Hosley, Jayron       2009, 2010,         Hosp, Bob.       1974, 1975,         Houser, Bill       1973, 1974, 1975, 1976,         Houseright, Bill (Jr.)       1908, 1999, 2000,         Houseright, Jake       1998, 1999, 2000,         Houseright, Jonas       2006, 2007,         Howard, Harry       1982, 1983, 1984,         Hudson, Rankin       1938, 1939,         Hudson, Rankin       1938, 1939,         Hudson, Robby       1971, 1972,         Hudson, Robby       1932, 1933,	1992 2008 1978 2011 1990 2011 1949 2011 1973 2011 1973 2011 1976 1977 1995 2001 2008 .1934 1985 1972 1940 .1992 .1949
Holt, Chris       1990, 1991,         Holt, Cory       2005, 2006, 2007,         Holway, Dickie       1976, 1977,         Hopkins, Antoine       2009, 2010,         Hopkins, Archie       1988, 1989,         Hopkins, Oren.       1946, 1947, 1948,         Hopper, James       2010,         Horoszko, Pete       1971, 1972,         Hosley, Jayron       2009, 2010,         Hosp, Bob.       1969, 1970,         Houseright, Bill .1973, 1974, 1975, 1976,         Houseright, Jake       1998, 1999, 2000,         Houseright, Jonas       2006, 2007,         Howard, Harry       1938, 1939,         Hudson, Rankin       1938, 1939,         Hudson, Rankin       1938, 1939,         Hudson, Robby       Huff, Dick         Huff, Dick       1932, 1933,         Hughes, Mike       1977,	1992 2008 1978 2011 1990 2011 1949 2011 1973 2011 1973 2011 1976 1977 1995 2001 2008 .1934 1985 1972 1940 .1992 1934 1934
Holt, Chris       1990, 1991,         Holt, Cory       2005, 2006, 2007,         Holway, Dickie       1976, 1977,         Hopkins, Antoine       2009, 2010,         Hopkins, Archie       1988, 1989,         Hopkins, Derick       2010,         Hopkins, Oren       1946, 1947, 1948,         Hopper, James       2010,         Hosp, Bob.       2009, 2010,         House, Bill       1974, 1975,         House, Bill       1968, 1997,         Houseright, Bill (Jr.)       1968, 1997,         Houseright, Jaka       2000, 2000,         Houseright, Jala       1998, 1999, 2000,         Howell, Harry       Howell, Terrence         Howell, Terrence       1982, 1983, 1984,         Hromyak, Andy       1971,         Hudson, Rakin       1938, 1939,         Huff, Dick       1972, 1933,         Huffman, Richard       1932, 1933,         Huffman, Richard       1932, 1931,         Hughes, Tom       1951, 1952,	1992 2008 1978 2011 1990 2011 1949 2011 1973 2011 1973 2011 1975 1976 1976 1977 1995 2001 2008 1934 1985 1972 1940 .1992 .1949 1934 1978 1953
Holt, Chris       1990, 1991,         Holt, Cory       2005, 2006, 2007,         Holway, Dickie       1976, 1977,         Hopkins, Antoine       2009, 2010,         Hopkins, Archie       1988, 1989,         Hopkins, Oren.       1946, 1947, 1948,         Hopper, James       2010,         Horoszko, Pete       1971, 1972,         Hosley, Jayron       2009, 2010,         Hosp, Bob.       1969, 1970,         Houseright, Bill .1973, 1974, 1975, 1976,         Houseright, Jake       1998, 1999, 2000,         Houseright, Jonas       2006, 2007,         Howard, Harry       1938, 1939,         Hudson, Rankin       1938, 1939,         Hudson, Rankin       1938, 1939,         Hudson, Robby       Huff, Dick         Huff, Dick       1932, 1933,         Hughes, Mike       1977,	1992 2008 1978 2011 1990 2011 1949 2011 1973 2011 1973 2011 1975 1976 1976 1977 1995 2001 2008 1934 1985 1972 1940 .1992 .1949 1934 1978 1953
Holt, Chris       1990, 1991,         Holt, Cory       2005, 2006, 2007,         Holway, Dickie       1976, 1977,         Hopkins, Antoine       2009, 2010,         Hopkins, Archie       1988, 1989,         Hopkins, Derrick       2010,         Hopkins, Oren       1946, 1947, 1948,         Hopper, James       2010,         Hosp, Bob       2009, 2010,         House, Bill       1974, 1975,         House, Bill       1969, 1970,         Houseright, Bill (Jr.)       1998, 1999, 2000,         Houseright, Jake       1998, 1999, 2000,         Howseright, Jake       1982, 1983, 1984,         Hromyak, Andy       1971,         Hudson, Rankin       1932, 1933,         Huffman, Richard       1932, 1933,         Huffman, Richard       1932, 1933,         Huffman, Richard       1932, 1933,         Huffman, Richard       1932, 1933,         Hughes, Mike       1971,         Hughes, Com       1951, 1952,         Humes, Cedric       2002, 2003, 2004,	1992 2008 1978 2011 1990 2011 1949 2011 1973 2011 1973 2011 1976 1976 1977 1995 2001 2008 .1934 1985 1972 1940 .1992 .1949 1934 1978 1953 2005
Holt, Chris       1990, 1991,         Holt, Cory       2005, 2006, 2007,         Holway, Dickie       1976, 1977,         Hopkins, Antoine       2009, 2010,         Hopkins, Archie       1988, 1989,         Hopkins, Derrick       2010,         Hopkins, Oren       1946, 1947, 1948,         Hopper, James       2010,         Horszko, Pete       1971, 1972,         Hosley, Jayron       2009, 2010,         Hosp, Bob.       1969, 1970,         Houser, Bill       1974, 1975, 1976,         Houseright, Bill (Jr.)       1998, 1999, 2000,         Houseright, Jaka       1998, 1999, 2000,         Houseright, Jaka       2006, 2007,         Howald, Harry       1982, 1983, 1984,         Hormyak, Andy       1971,         Hudson, Rankin       1938, 1939,         Hudson, Robby       1934, 1932, 1933,         Huffman, Richard       1932, 1933,         Hughes, Tom       1951, 1952,         Humes, Cedric       2002, 2002, 2004, 2004,         Humes, Cedric       2002, 2003, 2004,	1992 2008 1978 2011 1990 2011 1949 2011 1973 2011 1973 2011 1976 1976 1977 .1995 2001 2008 .1934 1985 1972 1940 .1992 .1949 1934 1978 1953 2005 .1990
Holt, Chris       1990, 1991,         Holt, Cory       2005, 2006, 2007,         Holway, Dickie       1976, 1977,         Hopkins, Antoine       2009, 2010,         Hopkins, Archie       1988, 1989,         Hopkins, Derick       2010,         Hopkins, Oren       1946, 1947, 1948,         Hopper, James       2010,         Horszko, Pete       1971, 1972,         Hosley, Jayron       2009, 2010,         Hosp, Bob       1974, 1975,         Houff, Tony       1974, 1975, 1976,         Houseright, Bill (Jr.)       1998, 1999, 2000,         Houseright, Jake       1998, 1999, 2000,         Houseright, Jonas       2006, 2007,         Howad, Harry       1974, 1975,         Howell, Terrence       1982, 1983, 1984,         Hromyak, Andy       1971,         Hudson, Rankin       1938, 1939,         Hudffnan, Richard       1932, 1933,         Hudffnan, Richard       1932, 1933,         Hudffman, Richard       1951, 1952,         Humes, Cedric.       2002, 2003, 2004,         Hummel, Scott.       1968,	1992 2008 1978 2011 1990 2011 1949 2011 1973 2011 1973 2011 1976 1977 .1995 2001 2008 .1934 1985 1972 1940 .1992 .1949 1934 1973 2005 .1990 1969
Holt, Chris       1990, 1991,         Holt, Cory       2005, 2006, 2007,         Holway, Dickie       1976, 1977,         Hopkins, Antoine       2009, 2010,         Hopkins, Archie       1988, 1989,         Hopkins, Derrick       2010,         Hopkins, Oren       1946, 1947, 1948,         Hopper, James       2010,         Horszko, Pete       1971, 1972,         Hosley, Jayron       2009, 2010,         Hosp, Bob.       1969, 1970,         Houser, Bill       1974, 1975, 1976,         Houseright, Bill (Jr.)       1998, 1999, 2000,         Houseright, Jaka       1998, 1999, 2000,         Houseright, Jaka       2006, 2007,         Howald, Harry       1982, 1983, 1984,         Hormyak, Andy       1971,         Hudson, Rankin       1938, 1939,         Hudson, Robby       1934, 1932, 1933,         Huffman, Richard       1932, 1933,         Hughes, Tom       1951, 1952,         Humes, Cedric       2002, 2002, 2004, 2004,         Humes, Cedric       2002, 2003, 2004,	1992 2008 1978 2011 1990 2011 1949 2011 1973 2011 1973 2011 1976 1977 .1995 2001 2008 .1934 1985 1972 1940 .1992 .1949 1934 1973 2005 .1990 1969
Holt, Chris       1990, 1991,         Holt, Cory       2005, 2006, 2007,         Holway, Dickie       1976, 1977,         Hopkins, Antoine       2009, 2010,         Hopkins, Archie       1988, 1989,         Hopkins, Derrick       2010,         Hopkins, Oren       1946, 1947, 1948,         Hopper, James       2010,         Horoszko, Pete       1971, 1972,         Hosley, Jayron       2009, 2010,         Hosp, Bob       1969, 1970,         Houser, Bill       1974, 1975, 1976,         Houseright, Bill (Jr.)       1908, 1999, 2000,         Houseright, Jake       1998, 1999, 2000,         Houseright, Jonas       2006, 2007,         Howard, Harry       1974, 1975, 1976,         Howell, Terrence       1982, 1983, 1984,         Hromyak, Andy       1971,         Hudson, Rankin       1938, 1939,         Hudson, Robby       1977,         Hughes, Tom       1951, 1952,         Humel, Scott       1908, 2002, 2003, 2004,         Hummel, Scott       1908, 1968,	1992 2008 1978 2011 1990 2011 1949 2011 1973 2011 1973 2011 1975 2001 2008 .1977 .1995 2001 2008 .1934 1985 1972 1940 .1992 .1949 1934 1953 2005 .1990
Holt, Chris       1990, 1991,         Holt, Cory       2005, 2006, 2007,         Holway, Dickie       1976, 1977,         Hopkins, Antoine       2009, 2010,         Hopkins, Archie       1988, 1989,         Hopkins, Derrick       2010,         Hopkins, Oren       1946, 1947, 1948,         Hopper, James       2010,         Horoszko, Pete       1971, 1972,         Hosley, Jayron       2009, 2010,         Hosp, Bob       1969, 1970,         Houser, Bill       1973, 1974, 1975, 1976,         Houseright, Bill (Jr.)       1908, 1999, 2000,         Houseright, Jake       1998, 1999, 2000,         Houseright, Jonas       2006, 2007,         Howard, Harry       1982, 1983, 1984,         Hormyak, Andy       1971,         Hudson, Rankin       1938, 1939,         Hudfman, Richard       1932, 1933,         Hudfman, Richard       1932, 1933,         Hughes, Tom       1951, 1952,         Humel, Scott       1906, 1997, 1998,         Humplies, Wayne       1968,         Humsucker, Jeff.       1996, 1997, 1998,	1992 2008 1978 2011 1990 2011 1949 2011 1973 2011 1973 2011 1976 1977 1975 2001 2008 .1934 1985 1972 1940 .1992 .1949 1934 1953 2005 .1990 1969 .1971 1999
Holt, Chris       1990, 1991,         Holt, Cory       2005, 2006, 2007,         Holway, Dickie       1976, 1977,         Hopkins, Antoine       2009, 2010,         Hopkins, Archie       1988, 1989,         Hopkins, Derick       2010,         Hopkins, Oren       1946, 1947, 1948,         Hopper, James       2010,         Horoszko, Pete       1971, 1972,         Hosles, Jayron       2009, 2010,         Hosp, Bob.       1966, 1970,         Houser, Bill       1973, 1974, 1975, 1976,         Houseright, Bill (Jr.)       1908, 1999, 2000,         Houseright, Jaka       1998, 1999, 2000,         Houseright, Jonas       2006, 2007,         Howard, Harry       1982, 1983, 1984,         Howard, Harry       1932, 1933, 1939,         Hudson, Robby       1971,         Huff, Dick       1971,         Huffman, Richard       1932, 1933,         Huffman, Richard       1932, 1933,         Huffman, Richard       1932, 1933,         Huffman, Richard       1951, 1952,         Humes, Cedric       2002, 2003, 2004,         Humphries, Wayne       1966,         Humphries, Wayne       1966,         Hunsucker, Jeff	1992 2008 1978 2011 1990 2011 1949 2011 1973 2011 1973 2011 1975 1976 1976 1971 1977 1995 2008 1934 1985 1972 1940 .1985 1934 1978 1953 2005 .1990 1969 1971
Holt, Chris       1990, 1991,         Holt, Cory       2005, 2006, 2007,         Holway, Dickie       1976, 1977,         Hopkins, Antoine       2009, 2010,         Hopkins, Archie       1988, 1989,         Hopkins, Derick       2010,         Hopkins, Oren       1946, 1947, 1948,         Hopper, James       2010,         Horoszko, Pete       1971, 1972,         Hosles, Jayron       2009, 2010,         Hosp, Bob.       1966, 1970,         Houser, Bill       1973, 1974, 1975, 1976,         Houseright, Bill (Jr.)       1908, 1999, 2000,         Houseright, Jaka       1998, 1999, 2000,         Houseright, Jonas       2006, 2007,         Howard, Harry       1982, 1983, 1984,         Howard, Harry       1932, 1933, 1939,         Hudson, Robby       1971,         Huff, Dick       1971,         Huffman, Richard       1932, 1933,         Huffman, Richard       1932, 1933,         Huffman, Richard       1932, 1933,         Huffman, Richard       1951, 1952,         Humes, Cedric       2002, 2003, 2004,         Humphries, Wayne       1966,         Humphries, Wayne       1966,         Hunsucker, Jeff	1992 2008 1978 2011 1990 2011 1949 2011 1973 2011 1973 2011 1975 1976 1976 1971 1977 1995 2008 1934 1985 1972 1940 .1985 1934 1978 1953 2005 .1990 1969 1971
Holt, Chris       1990, 1991,         Holt, Cory       2005, 2006, 2007,         Holway, Dickie       1976, 1977,         Hopkins, Antoine       2009, 2010,         Hopkins, Archie       1988, 1989,         Hopkins, Derick       2010,         Hopkins, Oren       1946, 1947, 1948,         Hopper, James       2010,         Horoszko, Pete       1971, 1972,         Hosles, Jayron       2009, 2010,         Hosp, Bob.       1969, 1970,         House, Bill       1973, 1974, 1975, 1976,         Houseright, Bill (Jr.)       1908, 1999, 2000,         Houseright, Janas       2006, 2007,         Howslight, Janas       2006, 2007,         Howslight, Janas       2006, 2007,         Howard, Harry       Howell, Terrence         Howell, Terrence       1982, 1983, 1984,         Huffman, Richard       1932, 1933,         Hudson, Rabby       1971,         Hudson, Robby       1971,         Huffman, Richard       1932, 1933,         Hughes, Tom       1951, 1952,         Humes, Cedric       2002, 2003, 2004,         Humphries, Wayne       1968,         Huns, Steven       1996, 1997, 1998,         Hunter, Eddie<	1992 2008 1978 2011 1990 2011 1949 2011 1973 2011 1973 2011 1977 1976 1976 1977 1995 2001 2008 1934 1985 1972 1940 .1992 .1949 1934 1978 1953 2005 .1990 .1971 1999 .1959 1986
Holt, Chris       1990, 1991,         Holt, Cory       2005, 2006, 2007,         Holway, Dickie       1976, 1977,         Hopkins, Antoine       2009, 2010,         Hopkins, Archie       1988, 1989,         Hopkins, Derrick       2010,         Hopkins, Oren       1946, 1947, 1948,         Hopper, James       2010,         Horoszko, Pete       1971, 1972,         Hosley, Jayron       2009, 2010,         Hosp, Bob.       1969, 1970,         House, Bill       1974, 1975, 1976,         Houseright, Bill (Jr.)       1998, 1999, 2000,         Houseright, Jake       1998, 1999, 2000,         Houseright, Jake       1982, 1983, 1984,         Hromyak, Andy       1971,         Hudson, Rankin       1932, 1933,         Huff, Dick       1932, 1933,         Huffman, Richard       1932, 1933,         Huffman, Richard       1932, 1933,         Huffs, Tom       1951, 1952,         Humes, Cedric       2002, 2003, 2004,         Humphies, Wayne       1968,         Humphies, Wayne       1968,         Hunter, Ben       1996, 1997, 1998,         Hunter, Eddie       1983, 1984, 1985,         Hurd, Caleb	1992 2008 1978 2011 1990 2011 1949 2011 1973 2011 1973 2011 1976 1976 1977 1977 1995 2001 2008 1974 1985 1972 1940 .1992 .1949 1934 1978 1953 2005 .1990 1969 .1971 1986 1989
Holt, Chris       1990, 1991,         Holt, Cory       2005, 2006, 2007,         Holway, Dickie       1976, 1977,         Hopkins, Antoine       2009, 2010,         Hopkins, Archie       1988, 1989,         Hopkins, Derrick       2010,         Hopkins, Oren       1946, 1947, 1948,         Hopper, James       2010,         Horoszko, Pete       1971, 1972,         Hosles, Jayron       2009, 2010,         Hosp, Bob.       1969, 1970,         House, Bill       1973, 1974, 1975, 1976,         Houseright, Bill (Jr.)       1908, 1999, 2000,         Houseright, Janas       2006, 2007,         Howslight, Janas       2006, 2007,         Howslight, Janas       2006, 2007,         Howard, Harry       Howell, Terrence         Howell, Terrence       1982, 1983, 1984,         Huffman, Richard       1932, 1933,         Hudson, Rabby       1971,         Hudson, Robby       1971,         Hughes, Tom       1951, 1952,         Humes, Cedric       2002, 2003, 2004,         Humphries, Wayne       1968,         Huns, Cedric       2002, 2003, 2004,         Humphries, Wayne       1968,         Huns, Steven	1992 2008 1978 2011 1990 2011 1949 2011 1973 2011 1973 2011 1976 1976 1977 1977 1995 2001 2008 1974 1985 1972 1940 .1992 .1949 1934 1978 1953 2005 .1990 1969 .1971 1986 1989
Holt, Chris       1990, 1991,         Holt, Cory       2005, 2006, 2007,         Holway, Dickie       1976, 1977,         Hopkins, Antoine       2009, 2010,         Hopkins, Archie       1988, 1989,         Hopkins, Derrick       2010,         Hopkins, Oren       1946, 1947, 1948,         Hopper, James       2010,         Horszko, Pete       1971, 1972,         Hosley, Jayron       2009, 2010,         Hosp, Bob.       1969, 1970,         Houff, Tony       1974, 1975, 1976,         House, Bill       1973, 1974, 1975, 1976,         Houseright, Bill (Jr.)       1908, 1999, 2000,         Houseright, Jaka       1998, 1999, 2000,         Houseright, Jaka       1988, 1939,         Howard, Harry       1974, 1975,         Howard, Harry       1971,         Howard, Harry       1971,         Howard, Harry       1938, 1939,         Hudson, Rankin       1932, 1933,         Huff, Dick       1971,         Huff, Dick       1971,         Humes, Cedric       2002, 2003, 2004,         Humel, Scott       1996, 1997, 1998,         Hunter, Ben       1996, 1997, 1998,         Hunter, Ben       1996, 199	1992 2008 1978 2011 1990 2011 1949 2011 1973 2011 1973 2011 1975 2001 1976 1976 1977 1995 2001 2008 .1934 1972 1940 .1992 .1949 1934 1978 1953 2005 .1990 1969 .1959 1986 1999 1976
Holt, Chris       1990, 1991,         Holt, Cory       2005, 2006, 2007,         Holway, Dickie       1976, 1977,         Hopkins, Antoine       2009, 2010,         Hopkins, Derrick       2010,         Hopkins, Oren       1946, 1947, 1948,         Hopper, James       2010,         Horoszko, Pete       1971, 1972,         Hosley, Jayron       2009, 2010,         Hosy, Bob       1974, 1975,         Houser, Sill       1974, 1975,         Houseright, Foll (Jr.)       1974, 1975,         Houseright, Bill (Jr.)       1998, 1999, 2000,         Houseright, Jake       1998, 1999, 2000,         Houseright, Jake       1998, 1999, 2000,         Houseright, Jonas       2006, 2007,         Howad, Harry       1998, 1999, 2000,         Howell, Terrence       1982, 1983, 1984,         Howell, Terrence       1982, 1983, 1984,         Hudson, Rahkin       1938, 1939,         Hudson, Robby       1971,         Hudson, Robby       1971,         Hughes, Tom       1951, 1952,         Humes, Cedric       2002, 2003, 2004,         Humphries, Wayne       1968,         Hums, Scott       1996, 1997, 1998,         Hun	1992 2008 1978 2011 1990 2011 1949 2011 1973 2011 1973 2011 1975 2001 2008 .1971 1975 2001 2008 .1934 1985 1972 1940 .1992 .1949 1934 1973 2005 .1990 1969 .1959 1969 1976 1996
Holt, Chris       1990, 1991,         Holt, Cory       2005, 2006, 2007,         Holway, Dickie       1976, 1977,         Hopkins, Antoine       2009, 2010,         Hopkins, Archie       1988, 1989,         Hopkins, Derrick       2010,         Hopkins, Oren       1946, 1947, 1948,         Hopper, James       2010,         Horszko, Pete       1971, 1972,         Hosley, Jayron       2009, 2010,         Hosp, Bob.       1969, 1970,         Houff, Tony       1974, 1975, 1976,         House, Bill       1973, 1974, 1975, 1976,         Houseright, Bill (Jr.)       1908, 1999, 2000,         Houseright, Jaka       1998, 1999, 2000,         Houseright, Jaka       1988, 1939,         Howard, Harry       1974, 1975,         Howard, Harry       1971,         Howard, Harry       1971,         Howard, Harry       1938, 1939,         Hudson, Rankin       1932, 1933,         Huff, Dick       1971,         Huff, Dick       1971,         Humes, Cedric       2002, 2003, 2004,         Humel, Scott       1996, 1997, 1998,         Hunter, Ben       1996, 1997, 1998,         Hunter, Ben       1996, 199	1992 2008 1978 2011 1990 2011 1949 2011 1973 2011 1973 2011 1975 2001 2008 .1971 1975 2001 2008 .1934 1985 1972 1940 .1992 .1949 1934 1973 2005 .1990 1969 .1959 1969 1976 1996

Ilardo, Leno	
Immel, Hank	
Imoh, Mike	
Inge, Jerry	
Ingles, Bud	
Irby, Korey	1994, 1995, 1996, 1997
Ittner, Jack	1946, 1947, 1948, 1949
Ivanac, John	

J
Jackson, Pete
Jackson, Robby 1983, 1984, 1985
Jackson, T.J
Jackson, Waverly 1993, 1994, 1995, 1996
Jacobsen, Steve 1977, 1980, 1981
Jamerson, Bill
James, Bill
Jamison, Randy 1982, 1985, 1986
Jarrett, Kyshoen
Jefferson, Kenny
Jeffries, Jon 1987, 1988, 1991
Jennings, Bryan 1993, 1994, 1995, 1996
Joe, Tony
Johns, Eddie 1969, 1970, 1971
Johnson, Emmett 1998, 1999, 2000, 2001
Johnson, Erick 1964, 1965, 1966 Johnson, Jake 2008, 2009
Johnson, James
Johnson, Loren 1995, 1996, 1997, 1998
Johnson, Mark 1981, 1983, 1984, 1985
Johnson, Mike 1980, 1981, 1982, 1983
Johnson, Richard 2001, 2002, 2003, 2004
Johnson, Robert1946
Johnson, Stacy
Johnson, Steve 1984, 1985, 1986, 1987 Johnson, Stud
Johnson, Ted1942, 1942
Johnson, Vincent 1981, 1982, 1983, 1984
Jones, Brad
Jones, Calvert
Jones, Dave 1934, 1935, 1936
Jones, Earnie 1984, 1985, 1986, 1987
Jones, Grover 1954, 1955, 1956
Jones, Jerry
Jones, Jock 1987, 1988, 1989 Jones, Joe 1980, 1982, 1983, 1984
Jones, Kevin 1980, 1982, 1983, 1984
Jones, Lynn
Jones, Scott 1990, 1991, 1992, 1993
Jones, Victor 1984, 1985, 1986, 1987
Joseph, Bernard1983
Journell, Cody2011
Joyce, Eddie
Judy, Ben 1940, 1941, 1942

## Κ

	N
Kadela, Dave	1998, 1999, 2000
Kapp, Anthony	
Karlsen, Bob	1970, 1971, 1972
Kassem, Shakeep	
Kautz, J.R	
Keatley, Chip	1976, 1977, 1978
Keeffe, Kevin	1984, 1985, 1986, 1987
Keeton, Bunky	
Keiffer, Ed	1981, 1982, 1983
Keister, Ken	2000, 2001, 2002
Kelly, Dickie	
	1997, 1998, 1999, 2000
Kenley, Mike	
Kennedy, Tony	1989, 1990, 1991, 1992
Kennedy, W.P	
Kerfoot, Billy	1952, 1953, 1954
Kern, Dick	1939, 1940, 1941
Kernan, Charlie	
Keyes, Howard	
Keys, Dustin	
Keys, Greg	1981, 1983, 1984
Kezmarsky, Greg	2005

	. 1996, 1997, 1998, 1999
Kincaid, Al	1967, 1968, 1969
King, Billy	
King, Brad	
King, Chad	
King, E.S	
King, Eric	1978, 1979, 1980
King, Jeff	. 2002, 2003, 2004, 2005
King, Julian	1951, 1952, 1953
King, Scott	
Kinzer, Chris	. 1985, 1986, 1987, 1988
Kinzer, John	
Kitts, Jimmy (Jr.)	
Knight, DeWayne	. 1990, 1991, 1992, 1993
Knupp, Kent	1976, 1977, 1978
Kocicka, Mike	
Koel, Treg	
Kosco, Joe	
Kovac, Mike	1978, 1979, 1980
Kraynak, Ed	
Krebs, Chris	. 1998, 1999, 2000, 2001
Kreiter, Vic	1962, 1963, 1964
Kritsky, Thor	1980, 1981, 1982
Kroehling, J.H	
Kuhn, Richard	
Kujawa, Anthony	
Kushner, Larry	1968, 1969, 1970
Kwiatkowski, Frank	1950, 1951, 1952

L
Lagana, Lou1970
Lallis, Jason 2001, 2002, 2003, 2004
Lambert, Ken
Lambo, Anthony 1997, 1998, 1999, 2000
Lamie, David 1975, 1976, 1977, 1978
Landrum, Ken 1991, 1992, 1993, 1994
Lanier, Andrew 2009, 2010, 2011
Larsen, Atle
LaRue, Don 1977, 1978, 1979
Lassiter, Greg 1989, 1990, 1991, 1992
Lathan, Kevin1985, 1986
Latimer, Wayne 1973, 1974, 1975
Latina, John 1976, 1977, 1978
Laury, Dennis 1979, 1980, 1981
Law, Rick1974
Lawler, Tim 1948, 1949, 1950
Lawlor, Bob1972
Lawrence, Cyrus 1979, 1980, 1981, 1982
Lawrence, Paul1973
Lawson, Bob 1939, 1940, 1941
Lawson, Chip1973
Lawson, Frank1942
Lawson, Leland1957
Layne, Aaron1996
Leal, Mark2011
Ledbetter, Joe 1985, 1987
Lee, Ashley 1980, 1983, 1984
Leeson, Billy 1982, 1983, 1984
Leeson, Nick 2003, 2005, 2006
Lehr, Matt 1998, 1999, 2000
Leland, Harry
Lemmert, Bruce
Leonard, Carl 1946, 1947, 1948
Lewis, Ed 1977, 1978 Lewis, Jonathan 2002, 2003, 2004, 2005
Lewis, Jonathan 2002, 2003, 2004, 2005 Lewis, Kenny (Jr.)
Lewis, Kenny (Sr.) 1977, 1978, 1979
Lewis, Kevin 2000, 2002, 2003, 2004
Lewis, Lawrence 1992, 1993, 1994, 1995
Lindon, Ronnie
Lindsey, K.T
Linson, Billy
Little, Allen
Lloyd, Stevie Ray
Locke, Jim
Longerbeam, Dickie 1965, 1967, 1968
LoPresti, Mike
Loria, Frank
Lowe, Zac
Lowery, Curt 1973, 1974, 1975, 1976
-



#### Kevin Jones

Lucas, Sean	1986, 1988, 1989
Luckett, Zach	2007, 2009, 2010
Luczak, Ki	1949, 1950, 1951
Ludd, Danny	
Ludlow, John 1	979, 1980, 1981, 1982
Lugar, Jimmy	
Luongo, Len	
Luraschi, Ron1977, 1	978, 1979, 1980, 1981
Luttrell, Bob 1	951, 1952, 1953, 1954

1	M
Magazzani Warran	• <b>•</b> • • • • • • • • • • • • • • • • •
5 5 .	
<b>J</b> .	
	2001, 2002, 2003, 2004
	2002
	2005, 2006, 2007, 2008
	1986, 1987, 1988, 1989
	2006, 2007, 2008, 2009
	1972, 1973, 1974
	2002, 2003, 2004, 2005
	1992, 1993, 1994
	2005, 2006, 2007, 2008
	1980, 1981, 1982, 1983
	1941, 1942, 1946
	1969, 1970, 1971
Mays, Lugene	2001, 2002, 2003, 2004
Mazzella, Jaleu	
McCall Brian	1986, 1987, 1988, 1989
McCann Randy	1971, 1972, 1973
	1973, 1974, 1975, 1976
McClung Marcus	1990, 1991, 1992, 1993
	1940, 1941, 1942
J.	
5. 5	
	1973, 1974, 1975
	1977, 1978, 1979, 1980
	1976, 1977, 1978, 1979
nebougata, boug	1970, 1977, 1970, 1979

## VARSITY LETTERMEN

McGinley, Ray19	
McGinnis, Bill19	
McGlothlin, Dave	
McGrath, Danny	
McGreevy, Dylan20 McGuigan, Ron	
McGulgan, Kon	
McKee, Tony 1979, 1980, 1981, 19	
McMahon, Damien 1991, 1992, 1993, 19	
McMillin, Bart20	
Mead, Matt 1977, 1978, 19	
Meade, Todd 1989, 1990, 19	91
Meehan, Kevin 1969, 1970, 19	
Mehr, Tom 1981, 1983, 1984, 19	
Mengulas, Gus 1942, 1946, 19	47
Meriwether, Otey (Jr.) 1947, 1948, 19	
Messamore, Claude19 Methfessel, Bucky 1977, 1978, 1979, 19	
Meyer, Dave 1977, 1978, 1979, 19	
Mickel, Marcus 1988, 1989, 1990, 19	
Midget, Anthony 1996, 1997, 1998, 19	
Mihalas, Nick 1956, 1957, 19	58
Mikulski, Tim 1968, 1969, 19	
Mikus, Tom19	
Miles, Shaine 1993, 1994, 1995, 19	
Miley, Rick 1979, 1980, 1981, 19	
Miller, Al 1937, 19	
Miller, Andrew	11
Miller, Andy 1991, 1992, 1993, 19	94 77
Miller, Barry 1974, 1975, 1976, 19 Miller, James	
Miller, Milt	
Mills, Ray	
Minichan, John	
Minor, Roland 2004, 2005, 20	
Mitchem, Steve 1985, 1986, 1987, 19	
Mitchess, Gary19	52
Mollerup, Jon 2001, 20	
Mollo, Richard 1964, 1966, 19	
Monroe, Derrius 1998, 1999, 20	
Montgomery, Isaac	
Montgomery, Will 2003, 2004, 20 Moody, John 1952, 1953, 1956, 19	
Moody, 30111 1952, 1953, 1950, 19 Moon, Russ	
Moon, Wayne	
Mooney, Dan 1965, 1966, 19	
Moore, Corey 1997, 1998, 19	
Morgan, Charlie 1932, 19	33
Morgan, Davon 2007, 2008, 2009, 20	
Morgan, Josh 2004, 2005, 2006, 20	
Morgan, Tim19	
Moronta, Horacio 1985, 1986, 19	
Morrell, Matt	
Morrison, Tony 1994, 1995, 19	
Moss, Andrew19 Moss, Bill	
Moss, Joe 1958, 1959, 19	
Moyer, Keith	
Mullinax, Greg 1973, 1974, 19	
Mullins, Bubba1980, 19	
Muncey, Mark2008, 20	09
Murphy, Jason 2002, 2004, 20	
Murphy, John	
Murray, R.P 1935, 1936, 19	
Mutter, Wayne 1978, 1979, 1980, 19	
Myer, Justin	
Myers, Billy 1984, 1985, 1986, 19 Myers, Greq 1998, 19	
Ν	
IN	

Neve, Kyle	
Newsome, Myron	
Nihipali, Daniel	
Noel, Grant	
Norment, James	1942
Nosal, Greg	2009, 2010, 2011
Novell, Charles	
Nutter, Buzz	1950, 1951, 1952
Nuttycombe, Chuck	

#### Ο O'Brien, Tommy......1958 O'Neale, M.L.....1936 Oakes, Don...... 1958, 1959, 1960 Ochs, Norman ...... 1933, 1934 Odom, Quillie ......2008 Oglesby, Josh ..... 2008, 2009, 2010, 2011 Oliver, Frank......1938 Onhaizer, Jerry ......1977 Ore, Branden ...... 2005, 2006, 2007 Orr, Ross...... 1945, 1946, 1947, 1948 Osborne, Danny ...... 1993, 1994 Otey, Eddie ...... 1980, 1981 Ottaway, Jim .....1934 Owens, Bobby...... 1964, 1965 Owens, Luke ...... 1999, 2000, 2001, 2002 Oxendine, Ken ...... 1994, 1995, 1996, 1997

D

	Ρ
Pace, Brandon	. 2003, 2004, 2005, 2006
Pack, Anthony	. 1988, 1989, 1990, 1991
	1962, 1963, 1964
Page, Taron	
Paige, Tony	. 1980, 1981, 1982, 1983
Paine, Jim	
	. 1977, 1978, 1979, 1980
	1999, 2001, 2002
	. 2004, 2005, 2006, 2007
Parker, Marcus	. 1994, 1995, 1996, 1997
Parker, Nate	
	2010
Parker, Robert	
Patten, Jake	2006
Patterson, James	
	1974, 1975, 1976
	1942, 1946, 1947
	. 2000, 2001, 2002, 2003
	1992, 1993, 1994
	. 1989, 1990, 1991, 1992
	1982, 1983, 1984
	. 1972, 1973, 1974, 1975
	2011
	1959, 1960, 1961
	. 1951, 1952, 1953, 1954
	. 1979, 1980, 1981, 1982
Piland, Rick	1966, 1967, 1968

Pitts, Dave1938,	1939
Plank, Stuart 1983,	1985
Poindexter, Mark 1990, 1991,	1992
Polascik, John	.1983
Polito, Jim 1970, 1971,	1972
Popp, Rick	
Porch, Dorian 2006, 2007, 2008,	2009
Porterfield, Bill 1932,	1933
Powell, Carlton 2004, 2005, 2006,	2007
Powers, Sonny	
Prater, Jack 1951, 1954,	
Preas, George 1951, 1952, 1953,	
Preston, Jerome 1989, 1990, 1991,	
Preston, P.J 1990, 1991,	
Price, Cory	
Price, J.C 1992, 1993, 1994,	
Price, Warren1960,	
Prince, Courtney	
Prioleau, Pierson 1995, 1996, 1997,	
Provitt, Deon2000,	
Pruett, Art 1959, 1960,	
Pryor, John	
Pugh, Alger 1957, 1958,	
Pugh, David 1998, 1999, 2000,	
Purdham, Rob 1979, 1980,	
Pyne, Jim 1990, 1991, 1992,	1993

#### Q Quinn, Jimmy...... 1969, 1970, 1971 R Raible, John..... 1964, 1965, 1966 Rand, Erving .....1947 Randall, Bryan ...... 2001, 2002, 2003, 2004 Randall, Jim...... 1952, 1953, 1957 Ransome, Frank ......1946 Rapone, Nick ...... 1974, 1977, 1978 Rash, Wayne.....1965 Ratcliffe, Barney.....1972 Ratliff, Jay..... 1945, 1948, 1949, 1950 Raugh, Ronnie.....1950 Razzano, Rick..... 1974, 1975, 1976, 1977 Reaves, Brian ..... 1990, 1991, 1992 Reba, Jim .....1966 Redding, Josh ..... 1997, 1998, 1999, 2000 Reed, Channing ...... 2000, 2001 Reel, Donnie ...... 1971, 1972 Rehme, John ..... 1989, 1990, 1991 Reid, Mike.....2007 Reidy, Matt ..... 2007, 2008, 2009 Render, Sergio ...... 2006, 2007, 2008, 2009 Renner, Bill..... 1979, 1980, 1981, 1982 Reynolds, L.S. ..... 1934, 1935 Reynolds, Tom ...... 1971, 1972, 1973 Rhodes, Leon ...... 1981, 1982, 1983 Rice, Scott ...... 1986, 1987, 1988, 1990 Richards, Jimmy ..... 1965, 1966, 1967 Richards, Tom...... 1952, 1954, 1955 Richardson, Myron..... 1986, 1987, 1988, 1989 Rider, Scott...... 1983, 1984, 1985 Ringer, Dick ......1958 Ripley, Paul......1967, 1968 Ritz, John..... 1981, 1982, 1983 Rivers, Barquell ..... 2008, 2009, 2011 Rivers, John ...... 1990, 1991, 1992 Roane, Morgan..... 1983, 1984, 1985, 1986 Roberts, Dyrell...... 2008, 2009, 2010 Roberts, George ...... 1976, 1977 Roberts, Jeff ...... 1986, 1987, 1988

Roberts, Steve ......1993

Robertson, Kory ...... 2005, 2006, 2007

Robinette, Roy ......1950

Robinson, James...... 1980, 1981, 1982, 1983

Robinson, Vegas ..... 2001, 2002, 2003

Robison, Arthur ..... 1935, 1936, 1937

Robison, Carl.....1933



George Preas

Rogers, Mickey Rogers, Phil Romero, Tony Rosenbaum, Dick Rouse, Aaron Roy, Mike Royal, Eddie Rucker, John Rudzinski, Don Ruffing, Sean Ruffing, Sean Runyan, Bruce	
Runyan, Bruce Russell, Damien Russell, J.D	1969, 1970, 1971

### S

	5
Samuel, Reggie	
Sanchez, Eros	
	1991, 1992, 1993
Sandidge, Tim	. 2002, 2003, 2004, 2005
Sansone, Joe	
Satterwhite, Jim	
Saunders, Brian	2010
Saunders, Mike	
Savage, Ellis	1976, 1977, 1978
Scaggs, Steve	1980, 1981, 1982
Scales, Martin	
Scales, Ricky	1972, 1973, 1974
Scales, Shawn	. 1994, 1995, 1996, 1997
Scharnus, Jerry	1971, 1972, 1973
Scharnus, Mike	. 1978, 1979, 1980, 1981
Schmidt, Ben	1956, 1957
Schmidt, Larry	1975, 1976
	1970, 1971, 1972
•	1972
· · · · · · · · · · · · · · · · · · ·	
	1962, 1963, 1964
	1976, 1977, 1978
	. 1979, 1980, 1981, 1982
Scott, Steve	1975, 1976, 1977
Scruggs, Bobby	. 1952, 1953, 1954, 1955
Seal, Bobby	1952
Seaman, Al	1932
	1970
Sedwick, Rod	1971, 1972, 1973
Segaar, Chris	
	2001
Semones, Brandon	. 1993, 1994, 1995, 1996

Nash, Joe .....1992

Neal, Lewis ......1976, 1977

Neel, Eddie ...... 1985, 1986, 1987

Neel, Roger..... 1948, 1949, 1950

Negri, Red ......1932, 1933

Nelson, Anthony ......2001

Nelson, Clarence ...... 1982, 1983, 1984

Semones, Dennis	
Shaffer, Sam 1957, 1958,	
Sharpe, J	.1941
Shaw, Mike 1980, 1981, 1982,	1983
Shawhan, D.G	.1939
Sheehan, Jerry 1976, 1977,	1978
Sheehy, John1964,	1965
Shields, Jon 1993,	1994
Shipley, John 1964,	1965
Shirley, Tom 1972,	1973
Shockey, Carol 1935, 1936,	1937
Shockley, Greg	.1999
Short, Keith 1997, 1998,	1999
Shorter, Chuck	.1972
Shreve, Chris 2002,	2003
Shuman, Ryan 2006, 2007,	2008
Simcsak, Jack 1968, 1969,	1970
Simmons, Roger 1953, 1954,	1955
Simpson, Donnie1980,	1981
Singleton, Rick 1985,	1986
Singleton, Ron1985,	
Sink, Donald	
Sizemore, Aster 1960, 1961,	
Skinner, Bill	
Slaughter, Bobby 1967, 1968,	
Slowikowski, Bob 1998, 1999, 2000,	
Smigelsky, Dave 1978, 1979,	
Smith, Alonzo	
Smith, Andre 2007, 2008, 2009,	
Smith, Bobby 1941, 1946,	10/7
Smith, Bruce 1981, 1982, 1983,	108/
Smith, Derek 1961, 1962, 1963, Smith, Derek	
Smith, Eric	
Smith, G.L.	
Smith, Gary 1975, 1976, 1977,	
Smith, Gary 1975, 1976, 1977, Smith, Gary 1978, 1979, 1980,	
Smith, George 1978, 1979, 1980, Smith, George	
Smith, Henry	
Smith, J.F.	
Smith, J.O	
Smith, Jamel 1996, 1997, 1998,	
Smith, Jim 1980, 1981,	
Smith, Jimmy	
Smith, Lamar 1987, 1988, 1989,	
Smith, Larry 1969, 1970,	
Smith, Lenny 1968, 1969,	
Smith, Mike	
Smith, Okesa1993,	
Smith, Pete	
Smith, Ryan 1997,	
Smith, Terry	
Smith, Tory	
Smoot, Terry 1967, 1968,	
Snead, Dickie	1959
Snell, Donald Wayne 1984, 1985,	
Snell, Eddie	
Snell, Sidney 1977, 1978, 1979,	
Sodaro, George 1934, 1935,	
Soncini, Dale	
Sorensen, Nick 1997, 1998, 1999,	
Spain, Dennis	
Speck, Charlie 1959, 1960,	
Spence, Josh	
Spinner, Baron	
Sprenkle, John 1970, 1971,	
Sprouse, Donnie	
Spruill, Hank	
Squires, Warren	
Stafford, Tommy 1964, 1965,	
Staley, E.G.	
Stanton, Rob	
Stark, William	
Steadley, Chris	
Steadman, Mark	
Stephens, Chuck	
Stevens, Pete	
Stevens, Tewon	
Stewart, Ramon 1983, Stewart, Torn, 1071	
Stewart, Terry	
Still, Bryan 1992, 1993, 1994,	
Stinnette, Wayne	
Stith, Shyrone	
Stokes, Don 1986, 1987, 1988, Stollings, Mike	
Stollings, Mike1975,	19/0

Stonesifer, Wayne 1967, 1969
Stortz, Bobby
Strager, Duke 1968, 1969, 1970
Streiff, F.A
Striffler, Pete
Strock, Dave
Strock, Don
Strock, Terry
Stuart, Lewis 1977, 1978, 1979, 1980
Stuewe, Michael 1995, 1996, 1997
Stultz, C.W1949
Stump, Bob1933
Stup, Steve
Sturdivant, Michael 1990, 1991
Sturdivant, Purnell 2005, 2006, 2007, 2008
Suggs, Lee 1999, 2000, 2002
Sullivan, Sean
Summers, Phillip 1997, 1998, 1999, 2000
Sustek, Mike
Swarm, Billy1991, 1992
Swarm, Joe 1992, 1993
Swink, Hunter1952, 1953
Swords, Tommy1968
Sykes, Jacob
-

### Т

	•			
Talbott, Allen	1982,	1983,	1984,	1985
Taliaferro, Curtis				
Tan, Edmund				1996
Tapp, Darryl	2002,	2003,	2004,	2005
Taricani, Tom			1984,	1985
Tate, Ben				1941
Tate, Bill				
Tate, Steve				
Taylor, Alfred				
Taylor, Ben				
Taylor, Bob				
Taylor, Bruce				
Taylor, Demetrius				
Taylor, Dirk				
Taylor, Frank				
Taylor, G.E				
Taylor, Tyrod	2007,	2008,	2009,	2010
Tennessee, Andre	•••••	1972,	1973,	1974
Tennis, Ed	•••••	•••••	1970,	1971
Testerman, Don				
Thacker, Don				
Thacker, Doug		1973,	1974,	1975
Thibodeau, Anthony				2000
Thomas, Allan		1982,	1984,	1985
Thomas, Bob				
Thomas, Dave				
Thomas, Dave				
Thomas, Dwayne				
Thomas, Herb	1,	1038	1030	10/0
Thomas, Jeremiah	1070	1020	1001	1092
Thomas, John I				
Thomas, John M	•••••	•••••		1005
Thomas, Kent	1000	1002	100/	1005
Thomas, Logan	•••••	•••••	2010,	2011
Thomas, Mickey				
Thomas, Mike	•••••			19/3
Thompson, Cordarrow .				
Thompson, Jeff				
Throckmorton, Grant	•••••	•••••		2007
Tiberio, Perry		1968,	1969,	1970
Tilling, Billy			1955,	1957
Tilson, Sumner				
Toal, Greg				
Todd, Andy				1940
Tolley, Rick				
Tomblin, Leon		1959,	1960,	1961
Tommelleo, Andy				
Trask, Steve				
Traynham, Pete			,	1940
Treadwell, Randy				
Trice, Tom	•••••			1072
Trimble, W.H			•••••	1020
Trott, Jordan				
Tucker, Dwight	•••••	2002,	2003,	2000
Tucker, Joe	•••••	190/,	1908,	1003
Tuggle, John Turner, Joe	•••••		1982,	1983
iurrier, Joe	•••••	1984,	1985,	1980

Turner, Tom	
Tuttle, Matt	
Tweedy, Alonzo	2009, 2010, 2011
Tyler, Jack	

### U

Udinski, Mark	1979, 1980, 1981, 1982
Uglow, Dave	
Unger, Phil	
Unterzuber, R.T	
Urquhart, Cornell	1982, 1983, 1984
Utin, Jon	1965, 1966, 1967
Utz, Kit	
Utz, Sonny	1962, 1963, 1964
-	

#### V

Valentine, Craig 1971, 1972
Vali, Viktor
Van Schoick, Craig 1977, 1978, 1979, 1980
Varney, Rodney
Vaughan, Rob 1987, 1988, 1989, 1990
Vaughn, Chad1995
Vaught, Don 1958, 1959, 1960
Vecellio, Leo 1935, 1936, 1937
Verniel, Marc 1989, 1990, 1991, 1992
Vey, Randy 1973, 1974
Via, Michael
Vick, Dwight 1996, 1997, 1998
Vick, Marcus
Vick, Michael
Vincent, A.F1942
Virgil, Stephan 2006, 2007, 2008, 2009
Vishneski, Bernie 1958, 1959, 1960
Vorhies, Bob1977

### W

W				
Wachter, Bob				
Wade, Cary	. 2002, 2004, 2005, 2006			
	. 1981, 1982, 1983, 1984			
Wade, Tim	1994, 1995, 1996			
Waldron, Matt	2009			
Waldron, Roe	. 1977, 1978, 1979, 1980			
Walker, Leonard	. 1975, 1976, 1977, 1978			
Walker, Tommy				
Wallace, Bill				
Waller, Quinton				
Walton, D.J				
Walton, Harry	1946, 1947, 1948			
Wang, David	2011			
Wang, Ed	. 2006, 2007, 2008, 2009			
Ward, Wayne	. 1998, 1999, 2000, 2001			
	2010			
Warley, Carter	. 2000, 2001, 2002, 2003			
Warren, Beau	. 2007, 2008, 2009, 2010			
Warren, Blake	. 2002, 2003, 2004, 2005			
Warren, Brett	. 2004, 2005, 2007, 2008			
Warriner, George	1938, 1939, 1940			
	1994, 1995, 1996			
	1995, 1996, 1997			
	1981, 1982, 1983			
	1985, 1986, 1987			
	1987, 1988, 1990			
	1946, 1948, 1949			
	. 1983, 1984, 1985, 1986			
	. 1976, 1977, 1978, 1979			
	1956			
	1961, 1962, 1963			
	2011			
	1998, 2000, 2001			
	1945			
	1951, 1952, 1953			
	2007			
	1995			
	1995, 1996, 1997			
Wheeler, Sam	2006, 2007, 2009			

Whipple, Cody1996
Whitaker, Ike2006
Whitaker, Ronyell 1999, 2000, 2001, 2002
White, Chad 1950, 1951, 1952
White, Cornelius 1993, 1994, 1995, 1996
White, Lawrence 1984, 1985, 1986
White, Ranall 1992, 1993, 1994
White, Richard1977
Whiteman, Donald1949
Whitesell, Jay
Whitley, Eddie
Whitley, Ken 1963, 1964, 1966
Whitten, Jimmy 1987, 1988, 1989, 1990
Whittier, Allen 1987, 1988, 1959, 1960
Widger, Mike
Wilds, Garnell 2000, 2001, 2002, 2003
Wiley, Al
Wiley, Carter 1984, 1985, 1986, 1987
Wilford, Ernest 2000, 2001, 2002, 2003
Wilkins, Willie1993
Wilkinson, Dan
Williams, Brian1989, 1991
Williams, Chase2011
Williams, Jack 1951, 1952, 1953
Williams, Jimmy E2002
Williams, Jimmy F 2002, 2003, 2004, 2005
Williams, Lorenzo2008
Williams, Maurice 1983, 1984, 1985, 1986
Williams, Michael 1993, 1994
Williams, Nathaniel 1996, 1997, 1998, 1999
Williams, Orlando 1990, 1997, 1990, 1997
Williams, Rafael
Williams, Rich
Williams, Ryan 1991, 1992, 1993, 1994
Williams, Ryan
Willis, Keith 2000, 2001, 2002, 2003
Willson, Louis
Wilson, David 2009, 2010, 2011
Wilson, Elmer 1941, 1942, 1946
Wilson, Jason 1988, 1989, 1990
Wilson, Joe
Wilson, Tyrel
Wiltshire, Jack
Wimmer, David 1989, 1990, 1991, 1992
Wincek, Matt 1998, 1999, 2000, 2001
Windmuller, Denny 1977, 1978
Winfree, Joe1973
Wingo, Sterling 1947, 1948, 1949, 1950
Wirt, Steve 1977, 1978, 1979, 1980
Witten, Shawn 1999, 2000, 2001, 2002
Wolfe, Benny 1998, 1999, 2000
Wolfe, Ernie
Wolfenden, Bobby 1954, 1955, 1956
Wood, N.S1938
Woody, Sands 1964, 1965, 1966
Woolwine, Jimmy1940
Wooten, Rodd 1989, 1990, 1991
Worilds, Jason 2007, 2008, 2009
Worthington, George 1936, 1937, 1938
Wrenn, Pete 1966, 1967
Wright, Howie 1952, 1953, 1954
Wright, Trevor
Wynn, Browning 1998, 1999, 2000, 2001
· · · · · · · · · · · · · · · · · · ·
Y
I

### Y

Yarborough, Frank	.1949
Yarborough, William 1992, 1993, 1994,	1995
Yeager, George 1981, 1982,	1983
Young, Cam1988,	1989
Young, Lawrence 1978, 1979,	1980
Younger, Kenny 2007, 2009,	2010

## 

## HOKIE ALL-AMERICANS

#### VIRGINIA TECH'S UNANIMOUS ALL-AMERICA SELECTIONS



#### JIM PYNE Center • 1993

In 1993, Jim Pyne achieved something even Bruce Smith failed to do – earn unanimous All-America honors. Pyne helped pave the way for an offensive unit that set school season marks for total offense and scoring in 1993.

The Hokies averaged 444.1 yards and 36.4 points per game and finished 14th nationally in total

offense, 11th in scoring offense and 10th in rushing.

Pyne was named first-team All-America by the AP, UPI, Walter Camp, the Football Writers Association and the Football Coaches Association (Kodak). He was one of the 12 semifinalists for the Lombardi Award, which goes to the nation's top lineman.

In four seasons at Tech, Pyne played more than 2,700 snaps and allowed just one quarterback sack. He started 35 consecutive games and 41 of the 42 games in which he played.



### COREY MOORE

**Def. End** • 1998, 1999 (Unanimous) Following an outstanding senior season in 1999,

Corey Moore was voted first-team on all six major All-America teams to become the Hokies' second unanimous All-American. He was selected firstteam by the AP, the Football Writers Association, the Football Coaches Association, Walter Camp, The Sporting News and Football News.

Moore posted a BIG EAST record 17 sacks during

the '99 season to go with 11 other TFLs and 60 total tackles. He also earned All-America honors in 1998 when he led the BIG EAST with 13.5 sacks. He gained first-team All-America recognition from the Football Coaches Association. Moore was a second-team pick by the AP and The Sporting News and a third-team choice of Football News.



#### JAKE GROVE Center • 2003

Jake Grove became the third unanimous All-American in Tech football history when he was named to the first team of all five recognized All-America squads: the Football Writers Association of America, the American Football Coaches Association, The Sporting News, the Walter Camp Football Foundation and the AP.

As a senior, he was named first-team All-BIG EAST and was presented the Rimington Trophy in Lincoln, Neb., honoring the nation's top collegiate center.

In 13 regular season games, Grove graded out at 91.8 percent on over 700 offensive plays and led the offensive line in knockdowns with 48.

He went on to be drafted in the second round by the Oakland Raiders in the 2004 NFL Draft as the first center taken.



#### JIMMY WILLIAMS Defensive Back • 2005

Jimmy Williams became Tech's fourth unanimous All-American in football history when he was named to the first team of all five recognized All-America squads: the Football Writers Association of America, the American Football Coaches Association, The Sporting News, the Walter Camp Football Foundation and the AP.

As a senior, he was named first-team All-Atlantic Coast Conference and was one of three finalists for the Jim Thorpe award, honoring the nation's top collegiate defensive back.

In 13 games, he recorded 44 tackles, including two for loss and a sack, along with 14 quarterback hurries, five pass break ups and an interception.

He went on to be drafted in the second round by the Atlanta Falcons in the 2006 NFL Draft.

### THE HOKIES' OTHER FIRST-TEAM SELECTIONS



#### CARROLL DALE E • 1959

After earning second-team Associated Press All-America honors as a junior in 1958, Carroll Dale went on to become the first Virginia Tech football player to earn first-team All-America honors following the 1959 season. Dale was named to the Football Writers Association (LOOK Magazine) and Newspaper Enterprise Association first teams as a senior and was once again a second-team

choice by the AP. He led Tech in receiving four straight years and finished the '59 season with 17 receptions for 408 yards and six touchdowns.

#### BOB SCHWEICKERT QB • 1964



One of the finest triple-threat quarterbacks in the history of the Southern Conference, Bob Schweickert was named to the *LOOK* All-America team picked by the Football Writers Association following the 1964 season. Schweickert fought off injuries during the '64 season to rush for 576 yards and nine touchdowns and pass for 833 yards and nine more TDs. He also handled the punting

duties with a 37.7-yard average. As a junior in 1963, Schweickert earned thirdteam All-America honors from The Associated Press.



#### FRANK LORIA S • 1966, 1967 (CONSENSUS)

Safety Frank Loria was the first Tech football player to gain first-team All-America honors in back-to-back seasons and became the Hokies' first consensus All-America pick in 1967. As a junior in 1966, Loria helped Tech to the Liberty Bowl, contributing three interceptions and returning three punts for touchdowns. He was named to first-team A-A squads picked by The Associated Press

and the Football Writers Association and was a second-team selection by the Helms Athletic Foundation. Loria was named to six major All-America squads following the 1967 season. He finished the year with three interceptions and 420 yards on punt returns, including a 95-yard return for a TD against Miami. His first-team honors came from the AP, United Press International, NEA, the Football Coaches Association, the Football Writers Association and the Walter Camp Foundation.



#### MIKE WIDGER LB • 1968

Mike Widger capped an incredible junior season by earning first-team All-America honors from The Associated Press and the Football Writers Association. Widger compiled a record 825 tackling points and was among the national leaders in pass interceptions (7) and return yardage (203 yards). He returned two of his interceptions for touchdowns and scored another TD after pulling the

football loose from a Kansas State running back and racing 46 yards to the end zone.



#### BRUCE SMITH DT • 1983, 1984 (CONSENSUS)

Bruce Smith was named to first-team All-America squads picked by the Football Coaches Association and the Newspaper Enterprise Association after registering an incredible 22 quarterback sacks as a junior in 1983. Smith, who also was named to The Associated Press second team that year, finished with a total of 55 tackles, 31 of which were behind the line of scrimmage. As a senior in

1984, Smith accumulated 16 sacks and nine other tackles behind the line. He finished the year with 69 total tackles and was a consensus All-America pick, making first teams selected by the AP, the Football Writers of America, Kodak and Walter Camp.



#### EUGENE CHUNG 0T • 1991

When Eugene Chung was named to the Football Writers Association All-America team following his senior season, he became the first Tech offensive lineman to win first-team All-America honors. Chung started every game at tackle for the Hokies in 1991, allowing just one quarterback sack in 730 plays. The Washington Gridiron Club honored Chung as the National Lineman of the Year.



#### CORNELL BROWN DE • 1995 (CONSENSUS), 1996

Cornell Brown became the first Virginia Tech football player to gain consensus All-America honors as a junior when he was named to five first teams in 1995. Brown was a first-team A-A pick by AP, UPI, the Football Writers Association, The Sporting News and Football News. He finished the year with 103 total tackles, including a BIG

EAST-leading 14 sacks. He was selected National Defensive Player of the Year by Football News and was one of five finalists for the Defensive Player of the Year. In 1996, Brown missed three games, but still earned first-team honors from Walter Camp and second-team recognition from AP. He posted eight sacks, five other tackles behind the line, 19 quarterback hurries and 58 total tackles during the '96 season.



#### BILLY CONATY C • 1996

Considered one of the top offensive linemen in school history, Billy Conaty saw action on 98 percent of Virginia Tech's offensive plays in 1996 and went on to earn first-team All-America honors from The Sporting News. Conaty helped the Hokies to a 10-2 record and a trip to the Orange Bowl that season, grading a winning percentage in 10 of the 12 games and leading the squad with 65 knockdown blocks. He

finished his career by setting an all-time school record for starts and consecutive starts with 48.



#### MICHAEL VICK QB • 1999

In a spectacular freshman season that saw him lead Virginia Tech to its first ever 11-0 regular season and its first appearance in the national championship game, Michael Vick became the first Tech freshman football player to earn first-team All-America honors. Vick was named first-team by The Sporting News. He also was a second-team pick by The Associated Press. The redshirt freshman guarterback was

third in the voting for the 1999 Heisman Trophy and second in the voting for the AP Player of the Year. Vick led Division I-A in passing efficiency (180.37), setting an NCAA record for a freshman in the process. He completed 59.2 percent of his passes for 1,840 yards and 12 touchdowns. He also contributed 585 yards and eight TDs rushing.



#### ANDRÉ DAVIS PR • 2000

André Davis finished the 2000 season second in the Division I-A ranks in punt returns and earned first-team All-America honors on the American Football Coaches Association team as a return specialist. Davis returned 18 punts for 396 yards for a school-record average of 22 yards per return. He tied another school season mark when he returned three punts for touchdowns. His 87-yard TD return

against East Carolina was the second-longest in school history.



#### KEVIN JONES RB • 2003 (CONSENSUS)

One of the highest-rated recruits ever to sign with Virginia Tech, Kevin Jones rushed for a school-record 1,647 yards, including 241 yards against Pittsburgh, on 281 attempts with 21 touchdowns as a junior in '03. He went on to earn first-team All-America honors from The Sporting News, The Walter Camp Football Foundation, FWAA and AFCA. He was named to the second team by AP.



#### DARRYL TAPP DE • 2005

Considered one of the best defensive ends in school history, Darryl Tapp capped an incredible career, earning first-team All-America honors by AFCA and secondteam honors by The Associated Press. During his senior season, Tapp, who started all 13 games, recorded teambests for sacks, tackles for loss and forced fumbles. He recorded 10 sacks, 14.5 tackles for loss and three forced


fumbles. Tapp was also fifth on the team in tackles. He won the Dudley Award, given to the state's top player, and was a Lott Trophy finalist.



#### XAVIER ADIBI LB • 2007

Xavier Adibi teamed with fellow linebacker Vince Hall throughout his career to form what was arguably the best linebacking duo in school history. Though he enjoyed a breakout season as a junior, Adibi put up eye-popping numbers as a senior on his way to first-team All-America honors from the American Football Coaches Association. He led the team with 115 tackles, including 12 tackles for loss,

while chipping in three sacks and two interceptions – one of which he returned for a touchdown. In addition to being named first-team All-ACC, Adibi was also awarded a spot on The Associated Press All-America third team.



#### BRANDON FLOWERS CB • 2007

Despite leaving a year early for the NFL, cornerback Brandon Flowers became only the seventh Hokie to be named a two-time All-American when he was placed on the American Football Coaches Association first team after his junior season. He was also named second team by both The Associated Press and the Walter Camp Football Foundation. Flowers was a third-team AP honoree as a

sophomore. In 2007, he placed third on the team with 86 tackles from his secondary spot, adding eight tackles for loss in the process. After leading the ACC in 2006 in passes broken up and passes defended, opponents shied away from him as a junior, but he still managed nine breakups, 14 passes defended and a career-high five interceptions.



#### VICTOR "MACHO" HARRIS CB • 2008

One of the nation's top cornerbacks, Victor Harris earned first-team All-America honors from *Sporting News* and was a second-team pick by The Associated Press after a stellar senior season. Harris considered entering the NFL Draft following his junior year, but decided to return, earning his degree along with A-A honors. He tied for 11th nationally in interceptions with six, two of which he

returned for touchdowns. A two-time first-team All-ACC selection, he finished fourth in the league in interceptions and passes defended, and third in punt returns. His 15 career interceptions rank third all-time at Tech, while his four career TDs on picks are an all-time record for a Hokie.




#### JAYRON HOSLEY CB • 2010

Jayron Hosley tied a 43-year old Virginia Tech season record for interceptons on the way to being selected first-team on the Walter Camp All-America squad. Hosley led the nation in interceptions with nine and tied for third in most passes defended with 17. The sophomore cornerback was also a second-team A-A pick by The Associated Press and earned the National Defensive

Back Trophy from the College Football Performance Awards. Hosley was named first team All-ACC after topping the league in both interceptions and passes defended. He also ranked second among ACC players in punt returns.

## HOKIE ALL-AMERICANS

#### SECOND & THIRD-TEAM ALL-AMERICANS



Tech defenders (clockwise from top right) Robert Brown, John Engelberger and Ben Taylor

**CARROLL DALE** E • 1958 2nd-team Associated Press

**GEORGE FOUSSEKIS** DE • 1966 2nd-team Associated Press

**DON STROCK** QB • 1972 3rd-team Associated Press

**ROBERT BROWN** DE • 1981 2nd team-Newspaper Enterprise Association

CHRIS KINZER PK • 1986 2nd-team Associated Press 2nd-team United Press International J.C. PRICE DT • 1995 3rd-team Associated Press


PIERSON PRIOLEAU ROV • 1997 3rd-team Sporting News

**DEREK SMITH** OT • 1998 3rd-team Football News

JOHN ENGELBERGER DE • 1999 2nd-team Associated Press

JAMEL SMITH LB • 1999 2nd-team Associated Press

ANTHONY MIDGET CB • 1999 3rd-team Sporting News





MATT LEHR OG • 2000 2nd-team Walter Camp

LEE SUGGS TB • 2000 3rd-team Associated Press 3rd-team Football News

**BEN TAYLOR** LB • 2000 3rd-team Associated Press LB • 2001 2nd-team Associated Press 2nd-team Football News 3rd-team Sporting News

RONYELL WHITAKER CB • 2001 3rd-team Associated Press

**DAVID PUGH** DT • 2001 3rd-team Sporting News WILLIE PILE FS • 2002 2nd-team Sporting News

**DeANGELO HALL** DB • 2003 2nd-team Sporting News

BRANDON FLOWERS CB • 2006 3rd-team Associated Press

CODY GRIMM LB • 2009 3rd-team Associated Press

RYAN WILLIAMS TB • 2009 3rd-team Sporting News

DAVID WILSON TB • 2011 2nd-team Associated Press

## NATIONAL HONORS

#### JAKE GROVE WON THE RIMINGTON TROPHY IN 2003

Jake Grove arrived on the Virginia Tech campus as a lightly recruited guard from Forest, Va. He left as a unanimous All-American, winner of the Rimington Trophy as the nation's top center and a secondround draft pick of the Oakland Raiders.

Heading into his junior season, Grove made the switch over to the center position and became a natural fit. By the time he headed into his final season, he was gaining headlines and recognition for his play. He was rewarded by being named to all five major All-America first teams. He was awarded the Dave Rimington Trophy, given to the nation's top collegiate center.



#### COREY MOORE EARNED THE LOMBARDI AND NAGURSKI AWARDS IN 1999

In three years on campus, Corey Moore amassed 35 sacks for losses, totaling 292 yards. He left Tech as the most decorated player ever to put on the Hokie uniform. He won the 1999 Bronko Nagurski Award as college football's Defensive Player of the Year. Moore also won the 1999 Lombardi Award as college football's lineman of the year. He became Tech's second-ever unanimous All-American, joining Jim Pyne. Moore won the Dudley Award as the top college player in Virginia, the BIG EAST Defensive Player of the Year award and was selected as Football News' Defensive Player of the Year.



#### MICHAEL VICK WON AN ESPY AS THE NATIONAL PLAYER OF THE YEAR IN 1999

When Michael Vick took to the field against James Madison on Sept. 4, 1999, little did people in attendance or watching on television realize they would be witnessing the beginning of the most exciting two years in Virginia Tech football history.

In 1999, Vick led the Hokies to a perfect 11-0 regular season and a berth in

national championship game, both firsts in school history. The Hokies lost that game to Florida State, but all the talk was about the performance the redshirt freshman put on in that game.

For his accomplishments that year, he was awarded an ESPY by ESPN, given to the nation's top college football player. Vick was awarded the trophy at the ESPY ceremonies on Feb. 14, 2000, in Las Vegas as he mingled with some of sports' all-time greats.

BRUCE SMITH WON THE OUTLAND TROPHY AS THE TOP LINEMAN IN 1984



the

Bruce Smith, "The Sack Man" of Virginia Tech football, capped his sensational college career in 1984 by winning the Outland Trophy as America's top lineman.

The big announcement was made by Wilt Browning at a press luncheon in Tech's Bowman Room. Browning, a sports columnist of The Greensboro Daily News and a committee member of the Football Writers' Association of America, began by reading a long list of former Outland Trophy winners. He then said, "Add to that list today, the 1984 winner – Bruce Smith of Virginia Tech."

"The one thing though, that stuck in my mind was the statistic on his tackles for losses," Browning said. "In four years at Virginia Tech, he accounted for losses totaling more than five times the length of a football field (504 yards). That's amazing."

Smith was a consensus All-American and was the first Virginian to win one of the national awards (including the Heisman and the Lombardi). TOR

## RETIRED NUMBERS & JERSEYS



## **O4** CARROLL DALE

A native of Wise, Va., Carroll Dale entered Virginia Tech in 1956 as an offensive and defensive end. After seeing varsity action as a reserve in the first game of the '56 season, Dale went on to start the remaining 39 games of his college career and became Tech's first bona fide All-American. As a junior in 1958, he was named the Southern Conference Player of the Year. In 1959, Dale was captain of the Tech team and earned first-team A-A

honors. Dale led the Hokies in pass receiving each of his four seasons and finished his Tech career with 67 catches for 1,195 yards and 15 touchdowns. He went on to a pro football career that lasted more than a decade and was inducted into the College Football Hall of Fame in 1987. His Tech jersey was the first to be retired.



## **IU** FRANK LORIA

Despite his 5-9, 175-pound frame, Frank Loria was one of the most tenacious football players ever to play for Virginia Tech. Loria, who started every game at safety from 1965-67, rapidly established himself as one of Tech's all-time greats. During his junior year, he earned first-team All-American honors. As a senior in 1967, Loria became Tech's first consensus All-American, making seven first-

team All-American squads. He finished his Tech career with seven interceptions and a number of punt return records. He went on to coach at Marshall. In 1970, at age 23, he died in an airplane tragedy that claimed the lives of the Marshall football team and staff. He was inducted into the College Football Hall of Fame in 1999. His number was retired prior to the 1971 season.



## 78 BRUCE SMITH

Known as "The Sack Man" of Virginia Tech football, Bruce Smith capped his sensational college career in 1984. As a Tech player, Smith had a career total of 71 tackles behind the line of scrimmage for losses totaling 504 yards. Smith had 46 career quarterback sacks, including 22 during his junior season in 1983 when he was named first-team All-America. In 1984, the Norfolk, Va., native won the Outland Trophy as

America's top lineman and was a consensus All-American. Smith was the No. 1 player picked in the 1985 National Football League draft. During his pro career, he established himself as one of the greatest defensive players ever to play the game. He ended his career in 2003 as the NFL's all-time sack leader with 200.



## 73 JIM PYNE

Center Jim Pyne became Virginia Tech's first unanimous All-American when he made all five major teams that were selected in 1993. In addition to All-America honors, Pyne was named winner of the Dudley Award as Virginia's Player of the Year. During his four seasons at Tech, he established himself as one of the Hokies' top linemen of all time, leading the charge for the

1993 team that rewrote the school record books for scoring and total offense. Pyne started 35 consecutive games and 41 of the 42 Tech games in which he played. He allowed just one quarterback sack by the man he was assigned to block during more than 2,700 career snaps. Pyne spent nine seasons as an NFL lineman before becoming an assistant coach in the pro ranks.

### BEAMER AMONG FIVE WHO HAVE HAD JERSEYS RETIRED

In 2002, the Virginia Tech Athletics Department developed a new policy on retiring football jerseys. This special honor is bestowed to acknowledge an individual who has won an established national award in their sport, while allowing the number to continue to be worn by others. Tech no longer retires numbers. That year, three jerseys were retired in ceremonies. The jerseys of Frank Beamer, Cornell Brown and Michael Vick were the first to be honored. In 2006, Jake Grove had the same honor bestowed upon him. Corey Moore's jersey was retired in 2009.



Frank Beamer Sept. 12, 2002 Winner of eight national coach of the year awards following Tech's 1999 season.



Michael Vick Sept. 1, 2002 Won 2000 ESPY as College Football's Performer of the Year.



**Cornell Brown** Nov. 20, 2002 Named 1995 National Defensive Player of the Year by Football News in 1995.



Jake Grove Sept. 23, 2006 Winner of the 2003 Rimington Trophy, given to the nation's top collegiate center.



**Corey Moore** 2009 Winner of the 1999 Lombardi and Bronko Nagurski Awards

2012 VIRGINIA TECH FOOTBALL

## YEAR-BY-YEAR SCORES & RESULTS

#### 1890s

#### 1892 (1-1)

Coach: E.A. Smyth 10/21 hW 14-10 St. Albans 0-10 St. Albans 10/29 aL VT 14-20

#### 1893 (0-2)

Coach: E.A. Smyth 
 10/21
 aL
 0-6
 Emory & Henry

 11/11
 nL7
 6-34
 Randolph-Macon
 VT 6-40

#### 1894 (4-1)

Coach: Joseph Massie 10/20 hW 16-0 Emory & Henry 10/29 hW 36-0 Roanoke College 11/10 hW St Albans 42-0 11/17 aW 12-0 St. Albans 11/30 nL8 6-10 VMI VT 112-10

#### 1895 (4-2)

Coach:	A.C. Jon	es		
10/05	aL	0-38	Virginia	
10/12	hW	12-0	St. Albans	
10/26	aW	30-0	W&L	
11/09	aW	16-2	Roanoke YMCA	
11/16	nL9	5-32	UNC	
11/28	nW3	6-4	VMI	
	VT 69-76			

#### 1896 (5-2-1)

Coach: A.C. Jones				
10/10	hW	20-0	Alleghany Inst.	
10/20	hW	12-0	Roanoke College	
10/24	nT10	0-0	UNC	
10/31	aL	0-44	Virginia	
11/02	nW3	46-0	Hampden-Sydney	
11/14	aL	4-6	Tennessee	
11/16	nW11	52-0	Maryville College	
11/26	nW1	24-0	VMI	
VT 158-50				

#### 1897 (5-2)

Coach: Charles Firth 10/16 hW 54-0 King College 10/30 nW10 4-0 UNC 11/02 hW 41-0 Roanoke College 11/06 nL4 4-18 Maryland-Baltimore 11/13 aW 36-0 Richmond 11/15 aW 10-0 Hampden-Sydney 11/25 nL1 0-18 Tennessee VT 149-36

#### 1898 (3-2)

Coach: J. Lewis Ingles 11/04 nL5 6-28 UNC 11/05 aW 17-0 Guilford 11/07 nL3 0-23 Maryland-Baltimore 11/11 hW 58-0 King College 11/12 hW 29-0 Bellevue VT 110-51

#### 1899 (4-1)

Coach: James Morrison						
10/13	hW	21-0	St. Albans			
10/27	aW	5-0	Tennessee			
11/11	aL	0-28	Virginia			
11/18	nW1	45-0	Roanoke College			
11/25	nW1	35-0	W&L			
	VT					

<b>1900</b> s					
1900	(3-3-	1)		11/24	
	Dr. Davi				
10/06 10/20	hW aW	21-0	St. Albans St. Albans		
10/20		16-6 18-2	N.C. State	190	
10/25	aT	0-0	UNC	Coac	
11/14	aL	5-17	Virginia	10/0	
11/24	nL9	5-12	Clemson	10/1	
11/25		0-5	VMI	10/1	
	VT	65-42		11/0	
1001	(~ 1)			11/0	
1901	( <b>6-1)</b> A.B. Mo	rricon		11/1	
9/28	aW	16-0	Roanoke College	11/2	
10/12	hW	11-0	W&L	11/2	
10/19	aW	32-6	Georgetown		
10/26	hL	0-16	Virginia	190	
	nW12		Clemson	Coacl	
11/16		18-0	Maryland-Baltimore VMI	10/0	
11/28		21-0 115-33	VIVII	10/10	
	VI	112-22		10/1	
1902	(3-2-	1)		10/24	
	R.R. Bro			11/1	
10/11	nL3	0-6	W&L	11/1	
10/18	hW	11-6	N.C. State	11/2	
10/25 11/08	nT1	0-0	UNC	11/2	
11/08	nw aL	28-0 0-6	Georgetown Virginia		
	nW4		VMI		
		89-23		190 Coac	
				10/02	
1903				10/1	
	C. A. Lue			10/2	
10/14		29-0	St. Albans	10/3	
10/17 10/24	hW nL2	21-0 0-21	N.C. State Virginia	11/0	
11/07	nW4	21-0	UNC	11/1	
11/21	aW	11-0	Navy	11/2	
11/25	nW1	26-0	Davidson		
	VT	108-21			
<b>1904</b> Coach <sup>.</sup>	<b>(5-3)</b> John O'(	Connor		191	
10/01	hW	18-0	Richmond	Coac	
10/07	hW	24-0	W&L	10/0	
10/12	hW	32-0	Nashville	10/0	
10/22	hW	30-0	William & Mary	10/1	
10/29		0-6	UNC	10/2	
11/05 11/19	nL2 aL	0-5 0-11	Virginia Navy	10/2	
11/24	nW1	17-5	VMI	11/0	
		121-27		11/24	
1905					
Coach: 9/30	C.P. Mile hW	es 86-0	Roanoke College	191	
9/30 10/06	hW	00-0 12-0	Cumberland	Coacl 9/30	
10/00	aW	12-0	Army	9/30	
10/21	hW	56-0	Gallaudet	10/0	
10/28	nW2	35-6	UNC	10/2	
11/04	aW	11-0	Virginia	10/2	
11/11	hW nW1	15-0	W&L South Carolina	11/0	
11/18 11/25	nW1 aL	34-0 6-12	South Carolina Navy	11/1	
11/25	aL nW2	34-0	VMI	11/1	
11/30		34-0		1/3	

#### 1906 (5-2-2)

VT 305-24

Coach: C.P. Miles						
10/06	nW1	12-0	William & Mary			
10/08	hW	28-0	William & Mary			
10/13	aT	0-0	Clemson			
10/27	nT2	0-0	UNC			
11/03	hW	18-0	Roanoke College			

1/10	nL4	0-10	Bucknell
1/17	hW	10-0	Davidson
1/24	aL	0-5	Navy
1/29	nW2	6-0	N.C. State
	VT	74-15	

<b>1907 (7-2)</b> Coach: C. R. Williams							
10/05	hW	33-0	Roanoke College				
10/12	hW	18-0	Hampden-Sydney				
10/19	nW3	5-0	W&L				
10/20	nL1	5-12	Davidson				
11/02	nW2	20-0	Georgetown				
11/09	nW1	22-0	VMI				
11/16	hW	34-0	G-W				
11/23	aL	0-12	Navy				
11/28	nW2	20-6	UNC				
	VT 1	157-30					

#### 08 (5-4)

Coach: R.M. Brown					
10/03	hW	50-0	Hampden-Sydney		
10/10	aW	6-0	Clemson		
10/17	aL	4-10	Princeton		
10/24	nW1	10-0	VMI		
10/31	nW3	15-4	W&L		
11/10	nW2	10-0	UNC		
11/14	hL	0-6	G-W		
11/21	aL	4-15	Navy		
11/26	nL4	5-6	N.C. State		
	VT				

#### 09 (6-1)

Coach: Branch Bocock						
10/02	hW	6-0	Clemson			
10/13	aL	6-8	Princeton			
10/23	aW	52-0	Richmond			
10/30	nW3	34-6	W&L			
11/06	nW2	15-0	UNC			
11/13	aW	17-8	G-W			
11/25	nW4	18-5	N.C. State			
VT 148-27						

### 1910s

1010	1910 (6-2)							
Coach:	Branch I	Bocock						
10/01	hW	18-0	Hampden-Sydney					
10/05	hW	16-6	Davidson					
10/15	hW	13-0	Western Md.					
10/22	aL	0-3	Navy					
10/29	nW1	23-0	W&L					
11/05	nW2	20-0	UNC					
11/12	nW3	16-5	G-W					
11/24	nL4	3-5	N.C. State					
	VT 1	109-19						

#### 11 (6-1-2) ch: L.W. Reiss hW 16-0 Hampden-Sydney

10/06	nW4	12-0	Maryland-Baltimore
10/14	aL	0-33	Yale
10/21	hW	94-0	Roanoke College
10/28	nT1	5-5	W&L
11/04	nT2	0-0	UNC
11/11	hW	36-11	Tennessee
11/18	hW	10-3	Morris Harvey
11/30	nW4	3-0	N.C. State
	VT	176-52	

#### 1912 (5-4)

Coach: Branch Bocock					
9/30	hW	40-0	Roanoke College		
10/05	hW	42-7	Hampden-Sydney		
10/12	aL	0-31	Princeton		
10/19	hW	44-0	Western Md.		
10/26	nW19	26-0	UNC		

11/16	hW	41-0	West Virginia						
11/28	aL	3-24	Georgetown						
	VT	202-92	-						
1913	1913 (7-1-1)								
Coach:	Branch	Bocock							
9/27	hW	26-0	Roanoke College						
10/04	hW	14-0	Hampden-Sydney						
10/11	hW	34-13	Mississippi						
10/18	hW	20-12	VPI Stars						
10/25	nW5	14-7	UNC						
11/01	nL1	0-21	W&L						
11/08	hW	47-0	Marshall						
11/15	hW	14-0	Morris Harvey						
11/27	nT1	6-6	VMI						
	VT	175-59							
1914	(6-2-	1)							
Coach:	Branch	Bocock							
9/26	hW	35-0	King College						
40/00	1	42.0	<u> </u>						

0-10 MCV

......

11/09 nL1 6-20 W&L

11/02 hL

#### 10/03 hW 13-0 Randolph-Macon 10/10 hW 22-0 Hampden-Sydney 10/17 nL16 0-13 W. Va. Wesleyan 10/24 hT 7-7 Roanoke College 10/31 nL1 6-7 W&L 11/07 hW 54-6 Marshall 11/14 nW1 3-0 N C State 11/26 nW1 3-0 VMI VT 143-33

#### 1915 (4.4)

1213	(++)		
Coach:	Branch		
9/26	hW	26-0	Roanoke College
10/02	hW	19-3	Randolph-Macon
10/09	hW	19-0	Hampden-Sydney
10/16	nL1	0-13	W&L
10/23	aL	0-20	Navy
10/30	aL	0-45	Cornell
11/13	aL	0-19	West Virginia
11/25	nW1	27-9	VMI
	VT 9	91-109	

#### 1916 (7-2) Coach: Jack Ingersoll 9/30 hW 13-0 Richmond 10/07 hW 10-0 Hampden-Sydney 10/14 nL16 0-20 West Virginia 10/20 aL 0-19 Yale 10/28 nW4 40-0 N.C. State 11/04 nW1 14-7 UNC 11/11 hW 52-0 Wake Forest 11/18 hW 41-0 Roanoke College 11/30 nW1 23-14 VMI VT 193-60

1917 (6-2-1)					
Coach:	Charles	Bernier			
10/06	hW	12-0	Hampden-Sydney		
10/13	hW	59-6	Emory & Henry		
10/20	hW	13-7	Davidson		
10/27	aL	0-28	Georgetown		
11/03	hW	50-0	Wake Forest		
11/10	nL13	3-27	West Virginia		
11/17	nT4	7-7	N.C. State		
11/24	hW	70-0	Roanoke College		
11/29	nW1	6-0	VMI		
	VT 2	220-75			

#### 1918 (7-0)

Coacii. C	ligues		
10/19	hW	30-0	Belmont Ath. Club
10/26	hW	33-6	Camp Humphreys
11/02	nW1	13-0	W&L
11/09	hW	27-0	Wake Forest
11/16	nW4	25-0	N.C. State

#### 11/23 aW 18-7 UNC (club team) 11/28 nW1 6-0 VMI VT 152-13

#### 1919 (5-4)

Coach:	Charles		
10/04	hW	13-0	Hampden-Sydney
10/11	hW	21-0	Richmond
10/18	aL	7-33	Georgetown
10/25	aW	6-0	Maryland
11/01	nL3	0-3	W&L
11/08	hW	40-0	Wake Forest
11/15	nL4	0-3	N.C. State
11/22	hW	99-0	Emory & Henry
11/27	nL1	0-13	VMI
	VT		

#### 1920s

1920	(4-6)		
Coach:	Stanley	Sutton	
9/25	hW	35-0	Hampden-Sydney
10/02	hW	21-0	William & Mary
10/09	hW	75-6	Emory & Henry
10/16	aL	6-19	Rutgers
10/23	hL	0-7	Maryland
10/30	nL3	0-13	W&L
11/06	aW	21-0	Richmond
11/11	nL4	6-14	N.C. State
11/20	nL17	0-28	Centre
11/25	nL1	7-24	VMI
	VT 17	1-111	

#### 1921 (7-3)

Coach: B.C. Cubbage						
9/24	hW	14-6	Hampden-Sydney			
10/01	hW	14-0	William & Mary			
10/08	aL	0-14	Centre			
10/15	aW	34-0	Richmond			
10/22	nL18	7-10	Maryland			
10/29	nL3	0-3	W&L			
11/05	hW	54-7	Morris Harvey			
11/11	nW4	7-3	N.C. State			
11/19	hW	35-0	Roanoke College			
11/24	nW1	26-7	VMI			
	VT 1	91-50				

#### 1922 (8-1-1)

Coach: B.C. Cubbage					
	9/23	hW	38-0	Hampden-Sydney	
	9/30	hW	25-0	King College	
	10/07	hW	20-6	William & Mary	
	10/14	nL2	6-10	Centre	
	10/21	aT	7-7	Davidson	
	10/28	hW	73-0	Catholic U.	
	11/04	hW	21-0	Maryland	
	11/11	nW4	24-0	N.C. State	
	11/18	nW3	41-6	W&L	
	11/30	nW1	7-3	VMI	
		VT 2			

#### 1923 (6-3) Coach: B.C. Cubbage

coucini	orer can	age	
9/29	hW	29-0	Hampden-Sydney
10/06	hW	7-0	Davidson
10/13	aL	17-21	3rd Corps Area
10/20	nW18	16-7	Maryland
10/27	nL3	0-12	W&L
11/03	hW	25-6	Clemson
11/10	nW4	16-0	N.C. State
11/17	aW	6-3	Virginia
11/29	nL1	0-6	VMI
	VT 1		

#### R SCORES & RESULTS YF,

$\vee$		7 년	R-BY-Y	/ F /	4 F		
				L /	11	\	
1924	•					193	<b>IO</b> S
Coach:			<b>N</b> 1				,
9/27	hW	28-0	Richmond	1930	(5-3-	1)	
10/04	hW	10-0	Hampden-Sydney	Coach:			
10/11	nT2	0-0	Auburn	9/24	hW	9-0	Roanoke College
10/17	nW18		Maryland	10/04	hL	21-39	UNC
10/25	nT3	0-0	W&L	10/11	aL	0-40	Vanderbilt
11/01	aW	50-6	Clemson	10/18	nW2	7-6	William & Mary
11/08	aL	3-6	N.C. State	10/10	aW	20-19	Davidson
11/15	hL	0-6	Virginia	11/01	aT	0-0	W&L
11/27	nT1	0-0	VMI	11/08	hW	34-13	Virginia
	VT	103-18		11/15	nL4	7-13	Maryland
				11/27	nW1	24-0	VMI
1925	(5-3-	2)		11/2/		22-130	VIVII
Coach:	B.C. Cub	bage			VII.	22-130	
9/19	hW	10-0	Lynchburg College	1021	(3-4-	2)	
9/26	hT	0-0	Roanoke College	Coach:			
10/03	hW	13-3	Hampden-Sydney	9/26	hW	33-0	King College
10/10	aL	0-19	Auburn	10/03	aL	0-40	Georgia
10/17	nW18	3-0	Maryland		aL hW	0-40 18-6	5
10/24	nL3	0-20	W&L	10/10	nT2	10-0 6-6	Davidson
10/31	nW2	6-0	South Carolina	10/17	aL		William & Mary Kontucku
11/07	hT	0-0	N.C. State	10/24		6-20	Kentucky Maryland
11/14	aL	0-10	Virginia	10/31	hL	0-20 0-6	Waryianu W&L
11/26	nW1	7-0	VMI	11/07	nL1 aT	0-0	
	VI	39-52		11/14	nW1	13-6	Virginia VMI
				11/26			V IVII
1926	(5-3-	1)			VI.	76-104	
Coach:	•			1022	(0 1)		
9/25	hW	47-0	Roanoke College		(8-1)		
10/02	hW	30-0	Hampden-Sydney	Coach:			Deservice College
10/09	aL	0-21	Dartmouth	9/24	hW	32-7	Roanoke College
10/16	nW4	24-8	Maryland	10/01	aW	7-6	Georgia
10/23	hW	6-0	Virginia	10/08	aW	23-0	Maryland
10/30	aT	13-13	Kentucky	10/15	nW2	7-0	William & Mary
11/06	nL2	0-19	South Carolina	10/22	hW	7-0	Kentucky
11/13	nL3	0-13	W&L	10/29	aW	32-6	W&L
11/25	nW1	14-7	VMI	11/05	aL	6-9	Alabama
11/25		134-81	VIVII	11/12	hW	13-0	Virginia
	VI	104-01		11/24	nW1	26-0	VMI
1927	(5-4)				VI	153-28	
Coach:	•			1033	(4.3	-	
9/24	hW	21-2	Roanoke College		(4-3-		
10/01	hW	13-0	Hampden-Sydney	Coach:	hW	7-0	Roanoke College
10/01	aW	6-0	Colgate	9/23		7-0 0-27	5
10/08	avv nL4	7-13	Maryland	9/30	aL		Tennessee
10/13	aL	0-7	Virginia	10/07	nW4 nW2	14-0 13-7	Maryland William & Mary
10/22	aL	13-14	Chattanooga	10/14	aW	7-0	William & Mary
11/05	aL nW2	35-0	South Carolina	10/21			Richmond
				10/28	hL	0-12	South Carolina
11/12 11/24	hW	21-0	W&L VMI	11/04	hT	7-7	W&L
11/24	nL1	9-12	VIVII	11/11	aL	0-27	Alabama
	VI	125-48		11/18	aT	6-6	Virginia
	( <b>-</b> -)			11/30	nT1	0-0	VMI
1928					VI	54-86	
Coach:			Described II		/= -·		
9/29	hW	34-7	Roanoke College		(5-5)		
10/06	hW	32-7	Hampden-Sydney	Coach:			
10/13	aL	14-35	Colgate	9/22	hW	21-0	Roanoke College
10/20	aW	16-14	UNC	9/29	aL	0-34	Temple
10/27	hW	54-0	King College	10/06	hL	13-20	Florida William & Marv
11/03	nW4	9_6	Maryland	10/13	nvv/	n-0	william & Marv

11/03 nW4 9-6

11/10 hW 20-0

11/17 aW 13-7

11/29 nL1 6-16

Coach: A.F. Gustafson

10/05 hW 37-6

10/19 nW2 25-14

10/26 aL 13-38

11/02 nW3 36-6

11/09 aW 32-12

11/16 nL4 0-24

11/28 nL1 0-14

VT 170-128

1929 (5-4)

10/12 aL

VT 198-92

9/28 hW 19-0 Roanoke College

8-14

Maryland

Hampden-Sydney

Pennsylvania

UNC

W&L

VMI

Virginia

Maryland

William & Mary

Virginia

W&I

VMI

11/10	di	0-0	virginia
11/30	nT1	0-0	VMI
	VT	54-86	
1934	(5-5)		
Coach:	Henry B	. Redd	
9/22	hW	21-0	Roanoke College
9/29	aL	0-34	Temple
10/06	hL	13-20	Florida
10/13	nW2	6-0	William & Mary
10/20	nL4	9-14	Maryland
10/27	aL	7-13	W&L
11/03	aL	0-20	South Carolina
11/10	nW21	7-6	N.C. State
11/17	hW	19-6	Virginia
11/29	nW1	13-0	VMI
	VT 9	95-113	
1935	(4-3-	2)	
Coach:	Henry B	. Redd	
9/21	hW	7-0	Roanoke College
9/28	hL	7-28	Clemson

9/21	hW	7-0	Roanoke College			
9/28	hL	7-28	Clemson			
10/05	nL23	0-7	Maryland			
10/12	nT2	0-0	William & Mary			
10/26	nW6	15-0	W&L			
11/02	hW	27-0	South Carolina			
11/09	nL21	0-6	N.C. State			
11/16	aT	0-0	Virginia			
11/28	nW1	12-6	VMI			
VT 68-47						

$\supset$	Q	$\square$	EDUL
100			
	5 <b>(5-5)</b> : Henry B	Rodd	
9/17	hW	16-7	Roanoke College
9/26	aL	0-20	Clemson
10/03	nL1	0-6	Maryland
10/10	nW2	14-0	William & Mary
10/17	aL	0-14	South Carolina
10/24 10/31	aL hW	0-13 20-7	N.C. State Richmond
11/07	aL	0-27	W&L
11/14	hW	7-6	Virginia
11/26	nW1	6-0	VMI
	VT	63-100	
102-	7 (5-5)		
	Henry B	Redd	
9/18	hW	27-7	Roanoke College
9/25	nL15	0-25	Duke
10/02	aL	0-27	Tennessee
10/09	nL2	0-12	William & Mary
10/16 10/23	aL hW	7-13 19-7	N.C. State W&L
10/25	hW	31-0	Hampden-Sydney
11/06	aL	7-12	Richmond
11/13	aW	14-7	Virginia
11/25	nW1	12-6	VMI
	VT 1	17-116	
1939	3 (3-5-	2)	
	Henry B		
9/17	hŴ	33-0	Emory & Henry
9/24	nL15	0-18	Duke
10/01	aL	0-39	Army
10/08	nW2	27-0	William & Mary
10/15 10/22	hL aL	6-14 0-6	Virginia W&L
10/22	hW	0-0 7-0	N.C. State
11/05	aL	0-7	UNC
11/11	aT	0-0	Richmond
11/24	nT1	2-2	VMI
	VI	75-86	
1939	9 (4-5-	1)	
	Henry B		
9/23	hW	26-0	Randolph-Macon
9/30	aL	0-20	Marshall
10/07 10/14	nL4 nT2	6-13 6-6	UNC William & Mary
10/14	hW	28-0	Centre
10/28	nL3	0-6	W&L
11/04	hW	20-7	Furman
11/11		0-13	Richmond
11/18		13-0	Virginia
11/30		7-19 106-84	VMI
	••	100 04	
		194	I O c
		-4.	<b>re</b> 5
	) (5-5)		
	Henry B		
9/21	hW	34-12 7-13	Catawba Marshall
9/28 10/05	aL hL	7-13	Richmond
10/12	nL2	13-20	William & Mary
10/19	aL	4-46	Georgetown
10/26	nW3	21-0	W&L
11/02	nW4	6-0	Virginia
11/09		38-21	Furman
11/16 11/21	aW nL1	10-6 0-14	Centre VMI
11/21		40-145	• 1411
	l (6-4)		
Coach: 9/20	James F hW	22-2	Catawba
9/20	nL17		Kentucky
10/04		3-0	Georgetown
10/11	nL2	7-16	William & Mary
10/18	aW	16-0	Davidson

10/25 nW3 13-3 W&L 11/01 nL4 0-34 Virginia 11/08 nW5 14-13 N.C. State 11/20 nL3 10-15 VMI 11/29 hW 13-0 Richmond VT 112-120

#### 1942 (7-2-1) Coaches: S.D. Tilson/H.M. McEver

Coaches: S.D. Hison/H.W. McEver					
9/19	hW	28-14	Catawba		
9/26	aW	7-6	Furman		
10/03	hL	7-21	William & Mary		
10/10	hW	16-0	Davidson		
10/17	nT1	21-21	Kentucky		
10/24	nW3	19-6	W&L		
10/31	nW4	20-14	Virginia		
11/07	aW	16-7	Richmond		
11/14	aL	7-19	Army		
11/26	nW1	20-6	VMI		
	VT 1	61-114			

1945 (2-6)

Coach:	H.M. N	lcEver	
10/06	nL1	0-14	UNC
10/13	nL2	0-38	William & Mary
10/20	hW	21-13	Maryland
10/27	nL1	13-31	Virginia
11/03	aL	0-6	N.C. State
11/10	aL	0-35	Clemson
11/17	hW	44-6	Richmond
11/22	nL1	0-7	VMI
	VT	78-150	

1946 (3-4-3) Coach: James R. Kitts

9/28 aT 14-14 UNC Virginia 10/05 nT1 21-21 10/12 aL 0-49 William & Mary 10/18 aL 0-6 Maryland 10/26 hW 14-6 N.C. State 11/02 hL 7-14 Clemson 11/09 nW3 13-7 W&L 11/16 aT 7-7 11/28 nW1 20-7 Richmond VMI VT 96-131 Sun Bowl (Jan. 1, 1947 at El Paso, Texas) nL 6-18 Cincinnati

#### 1947 (4-5) Co

Coach:	James F		
9/27	hW	20-6	Furman
10/04	nL1	7-41	Virginia
10/11	nL2	7-21	William & Mary
10/18	aL	0-40	Army
10/25	hL	19-21	Maryland
10/31	aW	42-6	G-W
11/08	nW3	27-14	W&L
11/15	hW	26-14	Richmond
11/27	nL1	14-28	VMI
	VT 1		

#### 1948 (0-8-1)

Coach: Robert C. McNeish							
9/25	hL	0-13	G-W				
10/02	nL1	0-28	Virginia				
10/09	nL18	0-28	Maryland				
10/16	hL	0-30	William & Mary				
10/23	nL1	0-7	Duke				
10/30	aL	7-49	Army				
11/06	nL3	7-14	W&L				
11/13	aT	7-7	Richmond				
11/25	nL1	7-33	VMI				
	VT 28-209						

#### 1949 (1-7-2)

		-,	
Coach:	Robert	C. McNei	sh
9/17	nL22	14-33	Quantico
9/24	hL	7-34	Maryland
10/01	aL	13-39	William & Marv

10/08	nL1	0-26	Virginia			
10/15	hL	14-24	G-W			
10/22	aL	7-55	Duke			
10/29	nL4	13-14	N.C. State			
11/05	nT3	6-6	W&L			
11/12	aW	28-13	Richmond			
11/24	nT1	28-28	VMI			
VT 130-272						

### 1950s

1950 (0-10) Coaches: Robert C. McNeish/

coucie			cion,	
Allan M. Learned				
9/30	hL	21-61	Quantico	
10/07	nL1	6-45	Virginia	
10/13	aL	7-42	G-W	
10/21	hL	0-54	William & Mary	
10/28	aL	6-34	N.C. State	
11/04	aL	7-25	W&L	
11/11	hL	12-32	Richmond	
11/18	nL5	6-47	Duke	
11/23	nL1	0-27	VMI	
12/02	aL	7-63	Maryland	
	VT			

#### 1951 (2-8)

Coach: Frank O. Moseley				
9/15	nW6	18-12	Marshall	
9/29	hL	20-32	Davidson	
10/06	nL1	0-33	Virginia	
10/12	nL22	13-38	G-W	
10/20	nL4	6-55	Duke	
10/27	hL	14-19	N.C. State	
11/03	nL2	0-60	W&L	
11/10	aL	7-28	William & Mary	
11/17	hW	20-14	Richmond	
11/22	nL1	7-20	VMI	
	VT 1	05-311		

#### 1952 (5-6)

Coach: Frank O. Moseley					
9/13	nW6	19-14	Marshall		
9/20	aW	27-14	Davidson		
9/27	aW	14-7	The Citadel		
10/04	nL1	0-42	Virginia		
10/11	aL	0-33	Alabama		
10/18	hL	0-6	G-W		
10/25	aL	27-34	W&L		
11/01	aW	20-2	Richmond		
11/08	hL	15-35	William & Mary		
11/15	aL	7-27	West Virginia		
11/27	nW1	26-7	VMI		
VT 155-221					

#### 1953 (5-5)

9/19 nW6 7-0 Marshall	
9/26 aW 20-6 Virginia	
10/03 aL 13-20 Rutgers	
10/10 hW 21-7 Richmond	
10/17 aL 7-13 William & Ma	ry
10/24 hW 32-12 W&L	
10/30 nW1 22-0 The Citadel	
11/07 nL6 7-12 West Virginia	
11/13 aL 0-26 Miami (Fla.)	
11/26 nL1 13-28 VMI	
VT 142-124	

#### 1954 (8-0-1)

y

```
1955 (6-3-1)
Coach: Frank O. Moseley
9/17 aL
           0-13 Wake Forest
9/24 aW
           33-0 Pennsylvania
10/01 aW
            14-7
                 William & Mary
10/08 aW 24-20
                 Florida State
10/15 hT
                 Richmond
            7-7
10/22 nW1 17-13
                 Virginia
10/29 hL 7-13
                 G-W
11/05 nL1 16-21
                 Clemson
11/12 nW6 34-26 N.C. State
11/24 nW1 39-13 VMI
                                     11/04 aL
       VT 191-133
                                     11/11 aL
1956 (7-2-1)
Coach: Frank O. Moseley
9/15 nW6 37-2 East Carolina
    aL 14-21
                 Tulane
9/29 nW4 35-6
                 N.C. State
10/06 aW 20-7
                 Florida State
                                     9/15 aL
10/13 hW
           34-7
                  William & Mary
10/20 aW 46-14
                 Richmond
10/27 nW1 14-7
                 Virginia
11/03 aL
           6-21
                 Clemson
11/10 hT 13-13
                 Wake Forest
                                     10/20 aL
11/22 nW1 45-0
                 VMI
                                     10/27 aL
       VT 264-98
1957 (4-6)
Coach: Frank O. Moseley
9/20 aW 14-13 Tulane
     aL
           0-14
                 West Virginia
10/05 aL
           7-13
                 William & Mary
10/12 hW 21-14
                 Villanova
10/19 nL2 7-38
                 Virginia
10/26 aL
           7-20
                 Florida State
11/02 hW
            42-7
                  Richmond
11/09 aW
           10-3
                 Wake Forest
11/16 nL1 0-12 N.C. State
11/28 nL1 6-14
                 VMI
                                     11/02 aW
       VT 114-148
1958 (5-4-1)
Coach: Frank O. Moseley
9/20 nW1 28-12 West Texas State
9/27 nL4 6-13
                 Wake Forest
10/04 hW 27-15
                 William & Mary
10/11 nW1 22-13
                 Virginia
10/18 aL 0-28
                 Florida State
                                     9/26
10/25 nL2 20-21
                 West Virginia
11/01 aT 14-14
                 N.C. State
11/08 hW 27-23
                 Richmond
11/15 aL 0-41
                 Southern Miss
11/27 nW1 21-16
                 VMI
       VT 165-196
1959 (6-4)
Coach: Frank O. Moseley
9/19 nL4 13-15 N.C. State
9/26 aL 18-27 Wake Forest
10/03 nW1 20-14
                 William & Mary
                 Florida State
10/10 hL
           6-7
10/17 nW2 40-14
                 Virginia
10/24 aW 24-14
                                     10/02 hW
                  Villanova
10/31 hW 51-29
                 Richmond
11/07 aW 26-21
                 West Texas State
11/14 aW 12-0
                 West Virginia
                                     10/23 hW
                                     10/30 aL
11/26 nL1 12-37
                 VMI
       VT 222-178
          1960s
```

9/22

9/28

#### 1960 (6-4)

Coach: Frank O. Moseley 9/17 aL 14-29 N.C. State 9/24 nW2 15-0 West Virginia 10/01 aL 7-13 Clemson 10/08 hW 22-13 Wake Forest 10/15 aW 27-0 William & Mary 10/22 nW1 40-6 Virginia 10/29 aW 20-0 Richmond 11/05 hL 7-9 Davidson

11/11 aL 8-21 G-W 11/24 nW1 13-12 VMI VT 173-103 1961 (4-5) Coach: Jerry Claiborne 9/16 nW1 20-6 William & Marv 10/07 aL 0-28 West Virginia 10/14 aL 14-27 Tulane 10/21 nW1 20-0 Virginia 10/28 hW 10-7 Florida State 0-11 Richmond 15-24 Wake Forest 11/17 hW 14-3 G-W 11/23 nL1 0-6 VMI VT 93-112 1962 (5-5) Coach: Jerry Claiborne 0-3 William & Mary 9/22 nW1 15-14 G-W 9/29 nL2 0-14 West Virginia 10/06 nW1 20-15 Virginia 10/13 hW 13-7 Richmond 12-20 Army 7-20 Florida State 11/03 aW 24-22 Tulane 11/10 hW 37-8 Wake Forest 11/22 nL1 9-14 VMI VT 137-137 1963 (8-2) Coach: Jerry Claiborne 9/21 aL 14-33 Kentucky 9/28 aW 27-0 Wake Forest 10/05 nW1 10-0 Virginia 10/11 aW 22-8 G-W 10/19 hW 28-13 William & Mary 10/26 aW 31-23 Florida State 14-13 Richmond 11/09 aL 7-13 N.C. State 11/16 aW 28-3 West Virginia 11/28 nW1 35-20 VMI VT 216-126 1964 (6-4) Coach: Jerry Claiborne 9/19 aW 18-14 Tampa nL1 21-38 Wake Forest 10/03 aL 17-20 Virginia 10/10 hW 33-0 G-W 10/17 hL 10-23 West Virginia 10/24 hW 20-11 Florida State 10/31 aW 27-20 William & Marv 11/07 hW 28-19 N.C. State 11/14 aL 15-20 Syracuse 11/26 nW1 35-13 VMI VT 224-178 1965 (7-3) Coach: Jerry Claiborne 9/18 nW1 12-3 Wake Forest 9/25 aW 25-7 Richmond 9-7 William & Mary 10/09 aW 17-12 G-W 10/16 aL 10-21 Vanderhilt 22-14 Virginia 6-7 Florida State 11/06 aL 22-31 West Virginia 11/13 hW 21-19 Villanova 11/25 nW1 44-13 VMI VT 188-134 1966 (8-2-1) Coach: Jerry Claiborne 9/17 aL 0-13 Tulane 9/24 hW 49-0 G-W 10/01 hT 13-13 West Virginia 10/08 aW 7-0 Kentucky 10/15 nW2 21-6 Vanderbilt

10/22 aW 24-7 Virginia

10/29 hW 23-21 Florida State

11/05			
	aW	11-0	Wake Forest
	aW	20-18	William & Mary
11/24	nW1	70-12	VMI
1 : h. a <b>h f</b>		238-90	
Liberty E		at Mamn	his, Tenn.)
(Dec. 10,	, 1900 nL		Miami (Fla.)
		7 14	ivitariti (i ia.)
1967	(7-3)		
Coach: Jo		aiborne	
9/16	aŴ	13-3	Tampa
9/23	hW	31-7	William & Mary
9/30	aW	15-3	Kansas State
	hW	3-0	Villanova
10/14	aW	24-14	Kentucky
		45-14	Richmond
10/28	aW hL	20-7	West Virginia
	nL aL	7-14 15-38	Miami (Fla.) Florida State
11/23		10-12	VMI
11/25		83-112	VIVII
	VIIC	55 112	
1968	(7-4)		
Coach: Je		aiborne	
9/21	nL14	7-14	Alabama
9/28	aW	12-0	William & Mary
10/05	hL	19-34	Kansas State
	hW	7-6	Wake Forest
	aL	8-13	Miami (Fla.)
	hW	27-12	West Virginia
	aW	40-22	Florida State
	hW	31-18	Richmond
	aW	17-6	South Carolina
11/28	nW1		VMI
Liberty E		23-131	
		at Memn	his, Tenn.)
(DCC. 14)			Mississippi
			monoppi
1969	(4-5-	1)	
Coach: Je	erry Cla	aiborne	
9/20	hL	13-17	Alabama
9/27	aL	10-16	Wake Forest
10/04	aL	10-17	Richmond
10/11	hL	6-7	Kentucky
10/11 10/18	hL	16-17	South Carolina
10/11 10/18 10/25	hL aW	16-17 21-7	South Carolina Buffalo
10/11 10/18 10/25 11/01	hL aW nW1	16-17 21-7 48-7	South Carolina Buffalo William & Mary
10/11 10/18 10/25 11/01 11/08	hL aW nW1 hT	16-17 21-7 48-7 10-10	South Carolina Buffalo William & Mary Florida State
10/11 10/18 10/25 11/01 11/08 11/15	hL aW nW1 hT nW4	16-17 21-7 48-7 10-10 48-12	South Carolina Buffalo William & Mary Florida State Duke
10/11 10/18 10/25 11/01 11/08 11/15	hL aW nW1 hT nW4 nW1	16-17 21-7 48-7 10-10 48-12 52-0	South Carolina Buffalo William & Mary Florida State
10/11 10/18 10/25 11/01 11/08 11/15	hL aW nW1 hT nW4 nW1	16-17 21-7 48-7 10-10 48-12	South Carolina Buffalo William & Mary Florida State Duke
10/11 10/18 10/25 11/01 11/08 11/15	hL aW nW1 hT nW4 nW1 VT 23	16-17 21-7 48-7 10-10 48-12 52-0 34-110	South Carolina Buffalo William & Mary Florida State Duke VMI
10/11 10/18 10/25 11/01 11/08 11/15	hL aW nW1 hT nW4 nW1 VT 23	16-17 21-7 48-7 10-10 48-12 52-0 34-110	South Carolina Buffalo William & Mary Florida State Duke VMI
10/11 10/18 10/25 11/01 11/08 11/15 11/27	hL aW nW1 hT nW4 nW1 VT 23	16-17 21-7 48-7 10-10 48-12 52-0	South Carolina Buffalo William & Mary Florida State Duke VMI
10/11 10/18 10/25 11/01 11/08 11/15 11/27 <b>1970</b>	hL aW nW1 hT nW4 nW1 VT 23	16-17 21-7 48-7 10-10 48-12 52-0 34-110	South Carolina Buffalo William & Mary Florida State Duke VMI
10/11 10/18 10/25 11/01 11/08 11/15 11/27 <b>1970</b> ( Coach: Je	hL aW nW1 hT nW4 nW1 VT 23 (5-6) erry Cla	16-17 21-7 48-7 10-10 48-12 52-0 34-110 <b>197</b> aiborne	South Carolina Buffalo William & Mary Florida State Duke VMI
10/11 10/18 10/25 11/01 11/08 11/15 11/27 <b>1970</b> Coach: Je 9/12	hL aW nW1 hT nW4 nW1 VT 23 (5-6) erry Cla hL	16-17 21-7 48-7 10-10 48-12 52-0 34-110 <b>1977</b> aiborne 0-7	South Carolina Buffalo William & Mary Florida State Duke VMI
10/11 10/18 10/25 11/01 11/08 11/15 11/27 <b>1970</b> Coach: Jo 9/12 9/19	hL aW nW1 hT nW4 nW1 VT 2: ( <b>5-6</b> ) hL nL14	16-17 21-7 48-7 10-10 48-12 52-0 34-110 <b>1977</b> aiborne 0-7 18-51	South Carolina Buffalo William & Mary Florida State Duke VMI OS Virginia Alabama
10/11 10/18 10/25 11/01 11/08 11/15 11/27 <b>1970</b> Coach: Jo 9/12 9/19 9/26	hL aW nW1 hT nW4 nW1 VT 2: (5-6) erry Cla hL nL14 hL	16-17 21-7 48-7 10-10 48-12 52-0 34-110 <b>1977</b> aiborne 0-7 18-51 20-21	South Carolina Buffalo William & Mary Florida State Duke VMI OS Virginia Alabama Memphis State
10/11 10/18 10/25 11/01 11/08 11/15 11/27 <b>1970</b> Coach: Jo 9/12 9/19 9/26 10/03	hL aW nW1 hT nW4 nW1 VT 2: (5-6) erry Cla hL nL14 hL aL	16-17 21-7 48-7 10-10 48-12 52-0 34-110 <b>1977</b> aiborne 0-7 18-51 20-21 7-24	South Carolina Buffalo William & Mary Florida State Duke VMI OS Virginia Alabama Memphis State South Carolina
10/11 10/18 10/25 11/01 11/08 11/15 11/27 <b>1970</b> (Coach: Ja 9/12 9/19 9/19 9/26 10/03 10/10	hL aW nW1 hT nW4 nW1 VT 2: (5-6) hL nL14 hL aL aL	16-17 21-7 48-7 10-10 48-12 52-0 34-110 <b>1977</b> aiborne 0-7 18-51 20-21 7-24 9-28	South Carolina Buffalo William & Mary Florida State Duke VMI OS Virginia Alabama Memphis State South Carolina Wake Forest
10/11 10/18 10/25 11/01 11/08 11/15 11/27 <b>1970</b> ( Coach: Ja 9/12 9/19 9/26 10/03 10/10 10/17	hL aW nW1 hT nW4 nW1 VT 2: (5-6) erry Cla hL nL14 hL aL aL hW	16-17 21-7 48-7 10-10 48-12 52-0 34-110 <b>1977</b> aiborne 0-7 18-51 20-21 7-24 9-28 17-14	South Carolina Buffalo William & Mary Florida State Duke VMI OS Virginia Alabama Memphis State South Carolina Wake Forest Tulsa
10/11 10/18 10/25 11/01 11/08 11/15 11/27 <b>1970</b> ( Coach: Je 9/12 9/19 9/19 9/26 10/03 10/10 10/17 10/24	hL aW nW1 hT nW4 nW1 VT 2: (5-6) erry Cla hL nL14 hL aL aL aL hW hW	16-17 21-7 48-7 10-10 48-12 52-0 34-110 <b>1977</b> <b>18-51</b> 20-21 7-24 9-28 17-14 31-14	South Carolina Buffalo William & Mary Florida State Duke VMI OS Virginia Alabama Memphis State South Carolina Wake Forest Tulsa Buffalo
10/11 10/18 10/25 11/01 11/08 11/15 11/27 <b>1970</b> ( Coach: Jc 9/12 9/19 9/26 10/03 10/01 10/17 10/24 10/31	hL aW nW1 hT nW4 nW1 VT 2: (5-6) erry Cla hL nL14 hL aL aL hW	16-17 21-7 48-7 10-10 48-12 52-0 34-110 <b>1997</b> <b>1997</b> 48-10 18-51 20-21 7-24 9-28 17-14 31-14 35-14	South Carolina Buffalo William & Mary Florida State Duke VMI OS Virginia Alabama Memphis State South Carolina Wake Forest Tulsa
10/11 10/18 10/25 11/01 11/08 11/15 11/27 <b>1970</b> ( Coach: Jc 9/12 9/19 9/26 10/03 10/01 10/17 10/24 10/31	hL aW nW1 hT nW4 nW1 VT 2: (5-6) erry Cla hL nL14 hL aL aL hW hW aW	16-17 21-7 48-7 10-10 48-12 52-0 34-110 <b>1977</b> <b>18-51</b> 20-21 7-24 9-28 17-14 31-14	South Carolina Buffalo William & Mary Florida State Duke VMI OS Virginia Alabama Memphis State South Carolina Wake Forest Tulsa Buffalo William & Mary
10/11 10/18 10/25 11/01 11/08 11/15 11/27 <b>19770</b> (Coach: Jr 9/12 9/19 9/19 9/26 10/03 10/10 10/77 10/24 10/31 11/07	hL aW nW1 hT nW4 nW1 VT 2: (5-6) erry Cla hL nL14 hL aL aL hW hW aW hW	16-17 21-7 48-7 10-10 52-0 52-0 52-0 34-110 <b>1977</b> <b>1977</b> <b>18-51</b> 20-21 7-24 9-28 17-14 31-14 35-14 34-7	South Carolina Buffalo William & Mary Florida State Duke VMI OS Virginia Alabama Memphis State South Carolina Wake Forest Tulsa Buffalo William & Mary Villanova
10/11 10/18 10/25 11/01 11/08 11/15 11/27 <b>1970</b> ( Coach: Ja 9/12 9/19 9/26 10/03 10/10 10/17 10/24 10/21 11/07 11/14	hL aW nW1 hT nW4 nW1 VT 2: (5-6) erry Cla hL nL14 hL aL aL hW hW aW hW aL nW1	16-17 21-7 48-7 10-10 52-0 52-0 54-110 <b>1997</b> <b>1997</b> <b>18-51</b> 20-21 7-24 9-28 17-14 31-14 33-14 35-14 35-14	South Carolina Buffalo William & Mary Florida State Duke VMI OS Virginia Alabama Memphis State South Carolina Wake Forest Tulsa Buffalo William & Mary Villanova Florida State
10/11 10/18 10/25 11/01 11/08 11/15 11/27 <b>1970</b> ( Coach: Jr 9/12 9/19 9/26 0/19 10/03 10/03 10/03 10/17 10/24 10/31 11/07 11/14	hL aW nW1 hT nW4 nW1 VT 2: (5-6) erry Cla hL nL14 hL aL aL aL aW hW aW hW aW nW1 VT 19	16-17 21-7 48-7 10-10 48-12 52-0 34-110 <b>1997</b> <b>18-51</b> 40-7 18-51 18-51 20-21 7-24 9-28 17-14 31-14 35-14 35-14 35-7 34-7 8-34 20-14	South Carolina Buffalo William & Mary Florida State Duke VMI OS Virginia Alabama Memphis State South Carolina Wake Forest Tulsa Buffalo William & Mary Villanova Florida State
10/11 10/18 10/25 11/01 11/08 11/15 11/27 <b>19770</b> (Coach: Jr 9/12 9/19 9/26 10/03 10/10 10/17 10/24 10/31 11/14 11/21 <b>19771</b>	hL aW nW1 hT nW4 nW1 VT 2: (5-6) erry Cla hL nL14 hL aL aL aL hW hW aW hW aL nW1 VT 15 (4-7)	16-17 21-7 48-7 10-10 48-12 52-0 34-110 <b>1977</b> 48-12 52-0 34-110 <b>1977</b> 48-51 20-21 7-24 9-28 17-14 31-14 35-14 34-7 8-34 20-14 99-228	South Carolina Buffalo William & Mary Florida State Duke VMI OS Virginia Alabama Memphis State South Carolina Wake Forest Tulsa Buffalo William & Mary Villanova Florida State
10/11 10/18 10/25 11/01 11/08 11/07 11/07 11/17 10/24 10/03 10/10 10/17 10/24 10/31 11/07 11/14 11/21 <b>1971</b> ( Coach: C	hL aW nW1 hT nW4 nW1 VT 2: (5-6) hL nL14 hL aL aL hW hW aW hW aW hW aU aL nW1 (4-7) harlie (	16-17 21-7 48-7 10-10 52-0 34-110 <b>1977</b> <b>1977</b> <b>1977</b> <b>1977</b> <b>1977</b> <b>1977</b> <b>1977</b> <b>1977</b> <b>1977</b> <b>1977</b> <b>1977</b> <b>1977</b> <b>1977</b> <b>1977</b> <b>1977</b> <b>1977</b> <b>1977</b> <b>1977</b> <b>1977</b> <b>1977</b> <b>1977</b> <b>1977</b> <b>1977</b> <b>1977</b> <b>1977</b> <b>1977</b> <b>1977</b> <b>1977</b> <b>1977</b> <b>1977</b> <b>1977</b> <b>1977</b> <b>1977</b> <b>1977</b> <b>1977</b> <b>1977</b> <b>1977</b> <b>1977</b> <b>1977</b> <b>1977</b> <b>1977</b> <b>1977</b> <b>1977</b> <b>1977</b> <b>1977</b> <b>1977</b> <b>1977</b> <b>1977</b> <b>1977</b> <b>1977</b> <b>1977</b> <b>1977</b> <b>1977</b> <b>1977</b> <b>1977</b> <b>1977</b> <b>1977</b> <b>1977</b> <b>1977</b> <b>1977</b> <b>1977</b> <b>1977</b> <b>1977</b> <b>1977</b> <b>1977</b> <b>1977</b> <b>1977</b> <b>1977</b> <b>1977</b> <b>1977</b> <b>1977</b> <b>1977</b> <b>1977</b> <b>1977</b> <b>1977</b> <b>1977</b> <b>1977</b> <b>1977</b> <b>1977</b> <b>1977</b> <b>1977</b> <b>1977</b> <b>1977</b> <b>1977</b> <b>1977</b> <b>1977</b> <b>1977</b> <b>1977</b> <b>1977</b> <b>1977</b> <b>1977</b> <b>1977</b> <b>1977</b> <b>1977</b> <b>1977</b> <b>1977</b> <b>1977</b> <b>1977</b> <b>1977</b> <b>1977</b> <b>1977</b> <b>1977</b> <b>1977</b> <b>1977</b> <b>1977</b> <b>1977</b> <b>1977</b> <b>1977</b> <b>1977</b> <b>1977</b> <b>1977</b> <b>1977</b> <b>1977</b> <b>1977</b> <b>1977</b> <b>1977</b> <b>1977</b> <b>1977</b> <b>1977</b> <b>1977</b> <b>1977</b> <b>1977</b> <b>1977</b> <b>1977</b> <b>1977</b> <b>1977</b> <b>1977</b> <b>1977</b> <b>1977</b> <b>1977</b> <b>1977</b> <b>1977</b> <b>1977</b> <b>1977</b> <b>1977</b> <b>1977</b> <b>1977</b> <b>1977</b> <b>1977</b> <b>1977</b> <b>1977</b> <b>1977</b> <b>1977</b> <b>1977</b> <b>1977</b> <b>1977</b> <b>1977</b> <b>1977</b> <b>1977</b> <b>1977</b> <b>1977</b> <b>1977</b> <b>1977</b> <b>1977</b> <b>1977</b> <b>1977</b> <b>1977</b> <b>1977</b> <b>1977</b> <b>1977</b> <b>1977</b> <b>1977</b> <b>1977</b> <b>1977</b> <b>1977</b> <b>1977</b> <b>1977</b> <b>1977</b> <b>1977</b> <b>1977</b> <b>1977</b> <b>1977</b> <b>1977</b> <b>1977</b> <b>1977</b> <b>1977</b> <b>1977</b> <b>1977</b> <b>1977</b> <b>1977</b> <b>1977</b> <b>1977</b> <b>1977</b> <b>1977</b> <b>1977</b> <b>1977</b> <b>1977</b> <b>1977</b> <b>1977</b> <b>1977</b> <b>1977</b> <b>1977</b> <b>1977</b> <b>1977</b> <b>1977</b> <b>1977</b> <b>1977</b> <b>1977</b> <b>1977</b> <b>1977</b> <b>1977</b> <b>1977</b> <b>1977</b> <b>1977</b> <b>1977</b> <b>1977</b> <b>1977</b> <b>1977</b> <b>1977</b> <b>1977</b> <b>1977</b> <b>1977</b> <b>1977</b> <b>1977</b> <b>1977</b> <b>1977</b> <b>1977</b> <b>1977</b> <b>1977</b> <b>1977</b> <b>1977</b> <b>1977</b> <b>1977</b> <b>1977</b> <b>1977</b> <b>1977</b> <b>1977</b> <b>1977</b> <b>1977</b> <b>1977</b> <b>1977</b> <b>1977</b> <b>1977</b> <b>1977</b> <b>1977</b> <b>1977</b> <b>1977</b> <b>1977</b> <b>1977</b> <b>1977</b> <b>1977</b> <b>1977</b> <b>1977</b> <b>1977</b> <b>1977</b> <b>1977</b> <b>1977</b> <b>1977</b> <b>1977</b> <b>1977</b> <b>1977</b> <b>1977</b> <b>1977</b> <b>1977</b> <b>1977</b> <b>1977</b> <b>1977</b> <b>1977</b> <b>1977</b> <b>1977</b> <b>1977</b> <b>1977</b> <b>1977</b> <b>1977</b> <b>1977</b> <b>1977</b> <b>1977</b> <b>1977</b> <b>1977</b> <b>1977</b> <b>1977</b> <b>1977</b> <b>1977</b> <b>1977</b> <b>1977</b> <b>1977</b> <b>1977</b> <b>1977</b> <b>1977</b> <b>1977</b> <b>1977</b> <b>1977</b> <b>1977</b> <b>1977</b> <b>1977</b> <b>1977</b> <b>1977</b> <b>1</b>	South Carolina Buffalo William & Mary Florida State Duke VMI OS Virginia Alabama Memphis State South Carolina Wake Forest Tulsa Buffalo William & Mary Villanova Florida State VMI
10/11 10/18 10/25 11/01 11/08 11/05 11/07 11/07 11/07 10/24 10/03 10/10 10/17 10/24 10/03 10/10 10/17 10/24 11/07 11/14 11/21 <b>1971</b>   Coach: C 9/18	hL aW nW1 hT nW4 nW1 VT 2: (5-6) erry Cla hL nL14 hL aL aL aL hW hW aW hW aW hW aW hW aW hW aL nW1 (5-6) hL t t t t t t t t t t t t t t t t t t	16-17 21-7 48-7 10-10 48-12 52-0 34-110 <b>1997</b> 4 4 4 10 4 4 4 5 10 7-24 9-28 17-14 31-14 35-14 35-14 35-14 35-14 35-14 9-228 Coffey T9-20	South Carolina Buffalo William & Mary Florida State Duke VMI CS Virginia Alabama Memphis State South Carolina Wake Forest Tulsa Buffalo William & Mary Villanova Florida State VMI
10/11 10/18 10/25 11/01 11/08 11/08 11/07 11/27 <b>1970</b> (Coact: Jo 9/12 9/19 9/19 9/26 10/03 10/10 10/03 10/10 10/03 10/10 10/03 10/10 10/03 10/10 10/03 10/10 10/03 10/10 10/03 10/10 10/03 10/01 10/03 10/01 10/03 10/03 10/03 10/01 10/03 10/2 10/2 10/2 10/2 10/2 10/2 10/2 10/2	hL aW nW1 hT nW4 nW1 VT 25 (5-6) cla hL nW1 hW aL nW1 VT 15 (4-7) hArlie ( hArlie V aL	16-17 21-7 48-7 10-10 48-12 52-0 34-110 <b>1997</b> <b>18-51</b> 20-21 7-24 9-28 17-14 31-14 35-14 34-7 8-34 20-14 99-228 Coffey T 9-20 16-24	South Carolina Buffalo William & Mary Florida State Duke VMI OS Virginia Alabama Memphis State South Carolina Wake Forest Tulsa Buffalo William & Mary Villanova Florida State VMI
10/11 10/18 10/25 11/01 11/08 11/05 11/07 11/15 11/27 11/27 11/27 11/27 10/03 10/10 10/03 10/10 10/07 10/24 10/03 10/17 10/24 10/03 10/11 11/07 11/14 11/21	hL aW nW1 hT nW4 nW1 VT 2: (5-6) hc nW1 hL aL aL hW hW aW hW aW hW aW hW aW hW aL nW1 VT 1: (4-7) hL hL val hL	16-17 21-7 48-7 10-10 48-12 52-0 34-110 <b>1997</b> <b>1997</b> <b>18-51</b> 20-21 7-24 9-28 17-14 31-14 35-12 35-145	South Carolina Buffalo William & Mary Florida State Duke VMI OS Virginia Alabama Memphis State South Carolina Wake Forest Tulsa Buffalo William & Mary Villanova Florida State VMI
10/11 10/18 10/25 11/01 11/08 11/15 11/27 11/27 11/27 11/27 10/03 10/10 10/17 10/24 10/31 11/07 10/24 10/31 11/14 11/21 <b>19771</b> (Coach: Jc 9/18 9/25 10/02 10/09	hL aW nW1 hT nW4 nW1 vT 2: (5-6) erry Cla hL nL14 hL hW hW aL nW1 wW aL nW1 (4-7) hL V aL hL aL	16-17 21-7 48-7 10-10 48-12 52-0 34-110 <b>1997</b> <b>1997</b> <b>1997</b> <b>18</b> -51 20-21 18-51 20-21 18-51 20-21 31-14 31-14 31-14 31-14 31-14 31-14 31-14 32-0-14 31-14 32-0-14 32-	South Carolina Buffalo William & Mary Florida State Duke VMI OS Virginia Alabama Memphis State South Carolina Wake Forest Tulsa Buffalo William & Mary Villanova Florida State VMI
10/11 10/18 10/25 11/01 11/08 11/15 11/15 11/15 11/17 11/17 11/17 10/24 10/03 10/10 10/17 10/24 10/03 10/10 10/17 10/24 10/03 11/14 11/21	hL aW nW1 hT nW4 nW1 VT 2: (5-6) erry Cla hL nL14 hL hW hW aU hW aW hW aW hW aU hW aW hW aL hArrite ( (4-7) hL hL aL hM hK aL hK hK aL hK hK hK hK hK hK hK hK hK hK hK hK hK	16-17 21-7 48-7 10-10 48-12 52-0 34-110 <b>1977</b> <b>1977</b> <b>1977</b> <b>1</b> 8-51 20-21 18-51 20-21 18-51 20-21 18-51 20-21 31-14 311	South Carolina Buffalo William & Mary Florida State Duke VMI OS Virginia Alabama Memphis State South Carolina Wake Forest Tulsa Buffalo William & Mary Villanova Florida State VMI Wake Forest Okla. State Florida State Tulsa Florida State Tulsa Florida State Tulsa William & Mary
10/11 10/18 10/25 11/01 11/08 11/05 11/27 11/27 11/27 11/27 10/24 10/03 10/10 10/17 10/24 10/31 11/07 11/14 11/21 11/07 11/14 11/21 10/29 11/14 11/21	hL aW nW1 hT nW4 nW1 VT 2: (5-6) erry Cla hL nL14 hL aL hW hW aW hW aW hW aW hW aW hW aU t19 (4-7) harlie ( hL hW hW hW aL hL hL hM hW hW hW aL hL hM hM hM hM hM hM hM hM hM hM hM hM hM	16-17 21-7 48-7 10-10 48-12 52-0 34-110 <b>1977</b> <b>1977</b> <b>1977</b> <b>1</b> 8-51 20-21 7-24 9-28 9-28 9-28 9-28 9-28 7-14 31-14 35-14 31-14 35-14 31-14 35-14 31-14 35-14 31-14 35-14 3-17 39-46 41-30 37-29	South Carolina Buffalo William & Mary Florida State Duke VMI OS Virginia Alabama Memphis State South Carolina Wake Forest Tulsa Buffalo William & Mary Villanova Florida State VMI Wake Forest Okla. State Florida State Tiolsa William & Mary Ohio Univ.
10/11 10/18 10/25 11/01 11/08 11/07 11/07 11/17 11/27 11/27 11/27 11/27 10/24 10/03 10/10 10/17 10/24 10/03 10/10 10/17 10/24 10/09 10/09 10/09 10/16 10/23 10/09	hL aW nW1 hT nW4 nW1 VT 2: (5-6) erry Cla hL nL14 hL aL hW hW aU aL hW hW aW hW aU hArfie ( hArfie ( hW hW aL hW hW aL	16-17 21-7 48-7 10-10 48-12 52-0 34-110 <b>1997</b> 48-12 52-0 134-110 <b>1997</b> 48-12 52-0 18-51 7-24 9-28 17-14 31-14 35-14 35-14 35-14 35-14 35-14 35-14 99-228 Coffey T9-20 16-24 3-17 39-46 41-30 37-29 27-33	South Carolina Buffalo William & Mary Florida State Duke VMI CS Virginia Alabama Memphis State South Carolina Wake Forest Tulsa Buffalo William & Mary VMI Wake Forest Okla. State Florida State Tulsa William & Mary Okio Univ. Kentucky
10/11 10/18 10/25 11/01 11/08 11/07 11/07 11/17 11/27 11/27 11/27 11/27 10/24 10/03 10/10 10/17 10/24 10/03 10/10 10/17 10/24 10/09 10/09 10/09 10/16 10/23 10/09	hL aW nW1 hT nW4 nW1 VT 2: (5-6) erry Cla hL nL14 hL aL hW hW aW hW aW hW aW hW aW hW aU t19 (4-7) harlie ( hL hW hW hW aL hL hL hM hW hW hW aL hL hM hM hM hM hM hM hM hM hM hM hM hM hM	16-17 21-7 48-7 10-10 48-12 52-0 34-110 <b>1977</b> <b>1977</b> <b>1977</b> <b>1</b> 8-51 20-21 7-24 9-28 9-28 9-28 9-28 9-28 7-14 31-14 35-14 31-14 35-14 31-14 35-14 31-14 35-14 31-14 35-14 3-17 39-46 41-30 37-29	South Carolina Buffalo William & Mary Florida State Duke VMI OS Virginia Alabama Memphis State South Carolina Wake Forest Tulsa Buffalo William & Mary Villanova Florida State VMI Wake Forest Okla. State Florida State Tiolsa William & Mary Ohio Univ.

11/20			Southern Miss VMI
11/27		34-0 49-272	VMI
	VIZ	47-272	
1972	( <b>6-4</b>	-1)	
	Charlie		
9/16	aL	20-24	Virginia
9/23 9/30	aL hW	15-27 13-10	Florida State SMU
10/07		27-27	Houston
10/14		34-32	Okla. State
10/21	aW	53-21	Ohio Univ.
10/28		16-17	William & Mary
11/04		27-14	Southern Miss
11/11		45-20	South Carolina
11/18		13-52 44-9	Alabama Wake Forest
11/25		07-253	Wake Forest
	(2-9)		
Coach: 9/08	Charlie hL		William & Mary
9/08	nL aL	24-31 26-31	William & Mary Kentucky
9/22	aL	10-24	West Virginia
9/29	aL	6-37	SMU
10/06	hL	24-27	South Carolina
10/12		27-54	Houston
10/20		27-15	Virginia
10/27	aL	6-77	Alabama Mamakia Stata
11/03	aL hW	16-49 36-13	Memphis State Florida State
11/10		36-13 21-22	FIORIDA STATE VMI
		23-380	
	( <b>4-7</b> )		
Coach: 9/14	Jimmy hL	Sharpe 7-38	Kentucky
9/14	nL aL	7-38 25-28	SMU
9/28	hL	12-49	Houston
10/05		17-22	VMI
10/12	aW	31-17	South Carolina
10/19		27-28	Virginia
10/26	hW	41-7	Richmond
11/01	aL aW	7-14 34-15	Miami (Fla.) William & Mary
11/09	aw aW	56-21	Florida State
11/23	hL	21-22	West Virginia
		78-261	
	5 <b>(8-3</b> ) Jimmy		
9/13	aL	Snarpe 8-27	Kentucky
9/20	aL	11-17	Kent State
9/27	hW	21-9	Richmond
10/04	aW	23-16	Auburn
10/11	hW	13-10	Florida State
10/18	hW	24-17	Virginia
10/25	aL nW4	7-10	West Virginia
11/01	nW4 aW	24-7 34-28	William & Mary Houston
11/06	aw hW	33-0	VMI
11/22	hW	40-10	Wake Forest
	VT 2	38-151	
1074	16 F		
	6 (6-5) limmv	) Sharpe	
9/04	aW	23-6	Wake Forest
9/11	aL	0-19	Texas A&M
9/18	hW	16-7	Southern Miss
10/02	hL	15-27	William & Mary
10/09	nW2		VMI
10/16	aW	14-10	Virginia
10/23	hW	42-14	Kent State
10/30	hW hL	24-7 31-35	West Virginia Tulsa
11/06	nL aL	0-16	Richmond
11/20	aL	21-28	Florida State
		23-176	
		•	
	' <b>(3-7</b> -	- <b>1)</b> Sharpe	
9/17		VT 6-27	Texas A&M

9/24	aL	20.21	Mamphic State	
9/24 10/01	aL hL	20-21 13-31	Memphis State Clemson	
10/08	nW2		William & Mary	
10/15	hT	14-14	Virginia Richmond	
10/22	aL	14-17		
10/29	aL	0-32	Kentucky	
11/05	hL	21-23	Florida State	
11/12	aL	14-20	West Virginia	
11/19	hW	28-10	Wake Forest	
11/26	hW	27-7	VMI	
	VT 1	74-210		
1978				
Coach:			<b>T</b> 1	
9/09	hL	33-35	Tulsa	
9/16	aW	28-6	Wake Forest	
9/23	hL	7-18	Auburn	
9/30	hW	22-19	William & Mary	
10/07	aL	7-38	Clemson	
10/14	hW	16-3	West Virginia	
10/21	aL	7-17	Virginia	
10/28	aL	0-35	Alabama	
11/04	hL	0-28	Kentucky	
11/11	aL	14-24	Florida State	
11/18	hW	28-2	VMI	
	VT 1	62-225		
1979				
Coach:				
9/08	aW	15-14	Louisville	
9/15	hW	41-32	Appalachian St.	
9/22	hW	35-14	William & Mary	
9/29	hL	10-17	Florida State	
10/06	hL	14-19	Wake Forest	
10/13	hL	0-21	Clemson	
10/20	hW	34-0	Richmond	
10/27	aL	7-31	Alabama	
11/03	aL	23-34	West Virginia	
11/10	aL	18-20	Virginia	
11/17	hW	27-20	VMI	
	VT 2	24-222		
			-	
		198	Os	
		198	Os	
1980	(8-4)	198	Os	
Coach:	<b>(8-4)</b> Bill Doc	198		
	(8-4)	198	<b>OS</b> Wake Forest	
Coach:	<b>(8-4)</b> Bill Doo aW hW	198 oley 16-7 35-7	Wake Forest East Tenn. St.	
Coach: 9/06	<b>(8-4)</b> Bill Doc aW hW hW	<b>198</b>	Wake Forest East Tenn. St. William & Mary	
Coach: 9/06 9/13	<b>(8-4)</b> Bill Doo aW hW	198 oley 16-7 35-7	Wake Forest East Tenn. St.	
Coach: 9/06 9/13 9/20	<b>(8-4)</b> Bill Doc aW hW hW	198 oley 16-7 35-7 7-3	Wake Forest East Tenn. St. William & Mary	
Coach: 9/06 9/13 9/20 9/27	<b>(8-4)</b> Bill Doc aW hW hW hW	198 Iey 16-7 35-7 7-3 38-6	Wake Forest East Tenn. St. William & Mary James Madison Clemson Rhode Island	
Coach: 9/06 9/13 9/20 9/27 10/04	( <b>8-4</b> ) Bill Doc aW hW hW hW aL	198 ley 16-7 35-7 7-3 38-6 10-13	Wake Forest East Tenn. St. William & Mary James Madison Clemson	
Coach: 9/06 9/13 9/20 9/27 10/04 10/11	<b>(8-4)</b> Bill Doc aW hW hW hW aL hW	198 16-7 35-7 7-3 38-6 10-13 34-7	Wake Forest East Tenn. St. William & Mary James Madison Clemson Rhode Island	
Coach: 9/06 9/13 9/20 9/27 10/04 10/11 10/18	(8-4) Bill Doc aW hW hW hW aL hW hW	198 16-7 35-7 7-3 38-6 10-13 34-7 30-0	Wake Forest East Tenn. St. William & Mary James Madison Clemson Rhode Island Virginia Richmond West Virginia	
Coach: 9/06 9/13 9/20 9/27 10/04 10/11 10/18 10/25 11/01 11/08	( <b>8-4</b> ) Bill Doc aW hW hW aL hW aL hW aL hW aL	198 16-7 35-7 7-3 38-6 10-13 34-7 30-0 7-18 34-11 7-31	Wake Forest East Tenn. St. William & Mary James Madison Clemson Rhode Island Virginia Richmond West Virginia Florida State	
Coach: 9/06 9/13 9/20 9/27 10/04 10/11 10/18 10/25 11/01	( <b>8-4</b> ) Bill Doc aW hW hW hW aL hW aL hW	198 16-7 35-7 7-3 38-6 10-13 34-7 30-0 7-18 34-11 7-31	Wake Forest East Tenn. St. William & Mary James Madison Clemson Rhode Island Virginia Richmond West Virginia	
Coach: 9/06 9/13 9/20 9/27 10/04 10/11 10/18 10/25 11/01 11/08	(8-4) Bill Doc aW hW hW aL hW aL hW aL nW4	198 16-7 35-7 7-3 38-6 10-13 34-7 30-0 7-18 34-11 7-31	Wake Forest East Tenn. St. William & Mary James Madison Clemson Rhode Island Virginia Richmond West Virginia Florida State	
Coach: 9/06 9/13 9/20 9/27 10/04 10/11 10/18 10/25 11/01 11/08	(8-4) Bill Doc aW hW hW aL hW aL hW aL nW4 VT 2	198 16-7 35-7 7-3 38-6 10-13 34-7 30-0 7-18 34-11 7-31 21-6	Wake Forest East Tenn. St. William & Mary James Madison Clemson Rhode Island Virginia Richmond West Virginia Florida State	
Coach: 9/06 9/13 9/20 9/27 10/04 10/11 10/18 10/25 11/01 11/08 11/15 Peach E	(8-4) Bill Doc aW hW hW aL hW aL hW aL nW4 VT 2 Bowl	198 16-7 35-7 7-3 38-6 10-13 34-7 30-0 7-18 34-11 7-31 21-6	Wake Forest East Tenn. St. William & Mary James Madison Clemson Rhode Island Virginia Richmond West Virginia Florida State VMI	
Coach: 9/06 9/13 9/20 9/27 10/04 10/11 10/18 10/25 11/01 11/08 11/15 Peach E	(8-4) Bill Doc aW hW hW aL hW aL hW aL nW4 VT 2 Bowl	198 16-7 35-7 7-3 38-6 10-13 34-7 30-0 7-18 34-11 7-31 21-6 39-109	Wake Forest East Tenn. St. William & Mary James Madison Clemson Rhode Island Virginia Richmond West Virginia Florida State VMI	
Coach: 9/06 9/13 9/20 9/27 10/04 10/11 10/18 10/25 11/01 11/08 11/15 Peach E	(8-4) Bill Doc aW hW hW aL hW aL nW4 VT 2 Sowl 1981 a	198 16-7 35-7 7-3 38-6 10-13 34-7 30-0 7-18 34-11 7-31 21-6 39-109 t Atlanta,	Wake Forest East Tenn. St. William & Mary James Madison Clemson Rhode Island Virginia Richmond West Virginia Florida State VMI Ga.)	
Coach: 9/06 9/13 9/20 9/27 10/04 10/11 10/18 10/25 11/01 11/08 11/15 Peach E	(8-4) Bill Doc aW hW hW aL hW aL hW aL nW4 VT 2 Bowl 1981 a nL	198 16-7 35-7 7-3 38-6 10-13 34-7 30-0 7-18 34-7 30-0 7-18 34-7 30-0 7-18 34-7 30-0 7-18 34-7 30-0 7-18 34-7 34-7 10-13 34-7 10-12	Wake Forest East Tenn. St. William & Mary James Madison Clemson Rhode Island Virginia Richmond West Virginia Florida State VMI Ga.)	
Coach: 9/06 9/13 9/20 9/27 10/04 10/11 10/18 10/25 11/01 11/08 11/15 Peach E (Jan. 2,	(8-4) Bill Doc aW hW hW aL hW aL hW aL nW4 VT 2 Sowl 1981 a nL (7-4)	198 16-7 7-3 38-6 10-13 34-7 30-0 7-18 34-11 7-31 21-6 39-109 t Atlanta, 10-20	Wake Forest East Tenn. St. William & Mary James Madison Clemson Rhode Island Virginia Richmond West Virginia Florida State VMI Ga.)	
Coach: 9/06 9/13 9/20 9/27 10/04 10/11 10/18 10/25 11/01 11/08 11/15 Peach E (Jan. 2, <b>1981</b>	(8-4) Bill Doc aW hW hW aL hW aL hW aL nW4 VT 2 Sowl 1981 a nL (7-4)	198 16-7 7-3 38-6 10-13 34-7 30-0 7-18 34-11 7-31 21-6 39-109 t Atlanta, 10-20	Wake Forest East Tenn. St. William & Mary James Madison Clemson Rhode Island Virginia Richmond West Virginia Florida State VMI Ga.)	
Coach: 9/06 9/13 9/20 9/27 10/04 10/11 10/18 10/25 11/01 11/08 11/15 Peach E (Jan. 2, <b>1981</b> Coach:	(8-4) Bill Doc aW hW hW aL hW aL hW aL hW aL t hW aL t Sowi 1981 a nL (7-4) Bill Doc	198 16-7 35-7 7-3 38-6 10-13 34-7 30-0 7-18 34-11 7-31 21-6 39-109 t Atlanta, 10-20 where the second secon	Wake Forest East Tenn. St. William & Mary James Madison Clemson Rhode Island Virginia Richmond West Virginia Florida State VMI Ga.) Miami (Fla.)	
Coach: 9/06 9/13 9/20 9/27 10/04 10/11 10/18 10/25 11/01 11/08 11/15 Peach E (Jan. 2, <b>1981</b> Coach: 9/12	(8-4) Bill Doc aW hW hW aL hW aL hW aL hW aL hW aL thW aL aL thW aL thW aL thW aL thW aL thW thW thW thW thW thT2 Sowt thT2 thT2 thT2 thT2 thT2 thT2 thT2 thT	198 16-7 35-7 7-3 38-6 10-13 34-7 30-0 7-18 34-11 7-31 21-6 39-109 t Atlanta, 10-20 Jey 28-12	Wake Forest East Tenn. St. William & Mary James Madison Clemson Rhode Island Virginia Richmond West Virginia Florida State VMI Ga.) Miami (Fla.) Richmond	
Coach: 9/06 9/13 9/20 9/27 10/04 10/11 10/18 10/25 11/01 11/08 11/15 Peach E (Jan. 2, 9/12 9/19	(8-4) Bill Doc aW hW hW aL hW aL hW aL nW4 VT 2 Bowl 1981 a nL (7-4) Bill Doc hW	198 Jey 16-7 35-7 7-3 38-6 10-13 34-17 34-11 7-31 21-6 39-109 t Atlanta, 10-20 ley 28-12 47-3	Wake Forest East Tenn. St. William & Mary James Madison Clemson Rhode Island Virginia Richmond West Virginia Florida State VMI Ga.) Miami (Fla.) Richmond William & Mary	
Coach: 9/06 9/13 9/20 10/04 10/11 10/18 10/25 11/01 11/08 11/15 Peach E (Jan. 2, 9/12 9/12 9/19 9/26	(8-4) Bill Doc aW hW hW aL hW aL hW aL nW4 VT 2 Sowl 1981 a nL (7-4) Bill Doc hW	198 16-7 35-7 7-3 38-6 10-13 34-7 30-0 7-18 34-7 30-0 7-18 34-7 30-0 7-18 34-7 30-0 7-18 34-7 30-0 10-12 47-7 30-10 10-12 47-3 30-0 10-12 47-3 10-12	Wake Forest East Tenn. St. William & Mary James Madison Clemson Rhode Island Virginia Richmond West Virginia Florida State VMI Ga.) Miami (Fla.) Richmond William & Mary Wake Forest	
Coach: 9/06 9/13 9/20 10/04 10/11 10/18 10/25 11/01 11/08 11/15 Peach I (Jan. 2, 9/12 9/19 9/19 9/26 10/03	(8-4) Bill Doc AW hW hW aL hW aL hW aL hW aL NW4 VT 2 Sowl 1981 a nL (7-4) Bill Doc hW hW	198 16-7 35-7 7-3 38-6 10-13 34-7 7-3 34-7 7-78 34-11 7-31 21-6 39-109 t Atlanta, 10-20 	Wake Forest East Tenn. St. William & Mary James Madison Clemson Rhode Island Virginia Richmond West Virginia Florida State VMI Ga.) Miami (Fla.) Richmond William & Mary Wake Forest Memphis State	
Coach: 9/06 9/13 9/20 10/04 10/11 10/18 10/25 11/01 11/08 11/01 11/08 11/15 Peach f (Jan. 2, 9/19 9/26 10/03 10/03 10/01	(8-4) Bill Doc aW hW hW aL hW aL hW aL nW4 VT2 Sowl 1981a nl (7-4) Bill Doc hW hW hW hW	198 16-7 35-7 7-3 38-6 10-13 34-7 7-78 34-11 7-78 34-11 7-78 34-11 7-78 34-11 7-18 21-6 39-109 t Atlanta, 10-20 	Wake Forest East Tenn. St. William & Mary James Madison Clemson Rhode Island Virginia Richmond West Virginia Florida State VMI Ga.) Miami (Fla.) Richmond William & Mary Wake Forest Memphis State Duke	
Coach: 9/06 9/13 9/20 10/04 10/11 10/18 10/25 11/01 11/08 11/15 Peach I (Jan. 2, 9/12 9/12 9/12 9/26 10/03 10/10 10/10	(8-4) Bill Doc aW hW hW aL hW aL hW aL nW4 VT 2 Sowl 1981 a nL (7-4) Bill Doc hW hW hW hW aL aL	198 ley 16-7 35-7 7-3 38-6 10-13 34-7 34-7 34-7 34-7 34-7 10-20 ley 28-12 47-3 30-14 17-13 7-14 6-27	Wake Forest East Tenn. St. William & Mary James Madison Clemson Rhode Island Virginia Richmond West Virginia Florida State VMI Ga.) Miami (Fla.) Richmond William & Mary Wake Forest Memphis State Duke West Virginia	
Coach: 9/06 9/13 9/20 10/04 10/11 10/18 10/25 11/01 11/08 11/15 Peach B (Jan. 2, 9/19 9/26 10/03 10/10 10/17 10/24	(8-4) Bill Doc aW hW hW hW aL hW aL hW 4 1981 a 1981 a nL (7-4) Bill Doc hW hW hW hW hW hW	198 16-7 35-7 7-3 38-6 10-13 34-7 30-0 7-18 34-11 21-6 39-109 10-20 10-10 10-20 10-10	Wake Forest East Tenn. St. William & Mary James Madison Clemson Rhode Island Virginia Richmond West Virginia Florida State VMI Ga.) Miami (Fla.) Richmond William & Mary Wake Forest Memphis State Duke West Virginia Appalachian St.	
Coach: 9/06 9/13 9/20 10/04 10/11 10/18 10/25 11/01 11/08 11/15 Peach E (Jan. 2, 9/12 9/12 9/12 9/19 9/26 10/03 10/10 10/17	(8-4) Bill Doc aW hW hW aL hW aL hW aL nW4 VT 2 Sowi 1981 a nL (7-4) Bill Doc hW hW hW hW hW aL aL hW aW	198 16-7 35-7 7-3 38-6 10-13 34-7 7-18 34-11 7-31 21-6 39-109 t Atlanta, 10-20 Vey 28-12 47-3 30-14 17-13 7-14 17-13 7-14 17-13 7-14 17-13 7-14 17-13 7-14 17-13 7-14 17-13 7-14 17-13 7-14 17-13 7-14 17-13 7-14 17-13 7-14 17-13 7-14 17-14 17-14 17-14 17-15 1	Wake Forest East Tenn. St. William & Mary James Madison Clemson Rhode Island Virginia Richmond West Virginia Florida State VMI Ga.) Miami (Fla.) Richmond William & Mary Wake Forest Memphis State Duke West Virginia Appalachian St. Kentucky	
Coach: 9/06 9/13 9/20 10/04 10/11 10/18 10/25 11/01 11/08 11/15 Peach E (Jan. 2, 9/12 9/12 9/12 9/12 9/12 10/03 10/10 10/17 10/24 10/13 11/14	(8-4) Bill Doc aW hW hW aL hW hW aL nW4 VT 22 Sowl 1981 a nL (7-4) Bill Doc hW hW hW hW aL aL hW aL	198 16-7 35-7 7-3 38-6 10-13 34-7 7-18 34-11 7-31 21-6 39-109 t Atlanta, 10-20 109 109 109 109 109 109 109 10	Wake Forest East Tenn. St. William & Mary James Madison Clemson Rhode Island Virginia Richmond West Virginia Florida State VMI Ga.) Miami (Fla.) Richmond William & Mary Wake Forest Memphis State Duke West Virginia Appalachian St. Kentucky Miami (Fla.)	
Coach: 9/06 9/13 9/20 10/04 10/11 10/18 11/01 11/01 11/01 11/08 11/15 Peach F (Jan. 2, 9/19 9/26 10/03 10/10 10/17 10/24 10/13 10/11 11/14	(8-4) Bill Doc aW hW hW aL hW aL nW4 VT22 Sowl 1981a nL (7-4) Bill Doc hW hW hW hW hW aL aL hW aW aL aL	198 16-7 35-7 7-3 38-6 10-13 34-7 7-3 34-7 30-0 7-78 34-11 7-31 21-6 39-109 t Atlanta, 10-20 10-2	Wake Forest East Tenn. St. William & Mary James Madison Clemson Rhode Island Virginia Richmond West Virginia Florida State VMI Ga.) Miami (Fla.) Richmond William & Mary Wake Forest Memphis State Duke West Virginia Appalachian St. Kentucky Miami (Fla.) VMI	
Coach: 9/06 9/13 9/20 10/04 10/11 10/18 11/01 11/01 11/01 11/08 11/15 Peach F (Jan. 2, 9/19 9/26 10/03 10/10 10/17 10/24 10/13 10/11 11/14	(8-4) Bill Doc aW hW hW aL hW aL nW4 VT22 Sowl 1981a nL (7-4) Bill Doc hW hW hW hW hW aL aL hW aW aL aL	198 16-7 35-7 7-3 38-6 10-13 34-7 7-3 34-7 7-78 34-11 7-31 21-6 39-109 t Atlanta, 10-20 0 10-20 0 10-20 0 10-20 0 10-20 0 10-20 10	Wake Forest East Tenn. St. William & Mary James Madison Clemson Rhode Island Virginia Richmond West Virginia Florida State VMI Ga.) Miami (Fla.) Richmond William & Mary Wake Forest Memphis State Duke West Virginia Appalachian St. Kentucky Miami (Fla.) VMI	
Coach: 9/06 9/13 9/20 10/04 10/11 10/18 11/01 11/01 11/01 11/08 11/15 Peach F (Jan. 2, 9/19 9/26 10/03 10/10 10/17 10/24 10/13 10/11 11/14	(8-4) Bill Doc aW hW hW hW aL hW aL 1981 a 1981 a nL (7-4) Bill Doc hW hW hW hW hW aL aL hW aW aL aL hW aW aL aL	198 16-7 35-7 7-3 38-6 10-13 34-7 30-0 7-18 34-7 30-10 7-31 21-6 39-109 14 Atlanta, 10-20 14-21 0-6 6-27 34-12 29-3 14-21 0-6 6-27 32-128	Wake Forest East Tenn. St. William & Mary James Madison Clemson Rhode Island Virginia Richmond West Virginia Florida State VMI Ga.) Miami (Fla.) Richmond William & Mary Wake Forest Memphis State Duke West Virginia Appalachian St. Kentucky Miami (Fla.) VMI	
Coach: 9/06 9/13 9/20 10/14 10/11 10/18 10/25 11/01 11/08 11/15 Peach E (Jan. 2, 9/12 9/12 9/12 9/12 9/19 9/26 10/03 10/10 10/17 10/24 10/13 11/14 11/28 <b>19822</b> Coach:	(8-4) Bill Doc aW hW hW aL hW hW aL nW4 VT 2 Sowl 1981 a nL (7-4) Bill Doc hW hW hW aL aL hW hW aV t 2 (7-4) Bill Doc	198 16-7 35-7 7-3 38-6 10-13 34-7 7-18 34-11 7-31 21-6 39-109 t Atlanta, 10-20 10-12 28-12 47-3 30-14 17-13 7-14 4-27 30-14 17-13 7-14 4-27 30-14 17-13 14-21 0-6 20-3 32-128 14-21 0-6 20-3 32-128 14-21 15-27 14-21 15-27 14-21 15-27 14-27 15	Wake Forest East Tenn. St. William & Mary James Madison Clemson Rhode Island Virginia Richmond West Virginia Florida State VMI Ga.) Miami (Fla.) Richmond William & Mary Wake Forest Memphis State Duke West Virginia Appalachian St. Kentucky Miami (Fla.) VMI	

9/04 aW

9/18

9/25 hW

hL

20-9 Richmond

8-14 Miami (Fla.)

47-3 William & Marv

## YEAR-BY-YEAR SCORES & RESULTS

10/02	hL	10-13	Wake Forest
10/09	aW	22-21	Duke
10/16	hL	6-16	West Virginia
10/23	hW	34-0	Appalachian St.
10/30	hW	29-3	Kentucky
11/13	aL	0-45	Vanderbilt
11/20	nW4	14-3	VMI
11/25	hW	21-14	Virginia
	VT 2	11-141	
1983	(9-2)		
Coach:			
9/10	hL	, 6-13	Wake Forest
9/17	aW	17-10	Memphis State
9/24	hW	28-0	VMI
10/01	hW	31-0	Louisville
10/08	hW	27-14	Duke
10/15	aL	0-13	West Virginia
10/22	hW	38-0	Richmond
10/29	hW	59-21	William & Mary
11/05	aW	26-10	Tulane
11/12	hW	21-10	Vanderbilt
11/19	aW	48-0	Virginia
	VT	301-91	
1984	(8-4)		
Coach:	Bill Doc	ley	
9/08	aW	21-20	Wake Forest
9/15	hL	7-14	West Virginia
9/22	hW	21-13	Richmond
9/29	hL	23-26	Virginia
10/06	nW4	54-7	VMI
10/13	hW	27-0	Duke
10/20	hW	38-14	William & Mary
10/27	aW	9-7	Temple

10/20	hW	38-14	William & M
10/27	aW	9-7	Temple
11/03	hW	13-6	Tulane
11/10	aL	10-17	Clemson
11/17	aW	23-3	Vanderbilt
	VT 2	246-127	
Indepe	ndence	Bowl	

#### (Dec. 15, 1984 at Shreveport, La.) 7-23 Air Force nL

1985	(6-5	)	
Coach:	Bill Do	oley	
8/31	aL	14-31	Cincinnati
9/07	hL	14-24	Richmond
9/14	hL	17-20	Clemson
9/28	hW	24-14	Syracuse
10/05	aL	9-24	West Virginia
10/12	hW	40-10	William & Mary
10/19	aW	28-10	Virginia
10/26	aL	18-35	Florida
11/02	hW	31-10	Memphis State
11/09	hW	41-17	Louisville
11/16	aW	38-24	Vanderbilt
	VT 2	274-219	

#### 1986 (10-1-1)\* Coach: Bill Dooley

Coach: Bill Dooley						
9/06	hL	20-24	Cincinnati			
9/13	aW	20-14	Clemson			
9/20	aW	26-17	Syracuse			
9/27	hW	37-10	East Tenn. St.			
10/04	hW	13-7	West Virginia			
10/11	hT	27-27	South Carolina			
10/18	Fn4	13-29	Temple			
10/25	hW	42-10	Virginia			
11/01	hW	17-15	Kentucky			
11/08	aW	17-10	Richmond			
11/15	hW	29-21	Vanderbilt			
	VT 2	261-184				
New Pe	ach Bo	wl				
(Dec. 3	1, 1986	6 at Atlan	ta, Ga.)			
	nW	25-24	N.C. State			
*Templ	e forfe	ited gam	e because			
of an in	eligibl	e player.				

Y	Ŀ٨	Άŀ	$\zeta \subseteq$	)COF
	1987			
	Coach:			<i>a</i>
	9/12	hL	10-22 13-14	Clemson
	9/19 9/26	aL hL	13-14 21-35	Virginia Syracuse
	9/20 10/03	h₩	31-11	Navy
	10/05	aL	10-40	South Carolina
	10/17	hL	23-32	East Carolina
	10/24	aL	38-57	Tulane
	10/31	aL	7-14	Kentucky
	11/07	aL	16-28	West Virginia
	11/14	aL	13-27	Miami (Fla.)
	11/21	hW VT 2	21-20 203-300	Cincinnati
	1988	(3-8	)	
	Coach:			
	9/03	aL	7-40	Clemson
	9/10	hW	27-16	East Carolina
	9/17	aL	13-35	Southern Miss
	9/24	aL	0-35	Syracuse
	10/01 10/08	hL hL	10-22 24-26	West Virginia South Carolina
	10/08	aW	24-20 41-14	Cincinnati
	10/29	hL	10-16	Virginia
	11/05	aL	3-13	Louisville
	11/12	aL	14-41	Florida State
	11/19	hW	27-6	James Madison
		VT 1	76-264	
	1989		<b>-1)</b> Beamer	
	9/02	hW	29-3	Akron
	9/09	aT	17-17	South Carolina
	9/16	hL	7-27	Clemson
	9/23	hW	23-0	Temple
	10/07	aW	12-10	West Virginia
	10/14	hL	7-41	Florida State
	10/21	aL	10-14	East Carolina
	10/28	hW hW	30-13	Tulane Vanderhilt
	11/04 11/11	aL	18-0 25-32	Vanderbilt Virginia
	11/18	aW	25-23	N.C. State
			203-180	merstate
			100	
			199	<b>U</b> 5
	1990			
	Coacn: 9/01	Frank E aL	seamer 13-20	Maryland
	9/01	a∟ hW	21-7	Bowling Green
	9/15	aW	24-23	East Carolina
	9/22	hL	24-35	South Carolina
	9/29	aL	28-39	Florida State
	10/06	hW	26-21	West Virginia
	10/20	aL	28-31	Temple
	10/27	hW	20-16	Southern Miss
	11/03	hW	20-16	N.C. State
	11/10	аL	3-6	Georgia Tech

11/24 hW 38-13 Virginia

VT 245-227

0-7

20-14

56-9

17-24

0-38

VT 275-229

James Madison

South Carolina

West Virginia

Florida State

Cincinnati

Louisville

East Carolina

Akron

Virginia

N.C. State

Oklahoma

1991 (5-6)

9/07

9/21 aL 21-28

9/28 aL 17-27

10/05 aW

10/19 hW

11/16 hL

11/23 aL

10/26 hW 41-13

11/09 hW 42-24

Coach: Frank Beamer

aL

8/31 hW 41-12

10/12 nL20 20-33

1992	(2-8	-1)	
Coach:			
9/05	hW	49-20	James Madison
9/12	aL	27-30	East Carolina
9/19	aW	26-7	Temple
9/26	hL	7-16	West Virginia
10/10	aL	17-21	Louisville
10/17	hT	13-13	N.C. State
10/24	hL	23-43	Miami (Fla.)
10/31 11/07	aL aL	49-50 9-28	Rutgers Syracuse
11/07	ar hL	9-20 12-13	Southern Miss
11/21	hL	38-41	Virginia
		270-282	
1993	(9-3	<b>`</b>	
Coach:			
9/04	hW	33-16	Bowling Green
9/11	aW	63-21	Pittsburgh
9/18	aL	2-21	Miami (Fla.)
9/25	hW	55-28	Maryland
10/02	aL	13-14	West Virginia
10/16	hW	55-7	Temple
10/23	hW	49-42	Rutgers
10/30	hW	31-12	East Carolina
11/06 11/13	aL hW	34-48 45-24	Boston College Syracuse
11/15	aW	45-24 20-17	Virginia
11/20		100-250	mynna
Indepe			
			eport, La.)
	nW	45-20	Indiana
		_	
1994			
		Beamer	
9/03	hW	34-7	Arkansas State
9/10	aW aW	24-14	Southern Miss Boston College
9/17 9/22	aw hW	12-7 34-6	West Virginia
9/22	aL	20-28	Syracuse
10/01	h₩	41-13	Temple
10/00	aW	27-20	East Carolina
10/22	hW	45-7	Pittsburgh
10/29	aL	3-24	Miami (Fla.)
11/12	hW	41-34	Rutgers
11/19	hL	23-42	Virginia
		804-202	
Gator B		1 at Caine	cuille [la )
(Dec. 3)	0, 1994 nl	+ at Gaine 23-45	sville, Fla.) Tennessee
		25 15	iennessee
1995			
	Frank I hL	Beamer 14-20	Porton Collect
9/07 9/16	nL hL	14-20 0-16	Boston College Cincinnati
9/10	hW	13-7	Miami (Fla.)
9/30	aW	26-16	Pittsburgh
10/07	aW	14-0	Navy
10/14	hW	77-27	Akron
10/21	aW	45-17	Rutgers
10/28	aW	27-0	West Virginia
11/04	hW	31-7	Syracuse
11/11		8 38-16	Temple
11/18	aW	36-29	Virginia
(		821-155	
Sugar E		at Now (	Orleans, La.)
(Dec. 3	nW	28-10	Texas
1996			
		Beamer	
9/07	aW	21-18	Akron
9/14	aW	45-7	Boston College
9/21	hW	30-14	Rutgers
9/28	aL	21-52	Syracuse
10/12	hW	38-0	Temple
10/26 11/02	hW hW	34-17 47-16	Pittsburgh SW Louisiana
11/02	11 VV	+/-10	JAA FORIZIGIIG

11/09 hW 35-14 East Carolina 11/16 aW 21-7 Miami (Fla.) 11/23 hW 31-14 West Virginia 11/29 hW 26-9 Virginia VT 349-168 Orange Bowl (Dec. 31, 1996 at Miami, Fla.) nL 21-41 Nebraska 1997 (7-5) Coach: Frank Beamer 8/30 aW 59-19 Rutgers hW 9/13 31-3 Syracuse 9/20 aW 23-13 Temple 9/27 hW 50-0 Arkansas State 10/04 hL 17-24 Miami (Ohio) 10/11 hW 17-7 Boston College 10/25 17-30 West Virginia aL 11/01 hW 37-0 UAB 11/08 hW 27-25 Miami (Fla.) 11/22 aL 23-30 Pittsburgh 11/29 aL 20-34 Virginia VT 321-185 Gator Bowl (Jan. 1, 1998 at Jacksonville, Fla.) 3-42 North Carolina nL 1998 (9-3) Coach: Frank Beamer 9/05 hW East Carolina 38-3 9/12 aW 37-0 Clemson aW Miami (Fla.) (OT) 9/19 27-20 9/26 hW 27-7 Pittsburgh 10/08 aW 17-0 **Boston College** 10/17 hL 24-28 Temple 10/24 aW 41-0 UAB 10/31 hW 27-13 West Virginia 11/14 aL 26-28 Syracuse 11/21 hW 47-7 Rutaers 11/28 hL 32-36 Virginia VT 343-142 Music City Bowl (Dec. 29, 1998 at Nashville, Tenn.) nW 38-7 Alabama 1999 (11-1) Coach: Frank Beamer 9/04 hW 47-0 James Madison 9/11 hW 31-10 UAB 9/23 hW 31-11 Clemson 10/02 aW 31-7 Virginia 10/09 aW 58-20 Rutgers 10/16 hW 62-0 Syracuse 10/30 aW 30-17 Pittsburgh 11/06 aW 22-20 West Virginia 11/13 hW 43-10 Miami (Fla.) 11/20 aW 62-7 Temple 11/26 hW 38-14 Boston College VT 455-116 Sugar Bowl (Jan. 4, 2000 at New Orleans, La.) nL 29-46 Florida State 2000s 2000 (11-1) Coach: Frank Beamer 9/02 hW 52-23 Akron 9/25 9/07 aW 45-28 East Carolina 10/02 9/16 hW 49-0 10/09 aW Rutgers 9/30 aW 48-34 Boston College 10/16 hW 10/07 hW 35-13 10/28 Temple 10/12 hW 48-20 West Virginia 11/06 aW 10/21 aW 11/18 hW 22-14 Syracuse 10/28 hW 37-34 Pittsburgh 11/27 hW 11/04 aL 21-41 12/04 aW Miami

11/11 aW

44-21 UCF

11/25 hW 42-21 Virginia VT 443-249 Gator Bowl (January 1, 2001 at Jacksonville, Fla.) nW 41-20 Clemson 2001 (8-4) Coach: Frank Beamer 9/01 hW 52-10 Connecticut 9/08 hW 31-0 Western Michigan 9/22 aW 50-0 Rutgers 9/29 hW 46-14 UCF 10/06 West Virginia aW 35-0 10/13 hW 34-20 Boston College 10/27 hL 14-22 Syracuse 11/03 aL 7-38 Pittsburah 11/10 aW 35-0 Temple 11/17 aW 31-17 Virginia hL 12/01 24-26 Miami VT 359-147 Gator Bowl (Jan. 1, 2002 at Jacksonville, Fla.) nL 17-30 Florida State 2002 (10-4) Coach: Frank Beamer 8/25 hW Arkansas State 63-7 9/01 hW 26-8 LSU Marshall 9/12 hW 47-21 9/21 aW 13-3 Texas A&M Western Michigan 9/28 aW 30-0 10/10 aW Boston College 28-23 10/19 hW 35-14 Rutgers 10/26 hW 20-10 Temple 11/02 hL 21-28 Pittsburgh 11/09 aL 42-50 Syracuse (30T) 11/20 hL 18-21 West Virginia 11/30 hW 21-9 Virginia Miami 12/07 aL 45-56 San Francisco Bowl (Dec. 31, 2002 at San Francisco, Calif.) nW 20-13 Air Force VT 429-263 2003 (8-5) Coach: Frank Beamer 8/31 hW 49-28 UCF 9/06 hW 43-0 lames Madison 9/18 hW 35-19 Texas A&M 9/27 hW 47-13 Connecticut 10/04 aW 48-22 Rutgers 10/11 hW 51-7 Svracuse 10/22 aL 7-28 West Virginia 11/01 hW 31-7 Miami 11/08 aL 28-31 Pittsburah 11/15 aW 24-23 Temple (OT) 11/22 hL 27-34 Boston College 11/29 aL 21-35 Virginia Insight Bowl (Dec. 26, 2003 at Phoenix, Ariz.) nL 49-52 California VT 460-299 2004 (10-3) Coach: Frank Beamer 8/28 nL24 13-24 Southern Cal 9/11 hW Western Michigan 63-0 9/18 hW 41-17 Duke hL N.C. State

16-17

17-10

62-0

27-24

55-6

24-10

16-10 Miami

West Virginia

Wake Forest

Florida A&M

Georgia Tech

Maryland

Virginia

North Carolina

hW 19-13

aW 34-20

Sugar Bowl

140

#### 2012 VIRGINIA TECH FOOTBALL

(Jan. 3, 2005 at New Orleans, La.) 9/29						
	nL	13-16	Auburn	10/0		
	VT 4	00-167		10/1		
				10/2		
2005	(11-	2)		11/0		
Coach:	Frank E	Beamer		11/1		
9/04	aW	20-16	N.C. State	11/1		
9/10	aW	45-0	Duke	11/2		
9/17	hW	45-0	Ohio	12/0		
9/24	hW	51-7	Georgia Tech	Orar		
10/01	aW	34-17	West Virginia	(Jan		
10/08	hW	41-14	Marshall			
10/20	aW	28-9	Maryland			
10/27	hW	30-10	Boston College			
11/05	hL	7-27	Miami	20		
11/19	aW	52-14	Virginia	Coad		
11/26	hW	30-3	North Carolina	8/30		
12/03	nL25	22-27		9/06		
Gator B				9/13		
(Jan. 2,	2006 a	at Jacksor	nville, Fla.)	9/20		
		35-24	Louisville	9/27		
	VT 4	40-168		10/0		
				10/1		
2006	•			11/0		
	Frank E					
9/02	hW	38-0	Northeastern	11/1		
9/02 9/09	hW aW	38-0 35-10	North Carolina	11/1 11/2		
9/02 9/09 9/16	hW aW hW	38-0 35-10 36-0	North Carolina Duke	11/1 11/2 11/2		
9/02 9/09 9/16 9/23	hW aW hW hW	38-0 35-10 36-0 29-13	North Carolina Duke Cincinnati	11/1 11/2 11/2 12/0		
9/02 9/09 9/16 9/23 9/30	hW aW hW hW hL	38-0 35-10 36-0 29-13 27-38	North Carolina Duke Cincinnati Georgia Tech	11/1 11/2 11/2 12/0 0rar		
9/02 9/09 9/16 9/23 9/30 10/12	hW aW hW hW hL aL	38-0 35-10 36-0 29-13 27-38 3-22	North Carolina Duke Cincinnati Georgia Tech Boston College	11/1 11/2 11/2 12/0		
9/02 9/09 9/16 9/23 9/30 10/12 10/21	hW aW hW hU aL aL	38-0 35-10 36-0 29-13 27-38 3-22 36-6	North Carolina Duke Cincinnati Georgia Tech Boston College Southern Miss	11/1 11/2 11/2 12/0 0rar		
9/02 9/09 9/16 9/23 9/30 10/12 10/21 10/26	hW aW hW hL aL hW hW	38-0 35-10 36-0 29-13 27-38 3-22 36-6 24-7	North Carolina Duke Cincinnati Georgia Tech Boston College Southern Miss Clemson	11/1 11/2 11/2 12/0 0rar		
9/02 9/09 9/16 9/23 9/30 10/12 10/21 10/26 11/04	hW aW hW hL aL hW hW aW	38-0 35-10 36-0 29-13 27-38 3-22 36-6 24-7 17-10	North Carolina Duke Cincinnati Georgia Tech Boston College Southern Miss Clemson Miami	11/1 11/2 11/2 12/( Orar (Jan		
9/02 9/09 9/16 9/23 9/30 10/12 10/21 10/26 11/04 11/11	hW aW hW hL aL hW hW aW	38-0 35-10 36-0 29-13 27-38 3-22 36-6 24-7 17-10 23-0	North Carolina Duke Cincinnati Georgia Tech Boston College Southern Miss Clemson Miami Kent State	11/1 11/2 11/2 12/0 Orar (Jan		
9/02 9/09 9/16 9/23 9/30 10/12 10/21 10/26 11/04 11/11 11/18	hW aW hW hL aL hW hW aW hW aW	38-0 35-10 36-0 29-13 27-38 3-22 36-6 24-7 17-10 23-0 27-6	North Carolina Duke Cincinnati Georgia Tech Boston College Southern Miss Clemson Miami Kent State Wake Forest	11/1 11/2 11/2 12/0 Orar (Jan <b>200</b> Coad		
9/02 9/09 9/16 9/23 9/30 10/12 10/21 10/26 11/04 11/11 11/18 11/25	hW aW hW hL aL hW hW aW hW aW	38-0 35-10 36-0 29-13 27-38 3-22 36-6 24-7 17-10 23-0 27-6 17-0	North Carolina Duke Cincinnati Georgia Tech Boston College Southern Miss Clemson Miami Kent State Wake Forest	11/1 11/2 11/2 12/0 Orar (Jan <b>200</b> Coac 9/05		
9/02 9/09 9/16 9/23 9/30 10/12 10/21 10/26 11/04 11/11 11/18 11/25 Chick-fit	hW aW hW hL aL hW aW hW aW hW aW	38-0 35-10 36-0 29-13 27-38 3-22 36-6 24-7 17-10 23-0 27-6 17-0 wl	North Carolina Duke Cincinnati Georgia Tech Boston College Southern Miss Clemson Miami Kent State Wake Forest Virginia	11/1 11/2 11/2 12/0 Orar (Jan <b>200</b> Coac 9/05 9/12		
9/02 9/09 9/16 9/23 9/30 10/12 10/21 10/26 11/04 11/11 11/18 11/25 Chick-fit	hW aW hW hL aL hW hW aW hW aW hW aW hW	38-0 35-10 29-13 27-38 3-22 36-6 24-7 17-10 23-0 27-6 17-0 wl i at Atlant	North Carolina Duke Cincinnati Georgia Tech Boston College Southern Miss Clemson Miami Kent State Wake Forest Virginia ta, Ga.)	11/1 11/2 11/2 12/0 Orar (Jan <b>200</b> Coac 9/05 9/12 9/12		
9/02 9/09 9/16 9/23 9/30 10/12 10/21 10/26 11/04 11/11 11/18 11/25 Chick-fit	hW aW hW hL aL hW hW aW hW aW hW aW hW aU aW aW	38-0 35-10 29-13 27-38 3-22 36-6 24-7 17-10 23-0 27-6 17-0 wl 5 at Atlant 24-31	North Carolina Duke Cincinnati Georgia Tech Boston College Southern Miss Clemson Miami Kent State Wake Forest Virginia	11/1 11/2 11/2 12/0 Orar (Jan <b>200</b> Coac 9/05 9/12		
9/02 9/09 9/16 9/23 9/30 10/12 10/21 10/26 11/04 11/11 11/18 11/25 Chick-fit	hW aW hW hL aL hW hW aW hW aW hW aW hW aU aW aW	38-0 35-10 29-13 27-38 3-22 36-6 24-7 17-10 23-0 27-6 17-0 wl i at Atlant	North Carolina Duke Cincinnati Georgia Tech Boston College Southern Miss Clemson Miami Kent State Wake Forest Virginia ta, Ga.)	11/1 11/2 11/2 12/0 Orar (Jan 200 Coad 9/05 9/12 9/15 9/26		
9/02 9/09 9/16 9/23 9/30 10/12 10/21 10/26 11/04 11/11 11/18 11/25 Chick-fi (Dec. 30	hW aW hW hU aL hW aW hW aW hW aW hW aW hW aW hW aW aW aW hW 3 3 3 3 3 3 3 3 3 3 3 3 3 3 3 3 3 3	38-0 35-10 36-0 29-13 27-38 3-22 36-6 24-7 17-10 23-0 27-6 17-0 wl 5 at Atlant 24-31 36-143	North Carolina Duke Cincinnati Georgia Tech Boston College Southern Miss Clemson Miami Kent State Wake Forest Virginia ta, Ga.)	11/1 11/2 12/0 Orar (Jan 200 Coad 9/05 9/12 9/15 9/26 10/0		
9/02 9/09 9/16 9/23 9/30 10/12 10/21 10/26 11/04 11/11 11/18 11/25 Chick-fi (Dec. 3) <b>2007</b>	hW aW hW hW aL hW aW hW aW hW aW hW aW hW aW hW aW hW aW hW aW aW aW hW aW aW aW aW aW aW aW aW aW aW aW aW aW	38-0 35-10 36-0 29-13 27-38 3-22 36-6 24-7 17-10 23-0 27-6 17-0 wl 5 at Atlant 24-31 36-143 3)	North Carolina Duke Cincinnati Georgia Tech Boston College Southern Miss Clemson Miami Kent State Wake Forest Virginia ta, Ga.)	11/1 11/2 11/2 12/0 Orar (Jan Coad 9/05 9/12 9/15 9/12 9/15 9/26 10/0 10/1		
9/02 9/09 9/16 9/23 9/30 10/12 10/21 10/26 11/04 11/11 11/18 11/25 Chick-ff (Dec. 3) <b>2007</b> Coach:	hW aW hW hW aL hW hW aW hW aW hW hW aW hW th AB or o, 2006 nL VT 3 (11- Frank E	38-0 35-10 36-0 29-13 27-38 3-22 36-6 24-7 17-10 23-0 27-6 17-0 wl 36 at Atlant 24-31 36-143 39 Beamer	North Carolina Duke Cincinnati Georgia Tech Boston College Southern Miss Clemson Miami Kent State Wake Forest Virginia ta, Ga.) Georgia	11/1 11/2 11/2 12/0 Orar (Jan 200 Coad 9/02 9/12 9/12 9/12 9/12 10/0 10/1		
9/02 9/09 9/16 9/23 9/30 10/12 10/21 10/26 11/04 11/11 11/18 11/25 Chick-fi (Dec. 3) <b>2007</b>	hW aW hW hW aL hW aW hW aW hW aW hW aW hW aW hW aW hW aW hW aW aW aW hW aW aW aW aW aW aW aW aW aW aW aW aW aW	38-0 35-10 36-0 29-13 27-38 3-22 36-6 24-7 17-10 23-0 27-6 17-0 wl 5 at Atlant 24-31 36-143 3)	North Carolina Duke Cincinnati Georgia Tech Boston College Southern Miss Clemson Miami Kent State Wake Forest Virginia ta, Ga.)	11/1 11/2 11/2 12/( Orar (Jan 200 Coad 9/05 9/12 9/12 9/12 9/12 9/12 10/( 10/1 10/1 10/2		

9/15 hW

9/22 hW 44-3

28-7 Ohio

William & Mary

9/29	hW	17-10	North Carolina	1
10/06	aW	41-23	Clemson	
10/13	aW	43-14	Duke	
10/25	hL	10-14	Boston College	
11/01	aW	27-3	Georgia Tech	
11/10		40-21	Florida State	
11/17	hW	44-14	Miami	
11/24	aW	33-21	Virginia	
12/01	nW25	30-16	Boston College	
Orange	Bowl			
(Jan. 3,		t Miami,	,	
	nL		Kansas	
	VT 4	02-225		
2008	(10-4	1)		
Coach:	Frank B	eamer		
8/30	nL9	22-27	East Carolina	
9/06	hW	24-7	Furman	
9/13	hW	20-17	Georgia Tech	
9/20	aW	20-17	North Carolina	
9/27			Nebraska	
10/04	hW	27-13	Western Kentucky	
10/18	aL	23-28	Western Kentucky Boston College	
10/25	aL	20-30	Florida State	
11/06	hW	23-13	Maryland	
11/13	aL	14-16	Miami	
11/22	hW	14-3	Duke	
11/29				
12/06	nW26	30-12	Boston College	
Orange				
(Jan. 1,		t Miami,	,	
	nW		Cincinnati	
	VI 3	09-234		
2009	(10-3	3)		
Coach:	Frank B	eamer		
9/05	nL26	24-34	Alabama	
9/12	hW	52-10	Marshall	
9/19	hW	16-15	Nebraska	
9/26	hW	31-7	Miami	
10/03	aW	34-26	Duke	
10/10	hW	48-14	Boston College	
10/17	aL	23-28	Georgia Tech North Carolina	
10/29	hL	17-20	North Carolina	
11/05	aW	16-3	East Carolina	
11/14	aW	36-9	Maryland	

Chick-fil-A Bowl (Dec. 31, 2009 at Atlanta, Ga.) nW 37-14 Tennessee VT 414-203

### 2010s

# 2010 (11-3) Coach: Frank Beamer 9/06 nL24 30-33 Boise State 9/11 hL 16-21 James Madison 9/18 hW 49-27 East Carolina

2/10	11 V V	47-27	Last Carolina			
9/25	aW	19-0	Boston College			
10/02	aW	41-30	NC State			
10/09	hW	45-21	Central Michigan			
10/16	hW	52-21	Wake Forest			
10/23	hW	44-7	Duke			
11/04	hW	28-21	Georgia Tech			
11/13	aW	26-10	North Carolina			
11/20	aW	31-17	Miami			
11/27	hW	37-7	Virginia			
12/04	nW9	44-33	Florida State			
Orange Bowl						
(Jan. 3, 2011 at Miami Gardens, Fla.)						
	nL	12-40	Stanford			
	VT 4	74-288				

#### 2011 (11-3) Coach: Frank Beamer 9/03 hW 66-13 Appalachian St. 9/10 aW 17-10 East Carolina 9/17 Arkansas State hW 26-7 9/24 aW 30-10 Marshall 10/01 hL Clemson 3-23 10/08 hW 38-35 Miami 10/15 aW 38-17 Wake Forest 10/22 hW 30-14 Boston College 10/29 aW 14-10 Duke 37-26 11/10 aW Georgia Tech 11/17 hW 24-21 North Carolina 11/26 aW 38-0 Virginia 12/03 nL9 10-38 Clemson Sugar Bowl (Jan. 3, 2012 at New Orleans, La.) nL 20-23 Michigan (OT) VT 391-247



11/21 hW 38-10 NC State

11/28 aW 42-13 Virginia

The 2011 season was Frank Beamer's 25th as head coach of the Hokies.

### **NEUTRAL SITES**

1.	Roanoke	14. Birmingham, Ala.
2.	Richmond	15. Greensboro, N.C.
3.	Lynchburg	16. Charleston, W. Va
4.	Norfolk	17. Louisville, Ky.
5.	Winston-Salem, N.C.	18. Washington, D.C.
6.	Bluefield, W. Va.	19. Raleigh, N.C.
7.	Bedford	20. Orlando, Fla.
8.	Staunton	21. Portsmouth
9.	Charlotte, N.C.	22. Alexandria
10.	. Danville	23. Baltimore, Md.
11.	. Knoxville, Tenn.	24. Landover, Md.
12.	. Columbia, S.C.	25. Jacksonville, Fla.
13.	. Huntington, W. Va.	26. Atlanta, Ga.

### **COACHING RECORDS**

#### (Listed in order of number of victories) W Name Years L Т Pct. Years Frank Beamer 209 1987-25 98 .680 2 Bill Dooley 9 †64 37 1 .632 1978-86 Jerry Claiborne 2 1961-70 10 61 39 .608 Frank Moseley 54 42 .560 1951-60 10 4 H.B. Redd 9 43 37 8 .534 1932-40 Branch Bocock 1909-10 6 34 14 2 .680 1912-15 Ben Cubbage 5 30 12 6 .688 1921-25 1926-29 Andy Gustafson 4 22 13 1 .625 Jimmy Sharpe .489 4 21 22 1 1974-77 **Charles Bernier** 3 18 6 1 .740 1917-19 C.P. Miles 2 14 3 2 .737 1905-06 James Kitts 3 13 13 .500 1941 3 1946-47 Charlie Coffey 12 20 .379 1971-73 3 1 A.C. Jones 2 9 4 .679 1895-96 1 H.M. McEver § 2 9 8 1 .528 1942, '45 O.E. Neale 2 3 1930-31 8 7 .528 C.R. Williams .778 7 2 0 1907 1 Jack Ingersell 1 7 2 0 .778 1916 A.B. Morrison, Jr. 1 6 1 0 .857 1901 L.W. Reiss 6 2 .778 1911 1 1 C.A. Lueder 1 5 1 0 .833 1903 Charles Firth 5 2 0 .714 1897 1 John C. O'Conner 5 3 0 .625 1904 1 R.M. Brown 1 5 4 0 .556 1908 J.A. Massie 1 4 1 0 .800 1894 James Morrison .800 1899 4 0 1 1 Stanley Sutton 1 4 6 0 .400 1920 J.L. Ingles 1898 1 3 2 0 .600 R.R. Brown .583 1902 3 2 1 1 Dr. Davis 1 3 3 1 .500 1900 E.A. Smyth 2 3 0 .250 1892-93 1 Robert McNeish 3 25 .086 1948-50 1 3 Includes a forfeit by Temple during the 1986 season. t

 Shared head coaching duties with S.D. Tilson in 1942 when team finished 7-2-1.

# THE HOKIES vs. ALL OPPONENTS

## ALL-TIME RECORD: 690\*-434-46 (1,170 GAMES, 118 SEASONS)

	Times	Series	Last M	eetina				I	Times	Series	Last M	leeting			
	Met	Began	Year	Score	w	L	т		Met	Began	Year	Score	w	L	т
Air Force	2	1984	2002	20-13	1	1	0	Maryville College	1	1896	1896	52-0	1	0	0
Akron	5	1989	2000	52-23	5	0	0	Medical College of Va.	1	1912	1912	0-10	0	1	0
Alabama	12	1932	2009	24-34	1	11	0	Memphis State	6	1970	1985	31-10	3	3	0
Alabama-Birmingham	3	1997	1999	31-10	3	0	0	Miami, Fla.	29	1953	2011	38-35	12	17	0
Alleghany Institute	1	1896	1896	20-0	1	0	0	Miami, Ohio	1	1997	1997	17-24	0	1	0
Appalachian State	4	1979	2011	66-13	4	0	0	Michigan	1	2012	2012	20-23	0	1	0
Arkansas State	4	1994	2011	26-7	4	0	0	Mississippi	2	1913	1969	17-34	1	1	0
Army	6	1905	1962	12-20	1	5	0	Morris-Harvey	3	1911	1921	54-7	3	0	0
Auburn	5	1924	2004	13-16	1	3	1								
Bellevue	1	1898	1898	29-0	1	0	0	Nashville	1	1904	1904	32-0	1	0	0
Belmont Athletic Club	1 1	1898	1898	29-0 30-0	1	0	0	Navy	10	1903	1995	14-0	3	7	0
Boise State	1	2010	2010	30-33	0	1	0	Nebraska	3	1996	2009	16-15	2	1	0
Boston College	20	1993	2010 2011	30-33 30-14	14	6	0	North Carolina	33	1895	2010	26-10	17	10	6
Bowling Green	2	1990	1993	33-16	2	ŏ	õ	North Carolina (club team)		1918	1918	18-7	1	0	0
Bucknell	1	1906	1906	0-10	0	1	0	North Carolina State	48	1900	2010	41-30	26	18	4
Buffalo	2	1969	1970	31-14	2	0	0	Northeastern	1	2006	2006	38-0	1	0	0
	_						-	Ohio	,	1071	2007	20.7	,	0	0
California	1	2003	2003	49-52	0	1	0	Ohio Oklahoma	4 1	1971 1991	2007 1991	28-7 17-27	4 0	0 1	0 0
Camp Humphreys	1	1918	1918	33-6	1	0	0	Oklahoma State	2	1991	1991	34-32	1	1	0
Catawba	3	1940	1942	28-14	3	0	0		-	1571	1372	54 52	-	-	Ŭ
Catholic University	1	1922	1922	73-0	1	0	0	Pennsylvania	2	1929	1955	33-0	1	1	0
Central Florida	3	2000	2003	49-28	3	0	0	Pittsburgh	11	1993	2003	28-31	7	4	0
Central Michigan	1	2010	2010	45-21	1	0	0	Princeton	3	1908	1912	0-31	0	3	0
Centre	5	1920	1940	10-6	2	3	0	Quantico Marines	2	1949	1950	21-61	0	2	0
Chattanooga	1	1927	1927	13-14	0	1	0								
Cincinnati	9	1946	2009	20-7	5	4	0	Randolph-Macon	4	1893	1939	26-0	3	1	0
Citadel	2 32	1952	1953	22-0	2 12	0 19	0 1	Rhode Island	1	1980	1980	34-7	1	0	0
<b>Clemson</b> Colgate	2	<b>1900</b> 1927	<b>2011</b> 1928	<b>10-38</b> 14-35	12	19	0	Richmond Roanoke College	51 28	1897 1894	1986 1937	17-10 27-7	37 26	10 0	4 2
Connecticut	2	2001	2003	47-13	2	0	0	Roanoke YMCA	20	1894	1957	16-2	20	0	0
Cornell	1	1915	1915	47-13 0-45	0	1	0	Rutgers	14	1920	2003	48-22	11	3	0
Cumberland	1	1905	1905	12-0	1	0	0							-	-
cambertana	-	1905	1905	12 0	-	Ŭ	Ŭ	Saint Albans	9	1893	1903	29-0	8	1	0
Dartmouth	1	1926	1926	0-21	0	1	0	SMU	3	1972	1974	25-28	1	2	0
Davidson	14	1903	1960	7-9	10	3	1	South Carolina	20	1905	1991	21-28	7	11	2
Duke	19	1937	2011	14-10	12	7	0	Southern California	1	2004	2004	13-24	0	1	0
East Carolina	17	1956	2011	17-10	12	5	0	Southern Mississippi	9	1958	2006	36-6	5	4	0
East Tennessee State	2	1950	1986	37-10	2	0	0	Southwestern Louisiana Stanford		1996	1996	47-16	1	0	0
Emory & Henry	6	1893	1938	33-0	5	1	0	Syracuse	1 17	2011 1964	2011 2003	12-40 51-7	0 8	1 9	0 0
Linory & Henry	U	1095	1950	77-0	J	1	0	Sylacuse	17	1904	2005	51-7	0	9	0
Florida	2	1934	1985	18-35	0	2	0	Tampa	2	1964	1967	13-3	2	0	0
Florida A&M	1	2004	2004	62-0	1	0	0	Temple	17	1934	2003	24-23	(OT) 14	3	0
Florida State	35	1955	2010	44-33	12	22	1	Tennessee	8	1896	2009	37-14	ົ 3	5	0
Furman	5	1939	2008	24-7	5	0	0	Texas	1	1995	1995	28-10	1	0	0
Gallaudet	1	1905	1905	56-0	1	0	0	Texas A&M	4	1976	2003	35-19	2	2	0
George Washington	19	1905	1905	49-0	11	8	0	Third Corps Area	1	1923	1923	17-21	0	1	0
Georgetown	8	1907	1900	3-0	4	4	0	Tulane	9	1956	1989	30-13	5	4	0
Georgia	3	1931	2006	24-31	1	2	0	Tulsa	4	1970	1978	33-35	1	3	0
Georgia Tech	9	1990	2011	37-26	6	3	0	Vanderbilt	9	1930	1989	18-0	6	3	0
Guilford	1	1898	1898	17-0	1	0	0	Villanova	5	1950	1970	34-7	5	0	0
Hampden-Sydney	24	1896	1937	31-0	24	0	0	Virginia	93	1895	2011	38-0	51		5
Houston	5	1971	1975	34-28	1	3	1	VMI	79	1894	1984	54-7	49	25	5
	-				_	-	-	VPI Stars	1	1913	1913	20-12	1	0	0
Indiana	1	1993	1993	45-20	1	0	0								
	_				-		_	Wake Forest	36	1916	2011	38-17	24	11	1
James Madison	7	1980	2010	16-21	6	1	0	Washington & Lee	48	1895	1953	32-12	23	20	5
Kansas	1	2008	2008	21-24	0	1	0	Waynesburg West Texas State	1 2	1954 1958	1954 1959	20-6 26-21	1 2	0 0	0 0
Kansas State	2	1967	1968	19-34	1	1	0	West Virginia Wesleyan	1	1958	1959	0-13	2	1	0
Kent State	3	1975	2006	23-0	2	1	0	West Virginia	51	1914	2005	34-17	22	28	1
Kentucky	19	1926	1987	7-14	6	11	2	Western Kentucky	1	2008	2008	27-13	1	0	0
King College	6	1897	1931	33-0	6	0	0	Western Maryland	2	1910	1912	44-0	2	0	0
LSU	2	2002	2007	7-48	1	1	0	Western Michigan	3	2001	2004	63-0	3	0	0
Louisville	7	1979	2007	35-24	5	2	0	William & Mary	62	1904	2007	44-3	40	18	4
Lynchburg College	, 1	1925	1925	10-0	1	Ō	ŏ	Vala	~	1011	1010	0.40	~	~	~
								Yale	2	1911	1916	0-19	0	2	0
Marshall	11	1913	2011	30-10	9	2	0	*includes a forfeit by Ter	nnlo dur	ina tho 100	6 spason tha	t is not roc	oanizod h	the I	VCAA
Maryland Maryland Poltimero	30	1919	2009	36-9	15	15	0		iipic uul	y uie 190	o scuson unu		Jynizeu Dy		
Maryland-Baltimore	4	1897	1911	12-0	2	2	0	2012 opponents in <b>bold</b>							
								1							

# TECH vs. TEAMS IN THE AP POLL

	VT					1
Date	Rank	Opponent	Rank	W/L	Score	Date
10/26/46	-	N.C. State	12 .	hW	14-6	10/14/
10/18/47	-	Army	7 .	hL	19-21	11/11/3
10/23/48	-	Duke	16 .	nL	0-7	
10/30/48	-	Army	5 .	aL	7-49	9/29/9
10/4/52	-	Virginia	16 .	nL	0-42	11/10/
10/11/52	-	Alabama	18 .	aL	0-33	11/24/
11/07/53	-	West Virginia	7.	nL	7-12	
9/29/56	-	N.C. State	20 .	nW	35-6	9/28/9
11/3/56	15	Clemson	13 .	aL	6-21	10/12/
11/16/57	-	N.C. State	19 .	nL	0-12	11/16/
11/28/57	-	VMI	17 .	nL	6-14	11/23/
10/1/60	-	Clemson	7 .	aL	7-13	
10/24/64	-	Florida State	10 .	hW	20-11	10/17/
12/10/66	-	Miami	9.	nL	7-14	10/24/
9/21/68	-	Alabama		nL	7-14	11/7/9
10/18/68	-	Miami				
11/2/68	-	Florida State				9/18/9
9/20/69	-	Alabama				10/2/9
11/13/71	-	Houston				11/20/
9/23/72	-	Florida State				12/31/
10/14/72	-	Oklahoma Sta				
11/18/72	-	Alabama				10/29/
10/12/73	-	Houston				11/19/
10/27/73	-	Alabama				//
9/11/76	-	Texas A&M				9/23/9
9/17/77	-	Texas A&M				11/4/9
10/29/77	-	Kentucky				11/18/
11/5/77	_	Florida State				12/31/
10/28/78	-	Alabama				12/31/
9/29/79	-	Florida State				11/16/
10/27/79	-	Alabama				11/23/
11/8/80	-	Florida State				11/29/
1/2/81		Miami				12/31/
11/14/81	2	Miami				12/31/
9/18/82	2	Miami				10/25/9
10/16/82	-	West Virginia				10/23/
10/15/83	2	West Virginia West Virginia				1/1/98
10/26/85	2	Florida				10/31/9
12/31/86	-	N.C. State				11/28/9
12/31/00	-	N.C. State	10 .		20-24	11/20/
9/12/87	-	Clemson	10	ы	10.22	10/2/9
11/14/87	2	Miami				10/2/9
11/14/0/	-	Midili		aL	15-27	11/13/9
0 /2 /00		Clemson	,	al	7 /0	
9/3/88	-					11/26/9
10/1/88	-	West Virginia				1///00
10/8/88		South Carolin				1/4/00
11/12/88	-	Florida State	5.	aL	14-41	11/4/0
0/10/00		Classic	-	6.1	7 07	1/1/0-
9/16/89	-	Clemson				1/1/01
10/7/89	-	West Virginia	9.	aw	12-10	12/1/0

	VT	
Date	Rank	Opponent Rank W/L Score
10/14/89	-	Florida State 19 hL
11/11/89	-	Virginia18aL 25-32
, ,		5
9/29/90	-	Florida State 2 aL 28-39
11/10/90	-	Georgia Tech 7aL 3-6
11/24/90	-	Virginia17hW 38-13
9/28/91	-	Oklahoma 6 aL 17-27
10/12/91	-	Florida State 1nL 20-33
11/16/91	-	East Carolina14hL 17-24
11/23/91	-	Virginia20aL0-38
10/17/92	-	N.C. State21hT 13-13
10/24/92	-	Miami 1hL 23-43
11/7/92	-	Syracuse10aL9-28
9/18/93	-	Miami2-21
10/2/93	-	West Virginia25aL 13-14
11/20/93	25	Virginia23 aW 20-17
12/31/93	22	Indiana21 nW 45-20
, ,		
10/29/94	13	Miami3-24
11/19/94	14	Virginia16hL 23-45
9/23/95	-	Miami17hW13-7
11/4/95	-	Syracuse20 hW31-7
11/18/95	20	Virginia13 aW 36-29
12/31/95	13	Texas
11/16/96	21	Miami18 aW21-7
11/23/96	17	West Virginia23 hW 31-14
11/29/96	17	Virginia20 hW26-9
12/31/96	10	Nebraska 6nL 21-41
10/25/97	19	West Virginia21aL 17-30
1/1/98	-	North Carolina7nL3-42
10/31/98	20	West Virginia21 hW 27-13
11/28/98	20	Virginia16hL 32-36
10/2/99	8	Virginia24 aW31-7
10/16/99	4	Syracuse16hW62-0
11/13/99	2	Miami43-10
11/26/99	2	Boston College22hW 38-14
1/4/00	2	Florida State 1nL 29-46
11/4/00	2	Miami
, ,		
1/1/01	6	Clemson16 nW 41-20
12/1/01	14	Miami 1hL 24-26

Date	VT Rank	Opponent Rank W/L Score
1/1/02	15	Florida State24nL 17-30
9/1/02	16	LSU14hW26-8
9/12/02	11	Marshall16 hW 47-21
9/21/02	7	Texas A&M19 aW13-3
12/7/02	18	Miami 1 aL 45-56
11/1/03	10	Miami31-7
11/8/03	5	Pittsburgh25aL 28-31
8/28/04	-	Southern Cal 1 nL 13-24
10/2/04	-	West Virginia 6 hW 19-13
11/27/04	11	Virginia16 hW 24-10
12/4/04	10	Miami 9 aW 16-10
1/3/05	9	Auburn 313-16
9/24/05	4	Georgia Tech15 hW51-7
10/27/05	3	Boston College 13 hW 30-10
11/5/05	3	Miami
1/2/06	12	Louisville15 nW 35-24
9/30/06	11	Georgia Tech 24 hL 27-38
10/26/06	-	Clemson10 hW24-7
11/18/06	19	Wake Forest14 aW27-6
9/8/07	9	LSU7-48
10/6/07	15	Clemson
10/25/07	8 8	Boston College 2 hL 10-14
11/24/07 12/1/07	8 6	Virginia16 aW 33-21 Boston College11 nW 30-16
		-
1/3/08	5	Kansas
10/25/08	-	Florida State24 aL 20-30
11/6/08 12/6/08	-	Maryland23 hW 23-13 Boston College 18 nW 30-12
12/0/08	-	5
1/1/09	21	Cincinnati12 nW20-7
9/5/09	7	Alabama 5 nL 24-34
9/19/09	13	Nebraska19 hW 16-15
9/26/09	11	Miami
10/17/09	4	Georgia Tech19aL 23-28
9/6/10	10	Boise State
10/2/10	-	NC State23 aW41-30
11/20/10	14	Miami24 aW 31-17 Florida State20 nW 44-33
12/4/10	12	riunud State20 NW 44-33
1/3/11	12	Stanford
10/1/11	11	Clemson
11/10/11	10	Georgia Tech20 aW 37-36
11/26/11	6	Virginia24 aW38-0
12/3/11	5	Clemson21 10-38
1/3/12	17	Michigan13nL .20-23 OT

### MISCELLANEOUS RANKINGS INFORMATION

VIRGINIA TECH'S FIRST RANKING IN THE AP POLL Oct. 4, 1954 – #19

LONGEST CONSECUTIVE-POLL STREAK 84 – Jan. 5, 1999 (final postseason) through Nov. 23, 2003

HIGHEST PRESEASON RANKING #7 – 2005 season

HIGHEST REGULAR SEASON RANKING #2 – During the 1999 and 2000 seasons

HIGHEST FINAL RANKING #2 – after the 1999 season

FIRST GAME AGAINST A RANKED OPPONENT Oct. 26, 1946 vs. #12 N.C. State - W, 14-6 at Blacksburg

FIRST GAME BETWEEN TWO RANKED TEAMS Nov. 3, 1956 – #15 Virginia Tech vs. #13 Clemson – L, 21-6 at Clemson, S.C. HIGHEST RANKED OPPONENT DEFEATED #2 Miami on Nov. 1, 2003 – W, 31-7 at Blacksburg

VIRGINIA TECH HAS FACED #1 SEVEN TIMES Oct. 27, 1979 vs. Alabama – L, 31-7 at Tuscaloosa, Ala.

Oct. 12, 1991 vs. Florida State – L, 33-20 at Orlando, Fla.

**Oct. 24, 1992 vs. Miami** – L, 43-23 at Blacksburg

Jan. 4, 2000 vs. Florida State - L, 46-29 at New Orleans, La.

Dec. 1, 2001 vs. Miami - L, 26-24 at Blacksburg

Dec. 7, 2002 vs. Miami – L, 56-45 at Miami, Fla.


Aug. 28, 2004 vs. Southern Cal - L, 24-13 at Landover, Md.

# BEAMERBALL

- During the Frank Beamer era at Tech, putting points on the scoreboard has always been a team effort – the offense, the defense and the special teams. It's called BeamerBall, and what sets it apart are the contributions of the defense and special teams.
- During Beamer's time at Tech, a player at every position on the defensive unit has produced at least one touchdown, and 35 different players have scored touchdowns while playing on Tech's special teams. Altogether, the defense and special teams have combined for 130 TDs since Beamer arrived in 1987, including 113 in Tech's past 232 games.
- Under Beamer, Tech's defense has scored 82 TDs, with 54 coming on pass interceptions, 26 on fumble returns and two on fumble recoveries. The special teams have added 48 TDs, including 17 on blocked punts, 18 on punt returns, eight on kickoff returns, four on blocked field goals and one on a fumble recovery.
- Fittingly, the trend started in Beamer's first game as Tech's head coach when true freshman Jon Jeffries returned a kickoff 92 yards for a touchdown against Clemson. It was the Hokies' first TD under Beamer, and it was the first of many scored by the special teams.
- Under Beamer, 81 different players on defense and special teams have scored TDs. Twenty-three of those players – Don Stokes, Jock Jones, Roger Brown, Lawrence Lewis, Antonio Banks, Jim Baron, Keion Carpenter, Pierson Prioleau, Anthony Midget, Cory Bird, Kevin McCadam, Willie Pile, Jimmy Williams, Roland Minor, Vince Hall, D.J. Parker, Brandon Flowers, Chris Ellis, Vincent Fuller, Eric Green, Rashad Carmichael, David Wilson, Jayron Hosley – scored twice.
- Eddie Royal, Xavier Adibi, Jason Lallis, Ike Charlton and Ricky Hall each had three scores; André Davis had four; Victor Harris had five, and DeAngelo Hall had seven.
- Since the start of the 1993 season, Tech is 75-13 in games it scores at least one TD on defense or special teams. Tech is 79-23 under Beamer when scoring a non-offensive touchdown.

### **BEAMERBALL II**

- Tech's tradition for blocking kicks is another part of BeamerBall. It was carried to new heights in 1998 with 10 blocks during the regular season and two more in the Hokies' Music City Bowl game against Alabama.
- Tech now has 128 blocks in Frank Beamer's 309 games as the head coach. The Hokies have blocked 63 punts (17 returned or recovered for TDs), 38 field goals and 27 extra points.
- The most prolific kick blockers under Beamer have been defensive lineman Bernard Basham (7 kicks) and safety Keion Carpenter (6 kicks). Basham blocked three field goals and four PATs, while Carpenter blocked six punts.
- Tech blocked more kicks in the 1990s than any other Division I-A team. The Hokies blocked 63 kicks during the decade – 31 punts, 18 PATs and 14 FGs. Tech had 46 blocks in the last decade.
- During the Beamer era, Tech has blocked two kicks in a game 22 times, winning 16 of those games. Tech blocked two kicks against four different teams in 1998.



# TOUCHDOWNS BY DEFENSE & SPECIAL TEAMS UNDER FRANK BEAMER

- 1987: Jon Jeffries, 92-yd. kickoff return vs. Clemson; Don Stokes, recovered blocked punt in end zone vs. Syracuse; Randy Cockrell (ilb), 90-yd. interception return vs. Navy.
- 1988: Don Stokes, recovered blocked punt in end zone vs. Southern Miss; Jock Jones, recovered blocked punt in end zone vs. West Virginia; Roger Brown (cb), 55-yd. interception return vs. South Carolina; Leslie Bailey (ilb), 19-yd. interception return vs. South Carolina.
- 1989: Marcus Mickel, 90-yd. kickoff return vs. Clemson; Jock Jones (olb), 55-yd. interception return vs. Tulane; Roger Brown (cb), 55-yd. interception return vs. North Carolina State.
- 1990: The '90 season marked the first and only season to date during Beamer's tenure that Tech failed to score at least one TD on either defense or special teams.
- 1991: P.J. Preston (olb), recovered fumble in end zone vs. Oklahoma; Ken Landrum, 18-yd. blocked punt return vs. Cincinnati; Kirk Alexander (fs), 95-yd. interception return vs. Cincinnati.
- 1992: Tyronne Drakeford (cb), 40-yd. interception return vs. East Carolina; Tony Kennedy, 91-yd. kickoff return vs. Louisville; Ken Brown (olb), 18-yd. interception return vs. Rutgers.
- 1993: William Ferrell, 7-yd. blocked punt return vs. Rutgers; DeWayne Knight (olb), 23-yd. fumble return vs. Syracuse; Jeff Holland (dt), 8-yd. fumble return vs. Virginia; Lawrence Lewis (de), 20-yd. fumble return vs. Indiana; Antonio Banks, 80-yd. blocked field goal return vs. Indiana.
- 1994: Torrian Gray (rov), 66-yd. interception return vs. Boston College; Stacy Henley, 25-yd. blocked punt return vs. Temple; Lawrence Lewis (de), 60-yd. fumble return vs. East Carolina; Antonio Freeman, 80yd. punt return vs. Pittsburgh.
- 1995: Jermaine Holmes, recovered blocked punt in end zone vs. Akron; Hank Coleman (de), 51-yd. fumble return vs. Rutgers; Myron Newsome (ilb), 71-yd. interception return vs. Rutgers; Larry Green (cb), 37-yd. interception return vs. West Virginia; Jim Baron (dt), 46-yd. fumble return vs. Temple; J.C. Price (dt), 19-yd. interception return vs. Temple; Antonio Banks (cb), 65-yd. interception return vs. Virginia; Bryan Still, 60-yd. punt return vs. Texas; Jim Baron (dt), 20-yd. fumble return vs. Texas.
- 1996: Cornelius White, 60-yd. blocked punt return vs. Syracuse; Keion Carpenter (fs), 100-yd. interception return vs. Miami.
- 1997: Carl Bradley (dt), recovered fumble in end zone vs. Rutgers; Pierson Prioleau (rov), 43-yd. fumble return vs. Rutgers; Lorenzo Ferguson (fs), 84-yd. interception return vs. Arkansas St.; Anthony Midget (cb), 22-yd. fumble return vs. Pittsburgh.
- 1998: Keion Carpenter (fs), 16-yd. interception return vs. Pittsburgh; Pierson Prioleau (rov), 85-yd. interception return vs. Boston College; Marcus Gildersleeve, recovered blocked punt in end zone vs. UAB; Ricky Hall, 17-yd. blocked punt return vs. West Virginia; Ricky Hall, recovered blocked punt in end zone vs. Syracuse; Loren Johnson (cb), 78-yd. fumble return vs. Syracuse; Ike Charlton (cb), 26-yd. interception return vs. Rutgers; Jamel Smith (lb), 98-yd. interception return vs. Rutgers; Anthony Midget (cb), 27-yd. interception return vs. Alabama.
- 1999: Ike Charlton (cb), 34-yd. interception return vs. Clemson; Corey Moore (de), 32-yard fumble return vs. Clemson; Cory Bird (rov), 26-yd. fumble return vs. Syracuse; Phillip Summers (rov), 43-yd. interception return vs. Syracuse; Tee Butler, recovered fumble by punter in end zone vs. Syracuse; Ricky Hall, 64-yd. punt return vs. Miami; Ike Charlton (cb), 51-yd. fumble return vs. Miami; Larry Austin (cb), 31-yd. interception return vs. Temple.
- 2000: Willie Pile (fs), 11-yd. interception return vs. Akron; Cory Bird, 9-yd. blocked punt return vs. East Carolina; André Davis, 87-yd. punt return vs. East Carolina; André Davis, 71-yd. punt return vs. Boston College; André Davis, 76-yd. punt return vs. West Virginia; Nathaniel Adibi (de), 36-yd. fumble return vs. UCF.

- 2001: Channing Reed (dt), 8-yd. fumble return vs. Rutgers; Kevin McCadam (rov), 69-yd. interception return vs. UCF; André Davis, 55-yd. punt return vs. UCF; Jim Davis (de), 27-yd. interception return vs. West Virginia; Kevin McCadam (rov), 9-yd. fumble return vs. Boston College; Ronyell Whitaker, 71-yd. blocked field goal return vs. Pittsburgh; Brandon Manning, 22-yd. blocked punt return vs. Miami.
- 2002: DeAngelo Hall, 69-yd. punt return vs. Arkansas State; DeAngelo Hall (cb), 49-yd. interception return vs. Arkansas State; Jason Lallis (dt), 59-yd. fumble return vs. Arkansas State; Alex Markogiannakis (ilb), 25-yd. fumble return vs. Western Michigan; DeAngelo Hall, 51-yd. punt return vs. Rutgers; Darryl Tapp, 11-yd. blocked punt return vs. Virginia; Willie Pile (fs), 96-yd. interception return vs. Miami.
- 2003: Jason Lallis (dt), 45-yd. interception return vs. UCF; Eric Green (cb), 84-vd. interception return vs. UConn; Mike Imoh, 91-vd. kickoff return vs. UConn; Chris Clifton, 16-yd. blocked punt return vs. UConn; Jimmy Williams (fs), 55-yd. interception return vs. Rutgers; DeAngelo Hall, 58-yd. punt return vs. Syracuse; DeAngelo Hall, 60-yd. punt return vs. Syracuse; Vincent Fuller (cb), 50-yd. fumble return vs. West Virginia; DeAngelo Hall (cb), 28-yd. fumble return vs. Miami; Eric Green (cb), 51-yd. interception return vs. Miami; DeAngelo Hall, 52-vd. punt return vs. Cal.
- 2004: Jason Lallis (de), 28-yd. fumble return vs. Western Michigan; Brandon Flowers (cb), 38-yd. interception return vs. Western Michigan; Vincent Fuller, 74-yd. blocked field goal return vs. West Virginia; Bl. Warren (ilb), 46-yd. interception return vs. Florida A&M; Roland Minor (cb), 64-yd. interception return vs. Georgia Tech; Jimmy Williams (cb), 34-yd. interception return vs. Maryland.
- 2005: Roland Minor (cb), 23-yd. interception return vs. Duke; D.J. Parker, 78-yd. blocked field goal return vs. Georgia Tech; Xavier Adibi (ilb) 25-yd. interception return vs. Georgia Tech; Chris Ellis (de), 29-yd. interception return vs. Georgia Tech; Vince Hall (ilb) 15-yd. fumble return vs. Marshall; Vince Hall (ilb) 13-yd. interception return vs. Boston College; James Anderson (olb) 39-yd. interception return vs. Louisville.
- 2006: Brenden Hill (olb), 69-yd. interception return vs. North Carolina; Eddie Royal, 58-yd. punt return vs. Duke; Victor "Macho" Harris (cb), 72-yd. interception return vs. Cincinnati; Noland Burchette (de), 15yd. fumble return vs. Kent State; Xavier Adibi (ilb), 35-yd. fumble return vs. Wake Forest.
- 2007: Victor "Macho" Harris (cb), 17-yd. interception return vs. East Carolina; Brandon Flowers (cb), 49-yd. interception return vs. William & Mary; Eddie Royal, 60-yd. punt return vs. William & Mary; D.J. Parker (fs), 32-yd. interception return vs. Clemson; Eddie Royal, 82yd. punt return vs. Clemson; Victor "Macho" Harris, 100-yd. kickoff return vs. Clemson; Chris Ellis (de), 5-yd. interception return vs. Florida State; Xavier Adibi (lb), 40-yd. interception return vs. Boston College; Justin Harper, 84-punt return vs. Kansas.
- 2008: Stephan Virgil (cb), 30-yd. fumble return vs. East Carolina; Brett Warren (ilb), 36-yd. interception return vs. Boston College; Victor "Macho" Harris (cb), 55-yd. interception return vs. Boston College; Victor "Macho" Harris (cb), 23-yd. interception return vs. Duke; Orion Martin (de), 17-yd. fumble return vs. Boston College.
- 2009: Dyrell Roberts, 98-yd. kickoff return vs. Alabama; Jayron Hosley, 64yd. punt return vs. Marshall; Matt Reidy, 1-yd. blocked punt return vs. Miami; Rashad Carmichael (cb) 22-yd. interception return vs. Boston College.
- 2010: Rashad Carmichael (cb), 68-yd. interception return vs. East Carolina; David Wilson, 92-yd. kickoff return vs. NC State; Jayron Hosley, 80-yd. punt return vs. Central Michigan; David Wilson, 90-yd. kickoff return vs. Georgia Tech; Jeron Gouveia-Winslow (olb), 24-yd. interception return vs. Florida State.
- 2011: Kyle Fuller, recovered blocked punt in end zone vs. Appalachian State.

# VIRGINIA TECH'S BLOCKED KICKS UNDER FRANK BFAMFR TOTALS: 128 IN 309 GAMES (63 PUNTS, 38 FGS, 27 PATS)

1987 (1 punt, 1 PAT, 1 FG) Syracuse – punt\* (Jimmy Whitten) hL East Carolina – PAT (na) hL Cincinnati - FG (Roger Brown) hW

### 1988 (4 punts, 3 FGs)

Clemson - punt (Jock Jones) aL Southern Miss – punt\* (Archie Hopkins) aL West Virginia – punt\* (Archie Hopkins) hL Cincinnati – punt‡ (Jock Jones) aW Louisville – FG (Jimmy Whitten) aL Florida State – FG (Roger Brown); FG<sup>‡</sup> (Roger Brown) aL

### 1989 (1 punt, 1 FG)

Tulane - punt‡ (Archie Hopkins) hW NC State - FG (Jock Jones) aW

### 1990 (2 punts, 3 PATs, 1 FG)

East Carolina - PAT (John Rivers) aW South Carolina – PAT (John Rivers) hL Florida State - punt<sup>+</sup> (Scott Jones) aL West Virginia - FG‡ (Bernard Basham) hW Temple – punt (Archie Hopkins) aL NC State - PAT (Bernard Basham) hW

### 1991 (3 punts, 3 FGs)

James Madison – FG (Bernard Basham) hW Oklahoma – FG (Bernard Basham) aL Cincinnati – puntt (P.J. Preston); punt\* (Kirk Alexander) hW Louisville - FG (John Rivers) hW East Carolina – punt (Marcus McClung) hL

1992 (5 PATs, 1 FG) James Madison – PAT (John Rivers); FG<sup>‡</sup> (Kirk Alexander) hW East Carolina – PAT (Bernard Basham) aL West Virginia - PAT (David Wimmer) hL Miami - PAT (Bernard Basham) hL Virginia – PAT (David Wimmer) hL

### 1993 (4 punts, 2 FGs)

Miami – puntt (Willie Wilkins) aL Maryland – FG (George DelRicco) hW Rutgers – punt\* (Marcus McClung) hW Syracuse – punt‡ (William Ferrell) hW Virginia – punt# (Brandon Semones) aW Indiana – FG\* (Jeff Holland) nW Independence Bowl

### 1994 (2 punts, 2 FGs)

146

Arkansas St. - FG (Cornell Brown) hW Temple – punt\* (William Ferrell) hW Miami – punt# (Michael Williams) aL Rutgers – FG (Michael Williams) hW

### 1995 (4 punts, 3 PATs, 1 FG)

BC - PAT (Waverly Jackson) hL Cincinnati – FG (Jim Baron); PAT (Lawrence Lewis) hL Miami – punt# (Angelo Harrison) hW Pittsburgh – punt‡ (Angelo Harrison); punt# (Angelo Harrison) aW

Akron - punt\* (Okesa Smith); PAT (Lawrence Lewis) hW 1996 (5 punts, 1 PAT)

Akron - PAT (John Engelberger) aW

BC - punt<sup>+</sup> (Keion Carpenter) aW Syracuse - punt\* (Cornelius White) aL Temple – punt (Keion Carpenter) hW SW Louisiana - punt (Michael Stuewe); punt<sup>‡</sup> (Keion Carpenter) hW

### 1997 (2 punts, 3 PATs, 2 FGs)

Arkansas St. - FG‡ (Carl Bradley) hW WVU – punt# (Phillip Summers) aL Miami - PAT (Carl Bradley) hW Pittsburgh - PAT (Corey Moore); PAT (John Engelberger) aL Virginia – punt (Keion Carpenter); FG (John Engelberger) aL

### 1998 (8 punts, 2 PATs, 2 FGs)

East Carolina - FG‡ (Corey Moore) hW Miami - PAT (John Engelberger) aW Pittsburgh – FG (Corey Moore); punt# (Larry Austin) hW Boston College – punt (Keion Carpenter); punt‡ (André Davis) aW UAB – punt\* (Larry Austin) aW WVU – punt\* (Marcus Gildersleeve); PAT (John Engelberger) hW Syracuse – punt\* (Anthony Midget) aL Alabama - punt (Keion Carpenter); punt‡ (Corey Moore) nW Music City Bowl

### 1999 (1 punt, 1 PAT) Rutgers - PAT<sup>^</sup> (Carl Bradley) aW Pittsburgh – punt‡ (André Davis) aW

### 2000 (4 punts, 2 FGs, 2 PATs)

Akron – FG‡ (Cory Bird) hW East Carolina – punt\* (Wayne Ward); FG (Larry Austin) aW Rutgers - punt<sup>+</sup> (Eric Green) hW Temple – punt‡ (Wayne Ward) hW West Virginia – punt (Lee Suggs) PAT (Lamar Cobb) hW Pittsburgh - PAT (David Pugh) hW

### 2001 (5 punts, 2 FGs)

W. Michigan - punt‡ (Wayne Ward) hW Rutgers - punt† (Eric Green) aW UCF – punt† (Brandon Manning) hW Pittsburgh – FG\* (Lamar Cobb) aL Virginia – punt (Wayne Ward) aW Miami – FG# (David Pugh); punt\* (Eric Green) hL

### 2002 (5 punts, 2 FGs)

LSU - punt‡ (Justin Hamilton); punt† (Jason Lallis) hW Marshall - FG<sup>‡</sup> (Team) hW Western Michigan - FG (Jeff King) aW Pittsburgh - punt‡ (Nathaniel Adibi) hL West Virginia - punt# (Ernest Wilford) hL Virginia – punt\* (Justin Hamilton) hW

### 2003 (1 punt, 3 FGs)

UConn – punt\* (Nathaniel Adibi) hW Rutgers – FG (Jeff King) aW Syracuse - FG (Vincent Fuller) hW Miami – FG (Eric Green) hW



### 2004 (1 punt, 3 FGs)

W. Michigan - FG‡ (Jim Davis); punt<sup>‡</sup> (Darryl Tapp) hW West Virginia - FG\* (Jim Davis) hW Virginia - FG (Jim Davis) hW

### 2005 (2 FGs, 1 punt)

Georgia Tech - FG\* (Jeff King) hW North Carolina - FG‡ (Darryl Tapp); punt‡ (Macho Harris) hW

### 2006 (3 punts, 2 FGs)

Northeastern - punt<sup>‡</sup> (Cary Wade); FG (Kory Robertson) hW North Carolina – punt‡ (Josh Morgan) aW Cincinnati – punt† (Josh Morgan) hW Miami – FG (Duane Brown) aW

### 2007 (2 punts, 1 FG, 1 PAT)

Duke – punt‡ (Stephan Virgil) aW Virginia – punt# (Davon Morgan) aW Boston College (ACC) – FG (Duane Brown) PAT ^ (Duane Brown) nW

#### 2008 (2 PAT, 2 FGs, 1 punt)

East Carolina – PAT^ (John Graves) nL Furman – FG (John Graves) hW Georgia Tech - PAT (John Graves) hW Nebraska – punt† (Stephan Virgil) aW BC - FG# (Jason Worilds) aL

### 2009 (1 punt)

Miami – punt\* (Jacob Sykes) hW

### 2010 (2 PAT, 1 punt)

Boise State – punt (Davon Morgan) PAT (Andre Smith) nL Stanford - PAT (Andre Smith) nL

#### 2011 (1 punt)

Appalachian State - punt\* (Tony Gregory) hW

- \* recovered or returned for TD;
- ‡ led to TD;
- † led to safety;
- # led to field goal;
- ^ led to a two-point defensive extra point

## TECH'S BOWL HISTORY APPEARANCE HIGHLIGHTS BOWL STREAK FOR THE HOKIES

The Virginia Tech bowl tradition dates back to 1947 when the Hokies appeared in the Sun Bowl, and in the 65 years since, more than one million fans have passed through the turnstiles to witness Tech compete in 25 bowl games in 11 different stadiums and in seven states. The closest distance Tech has traveled for a bowl game was to Atlanta, Ga., which is 413 miles from Lane Stadium, while in 2003, the Hokies traveled to San Francisco for their farthest game, 2,440 miles away.

No matter the mileage, members of the Hokie Nation have always showed up in droves to show their support, and the Allstate Sugar Bowl last season proved to be no different. Tech's invitation to the contest in New Orleans extended its bowl appearance streak to 19 consecutive years – the third-longest active streak in the country – as the Hokies dropped an overtime decision to Michigan.

### 1947 SUN BOWL

The first bowl bid that Tech received followed the 1946 season, when the Hokies played Cincinnati in the Sun Bowl in El Paso, Texas. An early snow covered Blacksburg that year and threatened to end all football practices. Bulldozers and snowplows were used to clear a practice area on the Drillfield and the Hokies got in their bowl preparations. The Tech team encountered more snowy weather when it reached El Paso. The Cincinnati team handled the weather and the Hokies, winning 18-6.

### **1966 LIBERTY BOWL**

It was not until 1966 that Tech received another bowl bid. The Hokies were chosen to participate in the Liberty Bowl in Memphis, Tenn., against Miami (Fla.). The Hokies were 8-1-1 entering the contest and were led by All-American defensive back Frank Loria.

Miami, ranked ninth nationally, won 14-7 in a hard-hitting defensive struggle. The Hokies scored first on a 2-yard plunge by Tommy Francisco. But the Miami defense held Tech to only one first down in the last three quarters.


### **1968 LIBERTY BOWL**

Tech returned to the Liberty Bowl two years later in 1968 and squared off against Mississippi. The Hokies were 7-3 after a rocky 2-3 start and were led by another defensive All-American, linebacker Mike Widger. Ole Miss had a quarterback by the name of Archie Manning and he sparked the Rebels to a 34-17 victory after Tech had taken a 17-0 first-quarter lead.

A member of Tech's 1966 and '68 bowl teams was none other than current head coach Frank Beamer, who was a starting defensive back. He was credited with three tackles in the 1968 game.

### 1980 PEACH BOWL

Tech next went bowling against Miami following the 1980 season and lost 20-10 in a



hard-fought Peach Bowl contest. That Hokie team sported an 8-3 record and featured one of the finest defensive units in college football.

Tech tailback Cyrus Lawrence emerged as one of the biggest stars of the game. He rushed for 134 yards and scored the lone Hokie touchdown. Ashley Lee, then a freshman linebacker, had 15 tackles for the Techmen.

### **1984 INDEPENDENCE BOWL**

In Tech's first trip to the Independence Bowl in 1984, Outland Trophy winner Bruce Smith led Tech against the Air Force Falcons. Tech's powerful defensive unit held Air Force to only three first downs in the first half, but the Falcons got rolling in the second half. Quarterback Bart Weiss, named the game's Most Valuable Player, was the ringleader as Air Force won the battle, 23-7.

### 1986 PEACH BOWL

Who will ever forget "The Kick"? It ended perhaps the most stirring bowl game of the 1986 season as Virginia Tech's Chris Kinzer booted a 40-yard field goal to vault the Hokies past North Carolina State in the New Peach Bowl. The 25-24 victory came with no time showing on the clock and provided Tech with one of its top moments in football history.

### **1993 INDEPENDENCE BOWL**

Almost as dynamic was Tech's 45-20 win over Indiana of the Big Ten Conference in the 1993 Independence Bowl game.

The last minute of the first half of the Independence Bowl will be most remembered for its unbelievable action-packed ending. Virginia Tech was leading Indiana, 14-13, with only 35 seconds left until halftime. Indiana had the ball on the Tech 49-yard line, when DeWayne Knight exploded through the IU offensive line to cause a fumble. That is when Lawrence Lewis got "the world's greatest bounce," returning the loose ball 20 yards for a touchdown to give Tech a 21-13 lead over the Hoosiers.

The Hokies, however, were not finished with

their dramatics. Tech's Jeff Holland blocked a Hoosiers' field goal try with no time left in the first half and Antonio Banks settled under the ball and raced 80 yards for a score to give the Hokies a 28-13 halftime lead.

### 1994 GATOR BOWL

At the end of the 1994 season, the Hokies fell to a tough Tennessee team, 45-23, in a transplanted Gator Bowl contest that was held at Florida Field in Gainesville.

The high-powered Volunteer offense totaled 495 yards in the affair behind another Manning, this time Archie's son Peyton, and highly touted tailback James (Little Man) Stewart. Stewart, Tennessee's all-time leading rusher, ran for three touchdowns and threw for another score en route to earning the game's Most Valuable Player award.

Tech's Dwayne Thomas would not be outdone, dazzling the 62,200 fans in attendance by rushing 19 times for 102 yards and one touchdown. Thomas had a 1-yard burst for a score in the second quarter and rambled 27 yards to set up Maurice DeShazo's 7-yard touchdown run in the third quarter.

### **1995 NOKIA SUGAR BOWL**

Tech's 28-10 Nokia Sugar Bowl victory over Texas in 1995 stands alone as the Hokies' biggest win in football postseason play.

The 1995 Sugar Bowl was special, indeed. It was, at the time, the most prestigious bowl appearance for the Hokies and they made the most of it. Tech overcame a 10-point deficit to beat Texas and earn one of the most stirring victories in the school's athletic history.

The momentum changed dramatically when game MVP Bryan Still returned a punt 60 yards for a Tech touchdown with 2:34 left in the first half.

Tech gained a lead in the third quarter (14-10) on a 1-yard plunge by Marcus Parker. Then Still hauled in a 54-yard touchdown pass from quarterback Jim Druckenmiller on a play that spelled doom for the Longhorns.

It was Tech's defense that accounted for the team's final touchdown with 5:06 left in the

# TECH'S BOWL HISTORY

game. All-American Cornell Brown picked up his second sack of the game, causing a fumble, and tackle Jim Baron scooped up the ball and ran 20 yards to score.

### 1996 FEDEX ORANGE BOWL

In 1996, the Hokies played Nebraska in another Alliance bowl, the FedEx Orange Bowl. That game, too, was a pressure cooker from start to finish. Nebraska won, 41-21, but led by only three points at 24-21 late in the third quarter.

A crowd of 51,212 at Pro Player Stadium saw Tech quarterback Jim Druckenmiller throw three touchdown passes despite a fierce rush by Cornhusker defenders.

### 1998 GATOR BOWL

The Hokies made their second trip to the Gator Bowl following the 1997 season to face North Carolina.

The Tar Heels impressed a crowd of 54,116 at Alltel Stadium by holding Tech to a total of 185 yards, its lowest total of the season, and beating the Hokies, 42-3. Tech's only points came on a 40-yard field goal by Shayne Graham late in the third quarter.

### **1998 MUSIC CITY BOWL**

Tech bounced back strong in 1998 by capping a 9-3 season with an eye-opening 38-7 victory over Alabama in the inaugural Music City Bowl in Nashville. A sellout crowd braved freezing rain and a wind chill that dipped below 15 degrees to watch Tech post its first ever win against the Crimson Tide.

Tech clung to a 10-7 lead at halftime before pulling away in the second half behind the defensive and special teams play of bowl MVP Corey Moore. The junior defensive end forced an interception that set up a Tech touchdown midway through the third quarter. Minutes later, he blocked an Alabama punt to pave the way for another Hokie TD. Tech went on to secure the win with two more touchdowns in the fourth quarter.

### 2000 NOKIA SUGAR BOWL

In the 1999 season, after a perfect 11-0 regular season campaign, the Hokies returned to the Nokia Sugar Bowl – this time to play for the national championship.

Tech once again put on a great show after a furious comeback led by quarterback Michael Vick. The Hokies led heavily favored Florida State heading into the fourth quarter before falling to the top-ranked Seminoles, 46-29.

### 2001 GATOR BOWL

For the second time in school history, the Hokies appeared in the same bowl back-to-back when they made the trip to the Gator Bowl in both 2001 and 2002.

Nearly 20,000 Hokie faithful watched Vick play his last game in a Tech uniform in the 2001 game in Jacksonville, Fla., against Clemson. Tailback Lee Suggs ran for three scores and the defense limited the Tigers to 88 yards rushing as the Hokies earned the fifth bowl win in school history. Tech capped its 10-1 season with 41-20 victory over Clemson.

### 2002 GATOR BOWL

Despite André Davis' 158 receiving yards in his final game as a Hokie, Tech was unable to hold off Florida State and lost the 2002 Gator Bowl, 30-17. The senior class that joined Davis in its last game at the Gator Bowl went down as the winningest class in school history, at the time, with a 39-9 record.

### 2002 DIAMOND WALNUT SAN FRANCISCO BOWL

The Hokies took their show to the West Coast following the 2002 season and captured a win in the Diamond Walnut San Francisco Bowl. Tech's 20-13 victory over Air Force gave the Hokies a 10-4 final record and marked the third time in four years that Tech had posted 10 or more victories. Tech quarterback Bryan Randall was named the game's most valuable offensive player. He completed 18 of 23 passes for 177 yards and did not have any turnovers.

### 2003 INSIGHT BOWL

Following the 2003 season, the Hokies made the trip out to Arizona, where they were downed by the California Bears 52-49 in the 2003 Insight Bowl, which was held in front of 42,364 fans at Bank One Ballpark in Phoenix. Cal kicker Tyler Frederickson made a 35-yard field goal on the final play of the game that lifted the Bears past the Hokies. The Hokies, who were playing in their 11th consecutive bowl game, finished the season 8-5 overall.

The loss overshadowed a brilliant game by Tech's offense. Randall had four touchdown passes and a rushing TD, while Keith Willis became the first Tech player ever to catch two touchdown passes in a bowl game. Ernest Wilford broke Antonio Freeman's career mark for receptions, and Kevin Jones, who played in his final game as a Hokie before heading to the NFL, led the Hokie rushing attack with 16 carries for 153 yards and a touchdown.

### 2005 NOKIA SUGAR BOWL

In the 2004 season, Tech capped its improbable run to the Atlantic Coast Conference title by beating Miami, which led to a berth in the Nokia Sugar Bowl for the third time. Like in 1995 and 1999, Tech fans came out in droves to support their Hokies as the game was a sellout and resulted in a an economic impact of \$209.92 million for the city and state.

Randall had a pair of touchdown passes, but the third-ranked Auburn Tigers held on for a 16-13 win over the Hokies in a hard-fought battle in New Orleans. Randall's final toss, an 80-yarder to freshman Josh Morgan, broke the Tech career touchdown passing mark. The loss couldn't take away from a dream season which saw the Hokies win the ACC title in their first year in the league while posting a 10-3 mark and a final national ranking of No. 10.

### 2006 TOYOTA GATOR BOWL

Although the Hokies got off to a slow start in the Toyota Gator Bowl after the 2005 campaign, they twice rallied from an 11-point deficit to beat Louisville, 35-24, on Jan. 2, 2006, to break a twogame bowl losing streak.

The high-powered Cardinals' offense scored on both of its first two possessions to take a 14-3 lead, but Tech cut that margin to 17-10 at the half. Louisville built the lead back to 11 at 24-13 before the Hokies scored 22 fourth-quarter points – capped by an interception return for a touchdown by linebacker James Anderson – to rally for the win. Cedric Humes was named the game's MVP, and the defense gave up 343 yards of total offense to finish the season ranked No. 1 in the nation in total defense.

### 2006 CHICK-FIL-A BOWL

The Chick-fil-A Bowl matchup with Georgia on Dec. 30, 2006 was a tale of two halves, with the Bulldogs emerging by a score of 31-24 to halt the Hokies' six-game winning streak. At the intermission, it looked as if Tech might waltz to an easy victory after holding Georgia to 47 yards of offense while building a 21-3 lead.

The Hokies collapsed in the second half, however, as their opponent racked up 28 unanswered points and Tech turned the ball over on four straight possessions. Despite the loss, the Hokies ended the season with at least 10 wins for the ninth time in their history, and finished as the nation's top-ranked defense for the secondstraight year.

### 2008 FEDEX ORANGE BOWL

After winning the ACC championship, the Hokies were awarded a bid to the 2008 FedEx Orange Bowl, their 15th consecutive bowl game. Tech trimmed a 17-point first-half deficit to three points in the second half, but couldn't quite get over the hump, falling to the Kansas Jayhawks 24-21.

With the loss, Tech's season ended at 11-3 overall, and the Hokies saw their five-game winning streak snapped.

It certainly was not the best of evenings for the Hokies. Tech turned the ball over three times and those three turnovers led to 17 Kansas points. The Hokies also had a field goal blocked, allowed a first down on a fake punt that ultimately led to a score, and gave up five sacks.

Even with the loss, Tech's 20 seniors finished as the winningest class in school history, recording a 42-11 overall record.

### 2009 FEDEX ORANGE BOWL

The Hokies earned a return trip to the FedEx Orange Bowl after beating Boston College for the second straight season in the ACC Championship Game. This time Tech approached its bowl

preparation in a different manner and it paid off with a convincing 20-7 victory over No. 12 Cincinnati.

After giving up a touchdown on UC's first drive, Tech manhandled the BIG EAST champion Bearcats for the final 57 minutes of the game. The Hokies controlled the football for nearly 40 minutes, piling up 258 yards on the ground.

Redshirt freshman tailback Darren Evans spearheaded the rushing attack, carrying the football 28 times for 153 yards on the way to MVP honors in the game. Evans and quarterback Tyrod Taylor ran for touchdowns, while kicker Dustin Keys contributed a pair of field goals.

The defense stalled the high-powered Cincinnati offense and intercepted a Tech bowlrecord four passes. One of those interceptions, a pick by end Orion Martin at the UC 10-yard line early in the fourth quarter, was the play of the game for the Hokies.

The win capped a 10-4 season for the Hokies and vaulted them to No. 15 in the final AP poll.

### 2009 CHICK-FIL-A BOWL

Tech played a near-flawless second half on the way to an impressive 37-14 victory over the University of Tennessee in the Chick-fil-A Bowl. The win capped a late-season run that saw the Hokies win their final five games to finish 10-3 and earn the No. 10 spot in the final AP poll.

Record-setting tailback Ryan Williams helped Tech bolt to a 14-0 lead early in the game with a pair of short touchdown runs. The Volunteers managed to tie the game in the second quarter, but with just 18 seconds remaining in the half, the Hokies stole the Vols' momentum. With the ball at its own 33-yard line, Tech gambled, and quarterback Tyrod Taylor connected with end Jarrett Boykin on a 63-yard pass that set up a Matt Waldron field goal as time expired.

Taylor's play set the tone for what would be a dominating second half for the Hokies. Williams carried the football on seven straight plays on Tech's opening possession of the second half. On the eighth play, Taylor scored from a yard out to give Tech a 24-14 lead.

The Hokies' offense scored on four of five second-half possessions, with Waldron booting two more field goals and true freshman David Wilson adding a final touchdown. Waldron's three field goals were a Tech record for a bowl game.

Defensively, the Hokies were relentless, posting six QB sacks, intercepting a pass, causing and recovering a fumble and holding UT to just 240 total yards. Tennessee managed only 5 yards rushing on 31 attempts and converted just four third downs into first downs. The Tech defense finished the season without allowing a point in the second half of the final five games.

### 2011 DISCOVER ORANGE BOWL

Stanford scored touchdowns on its first four possessions of the second half to break open a close game and down the Hokies 40-12 in the Discover Orange Bowl played in front of 65,453 fans at Sun Life Stadium. The loss snapped an 11game winning streak, leaving Tech with an 11-3 overall record.

Stanford quarterback Andrew Luck led the Cardinal attack, which posted 534 yards of total offense. Luck completed 18-of-23 for 287 yards and four touchdowns.

Tech's lone touchdown came early in the second quarter. Trailing 7-2 at the time, the Hokies went 75 yards in 10 plays in a drive that ended with a miraculous play by Tyrod Taylor. The senior from Hampton, Va., scrambled to his left, avoided a Stanford defender, made a pirouette, and fired an 11-yard touchdown pass to tailback David Wilson, who managed to get a foot down before falling out of bounds. Taylor completed 16 of 31 passes for 222 yards, with a touchdown and interception.

Tech's other scores came on a safety and a field goal by Chris Hazley right before halftime. The Hokies trailed just 13-12 heading into the second half but a pair of missed opportunities by Tech, coupled with a number of long plays by the No. 5 ranked Cardinal, quickly put Stanford in charge.

### 2012 ALLSTATE SUGAR BOWL

Michigan kicker Brendan Gibbons booted a game-winning 37-yard field goal in overtime, as the Wolverines knocked off Virginia Tech 23-20 in a wild Sugar Bowl game played at the Superdome.

The game certainly wasn't without its share of controversy, but the biggest call of the night went against the Hokies.

Tech lost the coin flip in overtime, and Michigan decided to play defense first. On thirdand-5 from the Michigan 20, Tech quarterback Logan Thomas appeared to have thrown a touchdown pass to receiver Danny Coale in the corner of the end zone. Officials originally ruled the play a touchdown, but reviewed it, and then reversed the call, saying Coale didn't maintain control of the ball.

The reversal forced Tech to attempt a field goal, and Justin Myer, subbing for starting kicker Cody Journell, pushed a 37-yard attempt wide right. That meant Michigan only needed a field goal to win.

The Wolverines (11-2) ran the ball three straight times to set up Gibbons' attempt. He nailed it, giving Michigan the victory.

For the Hokies, it marked a bitter end to a game in which they dominated statistically. They finished 377 yards of offense and held the Wolverines to just 184. Tech's defense kept elusive Michigan quarterback Denard Robinson under wraps. Robinson rushed for just 13 yards and completed only 9 of 21 attempts, though he did throw two touchdown passes compared to one interception.

Still, the Hokies showed resiliency, coming back to tie the game twice. Trailing 17-6, Tech got a field goal from Myer with 4:48 left in the third and a 1-yard touchdown from Thomas with 10:22 left in the game. Thomas' pass to Marcus Davis gave the Hokies the needed two points to tie the game at 17.



2012 VIRGINIA TECH FOOTBALL

# FOOTBALL TEAM AWARDS PLAYERS WHO HAVE LED THE HOKIES UNDER COACH BEAMER

#### Most Valuable Player

Most valuable Player
1989 Scott Hill, Randy Cockrell
1990Jimmy Whitten, Will Furrer
1991Phil Bryant
1992Jerome Preston
1993 Maurice DeShazo
1994Cornell Brown
1995Cornell Brown
1996 Jim Druckenmiller
1997 Al Clark, Marcus Parker
1998 Corey Moore, Al Clark
1999 Michael Vick
2000 Lee Suggs
2001Ben Taylor
2002 Lee Suggs
2003Kevin Jones
2004 Bryan Randall
2005Darryl Tapp
2006 Branden Ore
2007Xavier Adibi
2008 Victor "Macho" Harris
2009Ryan Williams
2010Tyrod Taylor
2011 Logan Thomas, David Wilson

#### **Outstanding Senior**

Outstanding 5	enior
	Sean Lucas
1990	Darwin Herdman
1991	Greg Daniels
1992	. Mark Poindexter
1993	Steve Sanders
	Kevin Martin
	Bryan Still
1996	Waverly Jackson,
	Bryan Jennings
1997	Michael Stuewe
1998	Loren Johnson
1999	Carl Bradley
	Cory Bird
	Browning Wynn
	Lee Suggs
	Adibi, Jake Grove
	Richard Johnson
	King, Darryl Tapp
	Noland Burchette
	Xavier Adibi
	Orion Martin
	Cody Grimm
	John Graves
2011	Danny Coale

Outstanding	<b>Defensive Lineman</b>
1080	Scott Hill

1989	Scott Hill
1990	Jimmy Whitten
1991	Wooster Pack
1992	Jerome Preston
1993	J.C. Price
1994	Cornell Brown
1995	J.C. Price
1996	Cornell Brown
	Kerwin Hairston
1998	John Engelbergei
1999	Corey Moore
2000	David Pugh
2001	David Pugh
2002	Nathaniel Adibi
2003	Nathaniel Adibi
	Jim Davis
	Jonathan Lewis
2006	Noland Burchette
2007	Chris Ellis
	Jason Worilds
	Jason Worilds
2010	Steven Friday
2011	Derrick Hopkins

150

#### Outstanding Linebacker

1989	Randy Cockrell
1990	Archie Hopkins
1991	P.J. Preston
1992	Ken Brown

1993..... Ken Brown 1994.....George DelRicco 1995.....George DelRicco 1996..... Myron Newsome 1997.....Steve Tate 1998.....Jamel Smith 1999.....Jamel Smith 2000.....Ben Taylor 2001.....Ben Taylor 2002..... Mikal Baaqee 2003.....Vegas Robinson 2004.....Mikal Baaqee 2005..... Vince Hall 2006 ..... Vince Hall 2007.....Xavier Adibi 2008.....Brett Warren 2009.....Cody Grimm 2010.....Bruce Taylor 2011.....Tariq Edwards

#### **Outstanding Defensive Back**

outst	anding belensive back
1989.	Damien Russell
1990.	Damien Russell
	Damien Russell
1992.	Tyronne Drakeford
1993.	Scott Jones
	William Yarborough
1995.	William Yarborough
1996.	Torrian Gray
1997.	Pierson Prioleau
1998.	Pierson Prioleau
	Anthony Midget
	Ronyell Whitaker
2001.	Ronyell Whitaker
	Willie Pile, Kevin McCadam
	Willie Pile
2003.	Michael Crawford
2004.	Vincent Fuller,
	Eric Green, Jimmy Williams
	Jimmy Williams
	Brandon Flowers
	Brandon Flowers
	Victor "Macho" Harris
	Rashad Carmichael
	Jayron Hosley
2011.	Kyle Fuller

#### Outstanding Specialist

e albitalling op telallot
1989Mickey Thomas
1990 Chris Baucia, Marcus Mickel
1991Bo Campbell
1992. James Depoy, Brian Reaves
1993 Robbie Colley
1994 Robbie Colley
1995Atle Larsen
1996Shawn Scales
1997Shayne Graham
1998 Jimmy Kibble
1999Shayne Graham
2000Carter Warley
2001Wayne Ward
2002Vinnie Burns
2003.James Anderson, Vinnie Burns
2004Vinnie Burns
2005Brandon Pace, Nic Schmitt
2006 Brandon Pace
2007Jud Dunlevy
2008 Dustin Keys
2009Matt Waldron
2010 Chris Hazley
2011 Danny Coale, Justin Myer
,

### **Outstanding Offensive Lineman**

1989	Eugene Chung
1990	Eugene Chung
1991	Eugene Chung
1992	Jim Pyne
1993	Jim Pyne
1994Jay Hagoo	od, Chris Malone
1995	Billy Conaty
1996	Billy Conaty

1997	Gennaro DiNapoli
1998	Derek Smith
1999	Keith Short
2000	Matt Lehr
2001. Matt	Wincek, Steve DeMasi
2002	Jake Grove
2003	Jake Grove
2004	Will Montgomery
2005	Jimmy Martin
2006	Duane Brown
2007	Duane Brown
2008	Ryan Shuman
2009	Ed Wang
2010	Greg Nosal
2011	.Blake DeChristopher

#### **Outstanding Offensive Back**

outstanding onensive back
1989 Vaughn Hebron
1990Vaughn Hebron, Phil Bryant
1991Phil Bryant
1992 Tony Kennedy
1993 Dwayne Thomas
1994 Dwayne Thomas
1995 Dwayne Thomas
1996 Ken Oxendine,
Brian Edmonds
1997 Ken Oxendine
1998 Shyrone Stith
1999 Shyrone Stith
2000 Lee Suggs
2001Jarrett Ferguson
2002 Lee Suggs
2003Kevin Jones
2004Bryan Randall
2005 Cedric Humes, Marcus Vick
2006 Branden Ore
2007 Tyrod Taylor
2008 Darren Evans
2009Ryan Williams
2010Darren Evans, Tyrod Taylor
2011 David Wilson

#### Outstanding Receiver

1989	Myron Richardson
	Nick Cullen
1991	Bo Campbell
1992	Antonio Freeman
1993	Antonio Freeman
	Bryan Still
1995	Jermaine Holmes
	Bryan Jennings
1997	Shawn Scales
1998	Ricky Hall
1999	André Davis
2000	Emmett Johnson
2001	André Davis
2002	Ernest Wilford
2003	Ernest Wilford
2004	Jeff King
	Jeff King
	Josh Morgan
	Morgan, Justin Harper
2008	Greg Boone
	Jarrett Boykin
	Andre Smith
2011	Jarrett Boykin

#### Blacksburg Sports Club Paul Frederick Cobb Award

This award is given in memory of former Tech player Freddie Cobb, who was awarded the Navy Cross for heroism in Vietnam. It goes to the most spirited player. 1903......jim Petrovich

1993	Jim Petrovich
1994	William Ferrell
1995. Lawrence	Lewis, Jim Baron
1996	Shaine Miles
1997	Danny Wheel
1998	Tyron Edmond
1999	Jimmy Kibble

2000	Tee Butler, Benny Wolfe
2001	Brian Welch
2002	Ronyell Whitaker
2003	Steve Canter
2004	James Griffin
2005	Jason Murphy
2006	Ryan Hash
2007	Scott King
2008	Jonas Houseright
2009	Greg Boone
2010	Rashad Carmichael
2011	Eddie Whitlely

### John William Schneider Award

This is given in memory of former player William Schneider, who was killed in an automobile crash. It goes to a player who excels in athletics, cholorabia and loaderbia

scholarship and leadership.
1989 Rich Fox
1990Lamar Smith
1991Will Furrer
1992 Kirk Alexander
1993 Marcus McClung
1994Chris Peduzzi
1995 Chris Malone, Jeff Holland
1996 Brandon Semones
1997Korey Irby
1998 Ken Handy
1999Greg Shockley, Steven Hunt
2000 Dave Kadela
2001 Bob Slowikowski
2002 Willie Pile
2003 Keith Willis
2004Kevin Lewis
2005 James Anderson
2006Nick Leeson
2007Carlton Weatherford
2008 Dustin Pickle
2009 Cam Martin
2010Beau Warren
2011 Chris Drager

#### Lawrence R. White Award

Edwichter in Winte / Ward	
This award is given in honor of the	е
late Lawrence White, a former Tech	h
linebacker who excelled in the weigh	t
room and was a positive role mode	?l
for all Tech football players. It i	s
given to the team's most outstanding	q
strength and conditioning athlete.	
1997Todd Washington	
1998Dwight Vick	
1999 Michael Hawkes	
2000Josh Redding	
2001 Larry Austin	
2002 Anthony Davis	
2003 Cols Colas	
2004Brandon Manning	
2005 Will Montgomery	
2006Jesse Allen	
2007Carlton Weatherford	
2008 Devin Perez	
2009 Demetrius Taylor	
2010Kenny Younger	
2011Jaymes Brooks	
2011 minutes DIOOKS	

#### Wes Worsham Award

Named for long-time Tech supporter Wes Worsham, this award is given to a player who exceeds expectations and surprises everyone with his performance

perjoinnunce.	
1997	Brad Baylor
1998	Ryan Smith
1999	Tim Schnecker
2000	Josh Redding
2001	Dan Wilkinson
2002	Lamar Cobb

2003Chris Shre	eve, Garnell Wilds
2004	Jon Dunn
2005	Tim Sandidge
2006	Brenden Hill
2007	Jud Dunlevy
2008 P	urnell Sturdivant
2009	Matt Reidy
2010	Brian Saunders
2011	Cris Hill

#### Edward G. Ferrell Award

This award is given in honor of the late Eddie Ferrell, whose hard work, sense of humor, devotion and unselfishness touched thousands of athletes during his 28-year career as a trainer at Tech. It is given to the player who best exemplifies hard work and unselfishness.

1998	Lamont Pegues,
	Angelo Harrison
1999	Nathaniel Williams
2000	Anthony Lambo
2001	Chad Beasley
2002	Luke Owens
2003	Doug Easlick
	Jason Lallis
2005	Justin Hamilton
2006	Cory Price
2007	D.J. Parker
2008	Cory Holt
2009	Richard Graham
2010	Davon Morgan
2011	Josh Oglesby,
	Barquell Rivers

#### Williams-Moss Award

williallis-woss Awaru
Named in honor of John E. Williams,
a former Dean of the College, and
Joseph S. Moss, a former player and
coach at Tech. The award goes to the
player who demonstrates the highest
quality of leadership and character.
1999 Chris Cyrus
2000Nick Sorensen
2001Jarrett Ferguson
2002 Billy Hardee
2003Jacob Gibson
2004Mike Daniels
2005Jordan Trott, Blake Warren
2006Nic Schmitt
2007Eddie Royal
2008Brett Warren
2009 Nekos Brown
2010Tyrod Taylor
2011Greg Nosal

#### **Paul Torgersen Award**

Given in honor of former Tech President Paul Torgersen who has served the university with distinction for three decades in a variety of capacities. The award goes to a player who shows a commitment to hard work and great effort every time he takes the field.

# HOME OF THE HOKIES

### LANE STADIUM/WORSHAM FIELD

The Virginia Tech football team has enjoyed over a decade of success, going to 19 straight bowl games and winning 10 or more games in eight straight seasons. A big part of that success is the home-field advantage the Hokies enjoy at Lane Stadium/Worsham Field.

Billed as the toughest place in college football for opponents to play by Rivals.com, the Hokies play on not only one of the best playing surfaces in the nation, but with the south end zone and west side additions, the Hokies compete in one of the best stadiums in the nation.

Now entering its 48th season as an arena of collegiate football competition, Lane Stadium/ Worsham Field has gone through numerous changes, renovations and additions. But through it all, it has always been regarded as one of the finest places to watch - and toughest places for opponents to play - a college football game.

### A TOWERING NEW LOOK

The third in a series of upgrades was completed at Lane Stadium/Worsham Field prior to the 2006 season, finishing off a magnificent project on the west side of the stadium.

Ground was broken in November of 2004 for the project and crews began building around the former press box, laying the above and below ground settings, as well as removing the two light towers on that side of the stadium.

At the conclusion of the 2004 season, the old press box was removed and the structure was filled in to match what was built up during the 2004 season.

A new press area on the west side, toward the south end zone with a dining area and improved overall facilities, is just the tip of the iceberg.

Additional luxury suites, a new President's area, four private club seating areas, new concession stands, a ticket office, athletic fund offices, an athletics memorabilia area and a new student academic services area were also included in this project.

In addition, the fencing that surrounded the stadium was removed and the area on the west side exterior of the newly renovated stadium was landscaped with walkways and a weekday parking lot for ticket patrons as well as memorabilia-area and Hokie Club visitors. This includes a flagpole plaza near the southwest entrance. Dedicated to former football player and current Hokie Club supporter John Moody, it is a terrific meeting place with the U.S. flag flying alongside the commonwealth of Virginia flag and a Tech flag.

In the summer of 2003, \$1.9 million was raised to fund the ongoing planning of the west side expansion, allowing for the ground breaking of the west side project.

In 2005, the inside of the stadium was also given a new look as Hokie Stone was added to the walls in each of the end zones, so there's no question as to where the game is being played for fans watching on television.

New kicking nets were installed in both end zones and a new video board - one-third larger replaced the old one on the existing scoreboard. New lights that doubled the candlepower and reduced shadows on the field were added as part of the renovation.

With all of these additions and improvements, Lane Stadium has kept up its reputation as one of the best places for college football.

### THE SOUTH END ZONE

Prior to the 2002 season, Tech added 11,120 seats in the south end zone to enclose that end of the stadium. The double-deck structure is similar to the Cleveland Browns' "Dawg Pound" section and has bleacher, bench-back and club seats. The structure is enclosed, but has gaps between the existing structure and the new one. This is because of new building codes and a desire to get fans closer to the field.

Below the south end zone stands are several features: A football visitor's locker room which can be divided and used for other sports' visiting teams in the winter and spring.

The June Oblinger Shott Media Center, which houses a press room, two press conference areas, three radio rooms, a dark room and several storage rooms.

The outside of the facility also received a new look, making the entrance more inviting. Walkways and landscaping give the south and west sides a more appealing entrance for fans and teams.

Another addition to the facility is the turf and drainage system that was replaced in the summer of 2001 as Tech became the first collegiate football team to have a new state-of-the-art GreenTech ITM natural Bermuda grass sports field system. It provides excellent drainage with irrigation lines and a vacuum system that can handle up to 16 inches of rain an hour. In the winter of 2003-04, a heating system was installed to keep the grass at an optimum temperature during the winter months.

This innovative system is in place in just a handful of other stadiums in the world and makes Worsham Field one of the finest playing fields around.

### A WINNING TRADITION

On Sept. 22, 1994, Tech won its 100th game in Lane Stadium in memorable fashion before a national television audience on ESPN with a 34-6 win over rival West Virginia.

On Nov. 1, 2003, Tech upset No. 2 Miami 31-7 to pick up its 150th all-time win at Lane Stadium, marking the highest-ranked opponent the Hokies have ever defeated.

Tech's overall record at Lane Stadium is 196 wins, 69 losses and six ties in 47 years of play. The Hokies are 123-32-1 at home during Coach Frank Beamer's tenure at Virginia Tech and more impressively, are 105-18 in Blacksburg during the last 19 seasons.

Since joining the ACC prior to the 2004 season, Tech has accumulated a record of 46-7 at home,

### LANE STADIUM HISTORIC MILESTONES

	Date	Opponent	Result	Score
First Win at Lane Stadium	Oct. 2, 1965	William & Mary	W	9-7
First Televised Game	Oct. 29, 1966	Florida State	W	23-21
25th Win at Lane Stadium	Oct. 11, 1975	Florida State	W	13-10
50th Win at Lane Stadium	Oct. 3, 1981	Memphis State	W	17-13
First CBS Game	Sept. 18, 1982	Miami (Fla.)	L	8-14
First Night Game	Nov. 25, 1982	Virginia	W	21-14
First Game Under Coach Beamer	Sept. 12, 1987	Clemson	L	10-22
First Win Under Coach Beamer	Oct. 3, 1987	Navy	W	31-11
75th Win at Lane Stadium	Oct. 3, 1987	Navy	W	31-11
First ESPN Game	Nov. 24, 1990	Virginia	W	38-13
First BIG EAST Game	Sept. 26, 1992	West Virginia	L	7-16
First BIG EAST Win	Oct. 16, 1993	Temple	W	55-7
100th Win at Lane Stadium	Sept. 22, 1994	West Virginia	W	34-6
First Thursday Night Game	Sept. 22, 1994	West Virginia	W	34-6
Program's 1,000th Game	Sept. 4, 1999	James Madison	W	47-0
125th Win at Lane Stadium	Sept. 23, 1999	Clemson	W	31-11
First ESPN GameDay Appearance	Oct. 16, 1999	Syracuse	W	62-0
Frank Beamer's 100th Win at Tech	Sept. 1, 2001	Connecticut	W	52-10
Tech's 600th win	Sept. 6, 2003	James Madison	W	43-0
150th win at Lane Stadium	Nov. 1, 2003	Miami	W	31-7
First ACC Game and Win	Sept. 18, 2004	Duke	W	41-17
250th game at Lane Stadium	Nov. 6, 2008	Maryland	W	23-13

### Virginia Tech's all-time record at Lane Stadium: 196-69-6 (47 years)

Longest Winning Streak at Lane Stadium: 16 games

(first, 47-0, James Madison, 1999 - last, 34-20, Boston College, 2001)

### SERIES RECORDS

Following is a list of the 63 schools that Virginia Tech has faced in Lane Stadium and a breakdown of the Hokies' home record against those teams since the stadium opened in 1965.

	W	L	т	East Tennessee State	2	0	0	Miami (Ohio)	0	1	0	Temple	6	1	0
Akron	4	0	0	Florida A&M	1	0	0	Navy	1	0	0	Texas A&M	1	1	0
Alabama	0	1	0	Florida State	4	4	1	Nebraska	1	0	0	Tulane	2	0	0
Alabama-Birmingham	2	0	0	Furman	1	0	0	Northeastern	1	0	0	Tulsa	1	2	0
Appalachian State	4	0	0	George Washington	1	0	0	North Carolina	3	1	0	Vanderbilt	3	0	0
Arkansas State	4	0	0	Georgia Tech	3	1	0	North Carolina State	2	1	1	Villanova	3	0	0
Auburn	0	1	0	Houston	0	1	1	Ohio University	3	0	0	Virginia	14	6	1
Boston College	6	3	0	James Madison	6	1	0	Oklahoma State	1	0	0	VMI	5	2	0
Bowling Green	2	0	0	Kansas State	0	1	0	Pittsburgh	4	1	0	Wake Forest	5	4	0
Buffalo	1	0	0	Kent State	2	0	0	Richmond	8	1	0	West Virginia	11	6	1
Central Florida	2	0	0	Kentucky	2	3	0	Rhode Island	1	0	0	Western Kentucky	1	0	0
Central Michigan	1	0	0	Louisville	3	0	0	Rutgers	6	0	0	Western Michigan	2	0	0
Cincinnati	3	2	0	LSU	1	0	0	South Carolina	1	4	1	William & Mary	12	2	0
Clemson	2	6	0	Marshall	3	0	0	SMU	1	0	0	<b>,</b>			
Connecticut	2	0	0	Maryland	3	0	0	Southern Miss	4	2	0	Totals	196	69	6
Duke	6	0	0	Memphis State	2	1	0	SW Louisiana	1	0	0				
East Carolina	6	2	0	Miami (Fla.)	7	5	0	Syracuse	6	2	0	2012 home opponent	s in <b>bo</b> l	<b>d</b> typ	е

including a conference mark of 26-6. The Hokies went 32-9 at Lane Stadium/Worsham field while a member of the BIG EAST.

A large part of that impressive record is the home-field environment created by the fans as Lane Stadium has been sold out for 87 consecutive games entering the 2012 season, starting with the final home game of the 1998 season against Virginia.

### LANE AND WORSHAM

On Sept. 5, 1992, Worsham Field was officially dedicated in honor of Wes and Janet Worsham, longtime Hokie supporters from Kilmarnock, Va. The Worshams pledged \$1 million to the university's Second Century Campaign. The Campaign raised over \$18.6 million, almost \$1.7 million more than the original goal, thanks to the support of people like the Worshams.

The stadium is named for the late Edward H. Lane, a graduate of the university and a former member of the Board of Visitors. Lane headed an educational foundation project which raised more than \$3 million for the original construction. Lane's personal donation was the first received by the fund.

The original cost was \$3.5 million, compared with \$3.2 million spent for the addition on top of the east stands. The stadium's original capacity was 40,000, but the addition, completed in 1980, raised that number to 52,500. The relocation of bleacher seats dropped the total capacity to under 50,000.

Lane Stadium, featuring a modern lighting system and a seating capacity of 65,632 for this season after a new section of club seats have ben replaced on the west side, ranks as one of the nation's finest collegiate football facilities.

152

Before moving to Lane Stadium, Tech played its home games in Miles Stadium, which had a seating capacity of 17,000. The late Stuart K. Cassell proposed the new stadium as a part of a general plan for a number of new facilities for the school.

### THROUGH THE YEARS

Original construction of Lane Stadium began in April, 1964 and was completed four years later. The Hokies did not wait for completion, playing their first game in the stadium on Oct. 2, 1965. Tech defeated William and Mary, 9-7, that day with only the west stands and the center section of the east bleachers completed. Official dedication ceremonies took place Oct. 23 before a 22-14 win over Virginia.

Through the years, the stadium has seen several changes and renovations. In 1982, the lighting system was added to the facility. The system was first used in Tech's nationally televised 21-14 Thanksgiving Day victory over Virginia that season. The game was broadcast on WTBS and was the first-ever nationally televised game from Lane Stadium.

Prior to the 1989 season, Lane Stadium underwent further improvements. Tech received a donation of 16 flags with the "VT" logo for the stadium. Lane Stadium also received a new paint job which included the addition of maroon and orange stripes around the inner walls of the facility.

In 1991, a new scoreboard bearing BIG EAST Conference logos replaced the old scoreboard at the south end of the stadium, while a new auxiliary scoreboard was placed at the north end. In the spring of 1994, renovations were completed on seven lower sections of the east stands. Renovations included replacing concrete risers and the addition of wheelchair seating.

Before the 1994 season, plaques bearing retired jerseys of Tech heroes Bruce Smith, Carroll Dale, the late Frank Loria and Jim Pyne were added to the wall in the north end zone. With the addition of the north end zone seats, the four retired numbers now fly on flag poles above those stands.

In 2002, three more flags – those bearing the names and numbers of Frank Beamer, Michael Vick and Cornell Brown – were added, retiring their jerseys, but not their numbers. In 2006, a banner for center Jake Grove was added to that collection, as well as one for Corey Moore in 2009.

In 2008, banners were placed on both the east and west sides on beams honoring conference player of the year and national award honorees, including Bronko Nagurski Trophy and Lombardi Award winner Corey Moore and Outland Trophy honoree Bruce Smith.

Prior to the 1998 season, the oldest bleachers were replaced with new locust wood and the stands were waterproofed and top coated. On the east side, the roof on the former visitors' locker room was replaced along with the wooden bleachers in the three sections above the dressing room. Also, additional handicapped seating was added.

In addition to the seats in the north end zone constructed before the 1999 season, the interior block walls and concourse tunnels were sealcoated to match the exterior of Cassell Coliseum and the Merryman Center.

Before the 2000 season, a new scoreboard, complete with "Hokievision" was installed behind the north end zone bleachers.

The south end zone construction project eliminated the old wooden bleachers in that area. But the north end zone bleachers were expanded down to the field, adding close to 600 new, permanent seats to make the north end zone look similar to the new south end zone. This is where The Marching Virginians – one of Tech's two marching bands – sit. These moves cut the capacity to 53,662.

Prior to the 2000 season, approximately 3,000 permanent bleacher seats were added in the north end zone, and, prior to the 1999 season, 2,100 permanent seats were added in the same end zone. In 2003, permacaps were installed over all the wooden seats to enhance fan comfort.

The past seven years, fans saw new conference logos around the stadium as the Hokies made the move to the ACC prior to the 2004 season. In that time, the Hokies have won four conference titles.

VISIT HTTP://WWW.HOKIESPORTS.COM/FACILITIES.HTML TO SEE ALL OF VIRGINIA TECH'S ATHLETIC FACILITIES

# LANE STADIUM RECORDS

### TOP PERFORMANCES (1965-2011)

Best Record: 7-0, 1996 Worst Record: 0-3-1, 1969 Most Points Scored: Tech - 77 vs. Akron, 1995; Opponent - 49, Houston, 1974 Highest Combined Score: 104 pts., 77-27 win against Akron, 1995 Lowest Combined Score: 3 pts., 3-0 win against Villanova, 1967 Longest Run from Scrimmage: Tech - 82 yds., rb Phil Rogers vs. VMI, 1975; Opponent - 89 vds., rb Wes McFadden of Clemson, 1987 Longest Pass Completion: Tech - 91 yds., qb Steve Casey to wb Sidney Snell vs. VMI, 1979; Opponent - 97 yards, qb Tim Hasselbeck to wr Dedrick Dewalt, Boston College, 1999 Longest Interception Return: Tech - 98 yds., ilb Jamel Smith vs. Rutgers, 1998; Opponent - 99 yds., db Marcus Mauney of West Virginia, 1974 Longest Kickoff Return: Tech - 99 yds., Eddie Hunter vs. South Carolina, 1986; Opponent – 100 yds., Jimmy Stewart of Tulsa, 1976 Longest Punt Return: Tech - 95 yds., Frank Loria vs. Miami (Fla.), 1967; Opponent – 88 yds., Larry Carter of Kentucky, 1978 Longest Field Goal: Tech - 61 yds., Wayne Latimer vs. Florida State, 1975; Opponent - 56 yds., Kenny Stadlin of Virginia, 1984 Most Yards Rushing by an Individual: Tech - 253, Darren Evans vs. Maryland, 2008; Opponent - 241, Josh Harris of Wake Forest, 2010 Most Yards Rushing by a Team: Tech - 467, vs. William & Mary, 1985; Opponent - 441, Kentucky, 1974 Fewest Yards Rushing by a Team: Tech - minus 1, vs. Syracuse, 1987; Opponent - minus 28, Arkansas St., 1997 Most Yards Passing by an Individual: Tech - 527, Don Strock vs. Houston, 1972; Opponent - 498, Scott Milanovich of Maryland, 1993 Most Yards Passing by a Team: Tech - 527, vs. Houston, 1972; Opponent - 498, Maryland, 1993 Fewest Yards Passing by a Team: Tech - 11, vs. Richmond, 1975; Opponent - 15, Kentucky, 1974 Most Passing Attempts by an Individual: Tech - 53, Sean Glennon vs. Georgia Tech, 2006 and Don Strock vs. Houston, 1972; Opponent - 54, Dean May of Louisville, 1983 Most Passing Attempts by a Team: Tech - 54, vs. Georgia Tech, 2006; Opponent - 57, Appalachian State, 1982 and Maryland, 1993 Most Pass Completions by an Individual: Tech - 34, Don Strock vs. Houston, 1972; Opponent - 31, Byron Leftwich of Marshall, 2002 Most Pass Completions by a Team: Tech - 34, vs. Houston, 1972; Opponent - 36, Marshall, 2002 Most Pass Receptions by an Individual: Tech - 13, Nick Cullen vs. Southern Miss, 1990; Opponent - 13, Ron Sellers of Florida State, 1966 and Andre Callender of Boston College, 2007 Most Yards on Pass Receptions by an Individual: Tech - 194, Antonio Freeman vs. Temple, 1993; Opponent – 180, Herman Moore of Virginia, 1990 Most Total Offense by an Individual: Tech - 516 yds., Don Strock vs. Houston, 1972; Opponent - 516 yds., Scott Milanovich of Maryland, 1993 Most Total Offense by a Team: Tech - 641 yds., vs. Maryland, 1993; Opponent - 649 yds., Maryland, 1993 Most Combined Total Offense: 1,290 yds., Tech (641 yds.) vs. Maryland (649 yds.), 1993 Most Touchdowns by a Team: Tech - 11, vs. Akron, 1995; Opponent - 7, Houston, 1974 Most Points Scored by an Individual: Tech - 26, fb George Constantinides vs. Richmond, 1967; Opponent - 24, rb Mike Dingle of South Carolina, 1990 Most Rushing Touchdowns by an Individual: Tech - 4, five times (most recent: tb Ryan Williams vs. NC State, 2009); Opponent - 3, three times (most recent: rb Terrell Willis of Rutgers, 1993) Most Rushing Touchdowns by a Team: Tech - 8, vs. Akron, 1995; Opponent - 5, Kentucky, 1974 Most Touchdown Passes by an Individual: Tech – 4, three times (most recent: Bryan Randall vs. Florida A&M, 2004) Opponent - 4, three times (most recent: John Turman of Pittsburgh, 2000) Most Touchdown Passes by a Team: Tech - 5, vs. Temple, 1993; Opponent - 4, five times (most recent: Miami, 2011) Most Touchdown Receptions by an Individual:

Tech - 3, Antonio Freeman vs. Maryland, 1993;

Opponent - 3, two times (most recent: Larry Fitzgerald of Pittsburgh, 2002) Most Field Goals Made by an Individual: Tech - 6, Mickey Thomas vs. Vanderbilt, 1989; Opponent - 5, Rafael Garcia of Virginia, 1994

Most Points Kicking by an Individual: Tech – 18, Mickey Thomas vs. Vanderbilt, 1989; Opponent - 18, Rafael Garcia of Virginia, 1994 Most Interceptions by an Individual: Tech - 3, seven times (most recent: cb Anthony Midget vs. Miami, 1999); Opponent - 3, Aaron Beasley of West Virginia, 1994 Most Interceptions by a Team: Tech - 6, vs. Rutgers, 1998; Opponent - 5, Virginia, 1992 & 1994 Most Interception Yardage by an Individual: Tech - 182, fs Ashley Lee vs. Vanderbilt, 1983; Opponent - 99, db Marcus Mauney of West Virginia, 1974 Most Interception Yardage by a Team: Tech - 182, vs. Vanderbilt, 1983; Opponent - 107, by East Carolina, 1991 Most Punts by an Individual: Tech - 12, two times (most recent: Gene Fisher vs. Miami, 1967); Opponent - 13, Bill Rudison of Akron, 1989 and Matt Schulte of Ohio, 2007 Most Punt Returns by an Individual: Tech - 10, two times (most recent: Bo Campbell vs. Akron, 1989); Opponent - 7, Rahsaan Vanterpool of West Virginia, 1994 Most Punt Returns by a Team: Tech - 10, two times (most recent: vs. Akron, 1989); Opponent - 8, Houston, 1974 Most Punt Return Yardage by an Individual: Tech - 164, Antonio Freeman vs. Pittsburgh, 1994; Opponent - 127, Larry Carter of Kentucky, 1978 Most Punt Return Yardage by a Team: Tech - 164, vs. Pittsburgh, 1994; Opponent - 127, Kentucky, 1978 Most Kickoff Returns by an Individual: Tech - 6, Marcus Mickel vs. Clemson, 1989; Opponent - 6, four times (most recent: Tyrone Walker of Western Michigan, 2004) Most Kickoff Returns by a Team: Tech - 8, vs. Houston, 1974 and vs. Virginia, 1994; Opponent - 9, George Washington, 1966 and Maryland, 1993 Most Kickoff Return Yardage by an Individual: Tech - 214, Marcus Mickel vs. Clemson, 1989; Opponent - 142, Phil Mosser of William & Mary, 1971 Most Kickoff Return Yardage by a Team: Tech - 245, vs. South Carolina, 1973; Opponent - 189, Rutgers, 1993 Most First Downs: Tech - 35, vs. Wake Forest, 2010; Opponent - 34, William & Mary, 1971 Fewest First Downs: Tech - 3, vs. Miami (Fla.), 1967; Opponent - 5, Virginia, 2006 and Ohio, 2007 Most Fumbles: Tech - 11, vs. Tulsa, 1976; Opponent - 8, Richmond, 1975 Most Fumbles Lost: Tech - 5 vs. Tulsa, 1976; Opponent - 5, two times (most recent: Clemson, 1985) Most Combined Fumbles: 17, Tech (11) vs. Tulsa (6), 1976 Most Combined Fumbles Lost: 10, Tech (5) vs. Tulsa (5), 1976 Most Yards Penalized: Tech - 163 vs. Wake Forest, 1983; Opponent - 160, Miami (Fla.), 1992

Largest Crowd: 66,233, 40 times (most recent: vs. North Carolina, 2011) Smallest Crowd: 10,000, vs. VMI, 1977

### HALL OF FAME MUSEUM

Since the start of the 2008 football season, fans have had the opportunity to visit Virginia Tech's new Hall of Fame museum located on the west side of the football stadium. Covering two stories, the museum features all Hokie sports with galleries, display cases and interactive screens. Individual athletes honored include All-Americans,



Academic All-Americans and Tech's Hall of Fame members. Fans can review the history of Tech athletics through a photo timeline. The museum is open to the public Monday through Friday between 9 a.m., and 3 p.m. It is closed on weekends and on game days.

Duane Brown — 2011 AP All-Pro Second Team

TEXANE

Will Montgomery – starter for the Washington Redskins muuo

# HOKIES IN THE PROS

Kam Chancellor 2012 Pro Bowl selection

> Michael Vick — Four-time Pro Bowl selection



James Anderson





Jaymes Brooks



Duane Brown



156

Rashad Carmichael

HOKIES IN THE PROS
--------------------

These former Hokies either are/were members of a National Football League team or a United States Football League team, appearing in at least one game, or dressing on the active roster for a majority of the year, with the listed squad: (The 29 players in **bold** and pictured were active as of May 22, 2012)

Xavier Adibi Minnesota Vikings Houston Texans
James AndersonCarolina Panthers
Antonio Banks Minnesota Vikings
Ken Barefoot Washington Redskins
Chad Beasley Cleveland Browns
Tom Beasley Washington Redskins Pittsburgh Steelers
Cory Bird Indianapolis Colts
Andy BowlingAtlanta Falcons
Jarrett BoykinGreen Bay Packers
Jarrett BoykinGreen Bay Packers Gene BreenLos Angeles Rams Green Bay Packers Pittsburgh Steelers
Gene BreenLos Angeles Rams Green Bay Packers
Gene BreenLos Angeles Rams Green Bay Packers Pittsburgh Steelers
Gene BreenLos Angeles Rams Green Bay Packers Pittsburgh Steelers Jaymes BrooksGreen Bay Packers
Gene BreenLos Angeles Rams Green Bay Packers Pittsburgh Steelers Jaymes BrooksGreen Bay Packers Cornell BrownBaltimore Ravens

Roger Brown ...... New England Patriots New York Giants Phil Bryant ..... Philadelphia Eagles **Buffalo Bills** 

Kansas City Chiefs John Burke ......San Diego Chargers New York Jets

	-
Rashad Carmichael	Houston Texans
Keion Carpenter	Atlanta Falcons Buffalo Bills
Al Chamblee	Tampa Bay Buccaneers
Kam Chancellor	Seattle Seahawks
Ike Charlton	New York Giants Jacksonville Jaguars

Seattle Seahawks

New England Patriots

Eugene Chung Indianapolis Colts Jacksonville Jaguars New England Patriots
David ClowneyBuffalo Bills Carolina Panthers New York Jets
Danny Coale Dallas Cowboys
Billy ConatyDallas Cowboys Buffalo Bills
John Cowne Washington Redskins
Ray CrittendenSan Diego Chargers New England Patriots
Carroll Dale Minnesota Vikings Green Bay Packers Los Angeles Rams
André DavisHouston Texans Buffalo Bills New England Patriots Cleveland Browns
Anthony DavisSt. Louis Rams Tampa Bay Buccaneers
Jim DavisJacksonville Jaguars
Blake DeChristopherArizona Cardinals
Gennaro DiNapoliDallas Cowboys Tennessee Titans Oakland Raiders
Tyronne DrakefordWashington Redskins New Orleans Saints San Francisco 49ers
Jim Druckenmiller San Francisco 49ers
Doug EaslickMiami Dolphins
Bill Ellenbogen New York Giants
Chris EllisBuffalo Bills

5 5	San Francisco 49ers
Darren Evans	Indianapolis Colts
Mike Faulkner	New York Jets
Mickey Fitzgerald	New York Giants Atlanta Falcons
Brandon Flowers	Kansas City Chiefs
Antonio Freeman	Green Bay Packers Philadelphia Eagles



Kam Chancellor



David Clowney



Danny Coale



Blake DeChristopher



Darren Evans



2012 VIRGINIA TECH FOOTBALL



Brandon Flowers



Shayne Graham

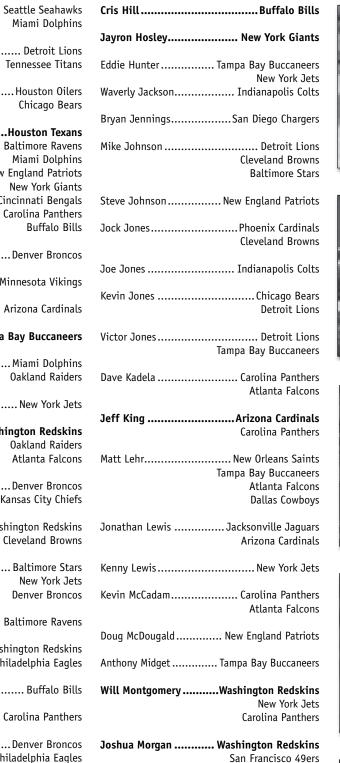


Cody Grimm



DeAngelo Hall

Brandon Frye Seattle Seahawks	
Miami Dolphins	
Vincent Fuller Detroit Lions Tennessee Titans	
Will Furrer Houston Oilers Chicago Bears	
Shayne GrahamBouston Texans Baltimore Ravens Miami Dolphins New England Patriots New York Giants Cincinnati Bengals Carolina Panthers	
Buffalo Bills	
John GranbyDenver Broncos	
Torrian Gray Minnesota Vikings	
Eric Green Arizona Cardinals	
Cody GrimmTampa Bay Buccaneers	
Jake Grove Miami Dolphins Oakland Raiders	
Jay HagoodNew York Jets	
<b>DeAngelo Hall Washington Redskins</b> Oakland Raiders Atlanta Falcons	
Ricky Hall Denver Broncos Kansas City Chiefs	
Justin Hamilton Washington Redskins Cleveland Browns	
Billy HardeeBaltimore Stars New York Jets Denver Broncos	
Justin Harper Baltimore Ravens	
Victor "Macho" Harris Washington Redskins Philadelphia Eagles	
Waddey HarveyBuffalo Bills	
Michael Hawkes Carolina Panthers	
Vaughn HebronDenver Broncos Philadelphia Eagles	







Cris Hill



Jayron Hosley



Jeff King



Will Montgomery



Joshua Morgan

# HOKIES IN THE PROS

Shawn Scales ..... Pittsburgh Steelers

Bob Schweickert ..... New York Jets

Mike Shaw ..... Pittsburgh Maulers Dave Smigelsky..... Washington Redskins

San Francisco 49ers

Atlanta Falcons

Ν		$\land \bigcirc \bigcirc$
	Bruce Smith	Washington Redskins Buffalo Bills
	Derek Smith	Washington Redskins
	Gary Smith	Cincinnati Bengals
	Nick Sorensen	Cleveland Browns Jacksonville Jaguars St. Louis Rams
	Bryan Still	Atlanta Falcons San Diego Chargers
	Shyrone Stith	Indianapolis Colts Jacksonville Jaguars
	Don Strock	Cleveland Browns Miami Dolphins
	Lee Suggs	Miami Dolphins Cleveland Browns
	Darryl Tapp	Philadelphia Eagles Seattle Seahawks
	Ben Taylor	Green Bay Packers Cleveland Browns
	Tyrod Taylor	Baltimore Ravens
	Mark Udinski	Pittsburgh Maulers
	Dwight Vick	Baltimore Ravens
	Marcus Vick	Miami Dolphins
	Michael Vick	Philadelphia Eagles Atlanta Falcons
	Ed Wang	Oakland Raiders Buffalo Bills
	T.J. Washington	Carolina Panthers
	Todd Washington	Houston Texans Tampa Bay Buccaneers
	Ronyell Whitaker	Minnesota Vikings Tampa Bay Buccaneers
	Eddie Whitley	Dallas Cowboys
	Garnell Wilds	Carolina Panthers Washington Redskins
	Ernest Wilford	Jacksonville Jaguars Miami Dolphins
	Jimmy Williams	Atlanta Falcons
	Ryan Williams	Arizona Cardinals
	David Wilson	New York Giants
	Jason Worilds	Pittsburgh Steelers



Ed Wang



Eddie Whitley



Ryan Williams



David Wilson



Jason Worilds

75	Corey Moore Miami Dolphins Buffalo Bills
Tal	Buzz Nutter Baltimore Colts Pittsburgh Steelers
1	Don OakesBoston (N.E.) Patriots Philadelphia Eagles
Iton Powell	Ken OxendineAtlanta Falcons
	Tony PaigeMiami Dolphins Detroit Lions New York Jets
1	Jesse Penn Dallas Cowboys
2,2	Willie Pile Dallas Cowboys Kansas City Chiefs
100	Carlton PowellAtlanta Falcons
N.	George Preas Baltimore Colts
die Royal	Pierson PrioleauNew Orleans Saints Jacksonville Jaguars Washington Redskins Buffalo Bills San Francisco 49ers
1	David Pugh Indianapolis Colts
14	Jim Pyne Philadelphia Eagles Cleveland Browns Detroit Lions Tampa Bay Buccaneers
arryl Tapp	Rick RazzanoCincinnati Bengals
	Bill Renner Green Bay Packers
6-2A	Jimmy Richards New York Jets
¥	George RobertsAtlanta Falcons San Diego Chargers Miami Dolphins
2	Aaron Rouse New York Giants Green Bay Packers
64	Eddie Royal San Diego Chargers Denver Broncos
rod Taylor	Damien Russell San Francisco 49ers
A STATE	Ricky Scales Houston Oilers



Carl





Tyr



Andre Smith ..... Chicago Bears

2012 VIRGINIA TECH FOOTBALL



# HOKIES IN THE NFL DRAFT

Year	Player	Pos.	Round	Pick	Overall	Team	Year	Player	Pos.	Round	Pick	Overall	Team
1937	Herman "Foots" Dickerson	В	7	3	63	Chicago Cardinals	1998	Ken Oxendine	FB	7	12	201	Atlanta
1944	John Maskas	Т	14	11	142	Boston *	1998	Marcus Parker	RB	7	13	202	Cincinnati
1948	Frank Ballard	G	15		95	Buffalo (AAFC)	1999	Pierson Prioleau	S	4	15	110	San Francisco
1951	Sterling Wingo	В	28	9	337	L.A. Rams	1999	Derek Smith	0T	5	32	165	Washington
1953	Madison "Buzz" Nutter	C T	12	3	136	Washington	2000	John Engelberger	DT	2	4	35	San Francisco
1954 1955	Tom Hughes George Preas	G	25 5	11 2	300 51	Cleveland Baltimore	2000 2000	Ike Charlton Corey Moore	CB LB	2 3	21 27	52 89	Seattle Buffalo
1955	Johnny Dean	B	7	9	82	San Francisco	2000	Anthony Midget	CB	5	5	134	Atlanta
1955	Howie Wright	B	, 21	1	242	Chicago Cardinals	2000	Shyrone Stith	RB	7	37	243	Jacksonville
1955	Jim Locke	T	27	2	315	Baltimore	2001	Michael Vick	QB	1	1	1	Atlanta
1955	Tom Petty	Е	30	2	351	Washington	2001	Cory Bird	S	3	29	91	Indianapolis
1957	Bob Wolfenden	В	13	2	147	L.A. Rams	2001	Matt Lehr	0G	5	6	137	Dallas
1957	Hilmer Olson	С	16	10	191	Detroit	2002	André Davis	WR	2	15	47	Cleveland
1957	Tom Datzell	Т	22	11	264	Chicago Bears	2002	Ben Taylor	LB	4	13	111	Cleveland
1958	Russ Moon	T	24	4	281	Chicago Bears	2002	Kevin McCadam	SS	5	13	148	Atlanta
1959	Jim Burks Carroll Dale	T E	26	2 2	302	Philadelphia	2002 2002	David Pugh Bab Slowikowski	DT TE	6 6	10 39	182 211	Indianapolis Dallas
1960 1961	Don Oakes	T	8 3	2 14	26 42	L.A. Rams # Philadelphia ‡	2002	Bob Slowikowski Chad Beasley	DT	7	59 7	211	Minnesota
1961	Mike Zeno	G	16	4	214	L.A. Rams @	2002	Derrius Monroe	DE	, 7	, 13	224	New Orleans
1961	Bernie Vishneski	T	16	11	221	N.Y. Giants	2002	Jarrett Ferguson	FB	7	40	251	Buffalo
1963	Gene Breen	Т	15	14	210	Green Bay ^	2003	Lee Suggs	RB	4	18	115	Cleveland
1964	Jake Adams	Ε	13	9	177	St. Louis §	2003	Willie Pile	FS	7	38	252	Kansas City
1965	Bob Schweickert	В	3	1	29	San Francisco †	2004	DeAngelo Hall	DB	1	8	8	Atlanta
1965	Sonny Utz	FB	6	5	75	Dallas ‡‡	2004	Kevin Jones	RB	1	30	30	Detroit
1967	Andy Bowling	LB	4	25	105	St. Louis	2004	Jake Grove	C	2	13	45	Oakland
1967	Tommy Francisco	HB	14	6	347	Denver	2004	Ernest Wilford	WR	4	24	120	Jacksonville
1967 1968	Donnie Bruce Ken Barefoot	G TE	16 5	16 2	409 113	Oakland Washington	2004 2005	Nathaniel Adibi Eric Green	DE DB	5 3	13 11	145 75	Pittsburgh Arizona
1968	Jim Richards	DB	с 8	18	210	N.Y. Jets	2005	Vincent Fuller	S	5 4	7	108	Tennessee
1969	Jim "Waddey" Harvey	T	8	10	183	Buffalo	2005	Jon Dunn	0T	4	7	217	Cleveland
1969	Rick Piland	G	13	24	335	Kansas City	2006	Jimmy Williams	DB	2	5	37	Atlanta
1970	Ken Edwards	RB	6	4	134	Buffalo	2006	Darryl Tapp	DE	2	31	63	Seattle
1971	Jack Simcsak	Р	17	9	425	Denver	2006	James Anderson	LB	3	24	88	Carolina
1973	Don Strock	QB	5	7	111	Miami	2006	Jeff King	TE	5	23	155	Carolina
1975	Ricky Scales	WR	13	15	327	Houston	2006	Jonathan Lewis	DT	6	8	177	Arizona
1975	Ken Lambert	DB	16	12	402	Houston	2006	Justin Hamilton	DB	7	14	222	Cleveland
1976 1977	Phil Rogers Tom Beasley	RB DT	7 3	21 4	203 60	St. Louis Pittsburgh	2006 2006	Jimmy Martin Will Montgomery	OT OL	7 7	19 26	227 234	San Diego Carolina
1977	Doug McDougald	DE	5	4 14	124	New England	2000	Cedric Humes	RB	7	32	234	Pittsburgh
1980	Kenny Lewis	RB	5	15	125	Oakland	2007	Aaron Rouse	S	3	26	89	Green Bay
1982	Robert Brown	LB	4	15	98	Green Bay	2007	David Clowney	WR	5	20	157	Green Bay
1984	Mike Johnson	LB	1	S	upplemental	Cleveland	2007	Brandon Frye	0T	5	26	163	Houston
1984	Tony Paige	FB	6	9	149	N.Y. Jets	2008	Duane Brown	OT	1	26	26	Houston
1985	Bruce Smith	DE	1	1	1	Buffalo	2008	Brandon Flowers	DB	2	4	35	Kansas City
1985	Jesse Penn	LB	2	16	44	Dallas	2008	Eddie Royal	WR	2	11	42	Denver
1985	Ashley Lee Joe Jones	DB TE	8 10	5 18	201 270	Atlanta Dallas	2008 2008	Chris Ellis Xavier Adibi	DE LB	3 4	9 19	72 118	Buffalo Houston
1985 1985	Al Young ++	DB	10	10	299	N.Y. Giants	2008	Carlton Powell	DT	4	19	118	Denver
1987	Eddie Hunter	RB	8	1	196	N.Y. Jets	2008	Josh Morgan	WR	6	8	174	San Francisco
1987	Curtis Taliaferro	LB	8	13	208	Atlanta	2008	Justin Harper	WR	7	8	215	Baltimore
1988	Steve Johnson	TE	6	17	154	New England	2009	Victor "Macho" Harris	DB	5	21	157	Philadelphia
1988	Carter Wiley	DB	12	1	306	Atlanta	2010	Jason Worilds	DE	2	20	52	Pittsburgh
1988	Victor Jones	LB	12	5	310	Tampa Bay	2010	Kam Chancellor	FS	5	2	133	Seattle
1990	Jock Jones	LB	8	19	212	Cleveland	2010	Ed Wang	OT	5	9	140	Buffalo
1990	Roger Brown	DB	8	22	215	Green Bay	2010	Brent Bowden	Р	6	3	172	Tampa Bay
1991 1992	Al Chamblee Eugene Chung	LB OT	12 1	8 13	314 13	Tampa Bay New England	2010 2011	Cody Grimm Ryan Williams	LB RB	7 2	4 6	211 38	Tampa Bay Arizona
1992	Will Furrer	QB	4	23	107	Chicago	2011	Rashad Carmichael	CB	4	30	127	Houston
1992	Damien Russell	DB	6	11	151	San Francisco	2011	Tyrod Taylor	QB	6	15	180	Baltimore
1992	William Boatwright	G	7	19	187	Philadelphia	2012	David Wilson	RB	1	32	32	N.Y. Giants
1992	John Granby	DB	12	26	334	Denver	2012	Jayron Hosley	CB	3	31	94	N.Y. Giants
1994	Tyronne Drakeford	СВ	2	33	62	San Francisco	2012	Danny Coale	WR	5	17	152	Dallas
1994	John Burke	TE	4	18	121	New England							
1994	Jim Pyne	С	7	6	200	Tampa Bay							
1995	Antonio Freeman	WR	3	26	90	Green Bay				-		he All-Amei	rica Football Conference (AAFC) in the
1995 1996	Ken Brown Bryan Still	LB WR	4 2	26 11	124 41	Denver San Diego		n round with the 74th ov was also drafted by the				the AFI ;-	1960
1996	J.C. Price	DT	2	27	41 88	Carolina				-			2 21st round of the 1961 draft.
1997	Jim Druckenmiller	QB	1	26	26	San Francisco		, ,		-			fourth round of the 1961 draft.
1997	Torrian Gray	S	2	19	49	Minnesota							the 16th round of the 1963 draft.
1997	Antonio Banks	СВ	4	17	113	Minnesota	§ Ada	ms was also drafted by t	he Kansa	s City frai	nchise d	of the AFL	in the 12th round of the 1964 draft.
1997	Cornell Brown	DE	6	31	194	Baltimore							the fourth round of the 1965 draft.
1998	Todd Washington	C	4	12	104	Tampa Bay					he AFL	in the 13th	n round of the 1965 draft.
1998	Gennaro DiNapoli	G	4	17	109	Oakland	I TT YOU	ng only played basketbal	ı ac virgii	niu iech.			

2012 VIRGINIA TECH FOOTBALL

# SUPER BOWL AND PRO BOWL HOKIES

### TECH PLAYERS IN THE SUPER BOWL

Name	Pos.	Team	– Super Bowl	Champion	
Tom Beasley	DT	Pittsburgh	XIII	Yes	
		Pittsburgh	XIV	Yes	
Cornell Brown	LB	Baltimore	XXXV	Yes	
Roger Brown	СВ	New York Giants	XXV	Yes	
John Burke	TE	New England	XXXI	No	
Carroll Dale	WR	Green Bay	I	Yes	
		Green Bay	II	Yes	
		Minnesota	VIII	No	
Tyronne Drakeford	СВ	San Francisco	XXIX	Yes	
Chris Ellis	DE	Pittsburgh	XLV *	No	
Antonio Freeman	WR	Green Bay	XXXI	Yes	
		Green Bay	XXXII	No	
Eric Green	СВ	Arizona	XLIII *	No	
Vaughn Hebron	RB	Denver	XXXII	Yes	
		Denver	XXXIII	Yes	
Ken Oxendine	RB	Atlanta	XXXIII	No	
Pierson Prioleau	S	New Orleans	XLIV	Yes	
Rick Razzano	LB	Cincinnati	XVI	No	
Jim Richards	S	New York Jets	III	Yes	
Bruce Smith	DE	Buffalo	XXV	No	
		Buffalo	XXVI	No	
		Buffalo	XXVII	No	
		Buffalo	XXVIII	No	
Nick Sorensen	S	St. Louis	XXXVI	No	
Don Strock	QB	Miami	XVII	No	
		Miami	XIX	No	
Todd Washington	0L	Tampa Bay	XXXVII	Yes	
Jason Worilds	OLB	Pittsburgh	XLV *	No	

Name	Pos.	Team	Year
Kam Chancellor	S	Seattle	2012
Carroll Dale	WR	Green Bay	1969
		Green Bay	1970
		Green Bay	1971
Antonio Freeman	WR	Green Bay	1999
Shayne Graham	РК	Cincinnati	2005
DeAngelo Hall	СВ	Atlanta	2005
		Atlanta	2006
		Washington	2010
Mike Johnson	LB	Cleveland	1991
Buzz Nutter	С	Pittsburgh	1963
Don Oakes	Т	Boston	1968
Bruce Smith	DE	Buffalo	1988
		Buffalo	1989
		Buffalo	1990
		Buffalo	1991
		Buffalo	1993
		Buffalo	1994
		Buffalo	1995
		Buffalo	1996
		Buffalo	1997
		Buffalo	1998
		Buffalo	1999
Michael Vick	QB	Atlanta	2002*
		Atlanta	2004
		Atlanta	2005
		Philadelphia	2010

HOKIES IN THE PRO BOWL

\* was voted to the Pro Bowl, but did not participate due to injury.

\* was not on the active roster for the game

# $\mathsf{PRIDE}\,\mathsf{AND}\,\mathsf{JOY}\,\mathsf{of}\,\mathsf{virginia}\,\mathsf{tech}\,\mathsf{football}$

Special teams are an integral part of Hokie football and one of the units is called "Pride and Joy." These NFL players and Tech support staff are also a source of pride and joy due to their commitment to Virginia Tech on and off the field. Virginia Tech has a prominent display in the Hall of Legends in the Merryman Athletic Center to honor such former players.

John Engelberger was a dominating defensive end who went from walk-on, to four-year starter at Tech, to second-round NFL Draft pick, earning All-America honors and his college degree along the way.

Waddey Harvey was a standout who started three seasons at defensive tackle and won the coveted Williams Award for leadership and character before joining the Buffalo Bills. Frank and Cheryl Beamer sponsored Harvey for recognition on the Pride and Joy display.

Before starting an NFL career, Jim Pyne, a powerful center in the early 1990s, started 41 games and allowed just one sack in over 2,700 snaps on his way to becoming the Hokies' first unanimous All-American.

Michael Vick was an electrifying quarterback who made a lasting impact on college football

while helping Virginia Tech to a national championship game and back-to-back 11-1 seasons before becoming the top NFL Draft pick in 2001.

A two-time All-American, Cornell Brown became the first Virginia Tech football player to gain consensus All-America honors as a junior when he was named to five first teams in 1995. He was selected National Defensive Player of the Year by Football News in 1995.

Lester Karlin is a veteran member of the Virginia Tech staff who made his first contribution to Hokie athletics as a student assistant in the football equipment room from 1971-73 and now as the equipment manager since 1978.

Pierson Prioleau saw action on more than 2,000 plays at rover and on special teams, while starting 36 consecutive games for the Hokies from 1995 through 1998. A two-time first-team All-BIG EAST selection and a *Sporting News* All-America pick in 1997, he also excelled in the weight room, where he held every record for his position. After helping Tech to two bowl championships, Prioleau began a productive NFL career that included a Super Bowl title

with New Orleans in 2010.

Mickey Fitzgerald was a bruising tight end and fullback at Virginia Tech in the late 1970s who earned the nickname "The Incredible Hulk" with his physical style of play. In 1977, Fitzgerald became the first Tech back of the modern era to rush for over 100 yards in each of his first four starts as a running back.

Shayne Graham is a local product out of Dublin, Va., who earned All-BIG EAST honors as a place-kicker. He helped lead the Hokies to the 1999 National Championship game, kicking a game-winner as time expired to beat West Virginia and keep the perfect season alive. He went on to become one of the most accurate kickers in NFL history.

Nick Cullen played in 35 games as a wide receiver over a four-year career from 1987-1990 for the Hokies. In his senior season, he flourished, catching 37 passes for 568 yards and three touchdowns, including 13 passes in a single game against Southern Miss, which still stands as a school record for most receptions in a single game.

# ATLANTIC COAST CONFERENCE

Blake DeChristopher won the Jacobs Blocking Trophy in 2011, given to the top blocker in the conference.



# ACC TRADITION OF EXCELLENCE

### Mailing:

P.O. Drawer ACC Greensboro, NC 27417-6724 **Shipping:** 4512 Weybridge Lane Greensboro, NC 27407 Administrative Phone: (336) 854-8787 Fax: (336) 316-6097

Communications and Advanced Media Phone: (336) 851-6062 Fax: (336) 854-8797

### DIRECTORY

Commissioner .....John D. Swofford Executive Assistant to the Commissioner .....Cecelia DiAmico

### **Associate Commissioners**

Jeff Elliott - Finance & Administration Nora Lynn Finch - Women's Basketball Operations & SWA Mike Finn - Football Communications Karl Hicks - Men's Basketball Operations Michael Kelly - Communications/Broadcasting & Football Operations Brad Hostetter - Compliance & Governance/HR Brian A. Morrison - Men's Basketball Communications Amy Yakola - Public Relations & Marketing

### **Assistant Commissioners**

Lindsey Babcock - Compliance and Governance W. Scott McBurney - Advanced Media Kris W. Pierce - Championships

Football Officials, Coordinator	-
Men's Basketball Officials, Coordinator	John Clougherty
Women's Basketball Officials, Coordinator	Charlene Curtis
Director of Business Operations	Lynne Herndon
Director of Information Systems	
Director, Men's Basketball Operations	Kathy C. Hunt
Dir. of Student-Athlete Programs & Compliance	Shamaree Brown
Director, Women's Basketball Operations	Brad Hecker
Associate Director, Championships	Lee Butler
Associate Director, Advanced Media	
Associate Director, Football Operations	Allison Doughty
Associate Director, Communications	Steve Phillips
Associate Director, Technology and Operations	Ben Tario
Assistant Director, Championships	Donald Moore
Assistant Director, Public Relations & Marketing	Charlotte Zoller
Assistant Director, Women's Basketball & SWA	Georgia Davis
Website Coordinator	Heather C. Hirschman

### Administrative Assistants

Susan Anthony - Administration/Business Jennie Barrett - Championships Barb Dery - Communications/Public Relations & Marketing Tracey Haith - Student-Athlete Welfare/Compliance & Governance/HR Karrie B. Tilley - Men's Basketball Operations/Officiating Emily Watkins - Office Coordinator/Desktop Publishing

### Interns

162

Seth Barwick - Compliance & Student-Athlete Programs George Lane - Communications Beth Mechum - Website Gretchen Miller - Championships Shane Vaassen - Public Relations & Marketing

### ACC ATLANTIC DIVISION

Boston College Clemson Florida State Maryland NC State Wake Forest

### ACC COASTAL DIVISION

Duke Georgia Tech Miami North Carolina Virginia Virginia Tech

### HOKIE FOOTBALL IN THE ACC

2004: 10-3, 7-1 ACC (ACC Champions; Beamer COY) First Team Brandon Pace, PK Bryan Randall, QB (POY; Offensive POY) Darryl Tapp, DE Jimmy Williams, DB Second Team Jim Davis, DT Jon Dunn, OT Jeff King, TE Honorable Mention Vincent Fuller, DB Jonathan Lewis, DT Jimmy Martin, OT Will Montgomery, C

### 2005: 11-2, 7-1 ACC

(Coastal Division Champions; Beamer COY) First Team Will Montgomery, C Jason Murphy, OG Darryl Tapp, DE Marcus Vick, QB Jimmy Williams, DB Second Team Vince Hall, LB Jeff King, TE Jonathan Lewis, DT Jimmy Martin, OT Honorable Mention Brandon Pace, PK

### 2006: 10-3, 6-2 ACC

First Team Brandon Flowers, DB Vince Hall, LB Branden Ore, TB Second Team Xavier Adibi, LB Duane Brown, OT Brandon Pace, PK Eddie Royal, Spec.

### 2007: 11-3, 7-1 ACC

(ACC Champions) First Team Xavier Adibi, LB Chris Ellis, DE Victor "Macho" Harris, DB Eddie Royal, Spec. Second Team Barry Booker, DT Duane Brown, OT Brandon Flowers, DB Honorable Mention Vince Hall, LB D.J. Parker, DB Carlton Powell, DT

### 2008: 10-4, 5-3 ACC

(ACC Champions) First Team Victor "Macho" Harris, DB Second Team Darren Evans, RB Sergio Render, OG Orion Martin, DE Jason Worilds, DE Honorable Mention Dustin Keys, PK

### 2009: 10-3, 6-2 ACC

First Team Ryan Williams, RB (Rookie) Cody Grimm, LB Matt Waldron, PK Brent Bowden, P Second Team Greg Boone, TE Ed Wang, OT Sergio Render, OG Jason Worilds, DE Kam Chancellor, S Honorable Mention Blake DeChristopher, OT Beau Warren, C Rashad Carmichael, CB

### 2010: 11-3, 8-0 ACC

(ACC Champions) First Team Tyrod Taylor, QB (Player of the Year, Offensive Player of the Year) Chris Hazley, PK Jayron Hosley, CB Second Team Blake DeChristopher, OT Jaymes Brooks, OT David Wilson, SP Steven Friday, DE John Graves, DT Bruce Tyalor, LB Davon Morgan, S Brian Saunders, P Honorable Mention Beau Warren, C Andre Smith, TE

### 2011: 11-3, 7-1 ACC

(Coastal Division Champions) First Team Blake DeChristopher, OT (Jacobs Award for outstanding blocker) David Wilson, TB (Player of the Year, Offensive Player of the Year) Second Team Jaymes Brooks, OG Logan Thomas, QB Kyle Fuller, DB Eddie Whitley, DB Honorable Mention J.R. Collins, DE Antone Exum, DB Cody Journell, PK Greg Nosal, OG Bruce Taylor, LB

# ACC STANDINGS & HONORS

### 2011

## ALL-ACC FOOTBALL TEAM

As voted by the Atlantic Coast Sports Media Association

UFFENSE			
	First Team	Second Team	
Wide Receiver	Sammy Watkins, Fr., Clemson (86)	Dwight Jones, Sr., North Carolina (58)	
	Chris Givens, Jr., Wake Forest (69)	Conner Vernon, Jr., Duke (34)	
Tight End	Dwayne Allen, Jr., Clemson (78)	George Bryan, Sr., NC State (29)	
Tackle	Blake DeChristopher, Sr., Virginia Tech (86)	Oday Aboushi, Jr., Virginia (43)	
	Zebrie Sanders, Sr., Florida State (46)	James Hurst, So., North Carolina (30)	
Guard	Austin Pasztor, Sr., Virginia (49)	Jaymes Brooks, Sr., Virginia Tech (35)	
	Omoregie Uzzi, Jr., Georgia Tech (45)	Jonathan Cooper, Jr., North Carolina (31)	
		Joe Looney, Sr., Wake Forest (31)	
Center	Dalton Freeman, Jr., Clemson (44)	Tyler Horn, Sr., Miami (32)	
Quarterback	Tajh Boyd, So., Clemson (71)	Logan Thomas, So., Virginia Tech (49)	
Running Back	David Wilson, Jr., Virginia Tech (90)*	Lamar Miller, So., Miami (62)	
	Giovani Bernard, Fr., North Carolina (66)	Andre Ellington, Jr., Clemson (26)	
Kicker	Dustin Hopkins, Jr., Florida State (76)	Chandler Catanzaro, So., Clemson (37)	
Specialist	T.J. Graham, Sr., NC State (45)	Sammy Watkins, Fr., Clemson (33)	

### Honorable Mention (10 points or more)

Cooper Helfet, TE, Duke (25); Landon Walker, OT, Clemson (29); Phillip Price, OT, Clemson (12); Greg Nosal, G, Virginia Tech; (10); Anthony Mihota, C, Virginia (21); Perry Jones, RB, Virginia (16); Cody Journell, PK, Virginia Tech (10); Greg Reid, SP, Florida State (27); T.J. Thorpe, North Carolina (22).

### DEFENSE

OFFERICE

	First Team
Defensive End	Andre Branch, Sr., Clemson (79)
	Quinton Coples, Sr., North Carolina (64)
Defensive Tackle	Joe Vellano, Jr., Maryland (68)
	Matt Conrath, Sr., Virginia (55)
Linebacker	Luke Kuechly, Jr., Boston College (90)*
	Sean Spence, Sr., Miami (82)
	Zach Brown, Sr., North Carolina (48)
Cornerback	David Amerson, So., NC State (86)
	Chase Minnifield, Sr., Virginia (47)
Safety	Matt Daniels, Sr., Duke (80)
	Josh Bush, Sr., Wake Forest (41)
Punter	Shawn Powell, Sr., Florida State (85)

### Honorable Mention (10 points or more)

J.R. Collins, DE, Virginia Tech (17); Bjoern Werner, DE, Florida State (13); Everett Dawkins, DT, Florida State (18); Tydreke Powell, DT, North Carolina (17); Nigel Bradham, LB, Florida State (20); Audie Cole, LB, NC State (19); Jeremiah Attaochu, LB, Georgia Tech (16); Bruce Taylor, LB, Virginia Tech (11); Demetrius Hartsfield, LB, Maryland (11); Merrill Noel, CB, Wake Forest (30); Brandan Bishop, S, NC State (19); Rodney McLeod, S, Virginia (17); Antone Exum, S, Virginia Tech (15); Earl Wolff, S, NC State (12); Dawson Zimmerman, P, Clemson (15).

\*Ilnanimous selection

### 2011-12 ACC BOWL RESULTS

Date	Bowl
Dec. 26	Advocare V100 Independence
Dec. 27	Belk
Dec. 29	Champs Sports
Dec. 30	Franklin American Mortgage Music City
Dec. 31	Hyundai Sun
Dec. 31	Chick-fil-A
Jan. 3	Allstate Sugar
Jan. 4	Discover Orange

Site Shreveport, La. Charlotte, N.C. Orlando, Fla. Nashville, Tenn. El Paso, Texas Atlanta, Ga. New Orleans, La. Miami Gardens, Fla.

Second Team

Brandon Jenkins, Jr., Florida State (51)

James Gayle, So., Virginia Tech (25)

Brandon Thompson, Sr., Clemson (43) Nikita Whitlock, So., Wake Forest (30)

Terrell Manning, Jr., NC State (44) Julian Burnett, Jr., Georgia Tech (34)

Steve Greer, Jr., Virginia (23) Jayron Hosley, Jr., Virginia Tech (36) Kyle Fuller, So., Virginia Tech (33) Eddie Whitley, Sr., Virginia Tech (33) Lamarcus Joyner, So., Florida State (23)

Alex King, Sr., Duke (22)

### Score

Missouri (8-5) 41 vs. North Carolina (7-6) 24 Louisville (7-6) 24 vs.N C State (8-5) 31 Florida State (9-4) 18 vs. Notre Dame (8-5) 14 Mississippi State (7-6) 23 vs. Wake Forest (6-7) 17 Georgia Tech (8-5) 27 vs. Utah (8-5) 30 (ot) Virginia (8-5) 24 vs. Auburn (8-5) 43 Michigan (11-2) 23 vs. Virginia Tech (11-3) 20 (ot) West Virginia (10-3) 70 vs. Clemson (10-4) 33



### 2011 INDIVIDUAL AWARDS

PLAYER OF THE YEAR:

David Wilson, Virginia Tech OFFENSIVE PLAYER OF THE YEAR: David Wilson, Virginia Tech DEFENSIVE PLAYER OF THE YEAR: Luke Kuechly, Boston College COACH OF THE YEAR: Mike London, Virginia JACOBS BLOCKING TROPHY: Blake DeChristopher, Virginia Tech OFFENSIVE ROOKIE OF THE YEAR: Sammy Watkins, Clemson

DEFENSIVE ROOKIE OF THE YEAR: Merrill Noel, Wake Forest

### FINAL STANDINGS

### ATLANTIC DIVISION

School	ACC	0verall
Clemson	6-2	10-4
Florida State	5-3	9-4
Wake Forest	5-3	6-7
NC State	4-4	8-5
Boston College	3-5	4-8
Maryland	1-7	2-10

COASTAL DIVISION					
School	ACC	Overall			
Virginia Tech	7-1	11-3			
Georgia Tech	5-3	8-5			
Virginia	5-3	8-5			
North Carolina	3-5	7-6			
Miami	3-5	6-6			
Duke	1-7	3-9			

# 2012 COMPOSITE SCHEDULE

The following list contains schedules of all Virginia Tech opponents, both conference and non-conference. ACC schools Wake Forest, Maryland and NC State are included, though Tech does not play those teams during the regular season in 2012.

Friday, August 31, 2012 Tennessee vs. NC State Chick-fil-A Kickoff Georgia Dome, Atlanta, Ga.

Saturday, September 1, 2012 Auburn vs. Clemson Chick-fil-A Kickoff Georgia Dome, Atlanta, Ga. Miami at Boston College Florida International at Duke Murray State at Florida State William & Mary at Maryland Elon at North Carolina Richmond at Virginia Liberty at Wake Forest Austin Peay vs. Western Kentucky at Bowling Green Youngstown State at Pittsburgh Bowling Green at Florida

Monday, September 3, 2012 Georgia Tech at Virginia Tech ESPN, 8 p.m.

Thursday, September 6, 2012 Pittsburgh at Cincinnati

Saturday, September 8, 2012 Maine at Boston College Ball State at Clemson Duke at Stanford Savannah State at Florida State Presbyterian at Georgia Tech Maryland at Temple Miami at Kansas State North Carolina at Wake Forest NC State at Connecticut Penn State at Virginia Austin Peay at Virginia Tech Idaho at Bowling Green

Saturday, September 15, 2012 Boston College at Northwestern Furman at Clemson North Carolina Central at Duke Wake Forest at Florida State Virginia at Georgia Tech Connecticut at Maryland Bethune-Cookman at Miami North Carolina at Louisville South Alabama at NC State Virginia Tech at Pittsburgh Austin Peay at Tennessee State Bowling Green at Toledo Delaware State at Cincinnati

164

Saturday, September 22, 2012 Memphis at Duke Clemson at Florida State Miami at Georgia Tech Maryland at West Virginia

East Carolina at North Carolina The Citadel at NC State Virginia at TCU Bowling Green at Virginia Tech Army at Wake Forest UT Martin at Austin Peay Gardner-Webb at Pittsburgh

Saturday, September 29, 2012 Clemson at Boston College Duke at Wake Forest NC State at Miami Florida State at South Florida Middle Tennessee at Georgia Tech Idaho at North Carolina Louisiana Tech at Virginia Virginia Tech at Cincinnati FedExField, Landover, Md. Austin Peay at Eastern Illinois Rhode Island at Bowling Green

Friday, October 5, 2012 Pittsburgh at Syracuse

Saturday, October 6, 2012 Miami at Notre Dame Soldier Field, Chicago, Ill. Boston College at Army Georgia Tech at Clemson Virginia at Duke Florida State at NC State Wake Forest at Maryland Virginia Tech at North Carolina Murray State at Austin Peay Bowling Green at Akron Miami (Ohio) at Cincinnati

Saturday, October 13, 2012 Boston College at Florida State Duke at Virginia Tech Maryland at Virginia North Carolina at Miami Austin Peay at Eastern Kentucky Louisville at Pittsburgh Miami (Ohio) at Bowling Green Fordham at Cincinnati

Saturday, October 20, 2012 Boston College at Georgia Tech Virginia Tech at Clemson North Carolina at Duke Florida State at Miami NC State at Maryland Wake Forest at Virginia Pittsburgh at Buffalo Bowling Green at UMass Cincinnati at Toledo

Thursday, October 25, 2012 Clemson at Wake Forest, ESPN

Friday, October 26, 2012 Cincinnati at Louisville

Saturday, October 27, 2012 BYU at Georgia Tech Maryland at Boston College Duke at Florida State NC State at North Carolina Southeast Missouri at SE Missouri Temple at Pittsburgh Eastern Michigan at Bowling Green Thursday, November 1, 2012 Virginia Tech at Miami ESPN, 8 p.m.

Saturday, November 3, 2012 Boston College at Wake Forest Clemson at Duke Georgia Tech at Maryland Virginia at NC State Culver-Stockton at Austin Peay Pittsburgh at Notre Dame Syracuse at Cincinnati

Wednesday, November 7, 2012 Bowling Green at Ohio

Thursday, November 8, 2012 Florida State at Virginia Tech ESPN, 8 p.m.

Friday, November 9, 2012 Pittsburgh at Connecticut

Saturday, November 10, 2012 Notre Dame at Boston College Maryland at Clemson Georgia Tech at North Carolina Miami at Virginia Wake Forest at NC State Austin Peay at Jacksonville State Cincinnati at Temple Thursday, November 15, 2012 North Carolina at Virginia, ESPN

Saturday, November 17, 2012 South Florida at Miami Virginia Tech at Boston College NC State at Clemson Duke at Georgia Tech Florida State at Maryland Wake Forest at Notre Dame Tennessee Tech at Austin Peay Kent State at Bowling Green Rutgers at Cincinnati

Friday, November 23, 2012 Bowling Green vs. Buffalo at Columbus, Ohio USF at Cincinnati

Saturday, November 24, 2012 Boston College at NC State South Carolina at Clemson Miami at Duke Florida at Florida State Georgia Tech at Georgia Maryland at North Carolina Virginia at Virginia Tech Vanderbilt at Wake Forest Rutgers at Pittsburgh

Saturday, December 1 Dr Pepper ACC Championship Bank of America Stadium-Charlotte, N.C. Pittsburgh at USF Cincinnati at Connecticut

### 2012 FOOTBALL TEAM ACCOMMODATIONS

PITTSBURGH

Pittsburgh Marriott City Center 112 Washington Place Pittsburgh, PA 15219 (412) 246-9017

CINCINNATI at FEDEXFIELD (Landover, Md.) Doubletree by Hilton

8727 Colesville Road Silver Spring, MD 20910 (301) 589-5200

NORTH CAROLINA

Hilton Raleigh-Durham at Research Triangle Park 4810 Page Creek Lane Durham, NC 27703 (919) 941-6000

### CLEMSON

Hilton Greenville 45 West Orchard Drive Greenville, SC (864) 232-4747

### MIAMI

Renaissance Fort Lauderdale-Plantation Hotel 1230 Pine Island Road Plantation, FL 33324 (954) 472-2252

**BOSTON COLLEGE** 

Westin Waltham 70 3rd Avenue Waltham, MA 02451 (781) 290-5690

# BOWLINFORMATION

The 2012 ACC champion will participate in the Discover Orange Bowl, unless ranked No. 1 or 2 in the final BCS poll. Those teams will play in the BCS championship game. The ACC also has agreements with seven other bowls.

	2	2012-13 FOOT	BALLE	BOWLGAN	MES
		(Dates and times are te	entative and sub	bject to change, 6/1/	12)
BCS Game	5				
Date	Game	Location	TV	Time	Matchup
Jan. 7	BCS Title	New Orleans, La.	ESPN	8:30 p.m.	BCS No. 1 vs. BCS No. 2
Jan. 3	Fiesta	Glendale, Ariz.	ESPN	TBA	Big 12 Champion vs. BCS
Jan. 2	Sugar	New Orleans, La.	ESPN	TBA	SEC Champion vs. BCS
Jan. 1	Orange	Miami, Fla.	ESPN	8:30 p.m.	ACC Champion vs. BCS
Jan. 1	Rose	Pasadena, Calif.	ESPN	4:30 p.m.	Big Ten Champion vs. Pac-12 Champion
Non-BCS G	iames				
Jan. 6	GoDaddy.com	Mobile, Ala.	ESPN	ESPN	MAC No. 1 vs. Sun Belt No. 2
Jan. 5	BBVA Compass	Birmingham, Ala.	ESPN	1 p.m.	SEC No. 8/9 vs. Big East No. 5/C-USA
Jan. 4	Cotton	Arlington, Texas	FOX	8 p.m.	Big 12 No. 2 vs. SEC
Jan. 1	Gator	Jacksonville, Fla.	ESPN2	TBA	Big Ten No. 4/5 vs. SEC No. 6
Jan. 1	Outback	Tampa, Fla.	ABC	1 p.m.	Big Ten No. 3 vs. SEC
TBA	Capital One	Orlando, Fla.	ESPN	TBA	Big Ten No. 2 vs. SEC No. 2
Jan. 1	TicketCity	Dallas, Texas	ESPNU	TBA	Big Ten No. 7 vs. C-USA
Dec. 31	Chick-fil-A	Atlanta, Ga.	ESPN	7:30 p.m.	ACC No. 2 vs. SEC No. 5
Dec. 31	Liberty	Memphis, Tenn.	ESPN	3:30 p.m.	C-USA No. 1 vs. Big East/SEC No. 8/9
Dec. 31	Sun	El Paso, Texas	CBS	2 p.m.	ACC No. 4 vs. Pac-12 No. 4
TBA	Insight	Tempe, Ariz.	ESPN	TBA	Big 12 No. 4 vs. Big Ten No. 4/5
Dec. 31	Music City	Nashville, Tenn.	ESPN	12 p.m.	ACC No. 6 vs. SEC No. 7
TBA	New Era Pinstripe	New York, N.Y.	ESPN	TBA	Big 12 No. 7 vs. Big East No. 4
Dec. 29	Valero Alamo	San Antonio, Texas	ESPN	6:45 p.m.	Big 12 No. 3 vs. Pac-12 No. 2
Dec. 29	Kraft Fight Hunger	San Francisco, Calif.	ESPN	3:15 p.m.	Pac-12 No. 6 vs. Navy*
Dec. 29	Armed Forces	Fort Worth, Texas	ESPN	11:45 a.m.	MWC vs. C-USA
Dec. 28	Meineke Car Care of Texas	Houston, Texas	ESPN	9 p.m.	Big 12 No. 6 vs. Big Ten No. 6
Dec. 28	Independence	Shreveport, La.	ESPN	2 p.m.	SEC vs. ACC No. 7
TBA	Champs Sports	Orlando, Fla.	ESPN	TBA	Big East No. 2/Notre Dame vs. ACC No. 3
Dec. 27	Holiday	San Diego, Calif.	ESPN	9:45 p.m.	Pac-12 No. 3 vs. Big 12 No. 5
Dec. 27	Belk	Charlotte, N.C.	ESPN	6:30 p.m.	Big East No. 3 vs. ACC No. 5
Dec. 27	Military	Washington D.C.	ESPN	3 p.m.	ACC No. 8 vs. Army*
Dec. 26	Little Caesars	Detroit, Mich.	ESPN	6 p.m.	MAC No. 2 vs. Big Ten No. 8
Dec. 24	Hawaii	Honolulu, Hawaii	ESPN	8 p.m.	WAC vs. C-USA
Dec. 22	MAACO	Las Vegas, Nev.	ESPN	3:30 p.m.	MWC No. 1 vs. Pac-12 No. 5
Dec. 22	New Orleans	New Orleans, La.	ESPN	12 p.m.	Sun Belt No. 1 vs. C-USA
Dec. 21	Beef O'Brady's	St. Petersburg, Fla.	ESPN	7:30 p.m.	Big East No. 6 vs. C-USA
Dec. 20	Poinsettia	San Diego, Calif.	ESPN	8 p.m.	MWC No. 2 vs. BYU*
Dec. 15	Famous Idaho Potato	Boise, Idaho	ESPN	4:30 p.m.	MAC No. 3 vs. WAC
Dec. 15	New Mexico	Albugurgue, N.M.	ESPN	1 p.m.	MWC No. 4/5 vs. Pac-12 No. 7

\* If BYU is bowl-eligible, it will play in the San Diego County Credit Union Poinsettia Bowl. If Navy is bowl-eligible it will play in the Kraft Fight Hunger Bowl. If Army is bowl-eligible, it will play in this year's Military Bowl.



### **DOUBLE HOSTING**

The National Championship Game will be rotating among the four BCS bowls every year. There will be a Rose Bowl, Orange Bowl, Sugar Bowl and Fiesta Bowl and once in a four-year period, one of the sites will serve as host for the National Championship Game a week after its traditional bowl.

The 2013 Discover BCS National Championship will be hosted by the Orange Bowl and held at the Sun Life Stadium in Miami Gardens, Fla.

# OPPONENTS' QUICK FACTS

### GEORGIA TECH YELLOW JACKETS

Location: Atlanta, Ga. Stadium: Bobby Dodd Stadium/Grant Field Capacity: 55,000 Coach: Paul Johnson Record at Georgia Tech: 33-19 (four seasons) Career Record: 140-58 (15 seasons) Conference: Atlantic Coast 2011 Record/ACC Record: 8-5/5-3 Letterwinners Returning/Lost: 54/13 Starters Returning/Lost: 15/9 Football Contact: Dean Buchan Phone/Fax: (404) 894-5445/(404) 894-1248 E-mail: dbuchan@athletics.gatech.edu Athletics Website: www.ramblinwreck.com

### AUSTIN PEAY GOVERNORS

Location: Clarksville, Tenn. Stadium: Governors Stadium Capacity: 10,000 Coach: Rick Christopel Record at Austin Peay: 18-37 (five seasons) Career Record: same Conference: Ohio Valley 2011 Record/OVC Record: 3-8/2-6 Letterwinners Returning/Lost: 60/14 Starters Returning/Lost: 28/8 Football Contact: Brad Kirtley Phone: (931) 221-6561 Fax: (931) 221-7562 E-mail: kirtleyb@apsu.edu Athletics Website: www.apsugovernors.com

### **PITTSBURGH PANTHERS**

Location: Pittsburgh, Pa. Stadium: Heinz Field Capacity: 65,050 Coach: Paul Chryst Record at Pittsburgh: 0-0 (first season) Career Record: Same Conference: BIG EAST 2011 Record/Big East Record: 6-7/4-3 Letterwinners Returning/Lost: 53/18 Starters Returning/Lost: 14/10 Football Contact: E.J. Borghetti Phone/Fax: (412) 648-8240/(412) 648-8248 E-mail: eborghetti@athletics.pitt.edu Athletics Website: www.PittsburghPanthers.com

### **BOWLING GREEN FALCONS**

166

Location: Bowling Green, Ohio Stadium: Doyt Perry Stadium Capacity: 24,000 Coach: Dave Clawson Record at Bowling Green: 14-23 (three seasons) Career Record: 72-72 (12 seasons) Conference: Mid-American 2011 Record/MAC Record: 5-7/3-5 Letterwinners Returning/Lost: 43/17 Starters Returning/Lost: 21/4 Football Contact: Dave Meyer Phone/Fax: (419) 372-7077/(419) 372-6015 Office E-mail: meyerd@bgsu.edu Athletics Website: www.BGSUFalcons.com

### **CINCINNATI BEARCATS**

Location: Cincinnati, Ohio Stadium: Nippert Stadium Capacity: 35,000 Coach: Butch Jones Record at Cincinnati: 14-11 (two seasons) Career Record: 41-24 (five seasons) Conference: BIG EAST 2011 Record/ACC Record: 10-3/5-2 Letterwinners Returning/Lost: 43/21 Starters Returning/Lost: 13/12 Football Contact: Ryan Koslen Phone/Fax: (513) 556-0667/(513) 556-0619 E-mail: ryan.koslen@uc.edu Athletics Website: www.gobearcats.com

### NORTH CAROLINA TARHEELS

Location: Chapel Hill, N.C. Stadium: Kenan Stadium Capacity: 60,000 Coach: Larry Fedora Record at North Carolina: 0-0 (first season) Career Record: 34-19 (four seasons) Conference: Atlantic Coast 2011 Record/ACC Record: 7-6/3-5 Letterwinners Returning/Lost: 39/19 Starters Returning/Lost: 15/9 Football Contact: Kevin Best Phone/Fax: (919) 962-8916/(919) 962-0612 E-mail: kbest@uncaa.unc.edu Athletics Website: www.TarHeelBlue.com

### DUKE BLUE DEVILS

Location: Durham, N.C. Stadium: Wallace Wade Stadium Capacity: 33,941 Coach: David Cutcliffe Record at Duke: 15-33 (four seasons) Career Record: 59-62 (11 seasons) Conference: Atlantic Coast 2011 Record/ACC Record: 3-9/1-7 Letterwinners Returning/Lost: 44/22 Starters Returning/Lost: 17/7 Football Contact: Art Chase Phone/Fax: (919) 684-2614/(919) 684-2489 E-mail: chasea@duaa.duke.edu Athletics Website: www.goduke.com

### **CLEMSON TIGERS**

Location: Clemson, S.C. Stadium: Memorial Stadium Capacity: 80,301 Coach: Dabo Swinney Record at Clemson: 29-19 (three seasons) Career Record: Same Conference: Atlantic Coast 2011 Record/ACC Record: 10-4/7-0 Letterwinners Returning/Lost: 49/23 Starters Returning/Lost: 15/9 Football Contact: Tim Bourret Phone/Fax: (864) 656-1926/(864) 656-0299 E-mail: btimoth@clemson.edu Athletics Website: www.clemsontigers.com

### **MIAMI HURRICANES**

Location: Coral Gables, Fla. Stadium: Sun Life Stadium Capacity: 74,916 Coach: Al Golden Record at Miami: 6-6 (one season) Career Record: 33-40 (six seasons) Conference: Atlantic Coast 2011 Record/ACC Record: 6-6/3-5 Letterwinners Returning/Lost: 41/23 Starters Returning/Lost: 11/14 Football Contact: Chris Freet Phone/Fax: (305) 284-3244/(305) 284-2807 E-mail: c.freet@miami.edu Athletics Website: www.hurricanesports.com

### FLORIDA STATE SEMINOLES

Location: Tallahassee, Fla. Stadium: Bobby Bowden Field/Doak S. Campbell Stadium Capacity: 84,347 Coach: Jimbo Fisher Record at Florida State: 19-8 (two seasons) Career Record: 19-8 (two seasons) Conference: Atlantic Coast 2011 Record/ACC Record: 9-4/5-3 Letterwinners Returning/Lost: 69/19 Starters Returning/Lost: 18/7 Football Contact: Kerwin Lonzo Phone/Fax: (850) 644-4630/(850) 644-3820 E-mail: klonzo@fsu.edu Athletics Website: www.seminoles.com

### **BOSTON COLLEGE EAGLES**

Location: Chestnut Hill, Mass. Stadium: Alumni Stadium Capacity: 44,500 Coach: Frank Spaziani Record at BC: 20-19 (three seasons) Career Record: Same Conference: Atlantic Coast 2011 Record/ACC Record: 4-8/3-5 Letterwinners Returning/Lost: 41/14 Starters Returning/Lost: 17/7 Football Contact: Chris Cameron Phone/Fax: (617) 552-3004/(614) 552-4903 E-mail: cameroch@bc.edu Athletics Website: www.bceagles.com

### **VIRGINIA CAVALIERS**

Location: Charlottesville, Va. Stadium: Carl Smith Center, home of David A. Harrison III Field at Scott Stadium Capacity: 61,500 Coach: Mike London Record at Virginia: 12-13 (two seasons) Career Record: 36-18 (four seasons) Conference: Atlantic Coast 2011 Record/ACC Record: 8-5/5-3 Letterwinners Returning/Lost: 42/25 Starters Returning/Lost: 11/13 Football Contact: Vincent Briedis Phone/Fax: (434) 982-5533/(434) 982-5525 E-mail: vb7s@virginia.edu Athletics Website: www.virginiasports.com

# SERIES vs. 2012 OPPONENTS

GEORGIA TECH				
	2004 aW 27- 24	1993 aL 2- 21	2006 aL 3- 22	1957 nL2 7- 38
	2005 hW 30- 3			1958 nW1 22- 13
Virginia Tech leads 6-3-0				
1990 aL 3- 6	2006 aW 35- 10	1995 hW 13- 7	2007 nW25 30- 16	1959 nW2 40- 14
2004 aW 34- 20	2007 hW 17- 10	1996 aW 21- 7	2008 aL 23- 28	1960 nW1 40- 6
	2008 aW 20- 17			
2005 hW 51- 7	2009 hL 17- 20	1997 hW 27- 25	2008 nW31 30- 12	1961 nW1 20- 0
2006 hL 27- 38		1998 aW (ot)27- 20	2009 hW 48- 14	1962 nW1 20- 15
2007 aW 27- 3	2010 aW 26- 10	1999 hW 43- 10	2010 aW 19- 0	1963 nW1 10- 0
2008 hW 20- 17	2011 hW 24- 21	2000 aL 21- 41	2011 hW 30- 14	1964 aL 17- 20
2009 aL 23- 28			2011 IIW 30- 14	
	DUKE	2001 hL 24- 26		1965 hW 22- 14
2010 hW 28- 21	_	2002 aL 45- 56	VIRGINIA	1966 aW 24- 7
2011 aW 37- 26	Tech leads 12-7-0	2003 hW 31- 7		1970 hL 0- 7
	1937 nL15 0- 25		Tech leads 51-37-5	
	1938 nL15 0- 18	2004 aW 16- 10	1895 aL 0- 38	1971 aW 6- 0
AUSTIN PEAY		2005 hL 7- 27	1896 aL 0- 44	1972 aL 20- 24
	1948 nL1 0- 7	2006 aW 17- 10		1973 hW 27- 15
First meeting	1949 aL 7- 55		1899 aL 0- 28	
	1950 nL5 6- 47	2007 hW 44- 14	1900 aL 5- 17	1974 aL 27- 28
PITTSBURGH	1951 nL4 6- 55	2008 aL 14- 16	1901 hL 0- 16	1975 hW 24- 17
	1969 nW4 48- 12	2009 hW 31- 7	1902 aL 0- 6	1976 aW 14- 10
Tech leads 7-4-0		2010 aW 31- 17		1977 hT 14- 14
1993 aW 63- 21	1981 aL 7- 14		1903 nL2 0- 21	
1994 hW 45- 7	1982 aW 22- 21	2011 hW 38- 35	1904 nL2 0- 5	1978 aL 7- 17
1995 aW 26- 16	1983 hW 27- 14		1905 aW 11- 0	1979 aL 18- 20
1996 hW 34- 17	1984 hW 27- 0	FLORIDA STATE		1980 hW 30- 0
	2004 hW 41- 17			
1997 aL 23- 30		FSU leads 22-12-1	1924 hL 0- 6	1981 aW 20- 3
1998 hW 27- 7	2005 aW 45- 0	1955 aW 24- 20	1925 aL 0- 10	1982 hW 21- 14
1999 aW 30- 17	2006 hW 36- 0	1956 aW 20- 7	1926 hW 6- 0	1983 aW 48- 0
2000 hW 37- 34	2007 aW 43- 14	1550 411 20 /		1984 hL 23- 26
	2008 hW 14- 3	1957 aL 7-20	1927 aL 0- 7	
	2009 aW 34- 26	1958 aL 0- 28	1928 hW 20- 0	1985 aW 28- 10
2002 hL 21- 28		1959 hL 6- 7	1929 aW 32- 12	1986 hW 42- 10
2003 aL 28- 31	2010 hW 44- 7			1987 aL 13- 14
	2011 aW 14- 10	1961 hW 10- 7	1930 hW 34- 13	
		1962 aL 7-20	1931 aT 0- 0	1988 hL 10- 16
BOWLING GREEN		1963 aW 31- 23	1932 hW 13- 0	1989 aL 25- 32
	CLEMSON			1990 hW 38- 13
Tech leads 2-0-0	Clemson leads 19-12-1	1964 hW 20- 11	1933 aT 6- 6	
1990 hW 21- 7	1900 nL9 5- 12	1965 aL 6- 7	1934 hW 19- 6	1991 aL 0- 38-
1993 hW 33- 16	1901 nW12 17- 11	1966 hW 23- 21	1935 aT 0- 0	1992 hL 38- 41
		1967 aL 15- 38	1936 hW 7- 6	1993 aW 20- 17
	1906 aT 0- 0			1994 hL 23- 42
CINCINNATI	1908 aW 6- 0	1968 aW 40- 22	1937 aW 14- 7	
	1909 hW 6- 0	1969 hT 10- 10	1938 hL 6- 14	1995 aW 36- 29
Tech leads 5-4-0	1923 hW 25- 6	1970 aL 8- 34	1939 aW 13- 0	1996 hW 26- 9
1946 nL27 6- 18				1997 aL 20- 34
	1924 aW 50- 6	1971 hL 3- 17	1940 nW4 6- 0	1997 aL 20- 34
1985 aL 14- 31				
1985 aL 14- 31	1935 hL 7- 28	1972 aL 15- 27	1941 nL4 0- 34	1998 hL 32- 36
1986 hL 20- 24	1935 hL 7- 28 1936 aL 0- 20			1998 hL 32- 36 1999 aW 31- 7
1986 hL 20- 24 1987 hW 21- 20	1936 aL 0- 20	1973 hW 36- 13	1942 nW4 20- 14	1999 aW 31- 7
1986 hL 20- 24	1936 aL 0- 20 1945 aL 0- 35	1973 hW 36- 13 1974 aW 56- 21	1942 nW4 20- 14 1945 nL1 13- 31	1999 aW 31- 7 2000 hW 42- 21
1986 hL 20- 24 1987 hW 21- 20	1936 aL 0- 20 1945 aL 0- 35 1946 hL 7- 14	1973 hW 36- 13	1942 nW4 20- 14	1999         aW         31-         7           2000         hW         42-         21           2001         aW         31-         17
1986 hL 20- 24 1987 hW 21- 20 1988 aW 41- 14 1991 hW 56- 9	1936 aL 0- 20 1945 aL 0- 35 1946 hL 7- 14 1954 aW 18- 7	1973 hW 36- 13 1974 aW 56- 21 1975 hW 13- 10	1942 nW4 20- 14 1945 nL1 13- 31 1946 nT1 21- 21	1999 aW 31- 7 2000 hW 42- 21
1986         hL         20-         24           1987         hW         21-         20           1988         aW         41-         14           1991         hW         56-         9           1995         hL         0-         16	1936 aL 0- 20 1945 aL 0- 35 1946 hL 7- 14	1973         hW         36-         13           1974         aW         56-         21           1975         hW         13-         10           1976         aL         21-         28	1942 nW4 20- 14 1945 nL1 13- 31 1946 nT1 21- 21 1947 nL1 7- 41	1999         aW         31-         7           2000         hW         42-         21           2001         aW         31-         17           2002         hW         21-         9
1986         hL         20-         24           1987         hW         21-         20           1988         aW         41-         14           1991         hW         56-         9           1995         hL         0-         16           2006         hW         29-         13	1936 aL 0- 20 1945 aL 0- 35 1946 hL 7- 14 1954 aW 18- 7 1955 nL1 16- 21	1973         hW         36-         13           1974         aW         56-         21           1975         hW         13-         10           1976         aL         21-         28           1977         hL         21-         23	1942 nW4 20- 14 1945 nL1 13- 31 1946 nT1 21- 21 1947 nL1 7- 41 1948 nL1 0- 28	1999         aW         31-         7           2000         hW         42-         21           2001         aW         31-         17           2002         hW         21-         9           2003         aL         21-         35
1986         hL         20-         24           1987         hW         21-         20           1988         aW         41-         14           1991         hW         56-         9           1995         hL         0-         16	1936         aL         0-         20           1945         aL         0-         35           1946         hL         7-         14           1954         aW         18-         7           1955         nL1         16-         21           1956         aL         6-         21	1973         hW         36-         13           1974         aW         56-         21           1975         hW         13-         10           1976         aL         21-         28	1942 nW4 20- 14 1945 nL1 13- 31 1946 nT1 21- 21 1947 nL1 7- 41	1999         aW         31-         7           2000         hW         42-         21           2001         aW         31-         17           2002         hW         21-         9           2003         aL         21-         35           2004         hW         24-         10
1986         hL         20-         24           1987         hW         21-         20           1988         aW         41-         14           1991         hW         56-         9           1995         hL         0-         16           2006         hW         29-         13	1936         aL         0-         20           1945         aL         0-         35           1946         hL         7-         14           1954         aW         18-         7           1955         nL1         16-         21           1956         aL         6-         21           1960         aL         7-         13	1973         hW         36-         13           1974         aW         56-         21           1975         hW         13-         10           1976         aL         21-         28           1977         hL         21-         23	1942 nW4 20- 14 1945 nL1 13- 31 1946 nT1 21- 21 1947 nL1 7- 41 1948 nL1 0- 28	1999         aW         31-         7           2000         hW         42-         21           2001         aW         31-         17           2002         hW         21-         9           2003         aL         21-         35
1986         hL         20-         24           1987         hW         21-         20           1988         aW         41-         14           1991         hW         56-         9           1995         hL         0-         16           2006         hW         29-         13           2008         nW29         20-         7	1936         aL         0-         20           1945         aL         0-         35           1946         hL         7-         14           1954         aW         18-         7           1955         nL1         16-         21           1956         aL         6-         21           1960         aL         7-         13           1977         hL         13-         31	1973         hW         36-         13           1974         aW         56-         21           1975         hW         13-         10           1976         aL         21-         28           1977         hL         21-         23           1978         aL         14-         24           1979         hL         10-         17	1942         nW4         20-         14           1945         nL1         13-         31           1946         nT1         21-         21           1947         nL1         7-         41           1948         nL1         0-         28           1949         nL1         0-         26           1950         nL1         6-         45	1999         aW         31-         7           2000         hW         42-         21           2001         aW         31-         17           2002         hW         21-         9           2003         aL         21-         35           2004         hW         24-         10
1986       hL       20-       24         1987       hW       21-       20         1988       aW       41-       14         1991       hW       56-       9         1995       hL       0-       16         2006       hW       29-       13         2008       nW29       20-       7	1936         aL         0-         20           1945         aL         0-         35           1946         hL         7-         14           1954         aW         18-         7           1955         nL1         16-         21           1956         aL         7-         13           1960         aL         7-         13           1977         hL         13-         31           1978         aL         7-         38	1973         hW         36-         13           1974         aW         56-         21           1975         hW         13-         10           1976         aL         21-         28           1977         hL         21-         23           1978         aL         14-         24           1979         hL         10-         17           1980         aL         7-         31	1942         nW4         20-         14           1945         nL1         13-         31           1946         nT1         21-         21           1947         nL1         7-         41           1948         nL1         0-         28           1949         nL1         0-         26           1950         nL1         6-         45           1951         nL1         0-         33	1999         aW         31-         7           2000         hW         42-         21           2001         aW         31-         17           2002         hW         21-         9           2003         aL         21-         35           2004         hW         24-         10           2005         aW         52-         14           2006         hW         17-         0
1986       hL       20-       24         1987       hW       21-       20         1988       aW       41-       14         1991       hW       56-       9         1995       hL       0-       16         2006       hW       29-       13         2008       nW29       20-       7	1936         aL         0-         20           1945         aL         0-         35           1946         hL         7-         14           1954         aW         18-         7           1955         nL1         16-         21           1956         aL         6-         21           1960         aL         7-         13           1977         hL         13-         31	1973         hW         36-         13           1974         aW         56-         21           1975         hW         13-         10           1976         aL         21-         28           1977         hL         21-         23           1978         aL         14-         24           1979         hL         10-         17	1942         nW4         20-         14           1945         nL1         13-         31           1946         nT1         21-         21           1947         nL1         7-         41           1948         nL1         0-         28           1949         nL1         0-         26           1950         nL1         6-         45	1999         aW         31-         7           2000         hW         42-         21           2001         aW         31-         17           2002         hW         21-         9           2003         aL         21-         35           2004         hW         24-         10           2005         aW         52-         14           2006         hW         17-         0           2007         aW         33-         21
1986       hL       20-       24         1987       hW       21-       20         1988       aW       41-       14         1991       hW       56-       9         1995       hL       0-       16         2006       hW       29-       13         2008       nW29       20-       7	1936         aL         0-         20           1945         aL         0-         35           1946         hL         7-         14           1954         aW         18-         7           1955         nL1         16-         21           1956         aL         7-         13           1960         aL         7-         13           1977         hL         13-         31           1978         aL         7-         38	1973         hW         36-         13           1974         aW         56-         21           1975         hW         13-         10           1976         aL         21-         28           1977         hL         21-         23           1978         aL         14-         24           1979         hL         10-         17           1980         aL         7-         31	1942         nW4         20-         14           1945         nL1         13-         31           1946         nT1         21-         21           1947         nL1         7-         41           1948         nL1         0-         28           1949         nL1         0-         26           1950         nL1         6-         45           1951         nL1         0-         33	1999         aW         31-         7           2000         hW         42-         21           2001         aW         31-         17           2002         hW         21-         9           2003         aL         21-         35           2004         hW         24-         10           2005         aW         52-         14           2006         hW         17-         0           2007         aW         33-         21           2008         hW         17-         14
1986       hL       20-       24         1987       hW       21-       20         1988       aW       41-       14         1991       hW       56-       9         1995       hL       0-       16         2006       hW       29-       13         2008       nW29       20-       7         NORTH         CAROLINA         Tech leads 18-10-6	1936         aL         0-         20           1945         aL         0-         35           1946         hL         7-         14           1954         aW         18-         7           1955         nL1         16-         21           1956         aL         6-         21           1960         aL         7-         13           1977         hL         13-         31           1978         aL         7-         38           1979         hL         0-         21           1980         aL         10-         13	1973         hW         36-         13           1974         aW         56-         21           1975         hW         13-         10           1976         aL         21-         28           1977         hL         21-         23           1978         aL         14-         24           1979         hL         10-         17           1980         aL         7-         31           1988         aL         14-         41	1942       nW4       20-       14         1945       nL1       13-       31         1946       nT1       21-       21         1947       nL1       7-       41         1948       nL1       0-       28         1949       nL1       0-       26         1950       nL1       6-       45         1951       nL1       0-       33         1952       nL1       0-       42         1953       aW       20-       6	1999         aW         31-         7           2000         hW         42-         21           2001         aW         31-         17           2002         hW         21-         9           2003         aL         21-         35           2004         hW         24-         10           2005         aW         52-         14           2006         hW         17-         0           2007         aW         33-         21
1986       hL       20-       24         1987       hW       21-       20         1988       aW       41-       14         1991       hW       56-       9         1995       hL       0-       16         2006       hW       29-       13         2008       nW29       20-       7         NORTH         CAROLINA         Tech leads 18-10-6         1895       nL9       5-       32	1936         aL         0-         20           1945         aL         0-         35           1946         hL         7-         14           1954         aW         18-         7           1955         nL1         16-         21           1956         aL         6-         21           1960         aL         7-         13           1977         hL         13-         31           1978         aL         7-         38           1979         hL         0-         21           1980         aL         10-         13           1984         aL         10-         17	1973         hW         36-         13           1974         aW         56-         21           1975         hW         13-         10           1976         aL         21-         28           1977         hL         21-         23           1978         aL         14-         24           1979         hL         10-         17           1980         aL         7-         31           1988         aL         14-         41           1989         hL         7-         41           1990         aL         28-         39	1942       nW4       20-       14         1945       nL1       13-       31         1946       nT1       21-       21         1947       nL1       7-       41         1948       nL1       0-       28         1949       nL1       0-       26         1950       nL1       6-       45         1951       nL1       0-       33         1952       nL1       0-       42         1953       aW       20-       6         1954       nW1       6-       0	1999         aW         31-         7           2000         hW         42-         21           2001         aW         31-         17           2002         hW         21-         9           2003         aL         21-         35           2004         hW         24-         10           2005         aW         52-         14           2006         hW         17-         0           2007         aW         33-         21           2008         hW         17-         14           2009         aW         42-         13
1986       hL       20-       24         1987       hW       21-       20         1988       aW       41-       14         1991       hW       56-       9         1995       hL       0-       16         2006       hW       29-       13         2008       nW29       20-       7         NORTH         CAROLINA         Tech leads 18-10-6         1895       nL9       5-       32         1896       nT10       0-       0	1936         aL         0-         20           1945         aL         0-         35           1946         hL         7-         14           1954         aW         18-         7           1955         nL1         16-         21           1956         aL         6-         21           1960         aL         7-         13           1977         hL         13-         31           1978         aL         7-         38           1979         hL         0-         21           1980         aL         10-         13           1980         aL         10-         13           1984         aL         10-         17           1985         hL         17-         20	$\begin{array}{cccccccccccccccccccccccccccccccccccc$	1942         nW4         20-         14           1945         nL1         13-         31           1946         nT1         21-         21           1947         nL1         7-         41           1948         nL1         0-         28           1949         nL1         0-         26           1950         nL1         0-         33           1952         nL1         0-         33           1952         nL1         0-         42           1953         aW         20-         6           1954         nW1         6-         0           1955         nW1         17-         13	1999         aW         31-         7           2000         hW         42-         21           2001         aW         31-         17           2002         hW         21-         9           2003         aL         21-         35           2004         hW         24-         10           2005         aW         52-         14           2006         hW         17-         0           2007         aW         33-         21           2008         hW         17-         14           2009         aW         42-         13           2010         hW         37-         7
1986       hL       20-       24         1987       hW       21-       20         1988       aW       41-       14         1991       hW       56-       9         1995       hL       0-       16         2006       hW       29-       13         2008       nW29       20-       7         NORTH         CAROLINA         Tech leads 18-10-6         1895       nL9       5-       32	1936         aL         0-         20           1945         aL         0-         35           1946         hL         7-         14           1954         aW         18-         7           1955         nL1         16-         21           1956         aL         6-         21           1960         aL         7-         13           1977         hL         13-         31           1978         aL         7-         38           1979         hL         0-         21           1980         aL         10-         13           1984         aL         10-         13           1985         hL         17-         20           1986         aW         20-         14	1973         hW         36-         13           1974         aW         56-         21           1975         hW         13-         10           1976         aL         21-         28           1977         hL         21-         23           1978         aL         14-         24           1979         hL         10-         17           1980         aL         7-         31           1988         aL         14-         41           1989         hL         7-         41           1990         aL         28-         39           1991         nL20         20-         33           2000         nL28         29-         46	1942       nW4       20-       14         1945       nL1       13-       31         1946       nT1       21-       21         1947       nL1       7-       41         1948       nL1       0-       28         1949       nL1       0-       26         1950       nL1       6-       45         1951       nL1       0-       33         1952       nL1       0-       42         1953       aW       20-       6         1954       nW1       6-       0	1999         aW         31-         7           2000         hW         42-         21           2001         aW         31-         17           2002         hW         21-         9           2003         aL         21-         35           2004         hW         24-         10           2005         aW         52-         14           2006         hW         17-         0           2007         aW         33-         21           2008         hW         17-         14           2009         aW         42-         13
1986       hL       20-       24         1987       hW       21-       20         1988       aW       41-       14         1991       hW       56-       9         1995       hL       0-       16         2006       hW       29-       13         2008       nW29       20-       7         NORTH         CAROLINA         Tech leads 18-10-6         1895       nL9       5-       32         1896       nT10       0-       0	1936         aL         0-         20           1945         aL         0-         35           1946         hL         7-         14           1954         aW         18-         7           1955         nL1         16-         21           1956         aL         6-         21           1960         aL         7-         13           1977         hL         13-         31           1978         aL         7-         38           1979         hL         0-         21           1980         aL         10-         13           1984         aL         10-         17           1985         hL         17-         20           1986         aW         20-         14           1987         hL         10-         22	$\begin{array}{cccccccccccccccccccccccccccccccccccc$	1942       nW4       20-       14         1945       nL1       13-       31         1946       nT1       21-       21         1947       nL1       7-       41         1948       nL1       0-       28         1949       nL1       0-       26         1950       nL1       0-       33         1952       nL1       0-       33         1952       nL1       0-       42         1953       aW       20-       6         1954       nW1       6-       0         1955       nW1       17-       13	1999         aW         31-         7           2000         hW         42-         21           2001         aW         31-         17           2002         hW         21-         9           2003         aL         21-         35           2004         hW         24-         10           2005         aW         52-         14           2006         hW         17-         0           2007         aW         33-         21           2008         hW         17-         14           2009         aW         42-         13           2010         hW         37-         7
1986       hL       20-       24         1987       hW       21-       20         1988       aW       41-       14         1991       hW       56-       9         1995       hL       0-       16         2006       hW       29-       13         2008       nW29       20-       7         NORTH         CAROLINA         Tech leads 18-10-6         1895       nL9       5-       32         1896       nT10       0-       0         1897       nW10       4-       0         1898       nL5       6-       28	1936         aL         0-         20           1945         aL         0-         35           1946         hL         7-         14           1954         aW         18-         7           1955         nL1         16-         21           1956         aL         6-         21           1960         aL         7-         13           1977         hL         13-         31           1978         aL         7-         38           1979         hL         0-         21           1980         aL         10-         13           1984         aL         10-         13           1985         hL         17-         20           1986         aW         20-         14	1973         hW         36-         13           1974         aW         56-         21           1975         hW         13-         10           1976         aL         21-         28           1977         hL         21-         23           1978         aL         14-         24           1979         hL         10-         17           1980         aL         7-         31           1988         aL         14-         41           1989         hL         7-         41           1990         aL         28-         39           1991         nL20         20-         33           2000         nL28         29-         46	1942       nW4       20-       14         1945       nL1       13-       31         1946       nT1       21-       21         1947       nL1       7-       41         1948       nL1       0-       28         1949       nL1       0-       26         1950       nL1       0-       33         1952       nL1       0-       33         1952       nL1       0-       42         1953       aW       20-       6         1954       nW1       6-       0         1955       nW1       17-       13	1999         aW         31-         7           2000         hW         42-         21           2001         aW         31-         17           2002         hW         21-         9           2003         aL         21-         35           2004         hW         24-         10           2005         aW         52-         14           2006         hW         17-         0           2007         aW         33-         21           2008         hW         17-         14           2009         aW         42-         13           2010         hW         37-         7
$\begin{array}{cccccccccccccccccccccccccccccccccccc$	1936         aL         0-         20           1945         aL         0-         35           1946         hL         7-         14           1954         aW         18-         7           1955         nL1         16-         21           1956         aL         6-         21           1960         aL         7-         13           1977         hL         13-         31           1978         aL         7-         38           1979         hL         0-         21           1980         aL         10-         13           1984         aL         10-         17           1985         hL         17-         20           1986         aW         20-         14           1987         hL         10-         22	1973         hW         36-         13           1974         aW         56-         21           1975         hW         13-         10           1976         aL         21-         28           1977         hL         21-         23           1978         aL         14-         24           1979         hL         10-         17           1980         aL         7-         31           1988         aL         14-         41           1989         hL         7-         41           1990         aL         28-         39           1991         nL20         20-         33           2000         nL28         29-         46           2002         nL         17-         30           2005         nL25         22-         27	1942       nW4       20-       14         1945       nL1       13-       31         1946       nT1       21-       21         1947       nL1       7-       41         1948       nL1       0-       28         1949       nL1       0-       26         1950       nL1       6-       45         1951       nL1       0-       33         1952       nL1       0-       42         1953       aW       20-       6         1954       nW1       6-       0         1955       nW1       17-       13         1956       nW1       14-       7	1999         aW         31-         7           2000         hW         42-         21           2001         aW         31-         17           2002         hW         21-         9           2003         aL         21-         35           2004         hW         24-         10           2005         aW         52-         14           2006         hW         17-         0           2007         aW         33-         21           2008         hW         17-         14           2009         aW         42-         13           2010         hW         37-         7           2011         aW         30-         0
$\begin{array}{cccccccccccccccccccccccccccccccccccc$	1936         aL         0-         20           1945         aL         0-         35           1946         hL         7-         14           1954         aW         18-         7           1955         nL1         16-         21           1956         aL         6-         21           1960         aL         7-         13           1977         hL         13-         31           1978         aL         7-         38           1979         hL         0-         21           1980         aL         10-         13           1984         aL         10-         17           1985         hL         17-         20           1986         aW         20-         14           1987         hL         10-         22           1988         aL         7-         40           1989         hL         7-         27	1973         hW         36-         13           1974         aW         56-         21           1975         hW         13-         10           1976         aL         21-         28           1977         hL         21-         23           1978         aL         14-         24           1979         hL         10-         17           1980         aL         7-         31           1988         aL         14-         41           1989         hL         7-         41           1990         aL         28-         39           1991         nL20         20-         33           2000         nL28         29-         46           2002         nL         17-         30           2005         nL25         22-         27           2007         hW         40-         21	1942       nW4       20-       14         1945       nL1       13-       31         1946       nT1       21-       21         1947       nL1       7-       41         1948       nL1       0-       28         1949       nL1       0-       26         1950       nL1       6-       45         1951       nL1       0-       33         1952       nL1       0-       42         1953       aW       20-       6         1954       nW1       6-       0         1955       nW1       17-       13         1956       nW1       14-       7	1999         aW         31-         7           2000         hW         42-         21           2001         aW         31-         17           2002         hW         21-         9           2003         aL         21-         35           2004         hW         24-         10           2005         aW         52-         14           2006         hW         17-         0           2007         aW         33-         21           2008         hW         17-         14           2009         aW         42-         13           2010         hW         37-         7           2011         aW         30-         0
$\begin{array}{cccccccccccccccccccccccccccccccccccc$	1936         aL         0-         20           1945         aL         0-         35           1946         hL         7-         14           1954         aW         18-         7           1955         nL1         16-         21           1960         aL         7-         13           1977         hL         13-         31           1978         aL         7-         38           1979         hL         0-         21           1980         aL         10-         13           1978         aL         10-         13           1978         aL         10-         13           1980         aL         10-         13           1984         aL         10-         17           1985         hL         17-         20           1986         aW         20-         14           1987         hL         10-         22           1988         aL         7-         40           1989         hL         7-         27           1998         aW         37-         0 <td><math display="block">\begin{array}{cccccccccccccccccccccccccccccccccccc</math></td> <td>1942       nW4       20-       14         1945       nL1       13-       31         1946       nT1       21-       21         1947       nL1       7-       41         1948       nL1       0-       28         1949       nL1       0-       26         1950       nL1       0-       33         1952       nL1       0-       33         1952       nL1       0-       42         1953       aW       20-       6         1954       nW1       6-       0         1955       nW1       17-       13</td> <td>1999         aW         31-         7           2000         hW         42-         21           2001         aW         31-         17           2002         hW         21-         9           2003         aL         21-         35           2004         hW         24-         10           2005         aW         52-         14           2006         hW         17-         0           2007         aW         33-         21           2008         hW         17-         14           2009         aW         42-         13           2010         hW         37-         7           2011         aW         30-         0</td>	$\begin{array}{cccccccccccccccccccccccccccccccccccc$	1942       nW4       20-       14         1945       nL1       13-       31         1946       nT1       21-       21         1947       nL1       7-       41         1948       nL1       0-       28         1949       nL1       0-       26         1950       nL1       0-       33         1952       nL1       0-       33         1952       nL1       0-       42         1953       aW       20-       6         1954       nW1       6-       0         1955       nW1       17-       13	1999         aW         31-         7           2000         hW         42-         21           2001         aW         31-         17           2002         hW         21-         9           2003         aL         21-         35           2004         hW         24-         10           2005         aW         52-         14           2006         hW         17-         0           2007         aW         33-         21           2008         hW         17-         14           2009         aW         42-         13           2010         hW         37-         7           2011         aW         30-         0
$\begin{array}{cccccccccccccccccccccccccccccccccccc$	$\begin{array}{cccccccccccccccccccccccccccccccccccc$	1973         hW         36-         13           1974         aW         56-         21           1975         hW         13-         10           1976         aL         21-         28           1977         hL         21-         23           1978         aL         14-         24           1979         hL         10-         17           1980         aL         7-         31           1988         aL         14-         41           1989         hL         7-         41           1990         aL         28-         39           1991         nL20         20-         33           2000         nL28         29-         46           2002         nL         17-         30           2005         nL25         22-         27           2007         hW         40-         21	1942       nW4       20-       14         1945       nL1       13-       31         1946       nT1       21-       21         1947       nL1       7-       41         1948       nL1       0-       28         1949       nL1       0-       26         1950       nL1       0-       33         1952       nL1       0-       42         1953       aW       20-       6         1954       nW1       6-       0         1955       nW1       17-       13         1956       nW1       14-       7	1999       aW       31-       7         2000       hW       42-       21         2001       aW       31-       17         2002       hW       21-       9         2003       aL       21-       35         2004       hW       24-       10         2005       aW       52-       14         2006       hW       17-       0         2007       aW       33-       21         2008       hW       17-       14         2009       aW       42-       13         2010       hW       37-       7         2011       aW       30-       0
$\begin{array}{cccccccccccccccccccccccccccccccccccc$	1936         aL         0-         20           1945         aL         0-         35           1946         hL         7-         14           1954         aW         18-         7           1955         nL1         16-         21           1960         aL         7-         13           1977         hL         13-         31           1978         aL         7-         38           1979         hL         0-         21           1980         aL         10-         13           1978         aL         10-         13           1984         aL         10-         13           1984         aL         10-         14           1985         hL         17-         20           1986         aW         20-         14           1987         hL         10-         22           1988         aL         7-         40           1989         hL         7-         27           1998         aW         37-         0           1999         hW         31-         11	$\begin{array}{cccccccccccccccccccccccccccccccccccc$	1942       nW4       20-       14         1945       nL1       13-       31         1946       nT1       21-       21         1947       nL1       7-       41         1948       nL1       0-       28         1949       nL1       0-       26         1950       nL1       6-       45         1951       nL1       0-       33         1952       nL1       0-       42         1953       aW       20-       6         1954       nW1       6-       0         1955       nW1       17-       13         1956       nW1       14-       7	1999         aW         31-         7           2000         hW         42-         21           2001         aW         31-         17           2002         hW         21-         9           2003         aL         21-         35           2004         hW         24-         10           2005         aW         52-         14           2006         hW         17-         0           2007         aW         33-         21           2008         hW         17-         14           2009         aW         42-         13           2010         hW         37-         7           2011         aW         30-         0
1986       hL       20-       24         1987       hW       21-       20         1988       aW       41-       14         1991       hW       56-       9         1995       hL       0-       16         2006       hW       29-       13         2008       nW29       20-       7         NORTH         CAROLINA         Tech leads 18-10-6         1895       nL9       5-       32         1896       nT10       0-       0         1897       nW10       4-       0         1898       nL5       6-       28         1900       aT       0-       0         1902       nT1       0-       0         1903       nW4       21-       0         1904       hL       0-       6         1905       nW2       35-       6	$\begin{array}{cccccccccccccccccccccccccccccccccccc$	1973         hW         36-         13           1974         aW         56-         21           1975         hW         13-         10           1976         aL         21-         28           1977         hL         21-         23           1978         aL         14-         24           1979         hL         10-         17           1980         aL         7-         31           1988         aL         14-         41           1989         hL         7-         41           1990         aL         28-         39           1991         nL20         20-         33           2000         nL28         29-         46           2002         nL         17-         30           2005         nL25         22-         27           2007         hW         40-         21           2008         aL         20-         30           2010         nW9         44-         33	1942       nW4       20-       14         1945       nL1       13-       31         1946       nT1       21-       21         1947       nL1       7-       41         1948       nL1       0-       28         1949       nL1       0-       26         1950       nL1       0-       33         1952       nL1       0-       42         1953       aW       20-       6         1954       nW1       6-       0         1955       nW1       17-       13         1956       nW1       14-       7	1999       aW       31-       7         2000       hW       42-       21         2001       aW       31-       17         2002       hW       21-       9         2003       aL       21-       35         2004       hW       24-       10         2005       aW       52-       14         2006       hW       17-       0         2007       aW       33-       21         2008       hW       17-       14         2009       aW       42-       13         2010       hW       37-       7         2011       aW       30-       0
$\begin{array}{cccccccccccccccccccccccccccccccccccc$	1936       aL       0-       20         1945       aL       0-       35         1946       hL       7-       14         1954       aW       18-       7         1955       nL1       16-       21         1956       aL       6-       21         1956       aL       7-       13         1977       hL       13-       31         1978       aL       7-       38         1979       hL       0-       21         1980       aL       10-       13         1984       aL       10-       17         1985       hL       17-       20         1986       aW       20-       14         1987       hL       10-       22         1988       aL       7-       40         1989       hL       7-       27         1998       aW       37-       0         1999       hW       31-       11         2001       nW25       41-       20         2006       hW       24-       7	$\begin{array}{cccccccccccccccccccccccccccccccccccc$	1942       nW4       20-       14         1945       nL1       13-       31         1946       nT1       21-       21         1947       nL1       7-       41         1948       nL1       0-       28         1949       nL1       0-       26         1950       nL1       6-       45         1951       nL1       0-       33         1952       nL1       0-       42         1953       aW       20-       6         1954       nW1       6-       0         1955       nW1       17-       13         1956       nW1       14-       7	1999       aW       31-       7         2000       hW       42-       21         2001       aW       31-       17         2002       hW       21-       9         2003       aL       21-       35         2004       hW       24-       10         2005       aW       52-       14         2006       hW       17-       0         2007       aW       33-       21         2008       hW       17-       14         2009       aW       42-       13         2010       hW       37-       7         2011       aW       30-       0
$\begin{array}{cccccccccccccccccccccccccccccccccccc$	$\begin{array}{cccccccccccccccccccccccccccccccccccc$	1973       hW       36-       13         1974       aW       56-       21         1975       hW       13-       10         1976       aL       21-       28         1977       hL       21-       23         1978       aL       14-       24         1979       hL       10-       17         1980       aL       7-       31         1988       aL       14-       41         1989       hL       7-       41         1990       aL       28-       39         1991       nL20       20-       33         2000       nL28       29-       46         2002       nL       17-       30         2005       nL25       22-       27         2005       nL25       20-       30         2010       nW9       44-       33	1942 nW4 20- 14 1945 nL1 13- 31 1946 nT1 21- 21 1947 nL1 7- 41 1948 nL1 0- 28 1949 nL1 0- 26 1950 nL1 6- 45 1951 nL1 0- 33 1952 nL1 0- 42 1953 aW 20- 6 1954 nW1 6- 0 1955 nW1 17- 13 1956 nW1 14- 7 <b>NEUTRA</b> 1. Roanoke 2. Richmond 3. Lynchburg	1999       aW       31-       7         2000       hW       42-       21         2001       aW       31-       17         2002       hW       21-       9         2003       aL       21-       35         2004       hW       24-       10         2005       aW       52-       14         2006       hW       17-       0         2007       aW       33-       21         2008       hW       17-       14         2009       aW       42-       13         2010       hW       37-       7         2011       aW       30-       0
$\begin{array}{cccccccccccccccccccccccccccccccccccc$	$\begin{array}{cccccccccccccccccccccccccccccccccccc$	$\begin{array}{cccccccccccccccccccccccccccccccccccc$	1942 nW4 20- 14 1945 nL1 13- 31 1946 nT1 21- 21 1947 nL1 7- 41 1948 nL1 0- 28 1949 nL1 0- 26 1950 nL1 6- 45 1951 nL1 0- 33 1952 nL1 0- 42 1953 aW 20- 6 1954 nW1 6- 0 1955 nW1 17- 13 1956 nW1 14- 7 <b>NEUTRA</b> 1. Roanoke 2. Richmond 3. Lynchburg 4. Norfolk	1999       aW       31-       7         2000       hW       42-       21         2001       aW       31-       17         2002       hW       21-       9         2003       aL       21-       35         2004       hW       24-       10         2005       aW       52-       14         2006       hW       17-       0         2007       aW       33-       21         2008       hW       17-       14         2009       aW       42-       13         2010       hW       37-       7         2011       aW       30-       0
$\begin{array}{cccccccccccccccccccccccccccccccccccc$	$\begin{array}{cccccccccccccccccccccccccccccccccccc$	1973       hW       36-       13         1974       aW       56-       21         1975       hW       13-       10         1976       aL       21-       28         1977       hL       21-       23         1978       aL       14-       24         1979       hL       10-       17         1980       aL       7-       31         1988       aL       14-       41         1989       hL       7-       41         1990       aL       28-       39         1991       nL20       20-       33         2000       nL28       29-       46         2005       nL25       22-       27         2005       nL25       22-       27         2005       nL25       20-       30         2010       nW9       44-       33	1942 nW4 20- 14 1945 nL1 13- 31 1946 nT1 21- 21 1947 nL1 7- 41 1948 nL1 0- 28 1949 nL1 0- 26 1950 nL1 6- 45 1951 nL1 0- 33 1952 nL1 0- 42 1953 aW 20- 6 1954 nW1 6- 0 1955 nW1 17- 13 1956 nW1 14- 7 <b>NEUTRA</b> 1. Roanoke 2. Richmond 3. Lynchburg	1999       aW       31-       7         2000       hW       42-       21         2001       aW       31-       17         2002       hW       21-       9         2003       aL       21-       35         2004       hW       24-       10         2005       aW       52-       14         2006       hW       17-       0         2007       aW       33-       21         2008       hW       17-       14         2009       aW       42-       13         2010       hW       37-       7         2011       aW       30-       0
$\begin{array}{cccccccccccccccccccccccccccccccccccc$	$\begin{array}{cccccccccccccccccccccccccccccccccccc$	$\begin{array}{cccccccccccccccccccccccccccccccccccc$	1942       nW4       20-       14         1945       nL1       13-       31         1946       nT1       21-       21         1947       nL1       7-       41         1948       nL1       0-       28         1949       nL1       0-       26         1950       nL1       6-       45         1951       nL1       0-       42         1953       aW       20-       6         1954       nW1       6-       0         1955       nW1       17-       13         1956       nW1       14-       7	1999       aW       31-       7         2000       hW       42-       21         2001       aW       31-       17         2002       hW       21-       9         2003       aL       21-       35         2004       hW       24-       10         2005       aW       52-       14         2006       hW       17-       0         2007       aW       33-       21         2008       hW       17-       14         2009       aW       42-       13         2010       hW       37-       7         2011       aW       30-       0
1986       hL       20-       24         1987       hW       21-       20         1988       aW       41-       14         1991       hW       56-       9         1995       hL       0-       16         2006       hW       29-       13         2008       nW29       20-       7         NORTH         CAROLINA         Tech leads 18-10-6         1895       nL9       5-       32         1896       nT10       0-       0         1897       nW10       4-       0         1897       nW10       4-       0         1897       nW10       4-       0         1898       nL5       6-       28         1900       aT       0-       0         1902       nT1       0-       0         1903       nW4       21-       0         1904       hL       0-       6         1905       nW2       35-       6         1906       nT2       0-       0         1907       nW2       20-       0	$\begin{array}{cccccccccccccccccccccccccccccccccccc$	1973       hW       36-       13         1974       aW       56-       21         1975       hW       13-       10         1976       aL       21-       28         1977       hL       21-       23         1978       aL       14-       24         1979       hL       10-       17         1980       aL       7-       31         1988       aL       14-       41         1989       hL       7-       41         1990       aL       28-       39         1991       nL20       20-       33         2000       nL28       29-       46         2002       nL       17-       30         2005       nL25       22-       27         2007       hW       40-       21         2008       aL       20-       30         2010       nW9       44-       33         BOSTON       EOLLEGE       Fech leads       14-60         1993       aL       34-       48	1942 nW4 20- 14 1945 nL1 13- 31 1946 nT1 21- 21 1947 nL1 7- 41 1948 nL1 0- 28 1949 nL1 0- 26 1950 nL1 6- 45 1951 nL1 0- 33 1952 nL1 0- 42 1953 aW 20- 6 1954 nW1 6- 0 1955 nW1 17- 13 1956 nW1 14- 7 <b>NEUTRA</b> 1. Roanoke 2. Richmond 3. Lynchburg 4. Norfolk 5. Winston-Salem, N.C. 6. Bluefield, W. Va.	1999       aW       31-       7         2000       hW       42-       21         2001       aW       31-       17         2002       hW       21-       9         2003       aL       21-       35         2004       hW       24-       10         2005       aW       52-       14         2006       hW       17-       0         2007       aW       33-       21         2008       hW       17-       14         2009       aW       42-       13         2010       hW       37-       7         2011       aW       30-       0
$\begin{array}{cccccccccccccccccccccccccccccccccccc$	1936       aL       0-       20         1945       aL       0-       35         1946       hL       7-       14         1954       aW       18-       7         1955       nL1       16-       21         1956       aL       6-       21         1960       aL       7-       13         1977       hL       13-       31         1978       aL       7-       38         1979       hL       0-       21         1980       aL       10-       13         1984       aL       10-       17         1985       hL       17-       20         1986       aW       20-       14         1987       hL       10-       22         1988       aL       7-       40         1989       hL       7-       27         1998       aW       37-       0         1999       hW       31-       11         2001       nW25       41-       20         2006       hW       24-       7         2007       aW       41-	1973       hW       36-       13         1974       aW       56-       21         1975       hW       13-       10         1976       aL       21-       28         1977       hL       21-       23         1978       aL       14-       24         1979       hL       10-       17         1980       aL       7-       31         1988       aL       14-       41         1989       hL       7-       41         1990       aL       28-       39         1991       nL20       20-       33         2000       nL28       29-       46         2002       nL       17-       30         2005       nL25       22-       27         2007       hW       40-       21         2008       aL       20-       30         2010       nW9       44-       33         BOSTON         COLLEGEE         Tech leads 14-6-0         1993       aL       34-       48         1994       aW       12-	1942       nW4       20-       14         1945       nL1       13-       31         1946       nT1       21-       21         1947       nL1       7-       41         1948       nL1       0-       28         1949       nL1       0-       26         1950       nL1       6-       45         1951       nL1       0-       42         1953       aW       20-       6         1954       nW1       6-       0         1955       nW1       17-       13         1956       nW1       14-       7	1999       aW       31-       7         2000       hW       42-       21         2001       aW       31-       17         2002       hW       21-       9         2003       aL       21-       35         2004       hW       24-       10         2005       aW       52-       14         2006       hW       17-       0         2007       aW       33-       21         2008       hW       17-       14         2009       aW       42-       13         2010       hW       37-       7         2011       aW       30-       0
$\begin{array}{cccccccccccccccccccccccccccccccccccc$	1936       aL       0-       20         1945       aL       0-       35         1946       hL       7-       14         1954       aW       18-       7         1955       nL1       16-       21         1956       aL       6-       21         1960       aL       7-       13         1977       hL       13-       31         1978       aL       7-       38         1979       hL       0-       21         1980       aL       10-       13         1980       aL       10-       13         1980       aL       10-       14         1980       aL       10-       17         1986       aW       20-       14         1987       hL       10-       22         1986       aW       20-       14         1987       hL       10-       22         1988       aL       7-       40         1989       hL       7-       20         1999       hW       31-       11         2001       nW25       41-	1973       hW       36-       13         1974       aW       56-       21         1975       hW       13-       10         1976       aL       21-       28         1977       hL       21-       23         1978       aL       14-       24         1979       hL       10-       17         1980       aL       7-       31         1988       aL       14-       41         1989       hL       7-       41         1990       aL       28-       39         1991       nL20       20-       33         2000       nL28       29-       46         2002       nL       17-       30         2005       nL25       22-       27         2007       hW       40-       21         2008       aL       20-       30         2010       nW9       44-       33         BOSTON         COLLEGEE         Tech leads 14-6-0         1993       aL       34-       48         1994       aW       12-	1942 nW4 20- 14 1945 nL1 13- 31 1946 nT1 21- 21 1947 nL1 7- 41 1948 nL1 0- 28 1949 nL1 0- 26 1950 nL1 6- 45 1951 nL1 0- 33 1952 nL1 0- 42 1953 aW 20- 6 1954 nW1 6- 0 1955 nW1 17- 13 1956 nW1 14- 7 <b>NEUTRA</b> 1. Roanoke 2. Richmond 3. Lynchburg 4. Norfolk 5. Winston-Salem, N.C. 6. Bluefield, W. Va.	1999       aW       31-       7         2000       hW       42-       21         2001       aW       31-       17         2002       hW       21-       9         2003       aL       21-       35         2004       hW       24-       10         2005       aW       52-       14         2006       hW       17-       0         2007       aW       33-       21         2008       hW       17-       14         2009       aW       42-       13         2010       hW       37-       7         2011       aW       30-       0
$\begin{array}{cccccccccccccccccccccccccccccccccccc$	1936       aL       0-       20         1945       aL       0-       35         1946       hL       7-       14         1954       aW       18-       7         1955       nL1       16-       21         1956       aL       6-       21         1960       aL       7-       13         1977       hL       13-       31         1978       aL       7-       38         1979       hL       0-       21         1980       aL       10-       13         1984       aL       10-       17         1985       hL       17-       20         1986       aW       20-       14         1987       hL       10-       22         1988       aL       7-       40         1989       hL       7-       27         1998       aW       37-       0         1999       hW       31-       11         2001       nW25       41-       20         2006       hW       24-       7         2007       aW       41-	1973       hW       36-       13         1974       aW       56-       21         1975       hW       13-       10         1976       aL       21-       28         1977       hL       21-       23         1978       aL       14-       24         1979       hL       10-       17         1980       aL       7-       31         1988       aL       14-       41         1989       hL       7-       41         1990       aL       28-       39         1991       nL20       20-       33         2000       nL28       29-       46         2002       nL       17-       30         2005       nL25       22-       27         2007       hW       40-       21         2008       aL       20-       30         2010       nW9       44-       33         BOSTON         COLLEGEE         Tech leads 14-6-0         1993       aL       34-       48         1994       aW       12-	1942 nW4 20- 14 1945 nL1 13- 31 1946 nT1 21- 21 1947 nL1 7- 41 1948 nL1 0- 28 1949 nL1 0- 26 1950 nL1 6- 45 1951 nL1 0- 33 1952 nL1 0- 42 1953 aW 20- 6 1954 nW1 6- 0 1955 nW1 17- 13 1956 nW1 14- 7 <b>NEUTRA</b> 1. Roanoke 2. Richmond 3. Lynchburg 4. Norfolk 5. Winston-Salem, N.C. 6. Bluefield, W. Va. 7. Bedford 8. Staunton	1999       aW       31-       7         2000       hW       42-       21         2001       aW       31-       17         2002       hW       21-       9         2003       aL       21-       35         2004       hW       24-       10         2005       aW       52-       14         2006       hW       17-       0         2007       aW       33-       21         2006       hW       17-       14         2009       aW       42-       13         2010       hW       37-       7         2011       aW       30-       0
$\begin{array}{cccccccccccccccccccccccccccccccccccc$	1936       aL       0-       20         1945       aL       0-       35         1946       hL       7-       14         1954       aW       18-       7         1955       nL1       16-       21         1956       aL       6-       21         1960       aL       7-       13         1977       hL       13-       31         1978       aL       7-       38         1979       hL       0-       21         1980       aL       10-       13         1980       aL       10-       13         1980       aL       10-       14         1980       aL       10-       17         1986       aW       20-       14         1987       hL       10-       22         1986       aW       20-       14         1987       hL       10-       22         1988       aL       7-       40         1989       hL       7-       20         1999       hW       31-       11         2001       nW25       41-	1973       hW       36-       13         1974       aW       56-       21         1975       hW       13-       10         1976       aL       21-       28         1977       hL       21-       23         1978       aL       14-       24         1979       hL       10-       17         1980       aL       7-       31         1988       aL       14-       41         1990       aL       28-       39         1991       nL20       20-       33         2000       nL28       29-       46         2002       nL       17-       30         2005       nL25       22-       27         2007       hW       40-       21         2008       aL       20-       30         2010       nW9       44-       33         BOSTON         COLLEGEE         Tech leads 14-6-0       1993         1994       aW       12-       7         1995       hL       14-       20         1995       hL       14- <td>1942 nW4 20- 14 1945 nL1 13- 31 1946 nT1 21- 21 1947 nL1 7- 41 1948 nL1 0- 28 1949 nL1 0- 26 1950 nL1 6- 45 1951 nL1 0- 33 1952 nL1 0- 42 1953 aW 20- 6 1954 nW1 6- 0 1955 nW1 17- 13 1956 nW1 14- 7 <b>NEUTRA</b> 1. Roanoke 2. Richmond 3. Lynchburg 4. Norfolk 5. Winston-Salem, N.C. 6. Bluefield, W. Va. 7. Bedford 8. Staunton 9. Charlotte, N.C.</td> <td>1999       aW       31-       7         2000       hW       42-       21         2001       aW       31-       17         2002       hW       21-       9         2003       aL       21-       35         2004       hW       24-       10         2005       aW       52-       14         2006       hW       17-       0         2007       aW       33-       21         2008       hW       17-       14         2009       aW       42-       13         2010       hW       37-       7         2011       aW       30-       0</td>	1942 nW4 20- 14 1945 nL1 13- 31 1946 nT1 21- 21 1947 nL1 7- 41 1948 nL1 0- 28 1949 nL1 0- 26 1950 nL1 6- 45 1951 nL1 0- 33 1952 nL1 0- 42 1953 aW 20- 6 1954 nW1 6- 0 1955 nW1 17- 13 1956 nW1 14- 7 <b>NEUTRA</b> 1. Roanoke 2. Richmond 3. Lynchburg 4. Norfolk 5. Winston-Salem, N.C. 6. Bluefield, W. Va. 7. Bedford 8. Staunton 9. Charlotte, N.C.	1999       aW       31-       7         2000       hW       42-       21         2001       aW       31-       17         2002       hW       21-       9         2003       aL       21-       35         2004       hW       24-       10         2005       aW       52-       14         2006       hW       17-       0         2007       aW       33-       21         2008       hW       17-       14         2009       aW       42-       13         2010       hW       37-       7         2011       aW       30-       0
$\begin{array}{cccccccccccccccccccccccccccccccccccc$	$\begin{array}{cccccccccccccccccccccccccccccccccccc$	$\begin{array}{cccccccccccccccccccccccccccccccccccc$	1942 nW4 20- 14 1945 nL1 13- 31 1946 nT1 21- 21 1947 nL1 7- 41 1948 nL1 0- 28 1949 nL1 0- 26 1950 nL1 6- 45 1951 nL1 0- 33 1952 nL1 0- 42 1953 aW 20- 6 1954 nW1 6- 0 1955 nW1 17- 13 1956 nW1 14- 7 <b>NEUTRA</b> 1. Roanoke 2. Richmond 3. Lynchburg 4. Norfolk 5. Winston-Salem, N.C. 6. Bluefield, W. Va. 7. Bedford 8. Staunton	1999       aW       31-       7         2000       hW       42-       21         2001       aW       31-       17         2002       hW       21-       9         2003       aL       21-       35         2004       hW       24-       10         2005       aW       52-       14         2006       hW       17-       0         2007       aW       33-       21         2006       hW       17-       14         2009       aW       42-       13         2010       hW       37-       7         2011       aW       30-       0
$\begin{array}{cccccccccccccccccccccccccccccccccccc$	$\begin{array}{cccccccccccccccccccccccccccccccccccc$	$\begin{array}{cccccccccccccccccccccccccccccccccccc$	1942 nW4 20- 14 1945 nL1 13- 31 1946 nT1 21- 21 1947 nL1 7- 41 1948 nL1 0- 28 1949 nL1 0- 26 1950 nL1 6- 45 1951 nL1 0- 33 1952 nL1 0- 42 1953 aW 20- 6 1954 nW1 6- 0 1955 nW1 17- 13 1956 nW1 14- 7 <b>NEUTRA</b> 1. Roanoke 2. Richmond 3. Lynchburg 4. Norfolk 5. Winston-Salem, N.C. 6. Bluefield, W. Va. 7. Bedford 8. Staunton 9. Charlotte, N.C. 10. Danville	1999       aW       31-       7         2000       hW       42-       21         2001       aW       31-       17         2002       hW       21-       9         2003       aL       21-       35         2004       hW       24-       10         2005       aW       52-       14         2006       hW       17-       0         2007       aW       33-       21         2006       hW       17-       14         2009       aW       42-       13         2010       hW       37-       7         2011       aW       30-       0
$\begin{array}{cccccccccccccccccccccccccccccccccccc$	$\begin{array}{cccccccccccccccccccccccccccccccccccc$	$\begin{array}{cccccccccccccccccccccccccccccccccccc$	1942       nW4       20-       14         1945       nL1       13-       31         1946       nT1       21-       21         1947       nL1       7-       41         1948       nL1       0-       28         1949       nL1       0-       26         1950       nL1       6-       45         1951       nL1       0-       33         1952       nL1       0-       42         1953       aW       20-       6         1954       nW1       6-       0         1955       nW1       17-       13         1956       nW1       14-       7	1999       aW       31-       7         2000       hW       42-       21         2001       aW       31-       17         2002       hW       21-       9         2003       aL       21-       35         2004       hW       24-       10         2005       aW       52-       14         2006       hW       17-       0         2007       aW       33-       21         2006       hW       17-       14         2009       aW       42-       13         2010       hW       37-       7         2011       aW       30-       0
$\begin{array}{cccccccccccccccccccccccccccccccccccc$	$\begin{array}{cccccccccccccccccccccccccccccccccccc$	$\begin{array}{cccccccccccccccccccccccccccccccccccc$	1942       nW4       20-       14         1945       nL1       13-       31         1946       nT1       21-       21         1947       nL1       7-       41         1948       nL1       0-       28         1949       nL1       0-       26         1950       nL1       0-       33         1951       nL1       0-       42         1953       aW       20-       6         1954       nW1       6-       0         1955       nW1       17-       13         1956       nW1       14-       7	1999       aW       31-       7         2000       hW       42-       21         2001       aW       31-       17         2002       hW       21-       9         2003       aL       21-       35         2004       hW       24-       10         2005       aW       52-       14         2006       hW       17-       0         2007       aW       33-       21         2008       hW       17-       14         2009       aW       42-       13         2010       hW       37-       7         2011       aW       30-       0
$\begin{array}{cccccccccccccccccccccccccccccccccccc$	$\begin{array}{cccccccccccccccccccccccccccccccccccc$	$\begin{array}{cccccccccccccccccccccccccccccccccccc$	1942       nW4       20-       14         1945       nL1       13-       31         1946       nT1       21-       21         1947       nL1       7-       41         1948       nL1       0-       28         1949       nL1       0-       26         1950       nL1       6-       45         1951       nL1       0-       33         1952       nL1       0-       42         1953       aW       20-       6         1954       nW1       6-       0         1955       nW1       17-       13         1956       nW1       14-       7	1999       aW       31-       7         2000       hW       42-       21         2001       aW       31-       17         2002       hW       21-       9         2003       aL       21-       35         2004       hW       24-       10         2005       aW       52-       14         2006       hW       17-       0         2007       aW       33-       21         2006       hW       17-       14         2009       aW       42-       13         2010       hW       37-       7         2011       aW       30-       0
$\begin{array}{cccccccccccccccccccccccccccccccccccc$	$\begin{array}{cccccccccccccccccccccccccccccccccccc$	$\begin{array}{cccccccccccccccccccccccccccccccccccc$	1942 nW4 20- 14 1945 nL1 13- 31 1946 nT1 21- 21 1947 nL1 7- 41 1948 nL1 0- 28 1949 nL1 0- 26 1950 nL1 6- 45 1951 nL1 0- 33 1952 nL1 0- 42 1953 aW 20- 6 1954 nW1 6- 0 1955 nW1 17- 13 1956 nW1 14- 7 <b>NEUTRA</b> 1. Roanoke 2. Richmond 3. Lynchburg 4. Norfolk 5. Winston-Salem, N.C. 6. Bluefield, W. Va. 7. Bedford 8. Staunton 9. Charlotte, N.C. 10. Danville 11. Knoxville, Tenn. 12. Columbia, S.C. 13. Huntington, W. Va.	1999       aW       31-       7         2000       hW       42-       21         2001       aW       31-       17         2002       hW       21-       9         2003       aL       21-       35         2004       hW       24-       10         2005       aW       52-       14         2006       hW       17-       0         2007       aW       33-       21         2008       hW       17-       14         2009       aW       42-       13         2010       hW       37-       7         2011       aW       30-       0
$\begin{array}{cccccccccccccccccccccccccccccccccccc$	$\begin{array}{cccccccccccccccccccccccccccccccccccc$	$\begin{array}{cccccccccccccccccccccccccccccccccccc$	1942 nW4 20- 14 1945 nL1 13- 31 1946 nT1 21- 21 1947 nL1 7- 41 1948 nL1 0- 28 1949 nL1 0- 26 1950 nL1 6- 45 1951 nL1 0- 42 1953 aW 20- 6 1954 nW1 6- 0 1955 nW1 17- 13 1956 nW1 14- 7 <b>NEUTRA</b> 1. Roanoke 2. Richmond 3. Lynchburg 4. Norfolk 5. Winston-Salem, N.C. 6. Bluefield, W. Va. 7. Bedford 8. Staunton 9. Charlotte, N.C. 10. Danville 11. Knoxville, Tenn. 12. Columbia, S.C. 13. Huntington, W. Va. 14. Birmingham, Ala.	1999       aW       31-       7         2000       hW       42-       21         2001       aW       31-       17         2002       hW       21-       9         2003       aL       21-       35         2004       hW       24-       10         2005       aW       52-       14         2006       hW       17-       0         2007       aW       33-       21         2008       hW       17-       14         2009       aW       42-       13         2010       hW       37-       7         2011       aW       30-       0
$\begin{array}{cccccccccccccccccccccccccccccccccccc$	$\begin{array}{cccccccccccccccccccccccccccccccccccc$	$\begin{array}{cccccccccccccccccccccccccccccccccccc$	1942 nW4 20- 14 1945 nL1 13- 31 1946 nT1 21- 21 1947 nL1 7- 41 1948 nL1 0- 28 1949 nL1 0- 26 1950 nL1 6- 45 1951 nL1 0- 42 1953 aW 20- 6 1954 nW1 6- 0 1955 nW1 17- 13 1956 nW1 14- 7 <b>NEUTRA</b> 1. Roanoke 2. Richmond 3. Lynchburg 4. Norfolk 5. Winston-Salem, N.C. 6. Bluefield, W. Va. 7. Bedford 8. Staunton 9. Charlotte, N.C. 10. Danville 11. Knoxville, Tenn. 12. Columbia, S.C. 13. Huntington, W. Va. 14. Birmingham, Ala. 15. Greensboro, N.C.	1999       aW       31-       7         2000       hW       42-       21         2001       aW       31-       17         2002       hW       21-       9         2003       aL       21-       35         2004       hW       24-       10         2005       aW       52-       14         2006       hW       17-       0         2007       aW       33-       21         2008       hW       17-       14         2009       aW       42-       13         2010       hW       37-       7         2011       aW       30-       0
$\begin{array}{cccccccccccccccccccccccccccccccccccc$	$\begin{array}{cccccccccccccccccccccccccccccccccccc$	1973       hW       36-       13         1974       aW       56-       21         1975       hW       13-       10         1976       aL       21-       28         1977       hL       21-       23         1978       aL       14-       24         1979       hL       10-       17         1980       aL       7-       31         1988       aL       14-       41         1999       hL       7-       41         1990       aL       28-       39         1991       nL20       20-       33         2000       nL28       29-       46         2001       nL28       29-       46         2002       nL       17-       30         2005       nL25       22-       27         2007       hW       40-       21         2008       aL       20-       30         2010       nW9       44-       33         BOSTON         COLLEGEE         Tech leads 14-6-0         1993       aL       34-	1942 nW4 20- 14 1945 nL1 13- 31 1946 nT1 21- 21 1947 nL1 7- 41 1948 nL1 0- 28 1949 nL1 0- 26 1950 nL1 6- 45 1951 nL1 0- 42 1953 aW 20- 6 1954 nW1 6- 0 1955 nW1 17- 13 1956 nW1 14- 7 <b>NEUTRA</b> 1. Roanoke 2. Richmond 3. Lynchburg 4. Norfolk 5. Winston-Salem, N.C. 6. Bluefield, W. Va. 7. Bedford 8. Staunton 9. Charlotte, N.C. 10. Danville 11. Knoxville, Tenn. 12. Columbia, S.C. 13. Huntington, W. Va. 14. Birmingham, Ala.	1999       aW       31-       7         2000       hW       42-       21         2001       aW       31-       17         2002       hW       21-       9         2003       aL       21-       35         2004       hW       24-       10         2005       aW       52-       14         2006       hW       17-       0         2007       aW       33-       21         2008       hW       17-       14         2009       aW       42-       13         2010       hW       37-       7         2011       aW       30-       0 <b>XL SITEES</b> 17. Louisville, Ky. 18. Washington, D.C. 19. Raleigh, N.C. 20. Orlando, Fla. 21. Portsmouth 22. Alexandria 23. Baltimore, Md. 24. Atlanta, Ga. 25. Jacksonville, Fla. 26. Memphis, Tenn. 27. El Paso, Texas 28. New Orleans, La. 29. Miami, Fla. 30. Nashville, Tenn.
$\begin{array}{cccccccccccccccccccccccccccccccccccc$	$\begin{array}{cccccccccccccccccccccccccccccccccccc$	$\begin{array}{cccccccccccccccccccccccccccccccccccc$	1942 nW4 20- 14 1945 nL1 13- 31 1946 nT1 21- 21 1947 nL1 7- 41 1948 nL1 0- 28 1949 nL1 0- 26 1950 nL1 6- 45 1951 nL1 0- 42 1953 aW 20- 6 1954 nW1 6- 0 1955 nW1 17- 13 1956 nW1 14- 7 <b>NEUTRA</b> 1. Roanoke 2. Richmond 3. Lynchburg 4. Norfolk 5. Winston-Salem, N.C. 6. Bluefield, W. Va. 7. Bedford 8. Staunton 9. Charlotte, N.C. 10. Danville 11. Knoxville, Tenn. 12. Columbia, S.C. 13. Huntington, W. Va. 14. Birmingham, Ala. 15. Greensboro, N.C.	1999       aW       31-       7         2000       hW       42-       21         2001       aW       31-       17         2002       hW       21-       9         2003       aL       21-       35         2004       hW       24-       10         2005       aW       52-       14         2006       hW       17-       0         2007       aW       33-       21         2008       hW       17-       14         2009       aW       42-       13         2010       hW       37-       7         2011       aW       30-       0 <b>XL SITEES</b> 17. Louisville, Ky. 18. Washington, D.C. 19. Raleigh, N.C. 20. Orlando, Fla. 21. Portsmouth 22. Alexandria 23. Baltimore, Md. 24. Atlanta, Ga. 25. Jacksonville, Fla. 26. Memphis, Tenn. 27. El Paso, Texas 28. New Orleans, La. 29. Miami, Fla. 30. Nashville, Tenn.

# NCAA COMPLIANCE

### INFORMATION FOR PROSPECTS AND THEIR PARENTS

Compliance with NCAA rules is a never-ending process that requires diligence on the part of the Virginia Tech Department of Athletics and the entire university community. Below is a brief summary of the basic issues that may face a potential student-athlete during his/her recruitment by a Division I college or university.

1. For NCAA rules purposes, you become a "prospective student-athlete" - commonly referred to as a prospect – once you have started classes for the ninth grade (seventh grade for men's basketball).

2. A "representative of an institution's athletics interests" (commonly referred to as a booster) is defined by the NCAA as anyone who:

- Is now, or previously has been, a member of any organization promoting the institution's intercollegiate athletics program;
- Has made a financial contribution to the athletics program or an athletics booster organization;
- Has helped arrange any employment for a student-athlete;
- Has been involved, in any way, in the promotion of the athletics program.

3. Please be aware that any former Virginia Tech student or former or current member of the Hokie Club is automatically considered a Virginia Tech booster. According to NCAA rules, once an individual is identified as a booster, he/she retains that status forever.

4. A booster may not solicit the enrollment of a prospect with the goal of athletics participation in any manner (no phone calls, letters or inperson encounters). On those occasions when a booster unavoidably comes into contact with a prospect, conversation must be limited to normal civility. The conversation must conclude quickly, and no recruitment may occur.

5. It is not permissible for you (or your family)

to receive any benefit, inducement or arrangement such as cash, clothing, cars, improper expenses, transportation, gifts or loans to encourage you to sign a National Letter of Intent or to attend any college.

168

6. A "contact" is any offcampus, face-to-face encounter between you or your parent(s) or a legal guardian and a member of a college coaching staff during which any dialogue occurs beyond an exchange of greeting. NCAA rules do not permit contacts until July 1 prior to a prospect's senior year.

7. An "evaluation" is any off-campus activity by a member of a college coaching staff designed to assess your academic qualifications or athletic ability, including any visit to your high school (during which no contact occurs) or the observation of any practice or competition in which you participate.

8. The timing for phone calls depends on the sport that is recruiting you. Football coaches may begin on April 15 of the prospect's junior year (one call between April 15 and May 31 is permitted). After May 31, regular calls not to exceed one per week may begin for football on September 1 after the junior year.

If you are a prospect, unlimited calls to you or your family may be made under the following circumstances:

- During the five days immediately before your official (paid) visit to a collegiate institution:
- On the day of a coach's off-campus contact with you;
- During the time beginning with the initial National Letter of Intent signing date in your sport, through the two days after the signing date; and
- In the sport of football only, during the 48 hours prior to and 48 hours after 7 a.m., on the initial signing date for the National Letter of Intent.
- In the sport of football, baseball, men's & women's basketball, cross country/track & field, women's lacrosse, softball and volleyball, during the permissible offcampus contact periods.
- The calendar day after you sign a National Letter of Intent or Virginia Tech's written offer of admission and/or financial aid: or Virginia Tech received a financial deposit in response to your offer of admission.

Coaches also may accept collect calls, and athletics departments are permitted to utilize a toll-free number to receive telephone calls from you (or your family) on or after July 1 following your junior year. You or your family may call a college coach at your expense at any time.

### **VIRGINIA TECH ATHLETICS** WINNING THE RIGHT WAY

9. In all sports except men's basketball, letters to you from coaches are permitted beginning September 1 following your sophomore year in high school. A Division I school may provide you with the following printed materials. These following materials must be sent via regular first-class mail service:

- General correspondence, including letters, U.S. Postal Service postcards and institutional note cards;
- Game programs which may not include posters and one Student-Athlete Handbook;
- NCAA educational information;
- Pre-enrollment information after signing a National Letter of Intent or other written commitment to the university;
- Official academic, admissions and student services publications published or videotapes produced by the institution and available to all students;
- Schedule and business cards;
- Questionnaires which may be provided at any time; and
- · Camp brochures, which may be provided at any time (provided it is not at a competition).

10. An "Official Visit" is a visit by a prospect to a college where the college pays for some or all of the prospect's expenses. These expenses may include transportation, lodging, meals and/ or entertainment. Official Visits are permissible once a prospect has started classes for their senior year.

The purpose of the Virginia Tech Compliance Office is to help make you aware of relevant NCAA rules and assist you in guarding your eligibility. Ultimately, however, you are responsible for protecting your eligibility. This page is provided as a quick-reference guide to give you a basic understanding of NCAA recruiting rules. We encourage you to visit our webpage at www. athletics.vt.edu/compliance for additional information and links providing comprehensive quidance concerning the full range of NCAA regulations. Also, please feel free to call or e-mail any member of the Hokie Compliance Team if you have any questions.



Bert Locklin Assistant AD for Compliance

## COMPLIANCE TEAM



Heather LaFon Director of Compliance



Vickie Sarfo-Kantanka Assistant Director of Compliance



Bridget McSorley Compliance Assistant

Tim Parker Associate AD for Compliance

# UNIVERSITY AND MEDIA INFORMATION

Head coach Frank Beamer and members of the football program are readily accessible to the media for their needs.

# VIRGINIATECH

### A UNIVERSITY INVENTING THE FUTURE

Dedicated to its motto, *Ut Prosim* (That I May Serve), Virginia Tech takes a hands-on, engaging approach to education, preparing scholars to be leaders in their fields and communities. As the commonwealth's most comprehensive university and its leading research institution, Virginia Tech offers 215 undergraduate and graduate degree programs to more than 30,000 students and manages a research portfolio of \$450 million. The university fulfills its land-grant mission of transforming knowledge to practice through technological leadership and by fueling economic growth and job creation locally, regionally, and across Virginia.

### LEARNING

Virginia Tech's challenging academic standards attract high-achieving students. More degree programs are available through the university's eight colleges (Agriculture and Life Sciences, Architecture and Urban Studies, Engineering, Liberal Arts and Human Sciences, Natural Resources and Environment, Pamplin College of Business, Science, and Virginia-Maryland Regional College of Veterinary Medicine) and Graduate School than at any other university in the commonwealth. Some 93 percent of all departments offer e-learning courses.

### DISCOVERY

The university's groundbreaking research transforms lives and communities. Virginia Tech ranks in the top 50 research universities in the United States, and with more than 100 research centers and seven university-wide research institutes, the university also consistently ranks among the top institutions in industry-supported research. Tech's nationally and internationally recognized faculty and motivated students are involved in more than 3,500 research projects in fields ranging from biotechnology to materials, from the environment and energy to food and human health, and from transportation to computing information.

### ENGAGEMENT

As part of Virginia Tech's outreach mission and in adherence to its motto, the university serves and engages the citizens of the commonwealth, the nation, and the world. The university is involved in a multitude of economic and community development projects, many of which focus on education and the dissemination of knowledge to the global society in which we live.

Professionals, organizations, and communities tap Virginia Tech's vast resources, expertise, and research results through hundreds of continuing and professional education programs and five campus centers located throughout the commonwealth. The institution has a long history of providing innovative distance-learning techniques to meet the various needs of working adults and other nontraditional students.

The Inn at Virginia Tech and Skelton Conference Center on campus and The Hotel Roanoke & Conference Center in Roanoke, both owned by Virginia Tech, support the university's outreach mission by working with faculty to plan and host conferences and continuing education and professional programs.

Virginia Tech manages more than \$92 million in funded economic development projects in 44 countries and encourages faculty members to develop global course content and study-abroad opportunities for students. In 2011-12, more than 2,230 students from more than 100 foreign countries studied at Tech, while more than 1,200 Virginia Tech students studied abroad.

Virginia Cooperative Extension, operated jointly by Virginia Tech and Virginia State University, has been helping people improve their economic, cultural, and social well-being for nearly a century. With 106 city/county offices, tens of thousands of volunteers, and programs across the state, Extension reaches and teaches millions of Virginians annually.



170

Burruss Hall





## AT A GLANCE

- Located in Blacksburg, Virginia
- Comprised of nine colleges and the Graduate School
- Approximately 65 bachelor's degree programs
- Approximately 150 master's and doctoral degree programs
- Total enrollment on and off campus is about 31,000
- Main campus includes more than 125 buildings, 2,600 acres and an airport
- Ranks 47th in university research expenditures in the United States
- Adjacent Corporate Research Center
- The Virginia Tech Carilion School of Medicine and Research Institute opened in fall 2010.
- The Virginia Tech Research Center Arlington opened in 2011

### **INTERESTING FACTS & FIGURES**

- The university's annual budget for 2012-13 is more than \$1.2 billion.
- Virginia Tech has approximately 225,000 living alumni from every state and more than 100 countries.
- All campus facilities, including residence halls, have high-speed connections to voice, data and video communications.
- Virginia Tech's fully computerized library contains more than 2.3 million volumes, an array of specialized collections and numerous electronic databases.
- Virginia Tech is one of three public universities in the country that offers the combined advantages of a military-style leadership development program here it is through the Virginia Tech Corps of Cadets and a traditional academic and social life.
- The *Princeton Review* ranked Virginia Tech in the top 50 nationally among public universities in its "Best Value Colleges" for 2011.
- U.S. News & World Report ranked the College of Engineering's undergraduate program 15th in the nation and its graduate program 24th.

- A *Wall Street Journal* survey of 479 employers in 2010 ranked Virginia Tech 13th in the nation for preparing graduates to succeed on the job.
- DesignIntelligence ranked Virginia Tech's undergraduate architecture program third in the nation for 2012.
- Dining Services was ranked second in the nation for Best Campus Food in 2011 by the *Princeton Review* and No. 3 in the nation in 2010 by the *Parents and Colleges* publication.
- The university's Department of Forest Resources and Environmental Conservation was ranked second in North America in recent study conducted by Auburn University.
- Virginia Tech, with an average starting salary of \$51,600 for graduates, ranked fifth in the nation in that metric among NCAA Football Bowl Subdivision (FBS) schools, behind Stanford, Duke, Georgia Tech and Notre Dame, according to the website Payscale.com.

# CHARLES STEGER UNIVERSITY PRESIDENT

Now in his thirteenth year as President of Virginia Tech, Dr. Charles Steger is pursuing the course he laid out to establish Virginia Tech among the nation's premier research institutions. Steger has provided visionary leadership in the creation and implementation of a bold vision and strategic plan, with a demand for quality across all aspects of the academic enterprise. Among the highlights of his presidency to date are the university's adoption of the Principles of Community (2005) and the Virginia Tech Climate Action Commitment (2009). In the minds of many, Steger will best be remembered for making the impossible a reality. He will be forever credited with negotiating Virginia Tech's entrance into the Atlantic Coast Conference in 2004 - a 50-year dream-come-true for Hokie fans. He is currently the Chairman of the Bowl Championship Series (BCS) Presidential Oversight Committee.

One of the most exciting new initiatives to become reality was the completion of the new 144,000-square-foot Virginia Tech Research Center-Arlington (VTRC-A) in 2011 to enhance the university's presence in the National Capital Region and ability to compete for major research grants and contracts.

In addition, the Virginia Tech Carilion Research Institute is fully operational in a new 152,000-square-foot building in Roanoke. VTCRI is now the hub for the world-wide interactive functional brain imaging network.

Another initiative on the horizon is the new Center for the Arts that will open in the fall of 2013. This 130,000-square-foot facility will feature a 1,300-seat performance hall, visual art galleries, and innovative creative technology lab spaces. At the intersection of North Main Street and Alumni Mall, its location symbolizes the university's commitment to the arts and its importance to the university and the broader community.

Since Steger became president, the university has added over 2.4 million square feet of space, mostly in new construction. This surpasses all growth that occurred over the entire period between 1872 and 1960.

During his tenure, the university's annual research expenditures have increased more than 300 percent, now topping \$450 million. According to the National Science Foundation (NSF), Virginia Tech is the only Virginia university to rank in the top 50 out of 679 universities in the nation in sponsored research. Shortly after Steger took office, the university launched the Virginia Bioinformatics Institute, which has already secured well over \$100 million in external research funding. Virginia Tech has also partnered with a number of other universities to further leverage its research strengths and resources, including Johns Hopkins University, Wake Forest University, the University of Virginia, the University of Maryland, and Georgetown University. Concurrent with the expanding research agenda, the university has expanded its outreach efforts like never before. For example, Virginia Tech has partnered in numerous initiatives in Southside Virginia, including the renowned Institute for Advanced Learning and Research (IALR), which are advancing both educational and economic development opportunities.

A hallmark of Steger's administration is his commitment to the students. With his leadership, the university has reaffirmed its core mission of undergraduate education. The university is dedicated to fostering a research-intensive environment that offers students an opportunity to learn the scientific process while enhancing their critical-thinking skills. Recognizing that graduates will be entering a global economy, Virginia Tech initiated a comprehensive International Strategic Plan and has doubled the number of students participating in international education opportunities.

In 2010, Steger was selected as a recipient of the Michael P. Malone International Leadership Award, sponsored by the Association of Public and Land-grant Universities. During his presidency, five international centers have been established around the globe, and another is being developed in India. While dean of CAUS, Steger was the driving force behind the establishment of Virginia Tech's Center for European Studies and Architecture in Switzerland, which has hosted hundreds of study abroad students from departments across the university.

Another of the most memorable contributions of Steger's administration was his role in the Higher Education Restructuring Act, which took effect in July 2006. Steger was one of the leaders among university presidents to help define a ground-breaking new relationship between the commonwealth of Virginia and its colleges and universities, which enables greater institutional flexibility and potential for growth. This legislation was intended to enable Virginia Tech to perform long-range planning, ensure a stable and predictable revenue stream, and ultimately ensure a quality education for its students.

In 2011, the university successfully completed an aggressive fundraising campaign to "invent the future," surpassing the \$1 billion goal by more than \$100 million. These funds provide the university with a margin of excellence for its academic agenda. Private support from Virginia Tech's alumni and friends continues to play an essential role in this university community.

Virginia Tech remains one of the most competitive institutions in the state. The university received more than 20,000 applications for the class entering in the fall of 2012. Students offered admission posted an average math and critical reading SAT score of 1251 and an average high school GPA of 4.0. The number of students from underrepresented groups who were offered and accepted admission is up slightly over last year.

Steger received his Bachelor of Architecture degree, Master of Architecture degree, and Ph.D.



in Environmental Science and Engineering from Virginia Tech. His passion for teaching led him to leave a career in the private sector as a professional architect and planner to return to Virginia Tech to teach in the College of Architecture and Urban Studies (CAUS). When he became Dean in 1981 at the age of 33, he was the youngest architecture dean in the nation. After 12 years in that role, he was appointed Vice President for Development and University Relations (1993-2000) before being named President in 2000.

Dr. Steger has been President of the Council of Presidents of the Southeastern Universities Research Association (SURA). He is a member of the National Council on Competitiveness, the Association of Governing Boards, the Economic Club of Washington, D.C., the National Institute of Building Sciences (NIBS), the Senior Advisory Group of the Northern Virginia Technology Council Board of Directors, and the Board of the Innovative Technology Authority that oversees Virginia's Center for Innovative Technology. He is Chairman of the Virginia Council of Presidents and chair of the Virginia Space Grant Consortium. He serves on the Council of Higher Education's General and Professional Advisory Committee and the Virginia Business Higher Education Council. He has been appointed by five Governors of Virginia to serve on various entities including the Steering Committee of the Governor's Higher Education Summit, Virginia Institute for Defense and Homeland Security, and the Secure Virginia Initiative. In May 2010, he was named to the Governor's Commission on Higher Education Reform, Innovation, and Investment. His most recent publications include book chapters on the topics of the business of education and the university presidency.

Steger is a Fellow in the American Institute of Architects (AIA) and holds the William C. Noland Award and the Distinguished Achievement Award from the Virginia Society AIA. The New Century Technology Council awarded him its 2004 Compass Award for visionary thinking and leadership in the field of information technology.

Credited with calm leadership during a very difficult period, President Steger led the university through an extended recovery period in the aftermath of the April 2007 tragedy.

In 2009, President Steger received the Chief Executive Leadership Award from the Council for the Advancement and Support of Education (CASE) District III for outstanding leadership and service in support of education.

# JIM WEAVER DIRECTOR OF ATHLETICS

James C. Weaver, whose innovative ideas and work as a reformer have made him one of college athletics' most popular administrators, is the director of athletics at Virginia Tech.

Weaver, 67, was appointed on Sept. 24, 1997, and has been a tireless leader on behalf of Tech athletics. His efforts were recognized in 2009 when he accepted the prestigious John L. Toner Award, which is presented annually by the National Football Foundation & College Hall of Fame. The award is given to a director of athletics who has demonstrated superior administrative abilities and shown outstanding dedication to college athletics and particularly college football.

In his 15 years on the job at Tech, Weaver has taken steps to place increased emphasis on projects benefiting student-athletes. Under his leadership, the athletics department entered into a comprehensive agreement with NIKE beginning in 2007-08 which provides uniforms, clothing and equipment for all Virginia Tech varsity teams over an eight-year period. He created a comprehensive awards program for letterwinners and has initiated and funded an annual awards banquet. The Monogram Club was revitalized in 1998 and provides several benefits to former Hokie athletes, trainers and managers.

A top personal priority for Weaver is the continuing improvement of Tech's facilities. Progress is evident in a number of new facilities now in use or currently under construction.

A new football locker room and lounge has been constructed adjacent to Jamerson Athletic Center. The three-story building was completed in 2010 and features a spacious locker room for players and coaches, as well as a lounge on the second floor and a wrestling facility on the third floor. The vacated space in Jamerson has been renovated to provide expanded weight training, sports medicine and locker room facilities for Olympic sport teams.

Plans for a new indoor football practice facility have been approved. This project calls for a regulation-sized AstroTurf surface in a field house conveniently located to the outdoor football practice field. This will allow the indoor track to stay up year-round in Rector Field House.

The remodeling of Lane Stadium's west side was completed in time for Tech's 2006 home opener. It involved the construction of additional new luxury suites, a new President's area, four private club seating areas, a ticket office, athletic fund offices, a memorabilia area and a new student academic services area.

Tech's basketball staffs and teams moved into their new practice facility in 2009. The \$20 million building boasts two practice gyms, a 3,000 square-foot basketball weight room, coaches' offices, film rooms and locker rooms.

Weaver presided over Tech's move into the Atlantic Coast Conference in 2004-05, when Virginia Tech and Miami were officially introduced as the 10th and 11th members of the ACC, effective July 1, 2004.



Weaver renegotiated Tech's multimedia rights contract with IMG College, creating an agreement which went into effect in 2008-09 and extends for 10 years to provide enhanced revenue for the athletics department. In the Fall of 2000, Weaver arranged a joint venture with IMG to commit \$2 million to purchase new scoreboards, upgrade sound systems, install an L.E.D. video display screen at Lane Stadium (which was enlarged for the 2005 season) and place two wall-mount L.E.D. video screens in Cassell Coliseum.

Weaver came to Tech from Western Michigan University where he was director of athletics from January 1996 until he came to Blacksburg. Prior to that, he was AD for three and a half years at UNLV, where he reconstructed a troubled athletic department.

Weaver brings a "Penn State mentality" to the position. He says that various schools' interest in him as a reformer through the years can be traced to Penn State and its reputation for how it conducts business in intercollegiate athletics. It was with the Nittany Lions' football team that Weaver first made a name for himself in athletics. He was a center and linebacker on Penn State teams coached by the legendary Rip Engle and Joe Paterno.

A native of Harrisburg, Pa., Weaver was recruited to Penn State by Engle. He played three seasons under Engle and one under Paterno.

"I learned a lot from Joe Paterno," Weaver says. "One thing he said certainly has stuck with me. 'You either get better or you get worse. You never stay the same.'"

Weaver graduated from Penn State in 1967 with a bachelor's in psychology and rehabilitation education. He received a master's in college counselor education, also from Penn State, in 1968.

Weaver started a coaching career as an assistant at Penn State for six seasons. During that time, the Lions played in five bowl games – the Cotton, Gator, Sugar and Orange (twice).


He later was the offensive coordinator at Iowa State and head coach for one season at Villanova in 1974. He also spent five years as an assistant professor at Clarion State and three years as director of franchise sales at Athletic Attic.

Prior to landing the athletic director's job at UNLV, Weaver spent nine years at the University of Florida. He was a strong force at Florida in the field of compliance and concluded his time there as associate athletics director.

Weaver drew rave reviews at UNLV for his fund-raising expertise. He generated nearly \$15 million in his time there and built a new athletic complex.

While at Western Michigan, Weaver announced creation of a \$7 million football center, stabilized fluctuating revenues and installed a CHAMPS Life Skills program.

Weaver and his wife Traci have four sons – Josh, Paul, Cole and Craig.



Weaver poses with his wife Traci and four sons – (I-r) Paul, Josh, Craig and Cole – after being presented the Toner Award in 2009.

# DEPARTMENT DIRECTORY

ADMINISTRATION	
Jim Weaver Director of Athletics	
Sharon McCloskey	231-8137
Tim East Associate Director of Athletics for External Affairs	231-6600
Tom Gabbard Associate Director of Athletics for Internal Affairs	231-1828
Chris Helms Associate Director of Athletics for Olympic Sports	231-3869
Jon Jaudon Associate Director of Athletics for Administration	231-1830
John Ballein Associate Athletics Director for Football Operations	231-9988
Tim Parker Associate Director of Athletics for Compliance	231-2937
Mike Gentry Associate Director of Athletics for Athletic Performance	231-2984
Reyna Gilbert-Lowry Assistant Director of Athletics for Student Life	
Mike Goforth Associate Director of Athletics for Sports Medicine	231-7742
Lisa Rudd Associate Director of Athletics for Financial Affairs	231-6553
Dave SmithAssistant Athletics Director for Communications	231-9965
Sandy Smith Assistant Athletics Director for Ticketing Services	231-6731
Jeremy Wells Assistant Athletics Director for Marketing & Promotions	231-2515
Pam Linkous Director of Human Resources and NCAA Initiatives	231-3142

### ADMINISTRATIVE SUPPORT

Maryanne Baffi	Administrative Assistant (Baseball, Softball, Wrestling)	
Jean Ann Bailey	Administrative Assistant, Marketing and Promotions	
Vickie Graham		
Lisa Maddox	Administrative Assistant, Olympic Sports	
Penny Martin	Administrative Assistant to SWA and External Affairs	231-8137
Theresa Repass	Sports Medicine Clerk	
Tina Piemonte	Administrative Assistant, Olympic Sports	231-5037
Vacant	Administrative Assistant, Olympic Sports	231-6351
Carmela Smith	Administrative Assistant to the Athletics Director	
Shelby Smith	Internal Affairs, Golf	
Sandy Weber	Office Manager, Sports Medicine/Athletic Performance	231-7741
Joyce Wynn	Administrative Assistant, Administration	231-5497

ATHLETIC FUND		231-6618
Lu Merritt	Director of Development for Intercollegiate Athletics	
John Moody	Senior Assistant to the Director of Development, Intercollegiate Athletics	
Diana Adkins	Alumni Program Coordinator	231-8481
Brandy Barrow	Fiscal Technician	231-0484
Terry Bolt	Director of Development for Special Gifts and the Athletic Annual Fund	
Jane Broadwater	Executive Secretary	
Scott Davis	Associate Director of Development	231-1936
David Everett	Director of Major Gifts for Intercollegiate Athletics	
	Accountant	
Dana Partin	Fiscal Assistant	231-5013
Brian Thornburg	Associate Director of Development	

### ATHLETIC PERFORMANCE

Mike Gentry	Associate Director of Athletics for Athletic Performance	231-2984
Gary Bennett, Ph.D	Sport Psychologist	231-2556
Megan Evans	Strength & Conditioning Coordinator for Olympic Sports	231-7386
Jennie Schafer	Director of Sports Nutrition	231-9910
Jarrett Ferguson	Director of Strength & Conditioning for Football	231-8207
David Jackson	Director of Strength & Conditioning for Basketball Programs	231-7857
Terry Mitchell	Director of Strength & Conditioning for Olympic Sports	231-7386
Keith Short	Strength & Conditioning Coordinator for Football	231-8207
Vacant	Coordinator for Basketball Programs	

HLETICS COMMUNICATI	ONS	
Dave Smith	Assistant Athletics Director for Communications	
Anne Panella	Publications Director	
Bill Dyer	Associate Director	
April Goode	Associate Director	
Bryan "BJ" Johnston	Associate Director	
Dave Knachel	Photography Coordinator	
Jimmy Robertson	Editor, Inside Hokie Sports	
Marc Mullen	Assistant Director, Inside Hokie Sports	
Damian Salas	Director, Internet Services/Webmaster	
Mary Francis Czarsty	Graphic Designer/Web Designer	
Stacey Wells	Graphic Designer/Web Designer	
Donna Smith	Administrative Assistant	

### ATHLETICS MANAGEMENT STAFF



**Chris Helms** Associate A.D., Olympic Sports



Mike Goforth Associate A.D., Sports Medicine



Dave Smith Assistant A.D., Athletics Comm.



Pam Linkous Dir., Human Resources & NCAA Initiatives



Sharon McCloskey Senior Associate A.D./SWA



Jon Jaudon Associate A.D., Administration



Tim East

Associate A.D.,

External Affairs

John Ballein Associate A.D., Football Operations



Tim Parker Associate A.D., Compliance



Sandy Smith Assistant A.D., Ticketing Services



Lisa Rudd

Jeremy Wells Assistant A.D., Marketing & Promotions



Lu Merritt Dir., Development for Intercollegiate Athletics



Cara Walters Game Operations Manager



**Russ Whitenack** Director of the Monogram Club

### **VIRGINIA TECH ATHLETICS**

Jamerson Athletics Center/Cassell Coliseum/Merryman Center/ West Side Lane Stadium/Hahn Hurst Basketball Practice Center Blacksburg, VA 24061 • All phone numbers are area code 540



Tom Gabbard Associate A.D., Internal Affairs




Mike Gentry Associate A.D., Athletic Performance



Revna Gilbert-Lowry Assistant A.D., Student Life



Jermaine Holmes Dir., Student-Athlete Academic Support



ACILITIES, GAME OPERATIONS AND GROUNDS
Eric Bremner Landscape/Horticulture Manager 231-2840
Jerry Cheynet Game Operations Coordinator 231-6067
Greig Denny Director, Burrows-Burleson Tennis Center/
Field House 231-5908
Jessica Hartman Assistant Manager, Burrows-Burleson
Tennis Center 231-5908
Tyler Brewer Fields Coordinator (Baseball) 231-6067
Andy McReynolds Fields Coordinator 231-6067
Buford Meredith Grounds Coordinator 231-6067
Pete Pool Facilities Coordinator (Stadium) 231-6067
Emerson Pulliam Fields Coordinator 231-6067
Kent Sheets Facilities Manager 231-2199
James Torgersen Facilities Manager 231-7584
Ronnie Turpin Maintenance Supervisor
Casey Underwood Director of Outside Facilities 231-6067
Don Vaughn Game Operations Assistant 231-8284
Cara Walters Game Operations Manager 231-9963
DOTBALL

BASEBALL ...... 231-3671

BASKETBALL (MEN'S) ...... 231-6725

Andrew Moore...... Director of Men's Basketball Operations .... 231-4412

John Janovsky ...... Video Coordinator ..... 231-9978 Sharon Spradlin ....... Administrative Assistant...... 231-6725 

Mike Kunigonis ...... Assistant Coach ..... 231-3098 Pat Mason ...... Assistant Coach ...... 231-9976

Pete Hughes ..... Head Coach

James Johnson ..... Head Coach Kurt Kanaskie ..... Assistant Coach Mark Byington ..... Assistant Coach

Dennis Wolff..... Head Coach Chantelle Anderson..... Assistant Coach Billi Godsey..... Assistant Coach Tom Joyce..... Assistant Coach

Ramon Williams ..... Assistant Coach

Ryan Connolly..... Volunteer Assistant Coach

### FOOTBALL

Frank Beamer Head Coach	231-4132
Coaching Staff	231-6368
Shane Beamer, Cornell Brown, Bud Foster, Torrian Gray, Curt Ne	ewsome,
Mike O'Cain, Kevin Sherman, Bryan Stinespring, Charley Wiles	
Billy Hite Assistant to Head Coach/Senior Advisor	
Jim Cavanaugh Director of Recruiting and High School Re	lations
John Ballein Associate A.D. for Football Operations	231-9988
Bruce Garnes Deputy Director of Football Operations	231-9991
Diana Clark Executive Secretary to Head Coach	231-4132
Lisa Marie Administrative Assistant	231-6368
Kristie Verniel Administrative Assistant	231-9991

# DEPARTMENT DIRECTORY

### GOLF (MEN'S)

Jay Hardwick Head Coach	. 231-6435
Brian Sharp Associate Head Coach	. 231-6435

### HOUSEKEEPING

Connie Amos	Cassell/Jamerson/Merryman	231-2199
Kelly Cahill	Stadium	231-6067
Kathy Carter	Cassell/Jamerson/Merryman	231-2199
Avery Dolinger	Stadium	231-6067
Tree Dove	Supervisor (Cassell/Jamerson/Merryman)	231-2199
Sandra Duncan	Stadium	231-6067
Paul Farrier	Cassell/Jamerson/Merryman	231-6067
Chester Handy	Cassell/Jamerson/Merryman	231-2199
Clara Kinzie	Stadium	231-6067
Eddie Mataj	Stadium	231-6067
Delores Rose	Cassell/Jamerson/Merryman	231-2199
Pandoria Ross	Cassell/Jamerson/Merryman	231-2199
	Cassell/Jamerson/Merryman	

### INFORMATION SYSTEMS

Tommy Regan	Director o	f Information	Systems	231-7539
Chris Mayer	Computer	Technician	-	231-9361

### 

Rick Barakat	Vice-President and General Manager	
Jeff Schumate	Associate General Manager	
Jon Zeitz	Senior Account Executive	
Kyle Winchester	Account Executive	
Ashleigh Waddle	Marketing Assistant	
Bill Roth	Director of Broadcast Operations	
Andrew Allegretta	Assistant Director of Broadcasting	
Mike Burnop	Broadcast Commentator/	
	New River Office Supply	552-6611

### LACROSSE (WOMEN'S)

Megan Burker	. Head Coach	231-8285
Lindsay Lewis	Assistant Coach	231-9454
Sarah Jonson	Assistant Coach	231-2776

### **MARKETING & PROMOTIONS**

Jeremy Wells	Assistant A.D. for Marketing & Promotions	231-2515	
Brent DiGiacomo	Director of Marketing & Promotions	231-3236	
Lauren Belisle	Assistant Director	231-2038	
Jimmy Skiles	Assistant Director	231-8783	

### MONOGRAM CLUB

Russ Whitenack	. Director	. 231-9156
----------------	------------	------------

SOCCER (MEN'S)	1-7143
Mike Brizendine Head Coach	
Patrick McSorley Assistant Coach	
Jeff Kinney Assistant Coach	

### SOCCER (WOMEN'S)

Charles "Chugger" Adair	Head Coach	231-6423
Erin Lycan	Assistant Coach	231-6859
Vacant	Assistant Coach	231-6660

### SOFTBALL

JU	FIDALL		
	Scot Thomas	Head Coach	231-2720
	Al Brauns	Associate Head Coach	231-1804
	Barbara Sherwood	Assistant Coach	231-3063

### SPIRIT (CHEER, DANCE, HOKIEBIRD MASCOT)

Rickey Hill	Spirit Coach	231-5744
	HokieBird Information	

SPORTS MEDICINE/ATHLETI	C TRAINING	231-7741
Mike Goforth	Associate A.D. for Sports Medicine	. 231-7742
	Athletic Trainer	
Sean Collins	Athletic Trainer	. 231-6410
Keith Doolan	Athletic Trainer	. 231-2187
Dave Dietter	Athletic Trainer	. 231-7269
Jimmy Lawrence	Athletic Trainer	. 231-5690
Amy Kunogonis	Athletic Trainer	. 231-9691

Greg Beato, D.O.	. Physician	231-5983
Gunnar Brolinson, D.O	. Physician	231-5983
	. Physician	
Greg Tilley, D.C.	. Chiropractor	951-1183

### STUDENT SERVICES

Reyna Gilbert-Lowry	. Assistant A.D. for Student Life	231-3956
Danny White	. Director of Student-Athlete Affairs	231-1252

### STUDENT-ATHLETE ACADEMIC SUPPORT SERVICES

Jermaine Holmes	. Director of Student Athlete	
	Academic Support Services	231-6165
Katie Ammons Cross	. Associate Director	231-2245
Sarah Armstrong	. Associate Director	231-9094
Greg Beatty	. Assistant Director	231-1415
Mike Swanhart	. Assistant Director	231-0481
Antone Belt	. Assistant Director	231-2243
Cory Byrd	. Assistant Director	231-1931
Terrie Repass	. Administrative Assistant	231-6165
Beth Noteware	. Learning Specialist	231-0476
Erica Hampton	. Academic/Tutor Coordinator	231-9986

### SWIMMING & DIVING (MEN'S & WOMEN'S)

Ned Skinner	Director of Men's and Women's Swimm	ing
	and Diving Program	. 231-5086
Ron Piemonte	Head Men's and Women's Diving Coach	231-3301
Sarah Stockwell	Assistant Coach	. 231-4768
Reed Robelot	Assistant Coach	
Aaron Bell	Assistant Coach	

### TENNIS (MEN'S)

Jim Thompson	Head Coach	231-4589
Vacant	Assistant Coach	231-4845

### TENNIS (WOMEN'S)

Terry Ann Zawacki-Woods Head Coach	. 231-9971
Fred Gomez Assistant Coach	. 231-6504

# TICKET OFFICE 231-6731 Sandy Smith Assistant A.D. for Ticketing Services Stephen Medley Associate Ticket Manager Nancy Rodriguez Assistant Ticket Manager Corey Pelot Assistant Ticket Manager Darik Anderson Assistant Ticket Manager Monna Booth Ticket Office Assistant Bev Thomas Ticket Office Assistant

### TRACK & FIELD AND CROSS COUNTRY (MEN'S & WOMEN'S)

Dave Cianelli	. Director of Track & Field	
	and Cross Country	. 231-3094
Greg Jack	Associate Head Coach,	
-	Men's Track & Field	231-2154
Charles Foster	. Assistant Coach, Track & Field	. 231-9977
Ben Thomas	. Cross Country and Distance Coach	231-9978
Stacey Vidt	. Technical Director	231-6929

### VIDEOGRAPHY

Kevin Hicks	Director of Broadcasting	
	and Visual Media	. 231-9804
Tom Booth	. Director of Video	. 231-9990
Jed Castro	. Producer	. 231-9990
Brian Walls	. Producer	. 231-9990
Megan Caligiuri	. Graphic Artist	. 231-9990
Scotty Fitch	.Web Content Editor	. 231-9990
VOLLEYBALL (WOMEN'S)		
Chris Riley	. Head Coach	. 231-9972
Shelbylynn McBride	Assistant Coach	. 231-1927
Jen Malcom	Assistant Coach	

### WRESTLING

Kevin Dress	erHead Coach	231-1135
Tony Robie	Associate Head Coach	231-3185
Vacant	Assistant Head Coach	231-1119

# VIRGINIA TECH ATHLETIC FUND

### HOKIE CLUB WORKS TO KEEP TECH'S MOMENTUM BUILDING

Virginia Tech's eighth season in the ACC was successful, both in competition and fundraising results. Thank you to all of the Hokie Club members who generously gave over \$28 million in support of athletic scholarships, facilities and programmatic needs in 2011. This is a new fundraising record for the Hokie Club, which also experienced growth in its membership totals during the past year.

"Virginia Tech's high national profile in football continues to motivate our fans in their

support of the program. They are proud that their football team has been to bowl games in each of the last 19 years, including eight BCS games. Winning four ACC championships in football plus playing for the title in two other years has added momentum to our fund raising efforts," said Lu Merritt, Senior Director of Development for Intercollegiate Athletics. "I am very proud of every member of my staff for the hard work they did in making 2011 a record year."

Donors make gifts in outright forms such

as cash and real estate, or through planned or deferred gifts such as a will or retirement plan. Visit the website at www.hokieclub.com.

The Athletic Fund is proud of its staff and its volunteers who help ensure that the 65 Hokie Clubs throughout the region continue their active efforts to support and promote athletics at Virginia Tech.

Glenn Reynolds of Blacksburg, Va., is the current president of the Athletic Fund and Jim Pearman of Salem, Va., is the vice president.



Visit the Hokie Club site for more information:

www.hokieclub.com

Phone: (540) 231-6618 Fax: (540) 231-3260

The Hokie Club staff (I to r) – Lu Merritt, Dana Partin, Terry Bolt, Sharon Linkous, John Moody, Diana Adkins, Scott Davis, Jane Broadwater, David Everett, Nancy Gabbard and Brian Thornburg.

# THE MONOGRAM CLUB STAYING CONNECTED WITH FORMER TEAMMATES AND COACHES

Virginia Tech's student-athletes hold a special place at the university, even after their playing days are over. That is why the Tech Athletics Department created the Virginia Tech Monogram Club, an organization that caters to former athletes, trainers and managers.

Current Athletics Director Jim Weaver resurrected the Monogram Club in 1998 and has added several incentives for former athletes. After being hired in 2001, former track and

field coach Russ Whitenack has guided the Club to new prominence. Under his leadership, the Club has served as host for tailgates after most home football games and prior to bowl games. During the weekend of the Spring Game, the Monogram Club holds a golf tournament and several socials for members and their families. Whitenack also organizes many team and sport reunions as part of his role. The club needs your address to make sure you are invited to all of our events.

Club members receive several other benefits. Each member receives a complimentary subscription to Inside Hokie Sports. Additionally,



the Monogram Club receives an allotment of 100 tickets for each home football game that it can sell on a first-come, first-serve basis. For many games, Club members are the only people who can buy individual game tickets.

The Monogram Club maintains a website for its members – www.vtmonogram.com. The site offers several new features such as the ability to search for the addresses of former teammates and get information about upcoming events and reunions. You can also use the link from Hokiesports.com

In hopes of helping former athletes reconnect with their teammates, all registered with the Monogram Club get invitations to Virginia Tech athletics reunions and all social events.

These added perks have naturally translated into larger membership numbers for the Club. However, Whitenack wants to see those numbers continue to grow, par-

ticularly among recent graduates. A one-year

membership costs \$40. A five-year membership costs \$160, and a lifetime membership costs \$800. Recent graduates are given a three-year complimentary membership if they register on line.

If you are a former Hokie athlete, trainer or manager, contact Russ Whitenack to join the Monogram Club at 540-231-9156 or rwhitena@ vt.edu. It is one of the best values in Tech athletics, and it is the department's way of continuing to say thank you for your service to the university.



uss Whitenack

# VIRGINIA TECH IMG sports marketing

IMG College, a national leader in the collegiate sports marketing industry, is in its 17th year as the exclusive worldwide multi-media and advertising rights holder for Virginia Tech Athletics through its 2010 acquisition of ISP Sports. In this partnership with the athletics program, Virginia Tech IMG Sports Marketing develops, produces and sells an extensive range of sports marketing opportunities for Tech. Radio play-by-play and call-in shows, television coaches shows and other related programming, Lane Stadium and Cassell Coliseum venue signage, video board and promotions, along with print and Internet advertising are available.

During its very successful partnership with Virginia Tech, IMG College has developed the Virginia Tech IMG Sports Network into the largest collegiate sports radio network in Virginia. Broadcast coverage includes the commonwealth of Virginia, as well as portions of Maryland, North Carolina, Tennessee, Kentucky, Washington, D.C., and West Virginia.

The network's television coverage of Tech athletics is centered around Virginia Tech Sports Today, a weekly magazine show aired on a network of affiliates throughout the region, including WDBJ7 in Roanoke and Comcast SportsNet across the region. The 30-minute show features an action-packed, magazine-style format. With its superior production, animation and videography, it has the look and feel of a national sports telecast. Virginia Tech Sports Today airs from mid-August until mid-March.

In cooperation with Virginia Tech Video Services, IMG College also offers Hokie Playback, a weekly re-broadcast of Virginia Tech home football games featuring the Virginia Tech IMG Sports Network radio call. The Hokie Playback is also carried on WDBJ7

### VIRGINIA TECH IMG SPORTS MARKETING STAFF



• Rick Barakat is in his ninth year with IMG, serving as vice president and general manager for the company's Virginia Tech property. Prior to 2006, Barakat served as associate general manager for IMG at Virginia Tech. His duties include sponsorship sales and development, daily property management and serving as the primary liaison with the Tech Athletics Department administration. Barakat is a graduate of the University of North Carolina and holds a master's in sports management from the University of Georgia.



• Jeff Shumate is in his seventh year with the Virginia Tech staff. As the associate general manager, Shumate assists in all aspects of sales, sponsorship fulfillment and management of the property. Prior to IMG, Shumate was an area marketing manager for Nextel Partners based in Roanoke, where he worked with Nextel's sponsorship of the NASCAR Nextel Cup Series. Overall, he has 20 years of sales and marketing experience. Shumate is a graduate of the University of North Carolina.



• Jon Zeitz joined the Virginia Tech IMG Sports Network in April of 2011 as a senior account executive. Prior to joining the Virginia Tech team, Zeitz was the general manager of marketing partnerships for Indiana University Purdue University Fort Wayne for the past three years, and director of sales for the Class AA Tennessee Smokies minor league baseball team prior to that. Zeitz is a proud Virginia Tech graduate with a degree in sports management.



• Kyle Winchester joined the staff at Virginia Tech as an account executive in 2006 after working on the ISP Sports Clemson team. Winchester brings additional experience to this role from his internship with Tar Heel Sports Marketing and Lowe's Motor Speedway. He graduated with a B.S., in communication studies and political science from University of North Carolina at Chapel Hill.



178

• Ashleigh Waddle joined Virginia Tech IMG Sports Marketing in the summer of 2009 as a marketing assistant. Today, her responsibilities include gameday activations, hospitality coordination, and client relations. Waddle graduated from Virginia Tech in 2007 and received her master's degree from Tech in '09.



• Andrew Allegretta is in his second season as the assistant director of broadcasting for the Virginia Tech IMG Sports Network. He serves as the playby-play broadcaster for Virginia Tech's women's basketball and baseball teams, anchors the coverage of Tech Olympic sports broadcasts on the Hokies' digital platforms, hokiesports.com and Hokies' All-Access, and contributes to Virginia Tech football and men's basketball radio broadcasts. He's also a contributor to Virginia Tech Sports Today, the network's weekly regional television program. A native of Yarmouth, Maine, Allegretta graduated from Syracuse University with a degree in broadcast journalism. and CSN Washington.

Other advertising and marketing opportunities managed by Virginia Tech IMG Sports Marketing include the state-of-the-art videoscreens ("HokieVision") in both Lane Stadium and Cassell Coliseum, venue signage, ribbon board LED advertising and promotion, pre-game hospitality events and a wide array of print and digitial opportunities across all sports.

The company provides a wide variety of sponsorship opportunities for Tech supporters at every level, through not only football and basketball but every other Virginia Tech varsity sport as well. So, whether your interest is in radio or television media, print, promotions, signage, video board, event impact or digital ... Virginia Tech IMG Sports Marketing is your corporate connection to Virginia Tech athletics.





Mike Burnop



BIII Roth

The 2012 season marks the 25th year of Hokie football broadcasts for the Roth-Burnop team.



Virginia Tech Sports Today can be seen every Sunday on a network of television stations throughout the mid-Atlantic region and Southeastern U.S.

WDBJ-TV Roanoke, Va. Ch. 7 11 a.m. WDBJ-TV Roanoke, Va. MY 19 10 a.m. WAVY-TV Norfolk, Va. Ch. 10 Noon WRIC-TV Richmond, Va. Ch. 8 Noon WVVA-TV Bluefield, Va. Ch. 6 Noon WCYB-TV Bristol, Va. Ch. 5 9:30 a.m. WHSV-TV Harrisonburg, Va. Ch. 3 Noon FoxSports South 9:30 a.m. CSN Washington 1 p.m.



See the game again! With Hokie Playback, Tech fans can see the re-broadcast of Virginia Tech home games. Affiliates and times subject to change; check www.hokiesports.com for latest listings.

Sunday: CSN Washington, 1 p.m., Sunday: WDBJ-7, Roanoke, 11:35 p.m. Tuesday: My19, Roanoke, 11 p.m. Wednesday: CSN-Washington, Noon Wednesday: My19, Roanoke, 11 p.m. Friday: My19, Roanoke, 11 p.m.

# VIRGINIA TECH IMG sports network

### 'FROM THE BLUE WATERS OF THE CHESAPEAKE BAY TO THE HILLS OF TENNESSEE, THE VIRGINIA TECH HOKIES ARE ON THE AIR!'

That familiar refrain – delivered by Bill Roth, the Voice of Virginia Tech football – opens every Tech sports broadcast and reflects the network's goal of reaching Hokie fans everywhere. So, whether they're sailing off Virginia's eastern shore, hiking in the Blue Ridge Mountains, or sitting in their homes anywhere throughout the Commonwealth, Tech fans know they're always within range of a Tech network radio station.

With a massive network of radio and television stations throughout the region, the Virginia Tech IMG Sports Network serves as the main communications link between Tech's football program and the Hokies' avid legion of fans.

Roth – who has been named Virginia's Sportscaster of the Year nine times – is in his 25th season as the Voice of Virginia Tech football and basketball. A native of Pittsburgh, Pa., Roth graduated from Syracuse University in 1987, earning a degree in broadcast journalism. He also won the distinguished Robert Costas Academic Scholarship in 1986. In 2012, Roth was recognized at the Virginia Tech All-Sports Banquet with an award for his outstanding dedication to Tech athletics.

Roth's cries of "TOUCHDOWN TECH!" have become a favorite of Hokie fans of all ages, and his accurate and exciting descriptions of Tech football and basketball have made him one of the most popular figures on the Tech athletic scene.

"Bill Roth is very much a part of what we're all about here," head coach Frank Beamer said. "When you hear his voice, you immediately think Virginia Tech football."

During the off-seasons, Roth has worked for ESPN in a variety of roles, including calling play-by-play of NCAA lacrosse, baseball, basketball, kickboxing and field hockey. Bill's column, The Kroger Roth Report, appears weekly on hokiesports.com and in Tech's official monthly news magazine, Inside Hokie Sports. Former Virginia Tech tight end Mike Burnop is serving his 30th season in the booth as the network analyst. Burnop, a star for the Hokies in the early 1970s, was inducted into Virginia Tech's Hall of Fame in 2000. He still holds the Virginia Tech record for receptions in a season by a tight end with 46. Burnop owns New River Office Supply, a business operating in Blacksburg, Pearisburg and Salem, Va.

In addition to his role as analyst, Burnop handles all post-game interviews from Tech's locker room. He has shown his versatility as a broadcaster by shining as the analyst on Tech's basketball broadcasts over the years.

Adam Witten serves as the producer and host of Virginia Tech football broadcasts. Witten provides pre-game, in-game, and post-game reports during the course of each game broadcast. A native of Sarasota, Fla., Witten graduated magna cum laude from Appalachian State University in Boone, N.C., in 2004 with a degree in Electronic Media/ Broadcasting. Witten also spent five years with the Appalachian Sports Network, serving a variety of roles on the radio airwaves including football sideline reporter and tailgate show host, men's basketball courtside host and analyst, women's basketball play by play announcer and host of the Mountaineers' football and basketball call-in shows.

Virginia Tech IMG Sports Network Television programming includes Virginia Tech Sports Today, a weekly 30-minute program that is seen every Sunday on a network of TV stations and cable networks throughout the mid-Atlantic and Southeast regions. The program features highlights of every Virginia Tech game, features and interviews with Tech players and coaches.

Hokie Playback is a weekly television rebroadcast of Virginia Tech home football games shown with the IMG Sports Network radio call each Sunday afternoon and evening.

### GAMEDAY BROADCAST SCHEDULE

### HARDEES CHICKEN TENDERS TAILGATE SHOW

The network's radio coverage begins 90 minutes prior to kickoff. The program features Tech Director of Athletics Jim Weaver and other guests who preview the day in college football.

### THE NTELOS WIRELESS PRE-GAME REPORT

The perfect tailgating companion, the Hokies' Countdown clock starts 60 minutes before kickoff with a complete preview of the game, interviews with Tech coach Frank Beamer and the opposing head coach, the ACC Report, late-breaking news, the NTELOS Star Watch, the Kroger Roth Report, and more.

### THE GAME BROADCAST PRESENTED BY THE VIRGINIA LOTTERY

TOUCHDOWN TECH!! Bill Roth and Mike Burnop fill the airwaves with their unique blend of excitement and wit. The two have called every Tech football game since the 1988 season. Whether the Hokies are playing in Lane Stadium or on the road, you can always find Hokie fans by the thousands with their portable radios following the action on the Virginia Tech IMG Sports Network.

### THE KROGER POINT AFTER

Perhaps the network's most popular show, the Kroger Point After is a fast-paced, 90-minute postgame show which features locker room interviews, score reports from around the country and game highlights and features such as the SunTrust Frank Beamer Report, the Stop In Food Stores Stop of the Game, the Virginia Lottery Moment of the Game and the Kroger Player of the Game.

In addition to game broadcasts, The Virginia Tech IMG Sports Network also produces other radio programming including "Tech Talk LIVE! presented by GEICO," a two-hour radio talk show featuring Roth, Tech coach Frank Beamer, Director of Athletics Jim Weaver, and various assistant coaches every Monday night live from Bull & Bones restaurant on Main Street in Blacksburg. The Davenport Virginia Tech Sports Quiz, a daily one-minute program, airs on radio stations every weekday from August through March.

### VIRGINIA TECH IMG SPORTS NETWORK 2012

### FOOTBALL RADIO AFFILIATES Abingdon/Bristol/Johnston City Blacksburg Blacksburg (Fermille (Petersburg WBRW-FM 105.3 WBRW-FM 03.5

Blacksburg	WBRW-FM	105.3
Blackstone/Farmville/Petersburg	WBBC-FM	93.5
Bluefield, WV	WKOY-FM	100.9
Bluefield, Va	WKEZ-AM	1240
Bristol	WFHG-AM	980
Charlottesville	WKAV-AM	1400
Clifton Forge/Covington	WXCF-AM	1230
Clifton Forge/Covington	WXCF-FM	103.9
Clinchco	WDIC-AM	1430
Clintwood	WDIC-FM	92.1
Danville/Chatham/Gretna	WMNA-FM	106.3
Galax	WWWJ-AM	1360
Gate City	WGAT-AM	1050
Harrisonburg	WSIG-FM	96.9
Jacksonville, NC	WAVQ-AM	1400
Lebanon	WLRV-AM	1380
Luray	WRAA-AM	1330
Lynchburg	WLNI-FM	105.9
Marion	WOLD-FM	102.5
Marion	WZVA-FM	103.5
Martinsville	WMVA-AM	1450
Morningside, MD	WHFS-AM	1580
New Bern, NC	WWNB-AM	1490
New Bern, NC	WWNB-FM	103.9
Norfolk/Hampton/ Va. Beach	WNIS-AM	790
Richmond	WRNL-AM	910
Richmond	WRVA-AM*	1140
Roanoke	WSNV-FM	93.5
Staunton/Waynesboro	WTON-AM	1240
Tazewell	WKQY-FM	100.1
Warsaw	WNNT-FM	107.5
Warsaw	WNNT-AM	690
Washington, DC	WJFK-FM	106.7
White Stone	WIGO-FM	104.9
Winchester	WINC-AM	1400
Wytheville, VA	WXBX-FM	95.3

Stations and markets subject to change.

Check www.hokiesports.com for latest listings. \*Night games only

LISTEN ON LINE: All Virginia Tech IMG Sports Network radio broadcasts and television programs are available exclusively online via Hokies All-Access on hokiesports.com.

LISTEN ON YOUR SMARTPHONE: All Virginia Tech IMG Sports Network radio broadcasts, including games and talk shows, are available through the Hokies' mobile application, which is free to download from the iPhone App Store, Android Market or BlackBerry App World. Be on the lookout soon for the new tablet application for Hokies All-Access!

**LISTEN ON SATELLITE RADIO:** Virginia Tech football games can be heard each week on SiriusXM Satellite Radio. The exact channel is announced on a weekly basis.

VIRGINIA TECH IMG SPORTS MARKETING 250 South Main St., Suite 224 Blacksburg, VA 24060 Phone: (540) 961-7604 E-mail: hokipoki@vt.edu

# VIRGINIA TECH ATHLETICS COMMUNICATIONS

460 Jamerson Athletic Center (0502) Blacksburg, VA 24061 Office Phone: (540) 231-6726; Office Fax: (540) 231-6984 Website: www.hokiesports.com



Dave Smith is beginning his 38th year with the Virginia Tech Athletics Department and his 20th full-time season with the Hokie football team. He has been involved with the football team each of his 37 years at Tech.

Smith works with head coach Frank Beamer and the rest of the Virginia Tech coaching staff, as well as overseeing the day-to-day working of the Athletics Communications Office. Smith also travels with the team to road games.

Smith is a 1970 graduate of Virginia Tech with a degree in English.

All interview requests for Beamer or any coach should be made through Smith by calling (540) 231-6726.



Bryan Johnston is in his 14th year with the Virginia Tech Athletics Department and his 13th with the Hokie football team.

His main duties with the football team include acting as a liaison between the media and the Virginia Tech

football players and setting up the weekly press conferences, laying out the game notes as well as traveling with the team to road games.

A native of Chesapeake, Va., Johnston is a 1999 graduate of the University of South Carolina with a degree in sport administration.

All interview requests for any player should be made through Johnston by calling (540) 231-3387 or by email at blj@vt.edu.



Dave Knachel is in his 17th year as a full-time employee at Virginia Tech, and has been photographing Hokie sports for 31 years, since he came to the university as a student in 1981.

Prior to joining the Tech staff in 1996, he worked for local newspapers. He has also volunteered extensively in many capacities with Special Olympics Virginia.

Knachel is responsible for photographic coverage of all 21 sports at Tech as well as producing athletics department publications.

Media requests for diaital images of Tech players, coaches and administrators should be made to Knachel preferably by email at dknachel@vt.edu or by calling 540-231-1838.



Bill Dver





April Goode



Marc Mullen





Donna Smith

### DIRECTORY

### Dave Smith (Football Contact)

Assistant A.D. for Athletics Communications (540) 231-6726 vtsid@vt.edu Bryan Johnston (Co-Football Contact) Associate Director (540) 231-3387 blj@vt.edu **Bill Dver** Associate Director (540) 231-8852 wdyer@vt.edu April Goode Associate Director (540) 231-8823 a.goode@vt.edu Marc Mullen Assistant Director (540) 231-1894 marcm@vt.edu Jimmy Robertson Editor, Inside Hokie Sports (540) 231-4134 jrob@vt.edu Donna Smith Secretary (540) 231-6726 sidsec@vt.edu

### **PUBLICATIONS UNIT**

Anne Panella **Publications Director** (540) 231-7684 apanella@vt.edu Dave Knachel Photography Coordinator (540) 231-1838 dknachel@vt.edu Damian Salas Webmaster, hokiesports.com (540) 231-8816 dsalas@vt.edu Mary Frances Czarstv Graphic/Web Designer (540) 231-6756 mfczars@vt.edu Stacey Wells Graphic/Web Designer (540) 231-6329 swells86@vt.edu

### JUST **VIRGINIA TECH,** PI FASE

While the full name of the school is Virginia Polytechnic Institute and State University, the school is commonly referred to as "Virginia Tech." Founded in 1872, as Virginia Agricultural and Mechanical College, the university changed its named to Virginia Polytechnic Institute in 1896. Fans of the athletics department, as well as media covering the Hokies, shortened the name to VPI, but it eventually became Virginia Tech. The "State University" was added in 1970 to bring the official title to what it is today.

Those covering Hokie athletics are asked to refer to the university as simply "Virginia Tech." Virginia Tech University, VPI and SU, VPI&SU, "Vah Tech," VT or VA Tech are not recognized names and should not be used.





Anne Panella

Damian Salas

Stacey Wells



Mary Frances Czarstv

# MEDIA INFORMATION

### ATHLETICS COMMUNICATIONS

Football media services are coordinated by the Athletics Communications Office, headed by Assistant Athletics Director Dave Smith and Associate Director of Athletics Communications Bryan Johnston. Please direct interview requests for any of the coaches, as well as credential requests to Smith. All player interview requests should be made to Johnston. For photo requests, please contact photography coordinator Dave Knachel.

The Athletics Communications Office is located on the fourth floor of the Jamerson Athletic Center, which is connected to Cassell Coliseum and the Merryman Athletic Center. The office is next to the Bowman Room.

All media members coming to campus during the week need to stop by the Visitor's Center, now located on Prices Fork Rd. in the new center.

Media will be responsible for paying any fines they incur while on campus.

### THE PRESS BOX

The press box at Lane Stadium/Worsham Field comprises seven levels. Newspaper, radio and television reporters work on the fifth level.

The media area of the press box is accessible via elevators Nos. 4 & 5, which are located on the west side, in the south tower.

Admission to the press box is by credential only. Smoking is not allowed in the stands or in any enclosed area of Lane Stadium, including the press box and rest rooms.

### PRESS CREDENTIALS

Virginia Tech issues media credentials under the priorities listed below. These priorities are designed to achieve efficient use of space available for working members of the media at Virginia Tech intercollegiate athletic events.

The Virginia Tech Athletics Communications Office uses an online credentialing system for individual game requests. Email Bryan Johnston at blj@vt.edu for information on how to apply. Requests the week of the game will be honored on a space-available basis and will be left at the Will Call window at Lane Stadium/Worsham Field if they cannot be mailed. Parking passes can not be left at will call.

Spouses, dates, children, equipment carriers and non-workers are restricted from the press box, sidelines and locker rooms. Any abuse of a working credential will result in the media agency losing credential privileges. Credentials will not be issued to any person under the age of 18.

In some instances, due to space limitations, meeting the identified criteria does not guarantee credentials.

Space for the working press, radio and television is allocated by the Virginia Tech Athletics Communications Office, which reserves the right to deny credentials to any outlet.

Virginia Tech does not allow radio stations to broadcast live shows or segments from the 5th level of the press box – before, during or after a game.

### Priorities

1. Originating radio and television personnel involved in a live television or radio broadcast of a Virginia Tech intercollegiate athletic competition.

2. Daily newspapers, wire services, and regional and national publications that regularly and substantially report on Virginia Tech intercollegiate athletics.

3. Non-originating radio and television personnel producing reports on a Virginia Tech intercollegiate athletic competition. Only local radio stations with a full-time sports director conducting a regular and substantial sports show reporting on Virginia Tech intercollegiate athletics receive consideration for credentials.

4. Officially recognized Virginia Tech student publications and daily student electronic media outlets that regularly and substantially report on Virginia Tech intercollegiate athletics.

5. Requests submitted by the opposing team's Sports Information Director.

6. Official websites of Atlantic Coast Conference schools, non-conference opponents, and the Atlantic Coast Conference office.

7. Non-daily newspapers or publications that regularly and substantially report on Virginia Tech intercollegiate athletics.

8. Pro scouts.

9. Online entities that meet the requirements set out in guideline 7, below.

#### Guidelines

1. Season media credentials are issued to those organizations that report on Virginia Tech intercollegiate athletics on a regular and substantial basis, as outlined above.

2. With the exception of Hokie beat reporters reporting on the team on a daily basis and producing daily reports, all passes are approved and issued on a game-by-game basis.

3. All passes and credentials are nontransferable without prior approval from the Virginia Tech Athletic Communication Office. Passes used by any member of a credentialed outlet without specific editorial assignment or by non-working members of the organization are subject to revocation upon University request.

4. Due to limited space and to ensure compliance with NCAA guidelines, credentials for "free-lance" writers or photographers will not be considered without a specific assignment received in writing by the assigning organization.

5. Virginia Tech and the NCAA prohibit the issuance of credentials to representatives of an organization that regularly publishes gambling information, such as "tout sheets" or "tip sheets." Virginia Tech will not issue credentials to organizations whose primary function is to deliver news related to the recruitment of student-athletes, unless owned and operated under a national, parent company.

6. No credentials will be issued to individuals under the age of 18. Admission to media facilities are for working media only.

7. Credentials may be issued: a) to online entities that are affiliated with a national media organization; or, b) to online entities that host a website that regularly and substantially reports on Virginia Tech intercollegiate athletics, and employs for that Virginia Tech-dedicated website at least two full-time, salaried employees who write a substantial majority of all material posted on the site. Neither independent bloggers, nor fan sites where anyone can submit articles for publication, will be credentialed. Online entities must register at least 20,000 legitimate unique users per month in each of the past 12 months, and must have been in existence for a minimum of three years, to be given consideration.

An online entity that meets the requirements of either 7.a) or 7.b) and which sponsors message boards (free or pay) or chat rooms may be credentialed only if the entity enforces its policies regarding abusive, discriminatory and inflamatory material.

8. University personnel may deny or revoke credentials without notice and an individual shall surrender his/her credential upon request for: noncompliance with the priorities or quidelines set out in this policy; noncompliance with health, safety, or security directives issued regarding University athletic events; violations of University, Department of Intercollegiate Athletics, NCAA, or ACC policies; and for conduct for which there are reasonable grounds to believe violate state or federal law, or constitute a breach of professional ethics, including inappropriate dress and/or intoxication. Any organization that wishes to contest a denial or revocation shall: a) request the Athletics Communications Office provide a written rationale for the denial or revocation; b) submit a written response to that rationale to the Associate Athletic Director for External Affairs. After reviewing the response, the Associate Athletic Director for External Affairs, in consultation with appropriate University officials, shall issue a decision to uphold or reverse the denial or revocation. The Associate Athletic Director's decision shall be final.

9. The Virginia Tech Athletics Communications Office reserves the right to change this policy at any time.

### 2012 PRESEASON DATES

Mon., Aug. 6	Team reports
Tues., Aug. 7	First day of practice
Tues., Aug. 7 - Sat., Aug. 11	5-day acclimation period
Sat., Aug. 11	Media Day (Media only)
Sun., Aug. 12	First day in full pads
Mon., Aug. 27	First Beamer teleconference
Wed., Aug. 29	First ACC teleconference
Thur., Aug. 30	First weekly press conference
Mon., Sept. 3	/irginia Tech vs. Georgia Tech

### **REAL-TIME TRANSMISSION**

The "Real-time" transmission of digital images, audio and data, including live game play-by-play and statistics, of any home game or any Techsponsored media event is the exclusive property of Virginia Tech and/or its rights holder(s). "Realtime" is defined as "live continual coverage or description of an event."

Media members blogging or using Twitter from the press box are subject to all of Virginia Tech's real-time policies.

The Atlantic Coast Conference has adapted an Internet Real-Time Policy. Virginia Tech adheres to this policy.

### **MEDIA WILL CALL**

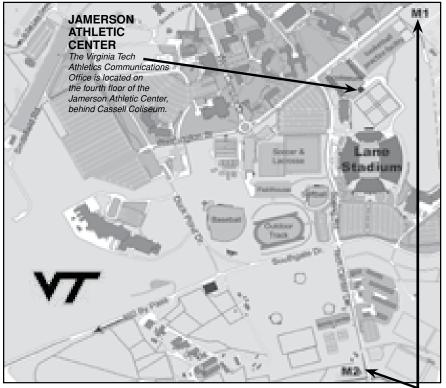
In most cases, credentials will be mailed. Credentials may be picked up through Friday of a game week from secretary Donna Smith in the Athletics Communications Office. Credentials not mailed or picked up will be held at the public Will Call window located a few steps from elevator No. 5, outside the press entrance to Lane Stadium/ Worsham Field. Parking passes can not be left at will call.

### **PHOTO CREDENTIALS**

The NCAA has established a control policy to keep the field free from congestion. Only photographers on assignment and members of the television media are given photo credentials. Freelance or amateur photographers will not be issued credentials.

All photographers must work outside the 30-yard lines as prescribed by the NCAA. Photographers are not permitted in the bench area. On the front line of the sidelines, as well as in the south end zone, photographers are required to kneel. Those photographers shooting from behind the second line, as well as in the north end zone, are allowed to stand.

For those who need to transmit photos



### GETTING TO CAMPUS

The campus is located in Blacksburg, Va., about 40 miles southwest of Roanoke, Va. To reach the campus from Interstate 81, take Exit 118-B (Christiansburg) onto U.S. Route 460 West. Follow the 460 Blacksburg Bypass and turn right onto Rt. 314.

182

### BY AIR

Roanoke Regional Airport in Roanoke, Va., is served by major domestic airlines. Limousine services provide transportation between the airport and campus. Private planes may land at the Virginia Tech Airport, on campus. GAME DAY MEDIA PARKING (MEDIA PARKING PASS REQUIRED) Media parking will be assigned in one of these two locations (M1 or M2).

electronically, a work room for photographers is available. This room is located in the June Oblinger Shott Media Center, on the ground level beneath the south end zone. A member of the Athletics Communications staff will be on the sidelines to lend assistance during the game.

### **RIGHTS RESTRICTION**

Virginia Tech is and shall be the sole owner of any and all copyrights, intellectual property rights and proprietary rights for images, sounds and data arising from or during Virginia Tech home athletics contests and Tech-sponsored media events.

The use of photographs, video and/or audio for purposes other than traditional news coverage is forbidden. No redistribution is permitted.

### **ENG CREW RESTRICTIONS**

Electronic news gathering ("ENG") crews acknowledge and agree they shall abide by the following restrictions regarding the use of television footage of home football games of Atlantic Coast Conference ("ACC") schools. If the ACC football game is telecast by ABC or ESPN ("ABC/ESPN Games"), ENG crews (i) may not use television footage of the ABC/ESPN Game, except for excerpts consistent with ABC's or ESPN's, as applicable, news access guidelines, and (ii) may not authorize the use of any such television footage by any third parties. ENG crews acknowledge and agree that ABC and ESPN have the exclusive right to telecast live home football games of ACC schools between 3:30 p.m., and 11 p.m., east coast time (excluding telecasts of games commencing at noon east coast time that extend into overtime or whose start times are delayed by extraordinary circumstances, such as inclement weather).

### PARKING

Game day media parking is available on a limited basis in two media-designated areas. Requests for parking credentials should be requested when credentials are requested. If you plan to visit the Tech campus Monday through Friday, you must obtain a visitor parking permit.

#### VISITOR PARKING PERMITS (NON-GAME DAYS)

Visitor parking permits are available at the Visitor Center on 965 Prices Fork Road, Monday-Friday 7:30 a.m.-6 p.m., Saturday 8:30 a.m. -2:30 p.m., and Sunday 1 p.m. -5 p.m. Visitor permits must be signed and dated by an authorized official and displayed 7 a.m. - 5 p.m., Monday through Friday, unless otherwise noted by a sign.

Sunday	Monday	Tuesday	Wednesday	Thursday	Friday	Saturday
Freatment and	Beamer on VT	Press Luncheon	Beamer on ACC	Closed Practice	Team Travel or	Game Day
Weights	Teleconference	12-1:30 p.m.	Teleconference	No Interviews	Walk-through	
No Interviews	11:40 a.m.	Shott Media Center	TBA (morning)		No Player	Post Game
			( S/		Interviews	Coach Beame
	Closed Practice	Semi-Open Practice	Closed Practice			and
	Players and coaches	Players and coaches	No Interviews		Coach Beamer	top requeste
	available in person	available after			available for group	players
	after practice for 20	practice for 20 mins;			interview	available.
	mins; Phones before	Phones before				

2012 VIRGINIA TECH FOOTBALL

### TELEPHONES

Newspeople desiring their own telephone or ethernet lines should submit requests to Virginia Tech CNS at (540) 231-4350. If you request your own phone, please notify the Athletics Communications Office so we can give the phone company the proper location. The same applies for photographers wishing to activate a phone or ethernet line in the south end zone work room, where two pool phones and one pool ethernet line are provided. Please make all requests well in advance of the game.

### WIRELESS INTERNET

Virginia Tech offers free wireless Internet to members of the media working the game. To be able to use this feature, you must have a wireless (802.11 compatible) card in your laptop, tested and configured prior to arriving. To register for this service, you are encouraged to sign up prior to arriving on game day, or in the press box or south end zone when you arrive. To obtain the URL, please contact Tommy Regan in Athletic Computing Services at vtacs@vt.edu. After registering, your e-mail address will serve as both your user name and password.

### **POSTGAME INTERVIEWS**

All postgame interviews take place in the June Oblinger Shott Media Center, located on the ground level of the south end zone. After a short cool-down period, Coach Frank Beamer will address the media on the podium, followed by four top players. When that session is completed, 4-5 of the remaining top requested players will meet with the news media after each home game. Media members with special player requests need to make those known prior to the fourth quarter.

A separate room, located directly across the hall from the Tech interview room, is available for interviews with the coaches and players from the visiting team. Directions to both interview areas will be available in the press box or through the Athletics Communications Office. Media access to visiting players will be determined by the visiting SID.

### THE ACC ON THE WEB

The ACC site on the Internet is available at www.theACC.com. The site contains current information on all facets of the Atlantic Coast Conference. In addition, in-game scores for football contests involving ACC teams will be updated inprogress. Please contact Mike Finn in the ACC media relations department for more information.

### ACC MEDIA SITE

CollegePressBox.com is the official media website for ACC football. Access and download weekly game notes, quotes, statistics, media guides and more for the conference and each of its 12 member schools throughout the season. Login information will be distributed to accredited media.

### **INTERVIEW POLICY**

Virginia Tech's coaches and players will be available throughout the season for interviews with members of the news media on Mondays and Tuesdays of a normal game week. It is important, however, that all requests for interviews be made through the Athletics Communications Office.

Interviews with players and assistant coaches (offense one day; defense the other) will be held in a 20-minute session after Monday's and Tuesday's practices (10 minutes for players; 10 minutes for coaches). Any media person wishing to come to practice and talk to a specific player or coach needs to contact the Athletics Communications Office before practice to get those requested on the master list. All requests for pre-practice interviews need to be submitted to Bryan Johnston by 1 p.m. You may call him at (540) 231-3387 or e-mail him at blj@vt.edu.

Players may be requested for features only before meetings on Mondays and Tuesdays if it can be arranged around the player's schedule. All phone interviews must be done before practice.

Monday's practices are closed to the media. On Tuesdays, the stretching and warm-up sessions, plus the first two periods are open to media and pro scouts. A 20-minute interview session will follow these two days for those who were requested before practice.

At no time will a player's phone number be given out and media are asked not to call, e-mail or contact the players or coaches through social networking websites (i.e., Facebook, Twitter, etc.) or ask for their contact information.

Meeting rooms, the weight room, training room, the coach's hallways and office are offlimits to media unless accompanied by a member of the Athletics Communications staff.

### **BEAMER TELECONFERENCE**

On Mondays during the season, Coach Frank Beamer will be available via teleconference for approximately 15-20 minutes. The interview session will begin at 11:40 a.m. Media interested in this opportunity are asked to call the Athletics Communications Office at (540) 231-6726 for the phone number.

### WEEKLY PRESS INTERVIEW SESSION

On Tuesdays prior to each Tech game, Coach Frank Beamer and selected members of the Tech team will be available to meet accredited media in the Shott Center, located in the south end zone. A light lunch will be served at approximately noon with 2-3 players going at 12:30 p.m., after the meal is served. Coach Beamer will begin his interview session at 1 p.m. All interviews will be held on the podium in the home interview room.

A video feed of Beamer, along with the players, is available both live and archived on hokietv.com.

### **TALKING TO COACH BEAMER**

The best ways to reach Coach Frank Beamer are on his Monday teleconference, his weekly press interview session on Tuesdays, on the ACC teleconference on Wednesdays or after practice.

Any additional requests should be made through Dave Smith at (540) 231-6726.

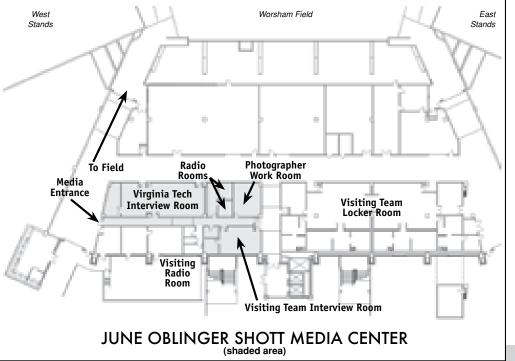
### **ACC TELECONFERENCE**

The ACC football coaches will be featured on a weekly teleconference, beginning on Wednesday, Aug. 29. The final teleconference, for the Virginia game, will be on Tuesday, Nov. 20. Each coach will be available for 10 minutes.

The teleconference number will be mailed to media members who cover Virginia Tech football. Members of the media can also secure the number and schedule by contacting the ACC office at (336) 851-6062.

### SATELLITE FEED

The ACC provides weekly feeds with highlights, along with coach and player interviews. Information is available through the ACC office.



2012 VIRGINIA TECH FOOTBALL


# KEEPING UP WITH THE HOKIES



Virginia Tech's **OFFICIAL WEBSITE** is your one-stop source for information about all 21 Hokie varsity sports



### SUBSCRIBE AT hokiesports.com



A FREE, WEEKLY ONLINE PUBLICATION featuring quick updates about athletics at Virginia Tech



A MONTHLY MAGAZINE for continuing coverage of the Hokies' 21 varsity sports



Hokies **ALL-ACCESS** provides streaming audio & video of Virginia Tech Athletics events, interviews and press conferences. Link at hokiesports.com



Connect with Hokie fans and Virginia Tech Athletics via our FACEBOOK and TWITTER pages

http://www.facebook.com/hokiesports https://twitter.com/#!/hokiesports https://twitter.com/#!/VT\_Football