

2004 Season in Review

Hokies unite for championship season

The Virginia Tech football team entered the 2004 season looking to recapture the blue collar work ethic that had gotten it to the top of college football. The end to the 2003 season had left a bitter taste in the mouths of the 19 seniors set to play their final season in Chicago maroon and burnt orange. During spring conditioning, a wave of change came over the team spurred by the seniors. The goal was to rekindle the fire of the team by bringing it together.

The mission was simple: to unite the Hokies into an unselfish and disciplined unit, and guide the team through its inaugural season in the Atlantic Coast Conference. The proud Hokies had hopes of a league title and a trip to a Bowl Championship Series postseason game.

The task would be a tough one, as the Hokies were picked to finish sixth in the ACC preseason media poll and were missing from the preseason Associated Press poll for the first time in six years. To add to the challenge, the Hokies would face preseason No. 1 Southern California in the Black Coaches Association Classic to open the college football season.

The senior class and head coach Frank Beamer's staff felt this team still had something special. Led by quarterback Bryan Randall on offense and lineman Jim Davis on defense, the team had all

the makings of a classic Hokie squad. And if the leadership could overcome the losses of running back Kevin Jones, defensive back DeAngelo Hall and center Jake Grove to the professional ranks, their chances for success appeared good.

The first game would be a rough one, as the Hokies entered their opener at FedEx Field in Landover, Md., home of the NFL's Washington Redskins, as underdogs to the top-ranked Trojans. USC withstood a spirited effort from the Hokies to notch a hard-fought 24-13 win over Tech. The game was played in front of more than 91,000 fans, the largest

match-up with the Broncos of Western Michigan. Tech would dominate the Broncos in all phases of the game on the way to a 63-0 victory.

The Hokies pounced early in this game and were never challenged. Promising freshman Eddie Royal showed a glimpse of things to come with an 11-yard touchdown run in the first quarter to open the scoring. Royal took a reverse pitch from Randall and streaked around the right side for his first collegiate score. He would add a touchdown reception later in the game.

The Broncos had a couple of scoring opportunities in the first half but could not convert. Trailing the Hokies 21-0, WMU drove 79 yards to the Tech 5-yard line before being forced to attempt a field goal. Tech's Jim Davis broke through and deflected the attempt.

Defensive lineman Jason Lallis also made the highlight reel in a bizarre play when Western Michigan quarterback Ryan

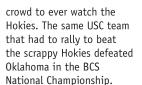
Cubit threw a pass that was deflected and landed in the arms of offensive guard Mark Ottney. Ottney tried to advance up the field, but Lallis stripped

him of the ball and strolled into the end zone from 28 yards away.

Tech and the Hokie faithful had waited over 50 years for their next game: their first as a

member of the ACC against the Blue Devils of Duke. Despite the threat of rain and cold weather in the wake of Hurricane Ivan, Virginia Tech's tilt with Duke on Sept. 18 had the feel of one big party. The Hokies celebrated with 65,115 of their closest friends and some fireworks in a 41-17 victory over the Blue Devils.

The biggest crowd-pleaser of the day came in the second quarter with the Hokies holding a 10-7 lead and five minutes remaining in the half. Tech's defense had just held Duke to



Josh Morgan (17) and Josh

Hyman celebrate a touchdown

in the Sugar Bowl game

against Auburn.

Tech stayed in the game and actually led for a large portion of it until USC scored late in the third quarter to take a lead it would never relinquish. Randall provided most of the offense for the Hokies in this one. He completed 14-of-24 passes for 153 yards, with one touchdown, and rushed for 82 yards.

After a week off to refocus, the Hokies were eager to return to the confines of familiar Lane Stadium/Worsham Field for a



Josh Hyman scored on a 12-yard touchdown pass to put the Hokies up 10-7 over the defending national champion Southern Cal in front of 91,665 fans.

its third straight three-and-out series and took over at the Blue Devil 34 after Duke's punt. On first down, Randall pitched the ball to receiver Richard Johnson on a reverse. Johnson, a former high school quarterback, looked downfield and lofted a perfect pass to freshman Josh Hyman in the end zone. Hyman got behind his man and made a leaping catch for the score.

With the momentum recaptured after a tough loss to the Trojans, the Hokies were riding a two-game winning streak entering a match-up with the Wolfpack of North Carolina State and its top-ranked defensive unit.

A series of special team letdowns and Brandon Pace's missed 43-yard field goal as time expired, left Tech behind 17-16 at the end of the game. The Hokies began their last drive at their own 5-yard line with no timeouts and 2:44 left on the clock. Tech was able to move 69 yards in 10 plays, converting a crucial 4th-and-3 along the way. With three seconds left on the clock, the field goal

unit took the field. The snap and hold were fine, but the kick floated just inches to the right of the post. The tough loss gave the Hokie faithful a glimpse of how difficult the new ACC schedule would be every week.

N.C. State came into the game as the nation's top-rated defense and showed it against the Hokies. The Wolfpack registered 10 sacks, taking 78 yards away from Tech in the process.

After the difficult loss to the Wolfpack, Beamer rallied the troops for the Black Diamond Trophy game against neighboring rival West Virginia. The 28-7 loss at Morgantown in 2003 festered with the Hokies all year and the seniors had marked the game as a must-win in order for the season to be successful. It would be one of the most physical games the Hokies would play all season, but in the end, the No. 6-ranked Mountaineers would fall, as would their national title hopes, 19-13.

The tight contest was not decided until WVU's final drive. Starting at their own 11 with

41 seconds on the clock, the Mountaineers completed a 33-yard pass to their 44 and got 15 yards added on thanks to a penalty. But just moments later, WVU quarterback Rasheed Marshall was intercepted by Tech's Vincent Fuller to end the threat and the game.

Defense was the name of the game throughout as the two rivals squared off. The Hokies held the Mountaineers to three-and-out on each of their first four possessions. On the fourth of those, the Mountaineers opted to go for it on fourth-and-one from the Tech 46. WVU tailback Kay-Jay Harris took the hand off and was drilled by Fuller. Fuller's hit jarred the ball loose and linebacker Mikal Baagee recovered.

Tech's lone touchdown came when Davis blocked a field goal and Fuller picked up the loose ball and sprinted 74 yards for the score. Tailback Mike Imoh was the sparkplug for Tech, getting the first start of his career and finishing with 115 yards rushing on 30 carries.

The junior running back was just hitting his stride, and carried the momentum of his first career 100-yard rushing game into the Hokies' match-up with the Demon Deacons of Wake Forest. His 7-yard touchdown run with 2:10 left in that game, followed by the Hokies' goal line stand in the final seconds, enabled Virginia Tech to escape with a 17-10 victory over Wake Forest at Groves Stadium in Winston-Salem, N.C.

The Hokies led the game 10-7 going into the fourth quarter, but Wake Forest kicker Ryan Plackemeier tied the game with a 20-yard field goal with 6:15 left. After that, Tech's offense put together its best drive of the second half, led by Randall. The senior hit tight end Jeff King for a 24-vard gain to the Tech 48. He then ran the ball on three of the Hokies' next five plays, getting Tech to the Wake Forest 11 on a 21-yard run off a quarterback draw. Imoh ran for four yards on the next play, and then scored to end the drive. His 7-yard touchdown run pushed him to


Tech in the NCAA Rankings

(Top 30 only)

Individual Statistics

Field (Goals		FGs	Per	Game
10.	Brandon	Pace			1.62
Scorin	g		Pts.	Per	Game
23.	Brandon	Pace			8.15
Interc	eptions	•••••		••••	Avg
30.	Jimmy W	/illiams			0.38

30.	Jimmy	Williams	0.38
Team	Statis	stics	
Scorin	ıg Defei	1se	Avg
2.	Virgini	a Tech	12.9
Total	Defense		Yds. Per Game
4.	Virgini	a Tech	268.0
	-		Yds. Per Game
	-		152.8
			eAvg
			100.9
			Margir
			1.00
			Avg
			23.4
			Yds. Per Game
	•		
			Avg
		•	
			139.4
	-		Avg
25.	Virgini	a Tech	30.8



the 100-yard mark for the second consecutive week.

The Hokies were beginning to find chemistry on offense, and stalwart Randall had a big game, throwing for four touchdowns, in a 62-0 win over the Florida A&M Rattlers on Oct. 16. Nine different Hokies scored as a sold-out Homecoming crowd of 65,115 braved the 38-mph winds to watch the Hokies improve to 5-2 on the year.

Randall completed 9-of-14 for 115 yards before being lifted late in the second quarter with the Hokies up 41-0. He completed touchdown passes to David Clowney, King, Hyman and Jesse Allen before taking a seat so that backup quarterback Sean Glennon could get some work.

Next, Tech traveled to Atlanta, Ga., to face the Yellow Jackets of Georgia Tech in an ESPN Thursday night game that would not be a pleaser for the home crowd. The Hokies scored 22 points in the final six minutes of the game to rally from a 14-0 deficit and stun the other Tech, 34-20.

The 25 points in the fourth quarter marked the most fourth-

quarter points ever scored by a Beamer team, surpassing the 23 points the Hokies scored against Miami in the fourth quarter in 1999. The comeback was Tech's first fourth-quarter comeback since 2000 when then-reserve quarterback Dave Meyer rallied the Hokies from a 34-27 deficit to a 37-34 win over Pittsburgh.

Georgia Tech took a 20-12 lead with 5:28 left in the game thanks to a 34-yard field goal by kicker Travis Bell. That lead was shortlived as the Hokies' offense finally got the spark it needed on its ensuing possession. On first-and-10 from the 20, Randall tossed a pass to Royal and the rookie cut across the field, sprinting 80 yards for the touchdown, marking the season's longest play by the offense. The Hokies tied the game when Randall found Johnson all alone in the end zone for a twopoint conversion.

Tech's defense forced Georgia Tech to go three-and-out on the Yellow Jackets' next possession, and the Hokies wasted little time in scoring again. On the third play of the drive, Randall read a Georgia Tech blitz and found a wide-open Josh Morgan, who went 51 yards for what turned out to be the game-winning touchdown.

Virginia Tech was now in serious contention for an ACC title, but would have to finish the season with four tough opponents, three nationally ranked foes and unranked North Carolina, which was fresh off an upset of then-No. 4 Miami.

Big games, however, were bringing out the best in the Hokies. At UNC, it was Davis who made the play of the game when the Hokies needed it most. His critical quarterback sack late in the fourth quarter forced North Carolina to attempt a 54-yard field goal that fell short, allowing the Hokies to escape with a 27-24 victory at Kenan Stadium in Chapel Hill, N.C.

The victory, the Hokies fifth straight since the loss to N.C. State, made Tech bowl eligible with a 7-2 overall record on the season. The Hokies also moved to 4-1 in the ACC and were tied for first place in the league standings.

Tech's stats against the Tar Heels were highlighted by Imoh's record-breaking performance. The 5-7, 196-pounder from Fairfax, Va., finished with a school record 243 yards on 32 carries and scored two touchdowns. He also caught one pass for three yards and returned three kickoffs for 48 yards, accounting for 287 allpurpose yards.

With the offense and defense clicking on all cylinders as the Hokies got a week off to prepare for the final three games of the season against conference foes, Maryland, Virginia and Miami.

The Terrapins of Maryland took the brunt of a rested and hungry Tech defensive unit that forced four first-half turnovers, allowing the Hokies to score early and often. Tech rolled to a 55-6 victory in another Thursday night ESPN game, this time at Lane Stadium/Worsham Field.


Tech's defense contributed four interceptions and a fumble recovery while holding the Terps to 197 yards of total offense. Meanwhile, Randall threw for two touchdowns and ran for another.

The win set up a game with the Virginia Cavaliers for more than just in-state bragging rights. It was also for a guaranteed share of the ACC Championship. The Cavaliers had been highly touted all year, and would be the Hokies' biggest challenge of the season since facing No. 1-ranked Trojans.

It was the Hokies who kept their ACC hopes alive with a 24-10 victory over the No. 14-ranked Cavaliers in Blacksburg. Tech's defense dominated for most of the game and the offense finally came around in the second half as the Hokies improved to 9-2 and 6-1 in front of 65,115 fans.

As expected, the game was tight, with the teams playing to a scoreless tie in the first half. Virginia finally broke through with a 32-yard touchdown pass in the third quarter. After a field goal by Pace, Tech held Virginia to three-and-out on its next possession. The Hokies took advantage of a 27-yard punt and started at the Virginia 45-yard line. On the first play, Randall found Hyman streaking down the left sideline and hit him in stride for the 45-yard touchdown, giving the Hokies a 10-7 lead.

	2004 START CHART										
Offense	FL	LT	LG	С	RG	RT	TE	QB	FB	ТВ	SE
USC	Hyman	Martin	Butler	Montgomery	Miller	Dunn	King	Randall	Mazzetta (TE)	Humes	Clifton
WMU	Royal	Martin	Butler	Montgomery	Miller	Dunn	King	Randall	Mazzetta (TE)	Humes	Hyman
Duke	Royal	Martin	Butler	Montgomery	Miller	Dunn	King	Randall	Kinzer	Humes	Hyman
NCSU	Royal	Martin	Butler	Montgomery	Miller	Dunn	King	Randall	Mazzetta (TE)	Humes	Hyman
W.Va.	Royal	Martin	Butler	Montgomery	Miller	Dunn	King	Randall	Mazzetta (TE)	Imoh	Hyman
WFU	Royal	Martin	Butler	Montgomery	Miller	Dunn	King	Randall	Kinzer	Imoh	Hyman
FAMU	Clowney	Martin	Murphy	Montgomery	Miller	Dunn	King	Randall	Kinzer	Imoh	Hyman
GT	Royal	Martin	Murphy	Montgomery	Miller	Dunn	King	Randall	Kinzer	Imoh	Hyman
UNC	Royal	Martin	Murphy	Montgomery	Miller	Dunn	King	Randall	Allen	Imoh	Hyman
Md.	Royal	Martin	Murphy	Montgomery	Miller	Dunn	King	Randall	Mazzetta (TE)	Imoh	Hyman
UVa	Royal	Martin	Murphy	Montgomery	Miller	Dunn	King	Randall	Mazzetta (TE)	Imoh	Hyman
Miami	Royal	Martin	Murphy	Montgomery	Miller	Dunn	King	Randall	Mazzetta (TE)	Imoh	Morgan
AU	Royal	Martin	Murphy	Montgomery	Miller	Dunn	King	Randall	Mazzetta (TE)	Imoh	Hyman
Defense	DE	DT	DT	DE	ILB	ILB	WHIP	СВ	ROVER	FS	СВ
USC	Тарр	Davis	J. Lewis	Burchette	Baaqee	Bl. Warren	Anderson	Green	Griffin	Fuller	Williams
WMU	Тарр	Davis	J. Lewis	Burchette	Hall	Baaqee	Anderson	Green	Griffin	Fuller	Williams
Duke	Тарр	Davis	J. Lewis	Burchette	Hall	Baaqee	Anderson	Green	Griffin	Fuller	Williams
NCSU	Тарр	Davis	J. Lewis	Burchette	Hall	Baaqee	Anderson	Green	Griffin	Fuller	Williams
W.Va.	Тарр	Davis	J. Lewis	Burchette	Hall	Baaqee	Anderson	Green	Griffin	Fuller	Williams
WFU	Тарр	Davis	J. Lewis	Burchette	Hall	Baaqee	Anderson	Green	Griffin	Fuller	Williams
FAMU	Тарр	Powell	J. Lewis	Davis	Hall	Baaqee	Minor (NB)	Green	Griffin	Fuller	Williams
GT	Тарр	Davis	J. Lewis	Burchette	Hall	Baaqee	Anderson	Green	Griffin	Fuller	Williams
UNC	Тарр	Davis	J. Lewis	Burchette	Hall	Baaqee	Anderson	Green	Griffin	Fuller	Williams
Md.	Тарр	Davis	J. Lewis	Burchette	Hall	Baaqee	Anderson	Green	Griffin	Fuller	Williams
UVa	Тарр	Davis	J. Lewis	Burchette	Hall	Baaqee	Anderson	Green	Griffin	Fuller	Williams
Miami	Тарр	Davis	J. Lewis	Burchette	Hall	Baaqee	Anderson	Green	Griffin	Fuller	Williams
AU	Тарр	Davis	J. Lewis	Burchette	Hall	Baaqee	Anderson	Green	Griffin	Fuller	Williams



Jim Davis (95) combined with Darryl Tapp to knock down Miami pass attempts on three consecutive plays in the waning moments of Tech's 16-10 victory.

Tied at 10, the Hokies went ahead for good in the fourth quarter when Randall hooked up with Hyman again, this time for a 32-yard score. Tailback Cedric Humes sealed the victory with a 37-yard TD run with 5:08 remaining.

Randall completed 16-of-22 passes and finished with an even 200 yards passing. He surpassed Don Strock as Tech's all-time leading passer with a 12-yard completion to King in the fourth quarter.

Riding a seven-game winning streak, the Hokies traveled to Miami to face a talented and speedy Hurricane squad that had its sites set on a share of the conference crown and a trip to a BCS Bowl. Despite the fact that UM had suffered two unexpected losses, the Hokies

never dismissed the challenge they were facing.

Miami remembered a 31-7 loss at the hands of the Hokies last season. This 'Canes team was looking for revenge, but they were left empty handed. Thanks to a dominating defensive performance and a couple of touchdown passes by Randall, Virginia Tech completed its first trip through the ACC by knocking off No. 9 Miami 16-10 to claim the conference championship and earn the league's automatic berth into the Bowl Championship Series. The win gave the Hokies a 10-2 overall record and 7-1 conference mark.

Tech took the lead for good in the fourth quarter and then used its defense to slam the door on the Hurricanes. Early in the fourth, Royal returned a punt 18



Auburn 16, Virginia Tech 13

Virginia Tech 0 0 0 13 - 13 Auburn 6 3 7 0 - 16

AU (8:44 re 1st) — Vaughn 23 FG AU (1:10 re 1st) — Vaughn 19 FG AU (1:50 re 2nd) — Vaughn 24 FG

AU (10:39 re 3rd) — Aromashodu 5 pass from Campbell (Vaughn kick) VT (6:58 re 4th) — Morgan 29 pass from Randall (Randall pass failed)

VT (2:01 re 4th) — Morgan 80 pass from Randall (Pace kick)

Team Stats	VT	AU
First downs	19	14
Rushes-yds.	22-76	43-110
Passing yds	299	189
Return yds.	71	39
Passes	21-38-2	11-16-1
Punts-avg.	5-35.2	4-43.0
Fumbles-lost	0-0	1-1
Penalties-yds.	7-57	4-35
Time of poss.	26:26	33:34
Sacks by	2-17	1-11

Individual Leaders

Rushing — VT, Randall 9-45, Imoh 6-16, Humes 6-10, Hamilton 1-5; AU, Brown 14-68, C. Williams 19-61, Campbell 6-(-3).

Passing — VT, Randall 21-38-2-299; AU, Campbell 11-38-1-189.

Receiving — VT, Hyman 5-71, Morgan 3-126, Royal 3-37, King 3-12, Clowney 2-23, Mazzetta 1-20, Humes 1-10, Hamilton 1-6, Harper 1-2, Imoh 1-(-8); AU, Taylor 5-87, Mix 2-68, C. Williams 2-(-6), Wallace 1-35, Aromashodu 1-5.

yards to the Miami 39-yard line, giving the Hokies terrific field position. On the next play, Randall hit Royal slanting across the middle and the shifty freshman found his way to the end zone for the deciding touchdown.

Miami's last hopes were dashed by the signature series for Tech's defense. The Hurricanes took over at their own 12-yard line for what would to be their final drive with 1:14 to go. Miami quarterback Brock Berlin completed an 8-yard pass to Sinorice Moss on first down, but Tech's Davis batted down Berlin's next two passes and Tapp swatted away the final attempt to seal the Hurricanes' fate. Randall took a knee twice as the Hokies ran out the final 57 seconds.

Tech got a huge game from Humes. The redshirt junior took over for Imoh early in the game and rushed for 110 yards on 27 carries to help give the Hokies a 297-190 edge in total offense.

With the Miami win, Tech secured the ACC title and the right to play No. 3 Auburn in the Nokia Sugar Bowl. While the outcome wasn't what Tech fans had hoped for, the Hokies showed they belonged, dropping a tight 16-13 contest. Randall threw two long scoring passes to Morgan and the Hokies held a high-powered Auburn offense to three field goals and a score.

2004 Statistics

RECORD: ALL GAMES CONFERENCE NON-CONFERENCE	OVERALL 10-3-0 7-1-0 3-2-0	HOME 6-1-0 3-1-0 3-0-0	AW 4-0 4-0 0-0)-0	NEUTRAL 0-2-0 0-0-0 0-2-0
Date † Aug 28, 2004 Sep 11, 2004 * Sep 18, 2004 * Sep 25, 2004 Oct 02, 2004 * Oct 09, 2004 Oct 16, 2004 * Nov 28, 2004 * Nov 18, 2004 * Nov 18, 2004 * Nov 27, 2004 * Dec 04, 2004 % Jan 03, 2005 * - Atlantic Coast Confi		AN A	W 6 W, 4 L, 1 W, 5 W, 6 W, 6 W, 7 W, 8 W, 8	re 3-24 3-0 41-17 6-17 19-13 17-10 52-0 34-20 27-24 55-6 24-10 16-10 3-16	Attend 91,665 65,115 65,115 65,115 32,433 65,115 48,398 58,000 65,115 62,205 77,349
SCORE BY QUARTER Virginia Tech Opponents	72 33	2nd 146 48	3rd 84 40	4th 98 46	Total 400 167

RUSHING	GP	Att	Gain	Loss	Net	Avg	TD	Long	Avg/G
Mike Imoh	10	158	780	60	720	4.6	6	47	47
Cedric Humes	13	130	631	26	605	4.7	5	37	37
Bryan Randall	13	136	779	268	511	3.8	3	35	35
Justin Hamilton	13	75	349	13	336	4.5	3	24	24
John Candelas	5	32	166	0	166	5.2	0	14	14
Josh Hyman	13	1	16	0	16	16.0	0	16	16
Eddie Royal	12	1	11	0	11	11.0	1	11	11
Richard Johnson	13	2	5	0	5	2.5	0	5	5
Jesse Allen	10	2	4	0	4	2.0	0	2	2
Vinnie Burns	12	1	0	11	-11	-11.0	0	0	-0.9
David Clowney	12	1	0	20	-20	-20.0	0	0	-1.7
Team	13	13	0	26	-26	-2.0	0	0	-2.0
TOTAL	13	552	2741	424	2317	4.2	18	47	178.2
OPPONENTS	13	462	1865	367	1498	3.2	8	78	115.2
PASSING	G	Eff	fic /	\tt-Cmp-Int	Po	ct Yds	TD	Lng	Avg/G
Bryan Randall	13-13	134.4	47	306-170-9	55.	.6 2264	21	80	174.2
Sean Glennon	4-0	237.3	35	11-8-0	72.	.7 137	2	34	34.2
Team	13-0	0.0	00	1-0-0	0.	.0 0	0	0	0.0
Richard Johnson	13-0	715.6	60	1-1-0	100.	.0 34	1	34	2.6
TOTAL	13	139.4	¥2	319-179-9	56.	1 2435	24	80	187.3
OPPONENTS	13	100.9	97 3	32-180-19	54.	2 1986	8	53	152.8

TEAM STATISTICS	VT	OPP
SCORING	400	167
Points Per Game	30.8	12.8
FIRST DOWNS	259	177
Rushing	127	77
Passing	108	84
Penalty	24	16
RUSHING YARDAGE	2317	1498
Yards gained rushing	2741	1865
Yards lost rushing	424	367
Rushing Attempts	552	462
Average Per Rush	4.2	3.2
Average Per Game	178.2	115.2
TDs Rushing	18	8
PASSING YARDAGE	2435	1986
Att-Comp-Int	319-179-9	332-180-19
Average Per Pass	7.6	6.0
Average Per Catch	13.6	11.0
Average Per Game	187.3	152.8
TDs Passing	24	8
TOTAL OFFENSE	4752	3484
Total Plays	871	794
Average Per Play	5.5	4.4
Average Per Game	365.5	268.0
KICK RETURNS: #-YARDS	31-726	47-1022
PUNT RETURNS: #-YARDS	47-439	32-301
INT RETURNS: #-YARDS	19-365	9-155
KICK RETURN AVERAGE	23.4	21.7
PUNT RETURN AVERAGE	9.3	9.4
INT RETURN AVERAGE	19.2	17.2
FUMBLES-LOST	23-10	30-13
PENALTIES-YARDS	100-831	102-832
Average Per Game	63.9	64.0
PUNTS-YARDS	60-2339	83-3492
Average Per Punt	39.0	42.1
Net punt average	34.0	36.8
TIME OF POSSESSION/GAM	IE 30:57	29:03
3RD-DOWN CONVERSIONS	65/171	55/186
3rd-Down Pct	38%	30%
4TH-DOWN CONVERSIONS	4/10	8/16
4th-Down Pct	40%	50%
SACKS BY-YARDS	34-183	36-247
MISC YARDS	32	0
TOUCHDOWNS SCORED	48	18
FIELD GOALS-ATTEMPTS	21-27	14-22
PAT-ATTEMPTS	45-46	17-17
ATTENDANCE	455805	201036
Games/Avg Per Game	7/65115	4/50259
Neutral Site Games		2/84507

							-Sacks-		ss Def-		-Fumbles		Blkd)
	SIVE LEADERS		Solo		Total		No-Yards	Int-Yds		QBH		FF	Kick	Saf
45	Mikal Baaqee	13	30	41	71	3.5-8		•	. 1	1	3-0		•	
9	Vince Hall	13	21	43	64	4.5-11	1.0-3	1.0	3	7 23		1		
55 2	Darryl Tapp	13 13	26 37	34 23	60 60	16.5-82 5.5-13	8.5-54	1-0 5-81	1 14	23 1	2-0	1	1	٠ ا
22	Jimmy Williams James Griffin	13	31	25 25	56	3.5-5	0.5-2	1-11	14 5	1	•	1		•
8	Vincent Fuller	13	28	23	51	1.0-2	0.5-2	3-12	4		•	1	•	٠ ا
42	James Anderson	13	21	27	48	6.5-19	2.5-11	1-14	1	:	•	2		·
56	Jonathan Lewis	13	18	22	40	11.0-35	5.0-26	1 17	1	14	2-0	-	•	
36	Aaron Rouse	13	16	21	37	2.5-15	3.0 20		-			1		- i - I
1	Eric Green	13	20	16	36	1.5-1		1-47	5	1				
49	Chris Ellis	13	15	18	33	7.5-33	3.0-11		3	14	1-0	1		
48	Brandon Manning	13	12	18	30	1.0-1			2					
95	Jim Davis	13	16	12	28	12.0-48	5.0-27		5	12	1-0	1	3	
40	Blake Warren	13	12	16	28	0.5-0		2-86	1	1				
31	Mike Daniels	13	14	13	27	1.5-2			2	1				
96	Noland Burchette	12	15	12	27	6.0-24	3.0-17			11	1-0	2		
11	Xavier Adibi	7	21	4	25	4.5-20	2.0-14	1-0		2		1		
70	Kevin Lewis	12	3	15	18			1-13		6	1-0			
33	Chad Cooper	13	9	8	17	1.0-8	1.0-8	•		1				
99	Carlton Powell	13	7	10	17	6.0-16		6	1			٠		
15	Roland Minor	13	7	8	15	:	:	2-63	5	:	:	٠		
91	Jason Lallis	13	7	6	13	2.0-8	2.0-8		1	2	2-32	٠		
35	Stevie Ray Lloyd	12	5	6	11	•	•	•	•	•	•		•	
25	D.J. Parker	12 2	7 5	3	10		•					1		
24	D.J. Walton		3		8 7	1 .	0.5.0	•	•		•	٠	•	٠ ا
71 47	Tim Sandidge Brett Warren	9 12	3	4 4	7	1.5-3	0.5-2	•	•	3	•	٠	•	٠ ا
30	Cary Wade	13	3 4	2	6	•		•	•	1	•	٠		.
27	Justin Hamilton	13	4	1	5	•	•	•				٠		٠ ا
75	Kory Robertson	5	1	3	4	•	•	•	•	1	•	•		·
54	Bob Ruff	13	2	2	4	•	•	•	•		•	•	•	
62	Travis Conway	12	1	3	4	·	:	•	•	·				
28	Corey Gordon	10	1	3	4	0.5-1								
38	Vinnie Burns	12	2	1	3									
98	Jared Develli	13	3		3									
59	Barry Booker	1	1	1	2					1		1		
82	Brenden Hill	9	2		2									
80	Robert Parker	12	1	1	2									
41	Jordan Trott	1		2	2									
83	Jud Dunlevy	3	1		1									
52	Jimmy Martin	13	1		1									
21	Chris Ceasar	4	1	1										
17	Josh Morgan	12	1		1									
26	Ryan Hash	7	1		1	•								
60	Chris Burnett	2		1	1	•				2				
44	John Candelas	5		1	1							٠		
90	Jeff King	13	1		1							•		
18	Brandon Flowers	1	1		1			1-38	1			•		
32	Cedric Humes	13	1		1				•			٠		.
3 TM	Bryan Randall	13	1		1				•			٠		
TM	Team	13	439	457	906	100 255	24 102	10 265	55	111	12 22	1 =	4	1
	TOTAL OPPONENTS	13 13	480	457 480	896 960	100-355 84-414	34-183 36-247	19-365 9-155	37	111 4		15 14	3	1
	OLLOWEINID	13	400	400	300	04-414	30-24/	9-100	3/	4	10-0	14	3	.]
_		_	_	_	_					_		_	_	

RECEIVING	_											11		.//		
	G	No.	Yds	Avg	TD	Long	Avg/G					PA1	S			
Eddie Royal	12-11	28	470	16.8	3	80	39.2	SCORING (continue	red) TD	FGs	Kick	Rush	Rcv	Pass	DXP Sa	f Points
Josh Hyman	13-12	27	491	18.2	5	45	37.8	Blake Warren	1	0-0	0-0	0-0	0	0-0	0 0	6
								Jason Lallis	1	0-0	0-0	0-0	0	0-0	0 0	
Jeff King	13-13	25	304	12.2	4	35	23.4						/	/		
David Clowney	12-1	20	263	13.1	2	38	21.9	Nic Schmitt	0	0-0	2-2	0-0	0	0-0	0 0	2
Josh Morgan	12-1	15	346	23.1	3	80	28.8	Team	0	0-0	0-0	0-0	0	0-0	0 1	2
•								TOTAL	48	21-27	45-46	0-0	1	1-2	0 1	400
Jared Mazzetta	13-7	14	182	13.0	1	22	14.0						ō	0-1	0 0	
Richard Johnson	13-0	8	99	12.4	1	32	7.6	OPPONENTS	18	14-22	17-17	0-0	U	0-1	0 0	167
Cedric Humes	13-4	8	46	5.8	0	11	3.5									
					0			TOTAL OFFENSE	G	i Pl	ays	Rush	Pas	SS	Total	Avg/G
Mike Imoh	10-9	8	4	0.5		13	0.4	Bryan Randall	13		442	511	226		2775	213.5
John Kinzer	13-4	7	26	3.7	2	8	2.0						220			
Justin Hamilton	13-0	6	31	5.2	0	11	2.4	Mike Imoh	10		158	720		0	720	72.0
								Cedric Humes	13	3	130	605		0	605	46.5
Justin Harper	11-0	5	84	16.8	1	34	7.6	Justin Hamilton	13	1	75	336		0	336	25.8
Duane Brown	13-0	3	64	21.3	1	33	4.9		5					0		
Jesse Allen	10-2	3	24	8.0	1	13	2.4	John Candelas			32	166			166	33.2
								Sean Glennon	4		11	0	13	37	137	34.2
Chris Clifton	6-1	1	10	10.0	0	10	1.7	Richard Johnson	13	3	3	5	3	34	39	3.0
Sean Glennon	4-0	1	-9	-9.0	0	0	-2.2	Josh Hyman	13		1	16		0	16	1.2
TOTAL	13	179	2435	13.6	24	80	187.3							-		
								Eddie Royal	12		1	11		0	11	0.9
OPPONENTS	13	180	1986	11.0	8	53	152.8	Jesse Allen	10)	2	4		0	4	0.4
								Vinnie Burns	12)	1	-11		0	-11	-0.9
PUNT RETURNS			No.	Yds	Avq	TD	Long	David Clowney	12		1	-20		0	-20	-1.7
							_									
Eddie Royal					11.0	0	58	Team	13		14	-26		0	-26	-2.0
Richard Johnson			13	91	7.0	0	17	TOTAL	13		371	2317	243	5	4752	365.5
Mike Imoh					7.1	0	32	OPPONENTS	13		794	1498	198	86	3484	268.0
								01101121113				1430	170		3404	200.0
Team					10.0	0	10	FIELD CO	CH =C:	ъ.	04.46	00.00	20.22		FC	1 5.11
Jimmy Williams			1	14	14.0	0	14		GM-FGA		01-19		30-39	40-49	50-99	Lg Blk
TOTAL					9.3	0	58	Brandon Pace	21-27	77.8	0-0	7-8	10-13	4-6	0-0	46 0
							28									
OPPONENTS	•••••	•••••		301	9.4	1	28	FG SEQUENCE	Virgini	a Tech		OPPO	NENTS			
								· ·	_							
KICK RETURNS			No.	Yds	Avg	TD	Long	Southern Cal	(35),(4	-2)		35,(4	,			
					-		_	Western Mich.	-			22,27	7,33			
Eddie Royal					28.8	0	48	Duke	(21),(2	8)		(45)				
Mike Imoh			12	256	21.3	0	42				7) /2	. ,				
Josh Hyman			3	66	22.0	0	33	N.C. State),(32),(3		(53)				
-								West Virginia	(30),(4	6),(29),	34,(35)	40				
David Clowney					22.5	0	26	Wake Forest	47,(26))		38,(2	20)			
Jeff King			1	9	9.0	0	9					30,(2	.0)			
Blake Warren				4	4.0	0	4	Florida A&M	(44),(3	2)		-				
TOTAL					23.4	Ö		Georgia Tech	(30)			(46),	(34)			
							48	North Carolina	39,(24)).(36)		(30),	54			
OPPONENTS	•••••	•••••	47	1022	21.7	0	54		,							
								Maryland	(27),(3	4)		(42),				
INTERCEPTIONS			No	Vdc	Aug	TD	Long	Virginia	(31)			45,(1	L9)			
			No.		Avg	TD	Long	Miami	(45)			(23)				
Jimmy Williams			5	81	16.2	1	34		23			. ,	(10) (2/			
Vincent Fuller			3	12	4.0	0	12	Auburn	23			(23),	(19),(24	+)		
					31.5	1	64	Numbers in (naren	thococ) in	dicato f	iold goal	was mado				
Roland Minor								Numbers in (parent	itrieses) iii	iuicute j	ieiu youi i	was maae.				
Blake Warren			2	86	43.0	1	46				_	_				
James Griffin				11	11.0	0	11	PUNTING	No.	Yds	Avg	Long	TB	FC.	I20	Blkd
						0	0	Vinnie Burns	57	2296	40.3	60	2	. 5	18	0
Xavier Adibi					0.0			Team	2	0						2
Darryl Tapp			1	0	0.0	0	0									
F				47	47.0	0	47	Nic Schmitt	1	43						0
				77			77		60	2339	39.0	60			18	2
	•••••		- 1	12		0	12	TOTAL					2	: 5	10	
Kevin Lewis					13.0	0	13		83		42.1					1
						0 1	13 38	TOTAL OPPONENTS	83	3492	42.1					1
Kevin Lewis Brandon Flowers			1	38	13.0 38.0	1	38	OPPONENTS		3492		70	9	1	18	
Kevin Lewis Brandon Flowers James Anderson			1	38 14	13.0 38.0 14.0	1	38 14	OPPONENTS ALL PURPOSE	G	3492 Rush	Rec	70 PR	9 KOR	IR	18 Tot	Avg/G
Kevin Lewis Brandon Flowers James Anderson TOTAL		••••••	1 1 19	38 14 365	13.0 38.0 14.0 19.2	1 0 4	38 14 64	OPPONENTS		3492		70	9	1	18	
Kevin Lewis Brandon Flowers James Anderson		••••••	1 1 19	38 14 365	13.0 38.0 14.0	1	38 14	OPPONENTS ALL PURPOSE Eddie Royal	G 12	3492 Rush 11	Rec 470	70 PR 274	KOR 346	IR	18 Tot 1101	Avg/G 91.8
Kevin Lewis Brandon Flowers James Anderson TOTAL		••••••	1 1 19	38 14 365	13.0 38.0 14.0 19.2	1 0 4	38 14 64	OPPONENTS ALL PURPOSE Eddie Royal Mike Imoh	G 12 10	3492 Rush 11 720	Rec 470 4	70 PR 274 50	KOR 346 256	IR 0 0	Tot 1101 1030	Avg/G 91.8 103.0
Kevin Lewis Brandon Flowers James Anderson TOTAL OPPONENTS		••••••	1 19 9	38 14 365 155	13.0 38.0 14.0 19.2 17.2	1 0 4 1	38 14 64 34	OPPONENTS ALL PURPOSE Eddie Royal Mike Imoh Cedric Humes	G 12 10 13	3492 Rush 11 720 605	Rec 470 4 46	70 PR 274 50 0	KOR 346 256 0	IR 0 0 0 0	Tot 1101 1030 651	Avg/G 91.8 103.0 50.1
Kevin Lewis Brandon Flowers James Anderson TOTAL OPPONENTS FUMBLE RETURNS			1199 No.	38 14 365 155 Yds	13.0 38.0 14.0 19.2 17.2	1 0 4 1	38 14 64 34 Long	OPPONENTS ALL PURPOSE Eddie Royal Mike Imoh Cedric Humes Josh Hyman	G 12 10	3492 Rush 11 720	Rec 470 4 46 491	70 PR 274 50	KOR 346 256	IR 0 0 0 0 0 0	Tot 1101 1030	Avg/G 91.8 103.0 50.1 44.1
Kevin Lewis Brandon Flowers James Anderson TOTAL OPPONENTS FUMBLE RETURNS Jason Lallis				38 14 365 155 Yds 32	13.0 38.0 14.0 19.2 17.2 Avg 16.0	1 0 4 1 TD	38 14 64 34 Long 28	OPPONENTS ALL PURPOSE Eddie Royal Mike Imoh Cedric Humes	G 12 10 13	3492 Rush 11 720 605	Rec 470 4 46	70 PR 274 50 0	KOR 346 256 0	IR 0 0 0 0	Tot 1101 1030 651	Avg/G 91.8 103.0 50.1
Kevin Lewis Brandon Flowers James Anderson TOTAL OPPONENTS FUMBLE RETURNS				38 14 365 155 Yds 32	13.0 38.0 14.0 19.2 17.2	1 0 4 1	38 14 64 34 Long	OPPONENTS ALL PURPOSE Eddie Royal Mike Imoh Cedric Humes Josh Hyman Bryan Randall	G 12 10 13 13	3492 Rush 11 720 605 16 511	Rec 470 4 46 491 0	70 PR 274 50 0 0	8 KOR 346 256 0 66 0	IR 0 0 0 0 0 0 0 0	Tot 1101 1030 651 573 511	Avg/G 91.8 103.0 50.1 44.1 39.3
Kevin Lewis Brandon Flowers James Anderson TOTAL OPPONENTS FUMBLE RETURNS Jason Lallis Vincent Fuller				38 14 365 155 Yds 32 0	13.0 38.0 14.0 19.2 17.2 Avg 16.0 0.0	1 0 4 1 TD 1 1	38 14 64 34 Long 28 0	OPPONENTS ALL PURPOSE Eddie Royal Mike Imoh Cedric Humes Josh Hyman Bryan Randall Justin Hamilton	G 12 10 13 13 13	3492 Rush 11 720 605 16 511 336	Rec 470 4 46 491 0 31	70 PR 274 50 0 0 0	8 KOR 346 256 0 66 0	IR 0 0 0 0 0 0 0 0 0 0 0 0 0 0 0 0 0 0 0	Tot 1101 1030 651 573 511 367	Avg/G 91.8 103.0 50.1 44.1 39.3 28.2
Kevin Lewis Brandon Flowers James Anderson TOTAL OPPONENTS FUMBLE RETURNS Jason Lallis Vincent Fuller TOTAL				38 14 365 155 Yds 32 0 32	13.0 38.0 14.0 19.2 17.2 Avg 16.0 0.0 16.0	1 0 4 1 TD 1 1 2	38 14 64 34 Long 28 0 28	OPPONENTS ALL PURPOSE Eddie Royal Mike Imoh Cedric Humes Josh Hyman Bryan Randall Justin Hamilton Josh Morgan	G 12 10 13 13 13 13	3492 Rush 11 720 605 16 511 336 0	Rec 470 4 46 491 0 31 346	70 PR 274 50 0 0 0 0	8 KOR 346 256 0 66 0	IR 0 0 0 0 0 0 0 0 0 0 0 0 0 0 0 0 0 0 0	Tot 1101 1030 651 573 511 367 346	Avg/G 91.8 103.0 50.1 44.1 39.3 28.2 28.8
Kevin Lewis Brandon Flowers James Anderson TOTAL OPPONENTS FUMBLE RETURNS Jason Lallis Vincent Fuller				38 14 365 155 Yds 32 0 32	13.0 38.0 14.0 19.2 17.2 Avg 16.0 0.0	1 0 4 1 TD 1 1	38 14 64 34 Long 28 0	OPPONENTS ALL PURPOSE Eddie Royal Mike Imoh Cedric Humes Josh Hyman Bryan Randall Justin Hamilton	G 12 10 13 13 13	3492 Rush 11 720 605 16 511 336	Rec 470 4 46 491 0 31	70 PR 274 50 0 0 0	8 KOR 346 256 0 66 0	IR 0 0 0 0 0 0 0 0 0 0 0 0 0 0 0 0 0 0 0	Tot 1101 1030 651 573 511 367	Avg/G 91.8 103.0 50.1 44.1 39.3 28.2
Kevin Lewis Brandon Flowers James Anderson TOTAL OPPONENTS FUMBLE RETURNS Jason Lallis Vincent Fuller TOTAL				38 14 365 155 Yds 32 0 32	13.0 38.0 14.0 19.2 17.2 Avg 16.0 0.0 16.0	1 0 4 1 TD 1 1 2	38 14 64 34 Long 28 0 28	OPPONENTS ALL PURPOSE Eddie Royal Mike Imoh Cedric Humes Josh Hyman Bryan Randall Justin Hamilton Josh Morgan	G 12 10 13 13 13 13	3492 Rush 11 720 605 16 511 336 0	Rec 470 4 46 491 0 31 346	70 PR 274 50 0 0 0 0	8 KOR 346 256 0 66 0	IR 0 0 0 0 0 0 0 0 0 0 0 0 0 0 0 0 0 0 0	Tot 1101 1030 651 573 511 367 346	Avg/G 91.8 103.0 50.1 44.1 39.3 28.2 28.8
Kevin Lewis Brandon Flowers James Anderson TOTAL OPPONENTS FUMBLE RETURNS Jason Lallis Vincent Fuller TOTAL				38 14 365 155 Yds 32 0 32 0	13.0 38.0 14.0 19.2 17.2 Avg 16.0 0.0	1 0 4 1 TD 1 1 2	38 14 64 34 Long 28 0 28	OPPONENTS ALL PURPOSE Eddie Royal Mike Imoh Cedric Humes Josh Hyman Bryan Randall Justin Hamilton Josh Morgan Jeff King David Clowney	G 12 10 13 13 13 13 12 13	Rush 11 720 605 16 511 336 0 0	Rec 470 4 46 491 0 31 346 304 263	70 PR 274 50 0 0 0 0 0 0 0 0	8 KOR 346 256 0 66 0 0 0	IR 0 0 0 0 0 0 0 0 0 0 0 0 0 0 0 0 0 0 0	18 Tot 1101 1030 651 573 511 367 346 313 288	Avg/G 91.8 103.0 50.1 44.1 39.3 28.2 28.8 24.1 24.0
Kevin Lewis Brandon Flowers James Anderson TOTAL OPPONENTS FUMBLE RETURNS Jason Lallis Vincent Fuller TOTAL OPPONENTS				38 14 365 155 Yds 32 0 32 0	13.0 38.0 14.0 19.2 17.2 Avg 16.0 0.0 16.0 0.0	1 0 4 1 TD 1 1 2 0	38 14 64 34 Long 28 0 28	OPPONENTS ALL PURPOSE Eddie Royal Mike Imoh Cedric Humes Josh Hyman Bryan Randall Justin Hamilton Josh Morgan Jeff King David Clowney Richard Johnson	G 12 10 13 13 13 13 12 13 12 13	Rush 11 720 605 16 511 336 0 0 -20 5	Rec 470 4 46 491 0 31 346 304 263 99	70 PR 274 50 0 0 0 0 0 0 0 91	8 KOR 346 256 0 66 0 0 0 9 45	IR 0 0 0 0 0 0 0 0 0 0 0 0 0 0 0 0 0 0 0	Tot 1101 1030 651 573 511 367 346 313 288 195	Avg/G 91.8 103.0 50.1 44.1 39.3 28.2 28.8 24.1 24.0 15.0
Kevin Lewis Brandon Flowers James Anderson TOTAL OPPONENTS FUMBLE RETURNS Jason Lallis Vincent Fuller TOTAL OPPONENTS SCORING	TD	FGS K		38 14 365 155 Yds 32 0 32 0	13.0 38.0 14.0 19.2 17.2 Avg 16.0 0.0 16.0 0.0	1 0 4 1 1 TD 1 1 2 0 OXP Saf	38 14 64 34 Long 28 0 28 0	OPPONENTS ALL PURPOSE Eddie Royal Mike Imoh Cedric Humes Josh Hyman Bryan Randall Justin Hamilton Josh Morgan Jeff King David Clowney Richard Johnson Jared Mazzetta	G 12 10 13 13 13 13 12 13 12 13 12	3492 Rush 11 720 605 16 511 336 0 0 -20 5	Rec 470 4 46 491 0 31 346 304 263 99 182	70 PR 274 50 0 0 0 0 0 0 91	8 KOR 346 256 0 66 0 0 0 9 45 0	IR 0 0 0 0 0 0 0 0 0 0 0 0 0 0 0 0 0 0 0	18 Tot 1101 1030 651 573 511 367 346 313 288 195 182	Avg/G 91.8 103.0 50.1 44.1 39.3 28.2 28.8 24.1 24.0 15.0 14.0
Kevin Lewis Brandon Flowers James Anderson TOTAL OPPONENTS FUMBLE RETURNS Jason Lallis Vincent Fuller TOTAL OPPONENTS	TD			38 14 365 155 Yds 32 0 32 0	13.0 38.0 14.0 19.2 17.2 Avg 16.0 0.0 16.0 0.0	1 0 4 1 TD 1 1 2 0	38 14 64 34 Long 28 0 28	OPPONENTS ALL PURPOSE Eddie Royal Mike Imoh Cedric Humes Josh Hyman Bryan Randall Justin Hamilton Josh Morgan Jeff King David Clowney Richard Johnson	G 12 10 13 13 13 13 12 13 12 13	Rush 11 720 605 16 511 336 0 0 -20 5	Rec 470 4 46 491 0 31 346 304 263 99	70 PR 274 50 0 0 0 0 0 0 0 91	8 KOR 346 256 0 66 0 0 0 9 45	IR 0 0 0 0 0 0 0 0 0 0 0 0 0 0 0 0 0 0 0	Tot 1101 1030 651 573 511 367 346 313 288 195	Avg/G 91.8 103.0 50.1 44.1 39.3 28.2 28.8 24.1 24.0 15.0
Kevin Lewis Brandon Flowers James Anderson TOTAL OPPONENTS FUMBLE RETURNS Jason Lallis Vincent Fuller TOTAL OPPONENTS SCORING Brandon Pace	TD 0 21	- FGs K		38 14 365 155 Yds 32 0 32 0 PATS Rcv 0 0	13.0 38.0 14.0 19.2 17.2 Avg 16.0 0.0 16.0 0.0	1 0 4 1 TD 1 1 2 0 OXP Saf 0 0	38 14 64 34 Long 28 0 28 0	OPPONENTS ALL PURPOSE Eddie Royal Mike Imoh Cedric Humes Josh Hyman Bryan Randall Justin Hamilton Josh Morgan Jeff King David Clowney Richard Johnson Jared Mazzetta John Candelas	G 12 10 13 13 13 13 12 13 12 13 12 13 13	3492 Rush 11 720 605 16 511 336 0 0 -20 5 0 166	Rec 470 4 46 491 0 31 346 304 263 99 182 0	70 PR 274 50 0 0 0 0 0 0 91 0 0	8 KOR 346 256 0 66 0 0 0 9 45 0	IR 0 0 0 0 0 0 0 0 0 0 0 0 0 0 0 0 0 0 0	18 Tot 1101 1030 651 573 511 367 346 313 288 195 182 166	Avg/G 91.8 103.0 50.1 44.1 39.3 28.2 28.8 24.1 24.0 15.0 14.0 33.2
Kevin Lewis Brandon Flowers James Anderson TOTAL OPPONENTS FUMBLE RETURNS Jason Lallis Vincent Fuller TOTAL OPPONENTS SCORING Brandon Pace Mike Imoh	TD 0 21 6	F Gs K -27 43		38 14 365 155 Yds 32 0 32 0 PATS	13.0 38.0 14.0 19.2 17.2 Avg 16.0 0.0 16.0 0.0	1 0 4 1 TD 1 1 2 0 OXP Saf 0 0 0 0	38 14 64 34 Long 28 0 28 0 Points 106 36	OPPONENTS ALL PURPOSE Eddie Royal Mike Imoh Cedric Humes Josh Hyman Bryan Randall Justin Hamilton Josh Morgan Jeff King David Clowney Richard Johnson Jared Mazzetta John Candelas Jimmy Williams	G 12 10 13 13 13 13 12 13 12 13 12 13 12 13 13 13 13 13 13 13 13 13 13 13 13 13	3492 Rush 11 720 605 16 511 336 0 0 -20 5 0 166 0	Rec 470 4 46 491 0 31 346 304 263 99 182 0	70 PR 274 50 0 0 0 0 0 0 0 0 0 14	8 KOR 346 256 0 66 0 0 0 9 45 0	IR 0 0 0 0 0 0 0 0 0 0 0 0 0 0 0 81	18 Tot 1101 1030 651 573 511 367 346 313 288 195 182 166 95	Avg/6 91.8 103.0 50.1 44.1 39.3 28.2 28.8 24.1 24.0 15.0 14.0 33.2 7.3
Kevin Lewis Brandon Flowers James Anderson TOTAL OPPONENTS FUMBLE RETURNS Jason Lallis Vincent Fuller TOTAL OPPONENTS SCORING Brandon Pace	TD 0 21 6	F Gs K		38 14 365 155 Yds 32 0 32 0 PATS	13.0 38.0 14.0 19.2 17.2 Avg 16.0 0.0 16.0 0.0	1 0 4 1 TD 1 1 2 0 OXP Saf 0 0	38 14 64 34 Long 28 0 28 0	OPPONENTS ALL PURPOSE Eddie Royal Mike Imoh Cedric Humes Josh Hyman Bryan Randall Justin Hamilton Josh Morgan Jeff King David Clowney Richard Johnson Jared Mazzetta John Candelas	G 12 10 13 13 13 13 12 13 12 13 12 13 13	3492 Rush 11 720 605 16 511 336 0 0 -20 5 0 166	Rec 470 4 46 491 0 31 346 304 263 99 182 0	70 PR 274 50 0 0 0 0 0 0 91 0 0	8 KOR 346 256 0 66 0 0 0 9 45 0	IR 0 0 0 0 0 0 0 0 0 0 0 0 0 0 0 0 0 0 0	18 Tot 1101 1030 651 573 511 367 346 313 288 195 182 166	Avg/G 91.8 103.0 50.1 44.1 39.3 28.2 28.8 24.1 24.0 15.0 14.0 33.2
Kevin Lewis Brandon Flowers James Anderson TOTAL OPPONENTS FUMBLE RETURNS Jason Lallis Vincent Fuller TOTAL OPPONENTS SCORING Brandon Pace Mike Imoh	TD 0 21 6 5	FGs K -27 43 0-0 0-0		38 14 365 155 Yds 32 0 32 0 PATS 1 0 0 0 0 0 0 0	13.0 38.0 14.0 19.2 17.2 Avg 16.0 0.0 16.0 0.0	1 0 4 1 TD 1 1 2 0 OXP Saf 0 0 0 0	38 14 64 34 Long 28 0 28 0 Points 106 36	OPPONENTS ALL PURPOSE Eddie Royal Mike Imoh Cedric Humes Josh Hyman Bryan Randall Justin Hamilton Josh Morgan Jeff King David Clowney Richard Johnson Jared Mazzetta John Candelas Jimmy Williams	G 12 10 13 13 13 13 12 13 12 13 12 13 12 13 13 13 13 13 13 13 13 13 13 13 13 13	3492 Rush 11 720 605 16 511 336 0 0 -20 5 0 166 0	Rec 470 4 46 491 0 31 346 304 263 99 182 0	70 PR 274 50 0 0 0 0 0 0 0 0 0 14	8 KOR 346 256 0 66 0 0 0 9 45 0	IR 0 0 0 0 0 0 0 0 0 0 0 0 0 0 0 81	18 Tot 1101 1030 651 573 511 367 346 313 288 195 182 166 95	Avg/6 91.8 103.0 50.1 44.1 39.3 28.2 28.8 24.1 24.0 15.0 14.0 33.2 7.3 6.9
Kevin Lewis Brandon Flowers James Anderson TOTAL OPPONENTS FUMBLE RETURNS Jason Lallis Vincent Fuller TOTAL OPPONENTS SCORING Brandon Pace Mike Imoh Josh Hyman Cedric Humes	TD 0 21 6 5 5	FGs K -27 43 0-0 0-0 0-0		38 14 365 155 Yds 32 0 32 0 PATS1 Rcv 0 0 0 0 0 0 0 0	13.0 38.0 14.0 19.2 17.2 Avg 16.0 0.0 16.0 0.0 Pass I 0-0 0-0 0-0 0-0	1 0 4 1 1 TD 1 1 2 0 0 OXP Saf 0 0 0 0 0 0 0 0 0 0 0 0 0 0 0 0 0 0 0	38 14 64 34 Long 28 0 28 0 Points 106 36 30 30	OPPONENTS ALL PURPOSE Eddie Royal Mike Imoh Cedric Humes Josh Hyman Bryan Randall Justin Hamilton Josh Morgan Jeff King David Clowney Richard Johnson Jared Mazzetta John Candelas Jimmy Williams Blake Warren Justin Harper	G 12 10 13 13 13 13 12 13 12 13 13 15 13 13 13 13	3492 Rush 11 720 605 16 511 336 0 0 -20 5 0 166 0 0 0	Rec 470 4 46 491 0 31 346 304 263 99 182 0 0 0 84	70 PR 274 50 0 0 0 0 0 0 91 0 0 14 0 0	9 KOR 346 256 0 0 66 0 0 0 9 45 0 0 0 0 4 0 0	IR 0 0 0 0 0 0 0 0 0 0 0 0 0 0 0 0 0 0 0	18 Tot 1101 1030 651 573 511 367 346 313 288 195 182 166 95 90 84	Avg/6 91.8 103.0 50.1 44.1 39.3 28.2 28.8 24.1 24.0 15.0 14.0 33.2 7.3 6.9 7.6
Kevin Lewis Brandon Flowers James Anderson TOTAL OPPONENTS FUMBLE RETURNS Jason Lallis Vincent Fuller TOTAL OPPONENTS SCORING Brandon Pace Mike Imoh Josh Hyman Cedric Humes Jeff King	TD 0 21 6 5 5 4	FGs K -27 43 0-0 0-0 0-0 0-0		38 14 365 155 Yds 32 0 32 0 PATS1 Rcv 0 0 0 0 0 0 0 0 0 0 0 0 0 0 0 0 0 0 0	13.0 38.0 14.0 19.2 17.2 Avg 16.0 0.0 16.0 0.0 Pass 0-0 0-0 0-0 0-0 0-0	1 0 4 1 1 1 2 0 0 0 0 0 0 0 0 0 0 0 0 0 0 0 0	38 14 64 34 Long 28 0 28 0 Points 106 36 30 30 24	OPPONENTS ALL PURPOSE Eddie Royal Mike Imoh Cedric Humes Josh Hyman Bryan Randall Justin Hamilton Josh Morgan Jeff King David Clowney Richard Johnson Jared Mazzetta John Candelas Jimmy Williams Blake Warren Justin Harper Duane Brown	G 12 10 13 13 13 13 12 13 12 13 13 15 13 13 13 13 13 13 13 13 13 13 13 13 13	3492 Rush 11 720 605 16 511 336 0 -20 5 0 166 0 0 0 0	Rec 470 4 46 491 0 31 346 304 263 99 182 0 0 0 84 64	70 PR 274 50 0 0 0 0 0 0 0 91 0 0 14 0 0 0	9 KOR 346 256 0 666 0 0 0 9 45 0 0 0 0 0 0 0 0 0 0 0 0 0 0 0 0 0 0	1 IR 0 0 0 0 0 0 0 0 0 0 0 0 0 0 0 0 0 0	18 Tot 1101 1030 651 573 511 367 346 313 288 195 182 166 95 90 84 64	Avg/6 91.8 103.0 50.1 44.1 39.3 28.2 28.8 24.1 15.0 14.0 33.2 7.3 6.9 7.6 4.9
Kevin Lewis Brandon Flowers James Anderson TOTAL OPPONENTS FUMBLE RETURNS Jason Lallis Vincent Fuller TOTAL OPPONENTS SCORING Brandon Pace Mike Imoh Josh Hyman Cedric Humes Jeff King Eddie Royal	TD 0 21 6 5 5 4 4 4	FGs K -27 43 0-0 0-0 0-0 0-0 0-0		38 14 365 155 Yds 32 0 32 0 PATS1 Rcv 0 0 0 0 0 0 0 0 0 0 0 0 0 0 0 0 0 0 0	13.0 38.0 14.0 19.2 17.2 Avg 16.0 0.0 16.0 0.0 Pass I 0-0 0-0 0-0 0-0	1 0 4 1 1 TD 1 1 2 0 0 OO 0 0 0 0 0 0 0 0 0 0 0 0 0 0 0	38 14 64 34 Long 28 0 28 0 Points 106 36 30 30	OPPONENTS ALL PURPOSE Eddie Royal Mike Imoh Cedric Humes Josh Hyman Bryan Randall Justin Hamilton Josh Morgan Jeff King David Clowney Richard Johnson Jared Mazzetta John Candelas Jimmy Williams Blake Warren Justin Harper	G 12 10 13 13 13 13 12 13 12 13 13 15 13 13 13 13	3492 Rush 11 720 605 16 511 336 0 0 -20 5 0 166 0 0 0	Rec 470 4 46 491 0 31 346 304 263 99 182 0 0 0 84	70 PR 274 50 0 0 0 0 0 0 91 0 0 14 0 0	9 KOR 346 256 0 0 66 0 0 0 9 45 0 0 0 0 4 0 0	IR 0 0 0 0 0 0 0 0 0 0 0 0 0 0 0 0 0 0 0	18 Tot 1101 1030 651 573 511 367 346 313 288 195 182 166 95 90 84	Avg/6 91.8 103.0 50.1 44.1 39.3 28.2 28.8 24.1 24.0 15.0 14.0 33.2 7.3 6.9 7.6
Kevin Lewis Brandon Flowers James Anderson TOTAL OPPONENTS FUMBLE RETURNS Jason Lallis Vincent Fuller TOTAL OPPONENTS SCORING Brandon Pace Mike Imoh Josh Hyman Cedric Humes Jeff King	TD 0 21 6 5 5 4 4 4	FGs K -27 43 0-0 0-0 0-0 0-0 0-0		38 14 365 155 Yds 32 0 32 0 PATS Rcv 0 0 0 0 0 0 0 0 0 0 0 0 0 0 0 0 0 0 0	13.0 38.0 14.0 19.2 17.2 Avg 16.0 0.0 16.0 0.0 Pass 0-0 0-0 0-0 0-0 0-0	1 0 4 1 1 1 2 0 0 0 0 0 0 0 0 0 0 0 0 0 0 0 0	38 14 64 34 Long 28 0 28 0 Points 106 36 30 30 24	OPPONENTS ALL PURPOSE Eddie Royal Mike Imoh Cedric Humes Josh Hyman Bryan Randall Justin Hamilton Josh Morgan Jeff King David Clowney Richard Johnson Jared Mazzetta John Candelas Jimmy Williams Blake Warren Justin Harper Duane Brown Roland Minor	G 12 10 13 13 13 13 13 12 13 13 12 13 13 13 13 13 13 13 13 13 13 13 13 13	3492 Rush 11 720 605 16 511 336 0 -20 5 0 166 0 0 0 0	Rec 470 4 46 491 0 31 346 304 263 99 182 0 0 0 84 64	70 PR 274 50 0 0 0 0 0 0 0 91 0 0 14 0 0 0	9 KOR 346 256 0 666 0 0 0 9 45 0 0 0 0 0 0 0 0 0 0 0 0 0 0 0 0 0 0	1 IR 0 0 0 0 0 0 0 0 0 0 0 0 0 0 0 81 86 0 0 63	18 Tot 1101 1030 651 573 511 367 346 313 288 195 182 166 95 90 84 64 63	Avg/6 91.8 103.0 50.1 44.1 39.3 28.2 28.8 24.1 24.0 15.0 14.0 33.2 7.3 6.9 7.6 4.9
Kevin Lewis Brandon Flowers James Anderson TOTAL OPPONENTS FUMBLE RETURNS Jason Lallis Vincent Fuller TOTAL OPPONENTS SCORING Brandon Pace Mike Imoh Josh Hyman Cedric Humes Jeff King Eddie Royal Josh Morgan	TD 0 21 6 5 5 4 4 4 3	FGs K -27 43 0-0 0-0 0-0 0-0 0-0 0-0 0-0	No	38 14 365 155 Yds 32 0 32 0 PATS	13.0 38.0 14.0 19.2 17.2 Avg 16.0 0.0 16.0 0.0 Pass 0-0 0-0 0-0 0-0 0-0 0-0 0-0 0-0	1 0 4 1 1 2 0 0 0 0 0 0 0 0 0 0 0 0 0 0 0 0 0	38 14 64 34 Long 28 0 28 0 Points 106 36 30 30 24 24 18	OPPONENTS ALL PURPOSE Eddie Royal Mike Imoh Cedric Humes Josh Hyman Bryan Randall Justin Hamilton Josh Morgan Jeff King David Clowney Richard Johnson Jared Mazzetta John Candelas Jimmy Williams Blake Warren Justin Harper Duane Brown Roland Minor Eric Green	G 12 10 13 13 13 13 12 13 12 13 13 12 13 13 13 13 13 13 13 13 13 13 13 13 13	3492 Rush 11 720 605 16 511 336 0 0 -20 5 0 166 0 0 0 0 0 0	Rec 470 4 46 491 0 31 346 304 263 99 182 0 0 0 84 64 0	70 PR 274 50 0 0 0 0 0 0 0 0 14 0 0 0 0 0 0 0 0 0 0	9 KOR 346 256 0 66 0 0 0 9 45 0 0 0 4 0 0 0 0 0 0 0 0 0 0 0 0 0 0	1 IR 0 0 0 0 0 0 0 0 0 0 0 0 0 0 0 0 0 0	18 Tot 1101 1030 651 573 511 367 346 313 288 195 182 166 95 90 84 64 63 47	Avg/6 91.8 103.0 50.1 44.1 39.3 28.2 28.8 24.1 24.0 15.0 14.0 33.2 7.3 6.9 7.6 4.9 4.8
Kevin Lewis Brandon Flowers James Anderson TOTAL OPPONENTS FUMBLE RETURNS Jason Lallis Vincent Fuller TOTAL OPPONENTS SCORING Brandon Pace Mike Imoh Josh Hyman Cedric Humes Jeff King Eddie Royal Josh Morgan Justin Hamilton	TD 0 21 6 5 5 4 4 4 3 3 3	FGs K -27 43 0-0 0-0 0-0 0-0 0-0 0-0 0-0 0-0 0-0	1 19 No	38 14 365 155 Yds 32 0 32 0 OPATS	13.0 38.0 14.0 19.2 17.2 Avg 16.0 0.0 16.0 0.0 Pass 0-0 0-0 0-0 0-0 0-0 0-0 0-0 0-0 0-0 0	1 0 4 1 1 2 0 0 0 0 0 0 0 0 0 0 0 0 0 0 0 0 0	38 14 64 34 Long 28 0 28 0 Points 106 36 30 30 24 24 18 18	OPPONENTS ALL PURPOSE Eddie Royal Mike Imoh Cedric Humes Josh Hyman Bryan Randall Justin Hamilton Josh Morgan Jeff King David Clowney Richard Johnson Jared Mazzetta John Candelas Jimmy Williams Blake Warren Justin Harper Duane Brown Roland Minor Eric Green Brandon Flowers	G 12 10 13 13 13 13 12 13 12 13 12 13 13 13 13 13 11 13 13 13 13 13	3492 Rush 11 720 605 16 511 336 0 0 -20 5 0 166 0 0 0 0 0 0 0 0	Rec 470 4 46 491 0 31 346 304 263 99 182 0 0 0 84 64 0 0	70 PR 274 50 0 0 0 0 0 0 0 0 14 0 0 0 0 0 0 0 0 0 0	9 KOR 346 256 0 666 0 0 0 9 455 0 0 0 0 4 0 0 0 0 0 0 0 0 0 0 0 0 0	IR 0 0 0 0 0 0 0 0 0 0 0 0 0 0 0 0 0 0 0	18 Tot 1101 1030 651 573 511 367 346 313 288 195 182 166 95 90 84 64 63 47 38	Avg/6 91.8 103.0 50.1 44.1 39.3 28.2 28.8 24.1 24.0 15.0 14.0 33.2 7.3 6.9 7.6 4.9 4.8 3.6 38.0
Kevin Lewis Brandon Flowers James Anderson TOTAL OPPONENTS FUMBLE RETURNS Jason Lallis Vincent Fuller TOTAL OPPONENTS SCORING Brandon Pace Mike Imoh Josh Hyman Cedric Humes Jeff King Eddie Royal Josh Morgan	TD 0 21 6 5 5 4 4 4 3 3 3	FGs K -27 43 0-0 0-0 0-0 0-0 0-0 0-0 0-0 0-0 0-0	No	38 14 365 155 Yds 32 0 32 0 OPATS	13.0 38.0 14.0 19.2 17.2 Avg 16.0 0.0 16.0 0.0 Pass 0-0 0-0 0-0 0-0 0-0 0-0 0-0 0-0	1 0 4 1 1 2 0 0 0 0 0 0 0 0 0 0 0 0 0 0 0 0 0	38 14 64 34 Long 28 0 28 0 Points 106 36 30 30 24 24 18	OPPONENTS ALL PURPOSE Eddie Royal Mike Imoh Cedric Humes Josh Hyman Bryan Randall Justin Hamilton Josh Morgan Jeff King David Clowney Richard Johnson Jared Mazzetta John Candelas Jimmy Williams Blake Warren Justin Harper Duane Brown Roland Minor Eric Green	G 12 10 13 13 13 13 12 13 12 13 13 12 13 13 13 13 13 13 13 13 13 13 13 13 13	3492 Rush 11 720 605 16 511 336 0 0 -20 5 0 166 0 0 0 0 0 0	Rec 470 4 46 491 0 31 346 304 263 99 182 0 0 0 84 64 0	70 PR 274 50 0 0 0 0 0 0 0 0 14 0 0 0 0 0 0 0 0 0 0	9 KOR 346 256 0 66 0 0 0 9 45 0 0 0 4 0 0 0 0 0 0 0 0 0 0 0 0 0 0	1 IR 0 0 0 0 0 0 0 0 0 0 0 0 0 0 0 0 0 0	18 Tot 1101 1030 651 573 511 367 346 313 288 195 182 166 95 90 84 64 63 47	Avg/6 91.8 103.0 50.1 44.1 39.3 28.2 28.8 24.1 24.0 15.0 14.0 33.2 7.3 6.9 7.6 4.9 4.8
Kevin Lewis Brandon Flowers James Anderson TOTAL OPPONENTS FUMBLE RETURNS Jason Lallis Vincent Fuller TOTAL OPPONENTS SCORING Brandon Pace Mike Imoh Josh Hyman Cedric Humes Jeff King Eddie Royal Josh Morgan Justin Hamilton	TD 0 21 6 5 5 4 4 3 3 3 3 3	FGs K -27 43 0-0 0-0 0-0 0-0 0-0 0-0 0-0 0-0 0-0 0-	1 19 No	38 144 365 155 Yds 32 0 32 0 0 0 0 0 0 0 0 0 0 0 0 0 0 0 0	13.0 38.0 14.0 19.2 17.2 Avg 16.0 0.0 16.0 0.0 Pass 0-0 0-0 0-0 0-0 0-0 0-0 0-0 0-0 0-0 0	1 0 4 1 1 2 0 0 0 0 0 0 0 0 0 0 0 0 0 0 0 0 0	38 14 64 34 Long 28 0 28 0 Points 106 36 30 30 24 24 18 18	OPPONENTS ALL PURPOSE Eddie Royal Mike Imoh Cedric Humes Josh Hyman Bryan Randall Justin Hamilton Josh Morgan Jeff King David Clowney Richard Johnson Jared Mazzetta John Candelas Jimmy Williams Blake Warren Justin Harper Duane Brown Roland Minor Eric Green Brandon Flowers Jesse Allen	G 12 10 13 13 13 13 12 13 12 13 13 15 13 13 13 11 13 13 13 13 13 13 13 13	3492 Rush 11 720 605 16 511 336 0 0 -20 5 0 166 0 0 0 0 0 0 0 0	Rec 470 4 46 491 0 31 346 304 263 99 182 0 0 0 84 64 0 0	70 PR 274 50 0 0 0 0 0 0 0 0 14 0 0 0 0 0 0 0 0 0 0	9 KOR 346 256 0 666 0 0 0 9 455 0 0 0 0 4 0 0 0 0 0 0 0 0 0 0 0 0 0	IR 0 0 0 0 0 0 0 0 0 0 0 0 0 0 0 0 0 0 0	18 Tot 1101 1030 651 573 511 367 346 313 288 195 182 166 95 90 84 64 63 47 38	Avg/G 91.8 103.0 50.1 44.1 39.3 28.2 28.8 24.1 24.0 15.0 14.0 33.2 7.3 6.9 7.6 4.9 4.8 3.6 3.8 3.8 3.8 3.8
Kevin Lewis Brandon Flowers James Anderson TOTAL OPPONENTS FUMBLE RETURNS Jason Lallis Vincent Fuller TOTAL OPPONENTS SCORING Brandon Pace Mike Imoh Josh Hyman Cedric Humes Jeff King Eddie Royal Josh Morgan Justin Hamilton Bryan Randall David Clowney	TD 0 21 6 5 5 4 4 4 3 3 3 3 2 2	FGs K -27 43 0-0 0-0 0-0 0-0 0-0 0-0 0-0 0-0 0-0 0-	No	38 144 365 155 Yds 32 0 32 0 0 0 0 0 0 0 0 0 0 0 0 0 0 0 0	13.0 38.0 14.0 19.2 17.2 Avg 16.0 0.0 16.0 0.0 Pass 0-0 0-0 0-0 0-0 0-0 0-0 0-0 0-0 0-0 0	1 0 4 1 1 2 0 0 0 0 0 0 0 0 0 0 0 0 0 0 0 0 0	38 14 64 34 Long 28 0 28 0 Points 106 36 30 30 24 24 18 18 18	OPPONENTS ALL PURPOSE Eddie Royal Mike Imoh Cedric Humes Josh Hyman Bryan Randall Justin Hamilton Josh Morgan Jeff King David Clowney Richard Johnson Jared Mazzetta John Candelas Jimmy Williams Blake Warren Justin Harper Duane Brown Roland Minor Eric Green Brandon Flowers Jesse Allen John Kinzer	G 12 10 13 13 13 13 12 13 12 13 13 15 13 13 13 13 13 11 13 13 13 13 13 13 13	3492 Rush 11 720 605 16 511 336 0 -20 5 0 166 0 0 0 0 4 0	Rec 470 4 46 491 0 311 346 304 263 99 182 0 0 0 84 64 0 0 0 24 26	70 PR 274 50 0 0 0 0 0 0 0 91 0 0 14 0 0 0 0 0 0 0 0 0 0 0 0 0 0 0 0	9 KOR 346 256 0 666 0 0 0 0 0 0 0 0 0 0 0 0 0 0 0 0	IR 0 0 0 0 0 0 0 0 0 0 0 0 0 0 0 0 0 0 0	18 Tot 1101 1030 651 573 511 367 346 313 288 195 182 166 95 90 84 64 63 47 38 28 28 26	Avg/G 91.8 103.0 50.1 44.1 39.3 28.2 28.8 24.1 15.0 14.0 33.2 7.3 6.9 7.6 4.9 4.8 3.6 38.0 2.8 2.8
Kevin Lewis Brandon Flowers James Anderson TOTAL OPPONENTS FUMBLE RETURNS Jason Lallis Vincent Fuller TOTAL OPPONENTS SCORING Brandon Pace Mike Imoh Josh Hyman Cedric Humes Jeff King Eddie Royal Josh Morgan Justin Hamilton Bryan Randall David Clowney John Kinzer	TD 0 21 6 5 5 4 4 4 3 3 3 3 2 2 2	FGs K -27 43 0-0 0-0 0-0 0-0 0-0 0-0 0-0 0-0 0-0 0-	No	38 14 365 155 Yds 32 0 32 0 PATS 1 Rcv 0 0 0 0 0 0 0 0 0 0 0 0 0 0 0 0 0 0 0	13.0 38.0 14.0 19.2 17.2 Avg 16.0 0.0 16.0 0.0 Pass 0-0 0-0 0-0 0-0 0-0 0-0 0-0 0-0 0-0 0	1 0 4 1 1 2 0 0 0 0 0 0 0 0 0 0 0 0 0 0 0 0 0	38 14 64 34 Long 28 0 28 0 Points 106 36 30 24 24 18 18 18 12 12	OPPONENTS ALL PURPOSE Eddie Royal Mike Imoh Cedric Humes Josh Hyman Bryan Randall Justin Hamilton Josh Morgan Jeff King David Clowney Richard Johnson Jared Mazzetta John Candelas Jimmy Williams Blake Warren Justin Harper Duane Brown Roland Minor Eric Green Brandon Flowers Jesse Allen John Kinzer James Anderson	G 12 10 13 13 13 13 12 13 12 13 13 15 13 13 13 13 13 13 13 13 13 13 13 13 13	3492 Rush 11 720 605 16 511 336 0 0 -20 5 0 166 0 0 0 0 0 0 0 0 0 0 0 0 0 0 0 0 0	Rec 470 4 46 491 0 311 346 304 263 99 182 0 0 0 84 64 0 0 24 26 0	70 PR 274 50 0 0 0 0 0 0 0 14 0 0 0 0 0 0 0 0 0 0 0	9 KOR 346 256 0 666 0 0 0 9 45 0 0 0 0 0 0 0 0 0 0 0 0 0 0 0 0 0 0	1 IR 0 0 0 0 0 0 0 0 0 0 0 0 0 0 0 0 0 0	18 Tot 1101 1030 651 573 511 367 346 313 288 195 182 166 95 90 84 64 63 47 38 28 28 26 14	Avg/6 91.8 103.0 50.1 44.1 39.3 28.2 28.8 24.1 15.0 14.0 33.2 7.3 6.9 9.7.6 4.9 4.8 3.6 38.0 2.8 2.0
Kevin Lewis Brandon Flowers James Anderson TOTAL OPPONENTS FUMBLE RETURNS Jason Lallis Vincent Fuller TOTAL OPPONENTS SCORING Brandon Pace Mike Imoh Josh Hyman Cedric Humes Jeff King Eddie Royal Josh Morgan Justin Hamilton Bryan Randall David Clowney	TD 0 21 6 5 5 4 4 4 3 3 3 3 2 2 2	FGs K -27 43 0-0 0-0 0-0 0-0 0-0 0-0 0-0 0-0 0-0 0-	No	38 14 365 155 Yds 32 0 32 0 PATS 1 Rcv 0 0 0 0 0 0 0 0 0 0 0 0 0 0 0 0 0 0 0	13.0 38.0 14.0 19.2 17.2 Avg 16.0 0.0 16.0 0.0 Pass 0-0 0-0 0-0 0-0 0-0 0-0 0-0 0-0 0-0 0	1 0 4 1 1 2 0 0 0 0 0 0 0 0 0 0 0 0 0 0 0 0 0	38 14 64 34 Long 28 0 28 0 Points 106 36 30 30 24 24 18 18 18	OPPONENTS ALL PURPOSE Eddie Royal Mike Imoh Cedric Humes Josh Hyman Bryan Randall Justin Hamilton Josh Morgan Jeff King David Clowney Richard Johnson Jared Mazzetta John Candelas Jimmy Williams Blake Warren Justin Harper Duane Brown Roland Minor Eric Green Brandon Flowers Jesse Allen John Kinzer	G 12 10 13 13 13 13 12 13 12 13 13 15 13 13 13 13 13 11 13 13 13 13 13 13 13	3492 Rush 11 720 605 16 511 336 0 -20 5 0 166 0 0 0 0 4 0	Rec 470 4 46 491 0 311 346 304 263 99 182 0 0 0 84 64 0 0 0 24 26	70 PR 274 50 0 0 0 0 0 0 0 91 0 0 14 0 0 0 0 0 0 0 0 0 0 0 0 0 0 0 0	9 KOR 346 256 0 666 0 0 0 0 0 0 0 0 0 0 0 0 0 0 0 0	IR 0 0 0 0 0 0 0 0 0 0 0 0 0 0 0 0 0 0 0	18 Tot 1101 1030 651 573 511 367 346 313 288 195 182 166 95 90 84 64 63 47 38 28 28 26	Avg/G 91.8 103.0 50.1 44.1 39.3 28.2 28.8 24.1 15.0 14.0 33.2 7.3 6.9 7.6 4.9 4.8 3.6 38.0 2.8 2.8
Kevin Lewis Brandon Flowers James Anderson TOTAL OPPONENTS FUMBLE RETURNS Jason Lallis Vincent Fuller TOTAL OPPONENTS SCORING Brandon Pace Mike Imoh Josh Hyman Cedric Humes Jeff King Eddie Royal Josh Morgan Justin Hamilton Bryan Randall David Clowney John Kinzer Richard Johnson	TD 0 21 6 5 5 4 4 4 3 3 3 2 2 2 1	FGs K -27 43 0-0 0-0 0-0 0-0 0-0 0-0 0-0 0-0 0-0 0-	11	38 14 365 155 Yds 32 0 32 0 Rev 0 0 0 0 0 0 0 0 0 0 0 0 0 0 0 0 0 0 0	13.0 38.0 14.0 19.2 17.2 Avg 16.0 0.0 16.0 0.0 Pass 0-0 0-0 0-0 0-0 0-0 0-0 0-0 0-0 0-0 0	1 0 4 1 1 2 0 0 0 0 0 0 0 0 0 0 0 0 0 0 0 0 0	38 14 64 34 Long 28 0 28 0 Points 106 36 30 24 24 18 18 18 12 12 8	OPPONENTS ALL PURPOSE Eddie Royal Mike Imoh Cedric Humes Josh Hyman Bryan Randall Justin Hamilton Josh Morgan Jeff King David Clowney Richard Johnson Jared Mazzetta John Candelas Jimmy Williams Blake Warren Justin Harper Duane Brown Roland Minor Eric Green Brandon Flowers Jesse Allen John Kinzer James Anderson Kevin Lewis	G 12 10 13 13 13 13 13 12 13 13 12 13 13 13 13 11 13 13 13 13 13 13 13 13	3492 Rush 11 720 605 16 511 3366 0 0 -20 5 0 166 0 0 0 0 4 0 0 0 0 0	Rec 470 4 46 491 0 31 346 263 99 182 0 0 0 84 64 0 0 24 26 0 0	70 PR 274 50 0 0 0 0 0 0 0 14 0 0 0 0 0 0 0 0 0 0 0	9 KOR 346 256 0 666 0 0 0 9 45 0 0 0 0 0 0 0 0 0 0 0 0 0 0 0 0 0 0	IR 0 0 0 0 0 0 0 0 0 0 0 0 0 0 0 0 0 0 0	18 Tot 1101 1030 651 573 511 367 346 313 288 195 182 166 95 90 84 64 63 47 38 28 28 64 61 14	Avg/6 91.8 103.0 50.1 44.1 39.3 28.2 28.8 24.1 24.0 15.0 14.0 33.2 7.3 6.9 7.6 4.9 4.8 3.6 38.0 2.8 2.8
Kevin Lewis Brandon Flowers James Anderson TOTAL OPPONENTS FUMBLE RETURNS Jason Lallis Vincent Fuller TOTAL OPPONENTS SCORING Brandon Pace Mike Imoh Josh Hyman Cedric Humes Jeff King Eddie Royal Josh Morgan Justin Hamilton Bryan Randall David Clowney John Kinzer Richard Johnson Jesse Allen	TD 0 21 6 5 5 4 4 4 3 3 3 2 2 2 1 1 1	FGs K -27 43 0-0 0-0 0-0 0-0 0-0 0-0 0-0 0-0 0-0 0-	1 19 No. 2 2	38 14 365 155 Yds 32 0 32 0 0 0 0 0 0 0 0 0 0 0 0 0 0 0 0	13.0 38.0 14.0 19.2 17.2 Avg 16.0 0.0 16.0 0.0 Pass 0-0 0-0 0-0 0-0 0-0 0-0 0-0 0-0 0-0 0	1 0 4 1 1 2 0 0 0 0 0 0 0 0 0 0 0 0 0 0 0 0 0	38 14 64 34 Long 28 0 28 0 Points 106 36 30 30 24 24 18 18 12 12 8 6	OPPONENTS ALL PURPOSE Eddie Royal Mike Imoh Cedric Humes Josh Hyman Bryan Randall Justin Hamilton Josh Morgan Jeff King David Clowney Richard Johnson Jared Mazzetta John Candelas Jimmy Williams Blake Warren Justin Harper Duane Brown Roland Minor Eric Green Brandon Flowers Jesse Allen John Kinzer James Anderson Kevin Lewis Vincent Fuller	G 12 10 13 13 13 12 13 12 13 12 13 13 13 11 13 13 13 13 13 13 13 13 13	3492 Rush 11 720 605 16 511 3366 0 0 -20 5 0 0 166 0 0 0 0 0 0 0 0 0 0 0 0 0 0 0 0	Rec 470 4 46 491 0 31 346 304 263 99 182 0 0 0 84 64 0 0 0 24 26 0 0	70 PR 274 50 0 0 0 0 0 0 0 0 14 0 0 0 0 0 0 0 0 0 0	9 KOR 346 256 0 666 0 0 0 9 45 0 0 0 0 0 0 0 0 0 0 0 0 0 0 0 0 0 0	IR 0 0 0 0 0 0 0 0 0 0 0 0 0 0 0 0 0 0 0	18 Tot 1101 1030 651 573 511 367 346 313 288 195 182 166 95 90 84 64 63 47 38 28 26 14 13 12	Avg/6 91.8 103.0 50.1 44.1 39.3 28.2 28.8 24.1 24.0 15.0 14.0 33.2 7.3 6.9 7.6 4.9 4.8 3.6 38.0 2.8 2.0 1.1
Kevin Lewis Brandon Flowers James Anderson TOTAL OPPONENTS FUMBLE RETURNS Jason Lallis Vincent Fuller TOTAL OPPONENTS SCORING Brandon Pace Mike Imoh Josh Hyman Cedric Humes Jeff King Eddie Royal Josh Morgan Justin Hamilton Bryan Randall David Clowney John Kinzer Richard Johnson Jesse Allen Duane Brown	TD 0 21 6 5 5 4 4 3 3 3 2 2 2 1 1 1 1	FGs K -27 43 0-0 0-0 0-0 0-0 0-0 0-0 0-0 0-0 0-0 0-	No	38 144 365 155 Yds 32 0 32 0 0 0 0 0 0 0 0 0 0 0 0 0 0 0 0	13.0 38.0 14.0 19.2 17.2 Avg 16.0 0.0 16.0 0.0 Pass I 0-0 0-0 0-0 0-0 0-0 0-0 0-0 0-0 0-0 0-	1 0 4 1 1 1 2 0 0 0 0 0 0 0 0 0 0 0 0 0 0 0 0	38 14 64 34 Long 28 0 28 0 Points 106 36 30 30 24 24 18 18 12 12 8 6 6	OPPONENTS ALL PURPOSE Eddie Royal Mike Imoh Cedric Humes Josh Hyman Bryan Randall Justin Hamilton Josh Morgan Jeff King David Clowney Richard Johnson Jared Mazzetta John Candelas Jimmy Williams Blake Warren Justin Harper Duane Brown Roland Minor Eric Green Brandon Flowers Jesse Allen John Kinzer James Anderson Kevin Lewis Vincent Fuller James Griffin	G 12 10 13 13 13 13 12 13 12 13 13 13 13 11 13 13 13 11 13 13 13 13	3492 Rush 11 720 605 16 511 336 0 0 -20 5 0 0 1666 0 0 0 0 0 0 0 0 0 0 0 0 0 0 0	Rec 470 4 46 491 0 311 346 304 263 99 182 0 0 0 84 64 0 0 0 24 26 0 0 0	70 PR 274 50 0 0 0 0 0 0 0 0 14 0 0 0 0 0 0 0 0 0 0	9 KOR 346 256 0 666 0 0 0 0 0 0 0 0 0 0 0 0 0 0 0 0	IR 0 0 0 0 0 0 0 0 0 0 0 0 0 0 0 0 0 0 0	18 Tot 1101 1030 651 573 511 367 346 313 288 195 182 166 95 90 84 64 63 47 38 28 26 14 13 12 11	Avg/6 91.8 103.0 50.1 44.1 39.3 28.2 28.8 24.1 24.0 15.0 14.0 33.2 7.3 6.9 7.6 4.9 4.8 3.6 3.8 2.8 2.0 1.1 1.0 9.0 9.0 9.0 9.0 9.0 9.0 9.0 9.0 9.0 9
Kevin Lewis Brandon Flowers James Anderson TOTAL OPPONENTS FUMBLE RETURNS Jason Lallis Vincent Fuller TOTAL OPPONENTS SCORING Brandon Pace Mike Imoh Josh Hyman Cedric Humes Jeff King Eddie Royal Josh Morgan Justin Hamilton Bryan Randall David Clowney John Kinzer Richard Johnson Jesse Allen	TD 0 21 6 5 5 4 4 3 3 3 2 2 2 1 1 1 1	FGs K -27 43 0-0 0-0 0-0 0-0 0-0 0-0 0-0 0-0 0-0 0-	1 19 No. 2 2	38 144 365 155 Yds 32 0 32 0 0 0 0 0 0 0 0 0 0 0 0 0 0 0 0	13.0 38.0 14.0 19.2 17.2 Avg 16.0 0.0 16.0 0.0 Pass 0-0 0-0 0-0 0-0 0-0 0-0 0-0 0-0 0-0 0	1 0 4 1 1 2 0 0 0 0 0 0 0 0 0 0 0 0 0 0 0 0 0	38 14 64 34 Long 28 0 28 0 Points 106 36 30 24 24 18 18 18 12 12 8 6 6 6 6	OPPONENTS ALL PURPOSE Eddie Royal Mike Imoh Cedric Humes Josh Hyman Bryan Randall Justin Hamilton Josh Morgan Jeff King David Clowney Richard Johnson Jared Mazzetta John Candelas Jimmy Williams Blake Warren Justin Harper Duane Brown Roland Minor Eric Green Brandon Flowers Jesse Allen John Kinzer James Anderson Kevin Lewis Vincent Fuller	G 12 10 13 13 13 12 13 12 13 12 13 13 13 11 13 13 13 13 13 13 13 13 13	3492 Rush 11 720 605 16 511 3366 0 0 -20 5 0 0 166 0 0 0 0 0 0 0 0 0 0 0 0 0 0 0 0	Rec 470 4 46 491 0 31 346 304 263 99 182 0 0 0 84 64 0 0 0 24 26 0 0	70 PR 274 50 0 0 0 0 0 0 0 0 14 0 0 0 0 0 0 0 0 0 0	9 KOR 346 256 0 666 0 0 0 9 45 0 0 0 0 0 0 0 0 0 0 0 0 0 0 0 0 0 0	IR 0 0 0 0 0 0 0 0 0 0 0 0 0 0 0 0 0 0 0	18 Tot 1101 1030 651 573 511 367 346 313 288 195 182 166 95 90 84 64 63 47 38 28 26 14 13 12	Avg/6 91.8 103.0 50.1 44.1 39.3 28.2 28.8 24.1 24.0 15.0 14.0 33.2 7.3 6.9 7.6 4.9 4.8 3.6 38.0 2.8 2.0 1.1
Kevin Lewis Brandon Flowers James Anderson TOTAL OPPONENTS FUMBLE RETURNS Jason Lallis Vincent Fuller TOTAL OPPONENTS SCORING Brandon Pace Mike Imoh Josh Hyman Cedric Humes Jeff King Eddie Royal Josh Morgan Justin Hamilton Bryan Randall David Clowney John Kinzer Richard Johnson Jesse Allen Duane Brown Justin Harper	TD 0 21 6 5 5 4 4 4 3 3 3 2 2 2 1 1 1 1 1	FGs K -27 43 0-0 0-0 0-0 0-0 0-0 0-0 0-0 0-0 0-0 0-	No	38 144 365 155 Yds 32 0 32 0 0 0 0 0 0 0 0 0 0 0 0 0 0 0 0	13.0 38.0 14.0 19.2 17.2 Avg 16.0 0.0 16.0 0.0 Pass 0-0 0-0 0-0 0-0 0-0 0-0 0-0 0-0 0-0 0	1 0 4 1 1 2 0 0 0 0 0 0 0 0 0 0 0 0 0 0 0 0 0	38 14 64 34 Long 28 0 28 0 Points 106 36 30 24 24 18 18 18 12 12 8 6 6 6 6	OPPONENTS ALL PURPOSE Eddie Royal Mike Imoh Cedric Humes Josh Hyman Bryan Randall Justin Hamilton Josh Morgan Jeff King David Clowney Richard Johnson Jared Mazzetta John Candelas Jimmy Williams Blake Warren Justin Harper Duane Brown Roland Minor Eric Green Brandon Flowers Jesse Allen John Kinzer James Anderson Kevin Lewis Vincent Fuller James Griffin Chris Clifton	G 12 10 13 13 13 13 12 13 12 13 13 13 13 13 13 13 11 13 13 13 13 13	3492 Rush 11 720 605 16 511 336 0 0 -20 5 0 166 0 0 0 0 0 0 0 0 0 0 0 0 0 0 0 0 0	Rec 470 4 46 491 0 311 346 263 99 182 0 0 0 84 64 0 0 0 24 26 0 0 0 0	70 PR 274 50 0 0 0 0 0 0 0 0 14 0 0 0 0 0 0 0 0 0 0	9 KOR 346 256 0 666 0 0 0 0 0 0 0 0 0 0 0 0 0 0 0 0	1 IR 0 0 0 0 0 0 0 0 0 0 0 0 0 0 0 0 0 0	18 Tot 1101 1030 651 573 511 367 346 313 288 195 182 166 95 90 84 64 63 47 38 28 26 14 13 12 11	Avg/6 91.8 103.0 50.1 44.1 39.3 28.2 28.8 24.1 15.0 14.0 33.2 7.3 6.9 7.6 4.9 4.8 3.6 38.0 2.8 2.0 1.1 1.1 0.8
Kevin Lewis Brandon Flowers James Anderson TOTAL OPPONENTS FUMBLE RETURNS Jason Lallis Vincent Fuller TOTAL OPPONENTS SCORING Brandon Pace Mike Imoh Josh Hyman Cedric Humes Jeff King Eddie Royal Josh Morgan Justin Hamilton Bryan Randall David Clowney John Kinzer Richard Johnson Jesse Allen Duane Brown Justin Harper Jared Mazzetta	TD 0 21 6 5 5 4 4 4 3 3 3 2 2 2 1 1 1 1 1 1	FGs K -27 43 0-0 0-0 0-0 0-0 0-0 0-0 0-0 0-0 0-0 0-	No	38 14 365 155 Yds 32 0 32 0 PATS 1 Rcv 0 0 0 0 0 0 0 0 0 0 0 0 0 0 0 0 0 0 0	13.0 38.0 14.0 19.2 17.2 Avg 16.0 0.0 16.0 0.0 Pass 0-0 0-0 0-0 0-0 0-0 0-0 0-0 0-0 0-0 0	1 0 4 1 1 2 0 0 0 0 0 0 0 0 0 0 0 0 0 0 0 0 0	38 14 64 34 Long 28 0 28 0 Points 106 36 30 30 24 24 18 18 18 18 12 12 8 6 6 6 6 6	OPPONENTS ALL PURPOSE Eddie Royal Mike Imoh Cedric Humes Josh Hyman Bryan Randall Justin Hamilton Josh Morgan Jeff King David Clowney Richard Johnson Jared Mazzetta John Candelas Jimmy Williams Blake Warren Justin Harper Duane Brown Roland Minor Eric Green Brandon Flowers Jesse Allen John Kinzer James Anderson Kevin Lewis Vincent Fuller James Griffin Chris Clifton Sean Glennon	G 12 10 13 13 13 13 12 13 13 15 13 13 13 13 13 13 13 13 13 13 13 13 13	3492 Rush 11 720 605 16 511 336 0 0 -20 5 0 166 0 0 0 0 0 0 0 0 0 0 0 0 0 0 0 0 0	Rec 470 4 46 491 0 311 346 304 263 99 182 0 0 0 84 64 0 0 0 24 26 0 0 0 0	70 PR 274 50 0 0 0 0 0 0 0 14 0 0 0 0 0 0 0 0 0 0 0	9 KOR 346 256 0 666 0 0 0 0 0 0 0 0 0 0 0 0 0 0 0 0	1 IR 0 0 0 0 0 0 0 0 0 0 0 0 0 0 0 0 0 0	18 Tot 1101 1030 651 573 511 367 346 313 288 195 182 166 95 90 84 64 63 47 38 28 26 14 13 12 11 10 -9	Avg/6 91.8 103.0 50.1 44.1 39.3 28.2 28.8 24.1 15.0 14.0 33.2 7.6 4.9 4.8 3.6 38.0 2.8 2.0 1.1 1.1 0.9 0.8
Kevin Lewis Brandon Flowers James Anderson TOTAL OPPONENTS FUMBLE RETURNS Jason Lallis Vincent Fuller TOTAL OPPONENTS SCORING Brandon Pace Mike Imoh Josh Hyman Cedric Humes Jeff King Eddie Royal Josh Morgan Justin Hamilton Bryan Randall David Clowney John Kinzer Richard Johnson Jesse Allen Duane Brown Justin Harper Jared Mazzetta Roland Minor	TD 0 21 6 5 5 4 4 4 3 3 3 2 2 2 1 1 1 1 1 1 1 1	FGs K -27 43 0-0 0-0 0-0 0-0 0-0 0-0 0-0 0-0 0-0 0-	1 19 No	38 144 365 155 Yds 32 0 32 0 0 0 0 0 0 0 0 0 0 0 0 0 0 0 0	13.0 38.0 14.0 19.2 17.2 Avg 16.0 0.0 16.0 0.0 Pass 0-0 0-0 0-0 0-0 0-0 0-0 0-0 0-0 0-0 0	1 0 4 1 1 2 0 0 0 0 0 0 0 0 0 0 0 0 0 0 0 0 0	38 14 64 34 Long 28 0 28 0 Points 106 36 30 24 24 18 18 18 12 12 8 6 6 6 6 6 6	OPPONENTS ALL PURPOSE Eddie Royal Mike Imoh Cedric Humes Josh Hyman Bryan Randall Justin Hamilton Josh Morgan Jeff King David Clowney Richard Johnson Jared Mazzetta John Candelas Jimmy Williams Blake Warren Justin Harper Duane Brown Roland Minor Eric Green Brandon Flowers Jesse Allen John Kinzer James Anderson Kevin Lewis Vincent Fuller James Griffin Chris Clifton Sean Glennon Vinnie Burns	G 12 10 13 13 13 13 13 12 13 13 12 13 13 13 11 13 13 13 13 13 14 10 13 13 13 14 16 17 18 18 18 18 18 18 18 18 19 19 19 19 19 19 19 19 19 19 19 19 19	3492 Rush 11 720 605 16 511 336 0 0 -20 5 0 166 0 0 0 0 0 0 0 0 0 0 0 0 0 0 0 0 0	Rec 470 4 46 491 0 31 346 304 263 99 182 0 0 0 0 84 64 0 0 0 0 24 26 0 0 0 0	70 PR 274 50 0 0 0 0 0 0 0 0 14 0 0 0 0 0 0 0 0 0 0	9 KOR 346 256 0 666 0 0 0 0 0 0 0 0 0 0 0 0 0 0 0 0	IR 0 0 0 0 0 0 0 0 0 0 0 0 0 0 0 0 0 0 0	18 Tot 1101 1030 651 573 511 367 346 313 288 195 182 166 95 90 84 64 63 47 38 28 26 14 13 12 11 10 9 -11	Avg/6 91.8 103.0 50.1 44.1 39.3 28.2 28.8 24.1 15.0 14.0 33.2 7.3 6.9 7.6 4.9 4.8 3.6 38.0 2.8 2.0 1.1 1.1 0.9 0.8 1.7 2.2 2.0
Kevin Lewis Brandon Flowers James Anderson TOTAL OPPONENTS FUMBLE RETURNS Jason Lallis Vincent Fuller TOTAL OPPONENTS SCORING Brandon Pace Mike Imoh Josh Hyman Cedric Humes Jeff King Eddie Royal Josh Morgan Justin Hamilton Bryan Randall David Clowney John Kinzer Richard Johnson Jesse Allen Duane Brown Justin Harper Jared Mazzetta	TD 0 21 6 5 5 4 4 4 3 3 3 2 2 2 1 1 1 1 1 1 1 1	FGs K -27 43 0-0 0-0 0-0 0-0 0-0 0-0 0-0 0-0 0-0 0-	No	38 144 365 155 Yds 32 0 32 0 0 0 0 0 0 0 0 0 0 0 0 0 0 0 0	13.0 38.0 14.0 19.2 17.2 Avg 16.0 0.0 16.0 0.0 Pass 0-0 0-0 0-0 0-0 0-0 0-0 0-0 0-0 0-0 0	1 0 4 1 1 2 0 0 0 0 0 0 0 0 0 0 0 0 0 0 0 0 0	38 14 64 34 Long 28 0 28 0 Points 106 36 30 30 24 24 18 18 18 18 12 12 8 6 6 6 6 6	OPPONENTS ALL PURPOSE Eddie Royal Mike Imoh Cedric Humes Josh Hyman Bryan Randall Justin Hamilton Josh Morgan Jeff King David Clowney Richard Johnson Jared Mazzetta John Candelas Jimmy Williams Blake Warren Justin Harper Duane Brown Roland Minor Eric Green Brandon Flowers Jesse Allen John Kinzer James Anderson Kevin Lewis Vincent Fuller James Griffin Chris Clifton Sean Glennon	G 12 10 13 13 13 13 12 13 13 15 13 13 13 13 13 13 13 13 13 13 13 13 13	3492 Rush 11 720 605 16 511 336 0 0 -20 5 0 166 0 0 0 0 0 0 0 0 0 0 0 0 0 0 0 0 0	Rec 470 4 46 491 0 311 346 304 263 99 182 0 0 0 84 64 0 0 0 24 26 0 0 0 0	70 PR 274 50 0 0 0 0 0 0 0 14 0 0 0 0 0 0 0 0 0 0 0	9 KOR 346 256 0 666 0 0 0 0 0 0 0 0 0 0 0 0 0 0 0 0	1 IR 0 0 0 0 0 0 0 0 0 0 0 0 0 0 0 0 0 0	18 Tot 1101 1030 651 573 511 367 346 313 288 195 182 166 95 90 84 64 63 47 38 28 26 14 13 12 11 10 -9	Avg/6 91.8 103.0 50.1 44.1 39.3 28.2 28.8 24.1 15.0 14.0 33.2 7.6 4.9 4.8 3.6 38.0 2.8 2.0 1.1 1.1 0.9 0.8
Kevin Lewis Brandon Flowers James Anderson TOTAL OPPONENTS Vincent Fuller TOTAL OPPONENTS Vincent Fuller OPPONENTS SCORING Brandon Pace Mike Imoh Josh Hyman Cedric Humes Jeff King Eddie Royal Josh Morgan Justin Hamilton Bryan Randall David Clowney John Kinzer Richard Johnson Jesse Allen Duane Brown Justin Harper Jared Mazzetta Roland Minor Brandon Flowers	TD 0 21 6 5 5 4 4 3 3 3 2 2 1 1 1 1 1 1 1 1 1 1 1 1 1 1 1	FGs K -27 43 0-0 0-0 0-0 0-0 0-0 0-0 0-0 0-0 0-0 0-	1 19 No	38 14 365 155 Yds 32 0 322 0 0	13.0 38.0 14.0 19.2 17.2 Avg 16.0 0.0 16.0 0.0 Pass 0-0 0-0 0-0 0-0 0-0 0-0 0-0 0-0 0-0 0	1 0 4 1 1 2 0 0 0 0 0 0 0 0 0 0 0 0 0 0 0 0 0	38 14 64 34 Long 28 0 28 0 Points 106 36 30 24 18 18 12 12 8 6 6 6 6 6 6	OPPONENTS ALL PURPOSE Eddie Royal Mike Imoh Cedric Humes Josh Hyman Bryan Randall Justin Hamilton Josh Morgan Jeff King David Clowney Richard Johnson Jared Mazzetta John Candelas Jimmy Williams Blake Warren Justin Harper Duane Brown Roland Minor Eric Green Brandon Flowers Jesse Allen John Kinzer James Anderson Kevin Lewis Vincent Fuller James Griffin Chris Clifton Sean Glennon Vinnie Burns Team	G 12 10 13 13 13 12 13 12 13 12 13 13 13 11 10 13 13 13 13 14 10 13 13 14 15 16 17 18 18 18 18 18 18 18 18 18 18 18 18 18	3492 Rush 11 720 605 16 511 336 0 0 -20 5 0 166 0 0 0 0 0 0 0 0 0 0 11 -26	Rec 470 4 46 491 0 31 346 304 263 99 182 0 0 0 84 64 0 0 0 24 26 0 0 0 0 0 0 0 0 0 0 0 0 0	70 PR 274 50 0 0 0 0 0 0 0 0 0 14 0 0 0 0 0 0 0 0 0	9 KOR 346 256 0 666 0 0 0 0 0 0 0 0 0 0 0 0 0 0 0 0	1 IR 0 0 0 0 0 0 0 0 0 0 0 0 0 0 0 0 0 0	18 Tot 1101 1030 651 573 511 367 346 313 288 195 182 166 95 90 84 64 63 47 38 28 26 14 13 12 11 10 -9 -11 -16	Avg/6 91.8 103.0 50.1 44.1 39.3 28.2 28.8 24.1 24.0 15.0 14.0 33.2 7.3 6.9 7.6 4.9 4.8 3.6 38.0 2.8 2.0 1.1 1.1 1.0 9.0 9.0 9.0 9.0 9.0 9.0 9.0 9.0 9.0 9
Kevin Lewis Brandon Flowers James Anderson TOTAL OPPONENTS FUMBLE RETURNS Jason Lallis Vincent Fuller TOTAL OPPONENTS SCORING Brandon Pace Mike Imoh Josh Hyman Cedric Humes Jeff King Eddie Royal Josh Morgan Justin Hamilton Bryan Randall David Clowney John Kinzer Richard Johnson Jesse Allen Duane Brown Justin Harper Jared Mazzetta Roland Minor Brandon Flowers Vincent Fuller	TD 0 21 6 5 5 4 4 3 3 3 2 2 1 1 1 1 1 1 1 1 1 1 1 1 1 1 1	FGs K -27 43 0-0 0-0 0-0 0-0 0-0 0-0 0-0 0-0 0-0 0-	No	38 144 365 155 Yds 32 0 32 0 0 0 0 0 0 0 0 0 0 0 0 0 0 0 0	13.0 38.0 14.0 19.2 17.2 Avg 16.0 0.0 16.0 0.0 Pass	1 0 4 1 1 2 0 0 0 0 0 0 0 0 0 0 0 0 0 0 0 0 0	38 14 64 34 Long 28 0 28 0 Points 106 36 30 24 24 18 18 12 12 8 6 6 6 6 6 6	OPPONENTS ALL PURPOSE Eddie Royal Mike Imoh Cedric Humes Josh Hyman Bryan Randall Justin Hamilton Josh Morgan Jeff King David Clowney Richard Johnson Jared Mazzetta John Candelas Jimmy Williams Blake Warren Justin Harper Duane Brown Roland Minor Eric Green Brandon Flowers Jesse Allen John Kinzer James Anderson Kevin Lewis Vincent Fuller James Griffin Chris Clifton Sean Glennon Vinnie Burns Team TOTAL	G 12 10 13 13 13 13 12 13 12 13 13 13 13 11 13 13 13 11 10 13 13 13 14 10 13 13 13 14 10 13 13 13 14 15 16 17 18 18 18 18 19 19 19 19 19 19 19 19 19 19 19 19 19	3492 Rush 11 720 605 16 511 3366 0 0 -20 5 0 0 1666 0 0 0 0 0 0 0 0 1 1 -26 2317	Rec 470 4 46 491 0 311 346 304 263 99 182 0 0 0 84 64 0 0 0 24 26 0 0 0 0 24 26 0 0 0 0 0 0 0 0 0 0 0 0 0	70 PR 274 50 0 0 0 0 0 0 0 0 14 0 0 0 0 0 0 0 0 14 0 0 0 0	9 KOR 346 256 0 666 0 0 0 9 455 0 0 0 0 0 0 0 0 0 0 0 0 0 0 0 0 0 0	1 IR 0 0 0 0 0 0 0 0 0 0 0 0 0 0 0 0 0 0	18 Tot 1101 1030 651 573 511 367 346 313 288 195 182 166 95 90 84 64 63 47 38 28 26 14 13 12 11 10 -9 -11 -16 6282	Avg/6 91.8 103.0 50.1 44.1 39.3 28.2 28.8 24.1 24.0 15.0 14.0 33.2 7.3 6.9 7.6 4.9 4.8 3.6 38.0 2.8 2.0 1.1 1.1 1.0 9 0.8 1.7 2.2 2.2 4.3 4.3 4.4 4.9 4.8 4.9 4.9 4.8 4.9 4.9 4.9 4.9 4.9 4.9 4.9 4.9 4.9 4.9
Kevin Lewis Brandon Flowers James Anderson TOTAL OPPONENTS Vincent Fuller TOTAL OPPONENTS Vincent Fuller OPPONENTS SCORING Brandon Pace Mike Imoh Josh Hyman Cedric Humes Jeff King Eddie Royal Josh Morgan Justin Hamilton Bryan Randall David Clowney John Kinzer Richard Johnson Jesse Allen Duane Brown Justin Harper Jared Mazzetta Roland Minor Brandon Flowers	TD 0 21 6 5 5 4 4 3 3 3 2 2 1 1 1 1 1 1 1 1 1 1 1 1 1 1 1	FGs K -27 43 0-0 0-0 0-0 0-0 0-0 0-0 0-0 0-0 0-0 0-	1 19 No	38 144 365 155 Yds 32 0 32 0 0 0 0 0 0 0 0 0 0 0 0 0 0 0 0	13.0 38.0 14.0 19.2 17.2 Avg 16.0 0.0 16.0 0.0 Pass 0-0 0-0 0-0 0-0 0-0 0-0 0-0 0-0 0-0 0	1 0 4 1 1 2 0 0 0 0 0 0 0 0 0 0 0 0 0 0 0 0 0	38 14 64 34 Long 28 0 28 0 Points 106 36 30 24 18 18 12 12 8 6 6 6 6 6 6	OPPONENTS ALL PURPOSE Eddie Royal Mike Imoh Cedric Humes Josh Hyman Bryan Randall Justin Hamilton Josh Morgan Jeff King David Clowney Richard Johnson Jared Mazzetta John Candelas Jimmy Williams Blake Warren Justin Harper Duane Brown Roland Minor Eric Green Brandon Flowers Jesse Allen John Kinzer James Anderson Kevin Lewis Vincent Fuller James Griffin Chris Clifton Sean Glennon Vinnie Burns Team	G 12 10 13 13 13 12 13 12 13 12 13 13 13 11 10 13 13 13 13 14 10 13 13 14 15 16 17 18 18 18 18 18 18 18 18 18 18 18 18 18	3492 Rush 11 720 605 16 511 336 0 0 -20 5 0 166 0 0 0 0 0 0 0 0 0 0 11 -26	Rec 470 4 46 491 0 31 346 304 263 99 182 0 0 0 84 64 0 0 0 24 26 0 0 0 0 0 0 0 0 0 0 0 0 0	70 PR 274 50 0 0 0 0 0 0 0 0 0 14 0 0 0 0 0 0 0 0 0	9 KOR 346 256 0 666 0 0 0 0 0 0 0 0 0 0 0 0 0 0 0 0	1 IR 0 0 0 0 0 0 0 0 0 0 0 0 0 0 0 0 0 0	18 Tot 1101 1030 651 573 511 367 346 313 288 195 182 166 95 90 84 64 63 47 38 28 26 14 13 12 11 10 -9 -11 -16	Avg/6 91.8 103.0 50.1 44.1 39.3 28.2 28.8 24.1 24.0 15.0 14.0 33.2 7.3 6.9 7.6 4.9 4.8 2.0 1.1 1.1 1.0 9 0.8 1.7
Kevin Lewis Brandon Flowers James Anderson TOTAL OPPONENTS FUMBLE RETURNS Jason Lallis Vincent Fuller TOTAL OPPONENTS SCORING Brandon Pace Mike Imoh Josh Hyman Cedric Humes Jeff King Eddie Royal Josh Morgan Justin Hamilton Bryan Randall David Clowney John Kinzer Richard Johnson Jesse Allen Duane Brown Justin Harper Jared Mazzetta Roland Minor Brandon Flowers Vincent Fuller	TD 0 21 6 5 5 4 4 3 3 3 2 2 1 1 1 1 1 1 1 1 1 1 1 1 1 1 1	FGs K -27 43 0-0 0-0 0-0 0-0 0-0 0-0 0-0 0-0 0-0 0-	No	38 144 365 155 Yds 32 0 32 0 0 0 0 0 0 0 0 0 0 0 0 0 0 0 0	13.0 38.0 14.0 19.2 17.2 Avg 16.0 0.0 16.0 0.0 Pass	1 0 4 1 1 2 0 0 0 0 0 0 0 0 0 0 0 0 0 0 0 0 0	38 14 64 34 Long 28 0 28 0 Points 106 36 30 24 24 18 18 12 12 8 6 6 6 6 6 6	OPPONENTS ALL PURPOSE Eddie Royal Mike Imoh Cedric Humes Josh Hyman Bryan Randall Justin Hamilton Josh Morgan Jeff King David Clowney Richard Johnson Jared Mazzetta John Candelas Jimmy Williams Blake Warren Justin Harper Duane Brown Roland Minor Eric Green Brandon Flowers Jesse Allen John Kinzer James Anderson Kevin Lewis Vincent Fuller James Griffin Chris Clifton Sean Glennon Vinnie Burns Team TOTAL	G 12 10 13 13 13 13 12 13 12 13 13 13 13 11 13 13 13 11 10 13 13 13 14 10 13 13 13 14 10 13 13 13 14 15 16 17 18 18 18 18 19 19 19 19 19 19 19 19 19 19 19 19 19	3492 Rush 11 720 605 16 511 3366 0 0 -20 5 0 0 1666 0 0 0 0 0 0 0 0 1 1 -26 2317	Rec 470 4 46 491 0 311 346 304 263 99 182 0 0 0 84 64 0 0 0 24 26 0 0 0 0 24 26 0 0 0 0 0 0 0 0 0 0 0 0 0	70 PR 274 50 0 0 0 0 0 0 0 0 14 0 0 0 0 0 0 0 0 14 0 0 0 0	9 KOR 346 256 0 666 0 0 0 9 455 0 0 0 0 0 0 0 0 0 0 0 0 0 0 0 0 0 0	1 IR 0 0 0 0 0 0 0 0 0 0 0 0 0 0 0 0 0 0	18 Tot 1101 1030 651 573 511 367 346 313 288 195 182 166 95 90 84 64 63 47 38 28 26 14 13 12 11 10 -9 -11 -16 6282	Avg/6 91.8 103.0 50.1 44.1 39.3 28.2 28.8 24.1 24.0 15.0 14.0 33.2 7.3 6.9 7.6 4.9 4.8 3.6 38.0 2.8 2.0 1.1 1.1 1.0 9 0.8 1.7 2.2 2.2 4.3 4.3 4.4 4.9 4.8 4.9 4.9 4.8 4.9 4.9 4.9 4.9 4.9 4.9 4.9 4.9 4.9 4.9

2004 Season Superlatives

Tech Individual Game Highs

recii illulvid	luai	Gaille Highs
Rushes	32	Mike Imoh at North Carolina (Nov 06, 2004)
Yards Rushing	243	Mike Imoh at North Carolina (Nov 06, 2004)
TD Rushes	2	Cedric Humes vs Florida A&M (Oct 16, 2004)
		Mike Imoh at North Carolina (Nov 06, 2004)
		Mike Imoh vs Maryland (Nov 18, 2004)
Long Rush	47	Mike Imoh at North Carolina (Nov 06, 2004)
Pass attempts	38	Bryan Randall vs Auburn (Jan 03, 2005)
Pass completions	21	Bryan Randall vs Auburn (Jan 03, 2005)
Yards Passing	304	Bryan Randall at Georgia Tech (Oct 28, 2004)
TD Passes	4	Bryan Randall vs Florida A&M (Oct 16, 2004)
Long Pass	80	Bryan Randall at Georgia Tech (Oct 28, 2004)
		Bryan Randall vs Auburn (Jan 03, 2005)
Receptions	6	Eddie Royal vs West Virginia (Oct 02, 2004)
Yards Receiving	126	Josh Morgan vs Auburn (Jan 03, 2005)
TD Receptions	2	Josh Hyman vs Virginia (Nov 27, 2004)
		Josh Morgan vs Auburn (Jan 03, 2005)
Long Reception	80	Eddie Royal at Georgia Tech (Oct 28, 2004)
		Josh Morgan vs Auburn (Jan 03, 2005)
Field Goals	4	Brandon Pace vs West Virginia (Oct 02, 2004)
Long Field Goal	46	Brandon Pace vs West Virginia (Oct 02, 2004)
Punts	7	Vinnie Burns at Miami (Dec 04, 2004)
Punting Avg	48.5	Vinnie Burns vs Western Michigan (Sep 11, 2004)
Long Punt	60	Vinnie Burns vs Duke (Sep 18, 2004)
Long Punt Return	58	Eddie Royal vs N.C. State (Sep 25, 2004)
Long Kickoff Return	48	Eddie Royal vs Auburn (Jan 03, 2005)
Tackles	13	Mikal Baaqee at Wake Forest (Oct 09, 2004)
Sacks	2.5	Darryl Tapp vs Duke (Sep 18, 2004)
Tackles For Loss	3.5	Chris Ellis vs Florida A&M (Oct 16, 2004)
		Jimmy Williams vs Auburn (Jan 03, 2005)
Interceptions	2	Roland Minor at Georgia Tech (Oct 28, 2004)

Tech Team Game Highs

icon icum	adill	o mgm
Rushes	54	vs Florida A&M (Oct 16, 2004)
Yards Rushing	310	vs Florida A&M (Oct 16, 2004)
Yards Per Rush	5.7	vs Florida A&M (Oct 16, 2004)
TD Rushes	4	vs Maryland (Nov 18, 2004)
Pass attempts	38	vs Auburn (Jan 03, 2005)
Pass completions	21	vs Auburn (Jan 03, 2005)
Yards Passing	332	vs Western Michigan (Sep 11, 2004)
Yards Per Pass	13.3	vs Western Michigan (Sep 11, 2004)
TD Passes	4	vs Western Michigan (Sep 11, 2004)
		vs Florida A&M (Oct 16, 2004)
Total Plays	81	vs West Virginia (Oct 02, 2004)
Total Offense	487	vs Western Michigan (Sep 11, 2004)
Yards Per Play	8.1	vs Western Michigan (Sep 11, 2004)
Points	63	vs Western Michigan (Sep 11, 2004)
Sacks By	5	vs Florida A&M (Oct 16, 2004)
First Downs	29	vs Florida A&M (Oct 16, 2004)
Penalties	14	vs West Virginia (Oct 02, 2004)
Penalty Yards	132	vs West Virginia (Oct 02, 2004)
Turnovers	3	at Georgia Tech (Oct 28, 2004)
Interceptions By	4	vs Maryland (Nov 18, 2004)

Opponent I	ndivi	dual Game Highs
Rushes	28	Pearman, A., vs Virginia (Nov 27, 2004)
Yards Rushing	147	Pearman, A., vs Virginia (Nov 27, 2004)
TD Rushes	1	Adams, D., vs Duke (Sep 18, 2004)
		Stone, M., vs N.C. State (Sep 25, 2004)
		McLendon, T.A., vs N.C. State (Sep 25, 2004)
		Marshall, R., vs West Virginia (Oct 02, 2004)
		Barclay, C., at Wake Forest (Oct 09, 2004)
		Daniels, P.J., at Georgia Tech (Oct 28, 2004)
		C Scott, at North Carolina (Nov 06, 2004)
		Moss, T., at Miami (Dec 04, 2004)
Long Rush	78	Pearman, A., vs Virginia (Nov 27, 2004)
Pass attempts	31	Berlin, B., at Miami (Dec 04, 2004)
Pass completions	19	Leinart, Matt, vs Southern California (Aug 28, 2004)
•		Cubit, Ryan, vs Western Michigan (Sep 11, 2004)
Yards Passing	272	Leinart, Matt, vs Southern California (Aug 28, 2004)
TD Passes	3	Leinart, Matt, vs Southern California (Aug 28, 2004)
Long Pass	53	Leinart, Matt, vs Southern California (Aug 28, 2004)
•		Randolph, C., at Wake Forest (Oct 09, 2004)
		Jason Campbell, vs Auburn (Jan 03, 2005)
Receptions	8	Jennings, Greg, vs Western Michigan (Sep 11, 2004)
Yards Receiving	127	Bush, Reggie, vs Southern California (Aug 28, 2004)
TD Receptions	3	Bush, Reggie, vs Southern California (Aug 28, 2004)
Long Reception	53	Bush, Reggie, vs Southern California (Aug 28, 2004)
		Morton, N., at Wake Forest (Oct 09, 2004)
		Anthony Mix, vs Auburn (Jan 03, 2005)
Field Goals	3	John Vaughn, vs Auburn (Jan 03, 2005)
Long Field Goal	53	Deraney, J., vs N.C. State (Sep 25, 2004)
Punts	9	McDonald, T., vs Duke (Sep 18, 2004)
		Brady, P., vs West Virginia (Oct 02, 2004)
Punting Avg	49.0	Plackemeier, R., at Wake Forest (Oct 09, 2004)
Long Punt	70	Miller, Damon, vs Florida A&M (Oct 16, 2004)
Long Punt Return	28	J Pollock, at North Carolina (Nov 06, 2004)
Long Kickoff Return		Weeks, M., vs Virginia (Nov 27, 2004)
Tackles	16	Doughty, Sammy, vs Florida A&M (Oct 16, 2004)
Sacks	3.0	Lawson, M., vs N.C. State (Sep 25, 2004)
Tackles For Loss	4.0	Patterson, Mike, vs Southern California (Aug 28, 2004)
Interceptions	1	Tatupu, Lofa, vs Southern California (Aug 28, 2004)
		Tithof, Paul, vs Western Michigan (Sep 11, 2004)
		Talley, J., vs Duke (Sep 18, 2004)
		Kitchen, J., vs Duke (Sep 18, 2004)
		Jones, A., vs West Virginia (Oct 02, 2004)
		Wicks, E., vs West Virginia (Oct 02, 2004)
		Butler, J., at Georgia Tech (Oct 28, 2004)
		J. Rosegreen, vs Auburn (Jan 03, 2005)
		Derrick Graves, vs Auburn (Jan 03, 2005)

Onnonent Team Game Highs

Obbonent	Italli	ualife Highs
Rushes	46	vs Virginia (Nov 27, 2004)
Yards Rushing	188	vs Virginia (Nov 27, 2004)
Yards Per Rush	5.0	at North Carolina (Nov 06, 2004)
TD Rushes	2	vs N.C. State (Sep 25, 2004)
Pass attempts	39	vs Western Michigan (Sep 11, 2004)
Pass completions	26	vs Western Michigan (Sep 11, 2004)
Yards Passing	272	vs Southern California (Aug 28, 2004)
Yards Per Pass	11.8	vs Auburn (Jan 03, 2005)
TD Passes	3	vs Southern California (Aug 28, 2004)
Total Plays	75	vs Florida A&M (Oct 16, 2004)
Total Offense	373	vs Southern California (Aug 28, 2004)
Yards Per Play	6.4	vs Southern California (Aug 28, 2004)
Points	24	vs Southern California (Aug 28, 2004)
		at North Carolina (Nov 06, 2004)
Sacks By	10	vs N.C. State (Sep 25, 2004)
First Downs	19	at Georgia Tech (Oct 28, 2004)
Penalties	11	vs West Virginia (Oct 02, 2004)
		vs Maryland (Nov 18, 2004)
Penalty Yards	119	vs West Virginia (Oct 02, 2004)
Turnovers	5	vs Florida A&M (Oct 16, 2004)
		vs Maryland (Nov 18, 2004)
Interceptions By	2	vs Duke (Sep 18, 2004)
		vs West Virginia (Oct 02, 2004)
		vs Auburn (Jan 03, 2005)