HOKIE HISTORY

HOKIES

VA TECH

All-American Bruce Smith, one of the NFL's all-time defensive greats, is among the most familiar names in Virginia Tech's proud football history.

Hokie Hall of Famers

FORMER VIRGINIA TECH PLAYERS AND COACHES IN THE COLLEGE FOOTBALL HALL OF FAME

Hunter Carpenter

back, 1900-03, '05 inducted in 1957

Carroll Dale

split end, 1956-59 inducted in 1987

Frank Loria

safety, 1965-67 *inducted in 1999*

Andy Gustafson

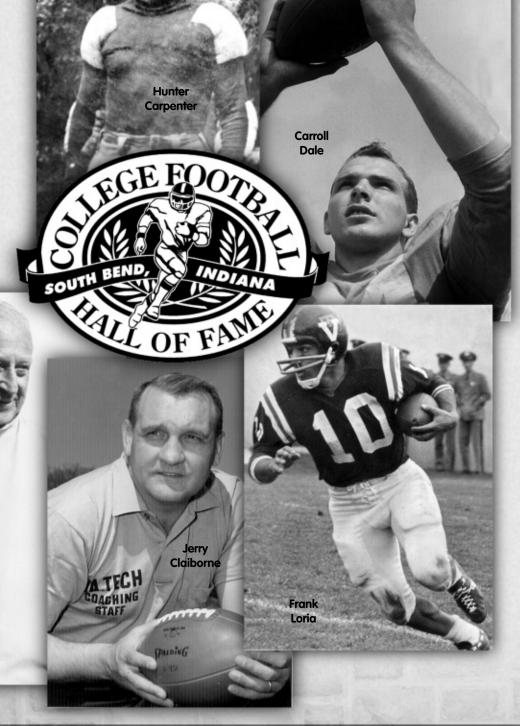
coach, 1926-29 inducted in 1985

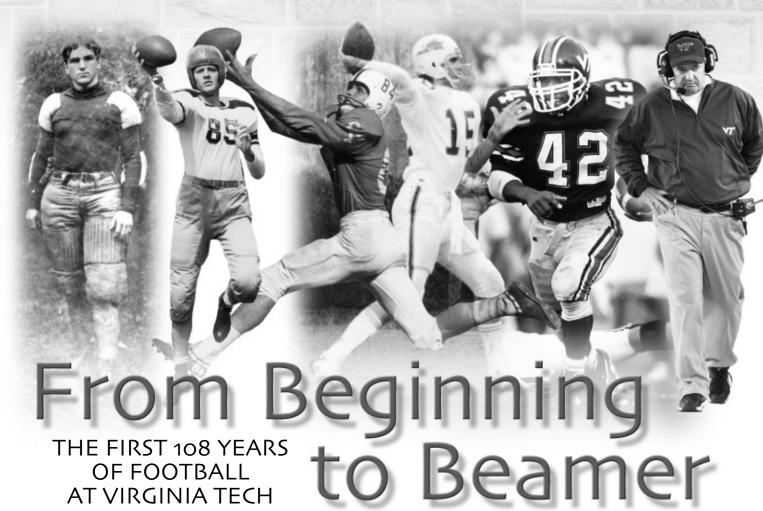
Jerry Claiborne

coach, 1961-70 inducted in 1999

Andy

Gustafson





"It was not football
and yet we had
some fun ...
suits were ordered,
footballs of various
descriptions bought
and general
enthusiasm
prevailed."

— The Bugle, Virginia Tech's Yearbook, describing the school's first football practices in 1892

Football at Virginia Tech officially kicked off on Oct. 21, 1892 when the school was known as Virginia Agricultural and Mechanical College. Its start, however, was slow.

With VAMC President John McBryde's approval and support, an athletic association was organized in September 1891. The major efforts of this organization during its early years were concentrated on football.

At the urging of a few interested students and faculty during the fall of 1891, a number of students assembled on campus to play pick-up games of the new sport. A year later, largely through the efforts of Professor W.E. Anderson, Professor E.A. Smyth and cadets H.B. Pratt and J.W. Stull, Tech's first football team was organized. Anderson played right tackle and served as the captain. Smyth was the "trainer" (or coach) and business manager.

It was necessary for the organizers to go into the barracks every day and beg men to come out to play because those who were not placed on the first team one day would refuse to return the next.

The first game was scheduled with St. Albans of Radford and played on the

Blacksburg campus on Oct. 21. The game resulted in a 14-10 victory for VAMC with Anderson scoring the first touchdown in Tech history. After studying a book of rules, Professor Smyth took the leading role as the team's mentor. As a result, he came to be known as the father of modern football at Virginia Tech.

Old Hokie

In 1896, the words
Polytechnic Institute were
added to the college's name
and it became known as
Virginia Polytechnic Institute,
which in turn became
Virginia Tech. With the
change in names came
other changes.

The school colors changed from black and gray to Chicago maroon and burnt orange. The colors were chosen by the Corps of Cadets and adopted as the official college colors in the fall of 1896. They were first

worn in a football game against Roanoke College on Oct. 26, 1896.

A student contest was held to produce a new school yell and O.M. Stull won a prize for his new yell, the now famous Old Hokie. Stull's yell, in its original form, was:

> Hoki! Hoki! Hoki Hy! Tech! Tech! V.P.I.! Sola-Rex Sola-Rah Polytech-Vir-gin-i-a! Rae, Ri, V.P.I.

At some point an 'e' was added to Hoki and the name stuck as a nickname for Tech teams and the school's spirit. When asked about his yell, Stull admitted that the words he used had no hidden or symbolic meaning whatsoever, but had been thought up in an effort to grab attention. His effort was successful, as thousands of fans attending Tech athletic contests over the past century can testify.



Hunter Carpenter led his teams to some big wins in the early 1900s.

The Great Carpenter

A true Virginia Tech legend, Hunter Carpenter played in Blacksburg from 1900 to 1903 and again in 1905. His Tech career had intrigue, controversy and greatness.

Carpenter arrived at college at age 15 weighing 128 pounds. He waited two years before becoming Tech's starting right halfback. When he did get a chance to play, he used the alias Walter Brown because his father had forbidden him to play football. Not until his father saw him star in a 1900 game against VMI in Norfolk did he give approval to young Hunter's sport.

In 1903, Carpenter helped Tech defeat a powerful Navy club, 11-0. In that game, he kicked a 46-yard field goal and, according to published reports, played much of the game without jersey or stockings, which were torn from his body.

In 1905, he scored 82 points and helped boost Virginia Polytechnic Institute to a 9-1 record that included wins over Army, North Carolina, South Carolina and Virginia. Carpenter scored five touchdowns in the South Carolina game and helped the Hokies outscore their opponents 305 to 24.

Carpenter was never named to the All-America team because Walter Camp, who named the team at the time, said he would never name a player who he had not seen play. Others, including his former coach Sally Miles, placed him on a level with Red Grange and Jim Thorpe. He was named to the College Football Hall of Fame in 1957.

The Military Classic of the South

For years, Virginia
Polytechnic Institute and
Virginia Military Institute
clashed in the "Military
Classic of the South." Both
schools had corps of cadets
and a budding rivalry by the
time the series was moved
to Roanoke in 1913.
Beginning in 1921, the VPIVMI game was played on
Thanksgiving Day and it
became the centerpiece of a
gala affair.

The Tech Corps of Cadets would march from the train station to the Hotel Patrick Henry and the VMI Corps would march to the Hotel Roanoke. On game day, both corps would march to Victory Stadium. The teams were playing for pride and a 22-inch high Chamber of Commerce trophy.

The VPI-VMI series continued as a Thanksgiving Day treat through 1969. The teams made their last appearance in Victory Stadium on a Saturday in 1971.

Fast Company

During its early years, the Tech football team competed in the South Atlantic Conference. But things changed dramatically for the school with the announcement on Aug. 22, 1921, that it would

be a charter member of the newly formed Southern Intercollegiate Conference.

The other charter members were Alabama. Auburn, Clemson, Georgia, Georgia Tech, Kentucky, Maryland, Mississippi State, North Carolina, North Carolina State, Tennessee, Virginia and Washington & Lee. In 1922, the league added Florida. LSU, Mississippi, South Carolina, Vanderbilt and Tulane. The University of the South joined the conference in 1923 and in December of that year, the league's name was officially changed to the Southern Conference.

The membership shifted over the years. In 1932 the 13 southern-most members formed the Southeastern Conference. In '36, six new members — The Citadel, William & Mary, Davidson, Furman, Richmond and Wake Forest — were added. Virginia withdrew in 1937, and George Washington and West Virginia joined in 1941 and 1950, respectively. In 1953, seven colleges withdrew to form the Atlantic Coast Conference.

Tech remained in the league until June 1965, when it withdrew to become an independent.



Tech's starting lineup in 1909 averaged just 172 pounds, but that didn't stop the Hokies from posting an outstanding 6-1 season that started with a 6-0 win against Clemson and ended with an 18-5 victory versus North Carolina State. New head coach Branch Bocock, who came to Tech from the University of Georgia, was the Hokies' first truly professional coach with a full-time salary.

Prominent People

Several Virginia Tech players from the early days reached prominent positions in Southern football. The 1916 Tech team featured fullback Henry "Puss" Redd who was Tech's head coach from 1932-40. Teammate William "Monk" Younger played defense so well in New Haven against Yale that college football kingmaker Walter Camp labeled him "the Southern

Panther." As Tech's athletic director in 1941, Younger saw his team upset defending national



Monk Younger

champion Georgetown, 3-0, on a field goal by Roger McClure.

The captain of the 1918 eleven, Hank Crisp, lost his right hand in a childhood



Hank Crisp

accident, but became a star Tech running back and team captain. Crisp went on to become a

coach and athletic director at Alabama and was the man

who recruited Paul "Bear"
Bryant to play for the Crimson
Tide.

In 1926, a University of Pittsburgh graduate named Andy Gustafson took over the football reins at Tech and coached the Hokies' "Pony Express" backfield. Gustafson would go on to build the University of Miami football machine as head coach and athletic director.

Frank Peake and the Pony Express

After Virginia Tech's freshman team won a game by a wide margin in 1925, a sports publicist nicknamed the team's offensive backfield the "Pony Express", taking off on Notre Dame's famed "Four Horsemen." The leader of that group was Frank Peake. He was joined by Scotty MacArthur, Herbert "Mac" McEver and Tommy Tomko.

Peake was a fleet back who loved the open field. He scored three touchdowns in his first varsity game against Roanoke College and two more in the next game against Hampden-Sydney. When the Techmen played VMI in the season finale, he scored both touchdowns in Tech's14-7 victory. As a junior, he rushed for almost 200 yards and scored the lone touchdown in Tech's 6-0 upset of the Colgate Red Raiders in New York. During one three-game


stretch, he accumulated rushing and return yardage of 306, 314 and 353 yards.

Peake's coach, Andy Gustafson, said he had never seen Peake's equal under a punt. In the 1928 season, Peake injured a hip. Though still recovering, he came off the bench in the Virginia game to run back a punt for a touchdown on his first play of the game. Peake was named an All-Southern halfback his senior year and is still considered one of the greatest players ever to play the game for Tech.

The 1932 Team

Virginia Tech's
1932 eleven was one
of Tech's finest
teams. That team
won eight games and
lost to Alabama in a
game that decided
the Southern
Conference
championship.

The Techmen defeated several top teams in 1932. The Gobblers upset Georgia in Athens by a 7-6 count when team captain Bill




Frank Peake

Grinus blocked a Bulldogs' extra-point kick that would have tied the game. Tech also downed an undefeated Kentucky squad, 7-0, in Blacksburg to run its record to 5-0.

The next big game came when the team traveled to Tuscaloosa to play Alabama for the Southern Conference title. It was 'Bama's Homecoming game and the crowd of 11,000 was the second largest in the history of Denny Stadium. Tech took a 6-0 lead in the game, but could not hold the lead as Alabama's bigger offensive line wore the Gobblers down, and the Tide came back for a 9-6 victory.

Despite the disappointing loss, Tech went on to shut out Virginia and Washington & Lee to finish with an 8-1 record.



In 1932, Tech (on offense) upset Georgia in Athens on the way to an 8-1 record.



Herb Thomas, Jr., led the Hokies in scoring in 1939 and 1940, but he earned his highest distinction on the battlefield. On Nov. 7, 1943, during fighting on Bougainville Island, Marine Sergeant Thomas gave his life to save the lives of the men in his squad. Thomas, who protected his comrades by diving on a live hand grenade, was awarded the Congressional Medal of Honor posthumously.

The Beardless Wonders

With several Tech players serving overseas in World War II, the 1945 team was filled with 17- and 18-year olds known as the "Beardless Wonders." The youngsters fared poorly, posting a 2-6 record on the season. One of the two wins engineered by Ralph Beard and his fellow wonders came against a coaching legend named Paul "Bear" Bryant.

The Tech offense had practiced against a defense called the Blackboard Six. Practicing against the Blackboard Six did not ready the offensive team for the opposition as Tech was whitewashed by other defenses in its first two games. Bryant's assistant at Maryland, Frank Moseley, soon to become Tech's own

head coach, scouted the Hokies' early-season loss to William & Mary and told Bryant that Maryland need not worry about the Techmen.

Bryant eschewed preparations for the Tech game and looked ahead to his next opponent. When he came to Blacksburg, the Terrapin coach lined up his defense in the Blackboard Six, and Tech ran over Maryland in a 21-13 victory. The Beardless Wonders recorded Tech's only victory ever over "Bear" Bryant that day.

Frank Moseley

When Frank Moseley was named head football coach and athletic director at Virginia Tech in 1951, *The Techgram*, the university newsletter, ran the headline, "Va. Tech Football – A Job To Do." The Techmen had posted an abysmal 1-25-3 record over the previous three years.

Coach Moseley brought to Blacksburg exactly what the Tech administration wanted in a coach. He had coached in winning programs. As an assistant at Maryland and Kentucky, he worked under "Bear" Bryant.

Moseley was tough and confident. The 1951 Techgram said that Moseley "... carries about him the air of a man who would do well in a battle with the devil himself." He coached toughness and preached physical conditioning and after the players went through his drills, many went out the back window. His staples were the running game and a stingy defense.

From 1951 to 1953, Moseley's teams won 12 games. In 1954, Tech went undefeated with an 8-0-1 mark and finished 16th in the final Associated Press poll. The coach was named the AP Coach of the Year in Virginia. In 1956, he was named the Southern Conference Coach of the Year. By July 1955, he had turned down three offers to coach elsewhere.

Moseley stayed and made a career as Tech's coach and athletic director. When he gave up the head coach's job after the 1960 season, he had a career mark of 54-42-4, which was the best mark of any Tech coach at the time. As athletic director, Moseley headed the Lane Stadium construction drive. He retired in 1978.

Preas and Nutter

Buzz Nutter and George Preas wound up in the same place — on the 1958 National Football League champion Baltimore Colts. The two offensive linemen also came from the same place — Virginia Tech. The two players had different experiences, however, in getting from Blacksburg to Baltimore.

Nutter played on the 1950-52 Gobbler teams that turned in a 7-25 three-year record. He became the first Tech player drafted by an NFL team and played for the Washington Redskins his first year. After being cut by the Redskins, he signed with the Colts. He played in Baltimore for 11 years and helped the team to NFL championships in 1958 and '59.

The right tackle on those championship teams was Preas, who passed up offers from Georgia Tech and Army to play in Blacksburg. He played on the outstanding 1954 Tech team. He was named to the All-Southern Conference second-team as a junior and the first-team as a senior. Preas set a league mark by starting 40 consecutive games in his career.

Preas was at tackle for the Colts in the '58 championship game. He helped clear the way for Alan Ameche's winning touchdown in sudden death of what is considered by many as the greatest NFL game. Preas played 11 years for Baltimore.



Coach Frank Moseley (with football) demanded toughness and physical conditioning.

The 1954 Team

The 1954 Virginia Tech team was one of the school's best elevens. That year, the Techmen posted an 8-0-1 record and narrowly missed out on the Southern Conference championship won by a West Virginia team led by Sam Huff. One of the keys to the team's success was something that would become a staple of Tech football in the late 1990s — speed.

Halfbacks Billy Anderson and Howie Wright were two of the speedsters in the backfield. They were joined by Leo Burke and Dickie Beard. Beard was referred to as "The Cumberland Flash" and led the Southern Conference in rushing with 647 yards. He was named to the all-conference team and was voted The Associated Press Athlete of the Year in Virginia.

That tough '54 team also included end Tom Petty who merited all-conference honors after catching five touchdown passes and guard Billy Kerfoot, the team captain, who joined Petty on the all-conference team. Tackle George Preas, a future NFL standout, was also an all-league honoree.

Senior Johnny Dean and sophomore Billy Cranwell quarterbacked the team, and Don Divers played a key role in the offensive and defensive backfields. That year, Divers intercepted two passes against VMI and returned both for touchdowns — a feat that would not be duplicated by a Tech player until Ashley Lee did it against Vanderbilt in 1983.

Tech knocked off Clemson in Death Valley that year and shut out Virginia. The squad's only blemish was a 7-7 Homecoming tie against William & Mary. Tech accumulated 366 yards in total offense against the Tribe but could only muster one fourth-quarter score. The Tribe scored its only points on an interception return for a touchdown.

Carroll Dale

Carroll Dale, Virginia Tech Class of 1960, was one of the finest football players in school history. He was an outstanding collegian and a successful pro.


Despite playing in Moseley's runoriented offense, Dale became Tech's all-time leading receiver to that point with 64 career receptions for 1,195 yards

and 15 touchdowns. The Tech end started the second game of his freshman year against Tulane and did not come out of the lineup for the rest of his college career.

In 1957, the Saturday
Evening Post named Dale the
best sophomore lineman in
the nation. After his junior
season, he was named the
Southern Conference Player
of the Year and a secondteam Associated Press AllAmerican. As a senior, Dale
became the first Tech football

SIDELINES

Tech's football program started reaching more people during the 1950s. The Hokies' 1954 season opener against North Carolina State marked the first Tech game to be broadcast over the Virginia Tech radio network. In 1959, the Tech-Florida State game at Miles Stadium was televised regionally on 33 stations from Baltimore, Md., to Miami, Fla. It was the first football game ever televised from a Southern Conference stadium.



All-American Carroll Dale with the Jacobs Blocking trophy.

player to gain first-team All-America honors. The consummate team player, Dale won the Southern Conference's Jacobs Blocking Trophy in both 1958 and 1959.

Dale went on to have an outstanding career in the National Football League. He spent five seasons with the Los Angeles Rams before being traded to Vince Lombardi's Green Bay Packers. He played on the 1965 NFL title team and the

1966 and 1967 Packer teams that won Super Bowls. He was named to the Pro Bowl in 1970 and made the gamewinning catch. Dale returned to the Pro Bowl in 1971. He also played in Super Bowl IV for the Minnesota Vikings.

Jerry Claiborne


Jerry Claiborne was hired by Athletic Director Frank Moseley in 1961 to run the Virginia Tech football program. In the 10 seasons he coached in Blacksburg, Claiborne eclipsed his boss' record and became the school's winningest coach to that point with a 61-39-2 mark.

Claiborne, like Moseley, was an assistant under Paul "Bear" Bryant. He coached Bryant's defense at Alabama after working with the defense for a Missouri team coached by Frank Broyles. Claiborne played safety and offensive end at Kentucky under Bryant.

Tech's new coach adhered to Moseley's principles of tough defense and a strong running game. Tech led the Southern Conference in total defense and pass defense in 1961 and 1962. In 1963, Tech was second in the nation in pass interceptions and fourth in punt return defense.

Claiborne was named the Southern Conference Coach of the Year in 1963 after the Techmen won their only outright league title. He took the 1966 and 1968 Tech squads to bowls.

From 1963-67, Virginia Tech was the 12th winningest program in the country under Claiborne. With 36 wins, 13 losses and one tie, the Gobblers were ranked right behind Notre Dame.



The 1954 team finished 8-0-1 and ranked 16th in the final Associated Press poll.

1963 Southern Conference Champions

The 1963 Gobblers captured Virginia Tech's only outright Southern Conference football championship. The '63 edition went 8-2 and featured the all-star running combination of quarterback Bob Schweickert and fullback Sonny Utz.

Tech beat nationally-ranked Florida State, 31-23, in Tallahassee that year. Newt Green, who was twice named to the all-conference team during his Tech career, blocked a punt against the Seminoles. Jake Adams, a fine end, caught the ball in the air and returned it 38 yards for a touchdown to help Tech seal its victory.

Schweickert, Utz, Green and lineman Gene Breen were all named first-team allconference, while end Tommy Marvin was a second-team pick. Senior Mike Cahill led the club in interceptions and turned in a key defensive stop by picking off a two-point conversion pass to preserve a 14-13 win over Richmond. Running back Tommy Walker helped Tech win the season finale against VMI by catching a 26-yard scoring pass from Schweickert and running a kickoff back 99 yards.

Schweickert and Utz

Quarterback Bob Schweickert and fullback Sonny Utz drove the Tech offense in the early 1960s. Schweickert was Tech's "Mr. Outside," while Utz was "Mr. Inside." Together, they combined for over 6,000 yards of offense during their three varsity seasons.

Schweickert served notice of things to come in a late-season 1962 game at Tulane. The sophomore had missed four games with a shoulder injury, but that day in New Orleans he rushed for two touchdowns and passed for another. With Tech trailing, 17-14, Schweickert danced through the Green Wave defense on a game-winning 74-yard touchdown run.

74-yard touchdown run.
The Tech quarterback
danced around a lot of wouldbe tacklers during the '63
season when he helped lead
the team to an 8-2 record and
the school's only Southern
Conference football title. On
his way to being named the
SC Player of the Year,
Schweickert ran for 839
yards to set a conference
record.

His total offense mark of 1,526 yards that year also set a league standard.

Utz led Tech in scoring with 10 touchdowns during the '63 season and joined Schweickert on the all-conference team. Two of his TDs came in a road win against nationally-ranked Florida State.

The backfield duo returned in 1964 to lead the Techmen to a 6-4 record. Utz rushed for 777 yards to lead the squad, while Schweickert ran and threw for 1,409 yards of total offense. The highlight of the season came when Tech downed 10th-ranked Florida State, 20-11, at Miles Stadium. Schweickert punted eight times for a 47.4-yard average that day, prompting

FSU coach Bill Peterson to say it was the first time a quarterback had ever beaten him with a foot.

Frank Loria

Statistics alone do not reveal the gridiron value of Frank Loria, Tech's first consensus All-American. The 5-9, 175-pound safety was a big hitter with a "sixth-sense".

Loria, who also excelled as a punt returner, helped the 1966 Tech team to an 8-1-1 regular-season record and a Liberty Bowl bid. The Clarksburg, W.Va., native was named All-America by The Associated Press and the Football Writers Association. That year, he returned three punts for touchdowns, including one 80 yards against Florida State that helped Tech beat the Seminoles, 23-21, in Blacksburg. He also saved the William & Mary game with a fourth-quarter interception.

His senior season, Loria was ranked eighth in the nation in punt returns and picked off three passes. Tech's star was named to the top six All-America first teams. For his career, Loria started all 31 games in which he was eligible to play on the varsity.

In 1970, a plane carrying the Marshall University football team crashed in West Virginia, killing all passengers. Assistant coach Frank Loria was on the plane. In 1972, Omicron Delta Kappa, a national leadership fraternity, dedicated an award in the memory of Frank Loria for the Tech student-athlete who exemplifies citizenship, leadership and athletic and academic achievement.



Jerry Claiborne (front right) directed the Hokies to their only Southern Conference football title in 1963.

SIDELINES

The Hokies took their longest regular-season football trip ever in October of 1959, traveling to Canyon, Texas to be West Texas State's homecoming foe. Tech shook off any ill effects of the long trip to spoil the Buffaloes' party with a last-second, 26-21 victory. The winning touchdown came when Tech's Terry Strock grabbed a 25-yard pass from quarterback Frank Eastman with just 11 seconds left in the game. The only time a Tech football team traveled farther was following the 1946 season when the Hokies played Cincinnati in the Sun Bowl game at El Paso, Texas.

SIDELINES

Tech and Florida State provided some of the biggest thrills for Hokie football fans during the 1960s. In 1964, Tech defeated the nationally 10th-ranked Seminoles, 20-11, at Miles Stadium in a game that featured the heroics of quarterback Bob Schweickert. Two years later, the Hokies and Seminoles treated a 1966 Tech homecoming crowd to a classic battle that saw the home team preserve a 23-21 victory with a goal-line stand and an interception in the final quarter. The thrills kept coming for Tech fans in 1968 when a 3-3 Tech team turned its season around with a stunning 40-22 upset of 14-point favorite FSU in Tallahassee. That win, fueled by linebacker-turned-tailback Kenny Edwards, keyed a five-game Tech winning streak that led to a Liberty Bowl bid.

Liberty Bowl Teams

Coach Jerry Claiborne took Tech teams to the Liberty Bowl in 1966 and 1968. The Techmen went 8-1-1 in '66 to earn a spot opposite the Miami Hurricanes in the Memphis, Tenn., bowl. Two years later, Tech finished with five straight wins for a 7-3 regular-season mark that secured it a return trip to the Liberty Bowl to play the University of Mississippi.

Tech earned respect with its two bowl visits, but fell short of getting what it wanted most — a victory. Jimmy Richards blocked a Miami punt to set up a Tech touchdown in the 1966 game, but it wasn't enough as the Gobblers fell 14-7 to the ninth-ranked Hurricanes. In '68, Tech built a 17-0 first-quarter lead, only to see Ole Miss storm back behind a quarterback named Archie Manning for a 34-17 win.

The bowl experience left an indelible mark on at least one of the Tech players. Frank Beamer, a starting defensive back on the 1966 and '68 teams, would return to guide the school to unprecedented postseason success in the 1990s and beyond.

Charlie Coffey

When Charlie Coffey arrived in Blacksburg in 1971, he set the program awash in orange, made a whirlwind media tour of the state to promote the Virginia Tech football team and improved the athletic facilities. Most significantly, the new coach

broke with Tech tradition and installed a pass-happy offense.

Coffey, the defensive coordinator at Arkansas before coming to Tech, turned over his offense to Dan Henning. Henning, who had starred at William & Mary and went on to become the head coach of the Atlanta Falcons, put the ball in the air. He tutored a rangy right-hander by the name of Don Strock who smashed all of Tech's previous passing records. Strock threw to tight end Mike Burnop who caught a team-record 46 passes, and Donnie Reel who led the team in reception yardage with 705 in 1971. Tech's air excitement and Coffey's promotion prompted Hokie fans to purchase 1972 season tickets in record numbers to witness "Explosion '72.'

The highlight of the '72 season came when Tech upset 19th-ranked Oklahoma State in Blacksburg. Dave Strock, Don's brother, kicked the game-winning field goal with 12 seconds remaining to lift Tech to a 34-32 victory. That season. Strock threw to Ricky Scales, J.B. Barber and Craig Valentine in addition to Burnop and Reel. He led the nation in passing and total offense, and his 3,170 yards passing was the fourth-highest total in NCAA history at the

After a disappointing 1973 campaign, Coffey left Blacksburg and took his aerial show with him.

The 1975 Season

The Tech football program went from one extreme to the other when Jimmy Sharpe took the reins in 1974 and installed a wishbone offense.

The Techmen struggled to adjust at first, losing their first four games of '74. Then, in game five at South Carolina, things started to click. Three different Tech players rushed for over 100 yards as the Hokies surprised the Gamecocks, 31-17. The team went on to win four of its last seven games. Two of the losses came by one point and the other by seven.


In 1975, Sharpe's team posted Tech's best record of the decade and the school's best mark since 1966. Tech rebounded from two season-opening losses to win eight of its last nine games. That stretch produced some of the decade's most memorable wins.

Tech shocked Auburn, 23-16, at Jordan-Hare Stadium in Alabama. Running back Roscoe Coles had an 89-yard touchdown run and quarterback Phil Rogers threw for one touchdown and ran for another to lead the Tech offense. It was the defense, however, that saved the day. With two minutes left in the contest, Auburn drove from its own 20yard line to the Tech 5. Auburn had first and goal but could not score.

The Techmen gobbled up Auburn on two running plays before the Tigers threw an incomplete pass. On fourth down, the Auburn quarterback dropped back to pass, could not find an open receiver and was forced to run out of bounds. Linebacker Rick Razzano, noseguard Bill Houseright, tackle Tom Beasley and end Keith McCarter keyed that Tech defense.


Against Florida State in a Homecoming tilt, senior kicker Wayne Latimer boomed a school-record 61-yard field goal to knock off the Seminoles, 13-10. The defense stood tall again, holding FSU on downs from the Tech 12-yard line in the final minutes.

The defense also turned in the big play in a 24-17 win over Virginia that year. The Wahoos had the ball on Tech's 14-yard line with one minute left in the game when Beasley forced a fumble with a sack of UVa quarterback Scott Gardner.



Bill Houseright (center) and Rick Razzano (38) keyed a goal-line stand as Tech shocked Auburn in 1975.

SIDELINES



Tech's mascot has experienced some changes over the past 35 years, evolving from a Gobbler to a Fighting Gobbler to a HokieBird. The first Gobbler

> mascot was a real, live gobbler introduced to the Tech sidelines by Floyd "Hard Times" Meade in 1912.

audience. The Techmen whitewashed archrival Virginia, 30-0, at Lane Stadium in front of the state's first 50.000 crowd for football. The Hokies then bested West Virginia, 34-11. Tech made its first bowl appearance since the 1968 season when it was invited to play 18th-ranked Miami in the Peach Bowl. The Hurricanes defeated the Dooley gang, 20-10, in a hardfought game.

record with six 100-yard games. Lawrence was tough enough to carry the ball 29 times a game his junior year after averaging 27 carries in '80. During the 1981 season, Lawrence gained 1,403 yards to break his own school record and finish seventh in the country. He gained 202 yards against Virginia.

In 1980, Lawrence rushed

for 1,221 yards in 10 games to

rushing mark. The 1,221 yards

ranked him eighth nationally.

Lawrence set another school

set a Tech single-season

The star back suffered a season-ending knee injury just four games into his senior season. He totaled 3,767 yards in his 35-game Tech career to establish the school's career record. He averaged 107.6 yards rushing per game and turned in a school-record 16 100-yard rushing games in his career.

Bruuuuuuuuce

Coach Bill Dooley loved defense and Dooley, as well as Tech fans everywhere, loved Bruce Smith.

At 6-3, 276 pounds,

Smith had tremendous agility and speed for a player of his size. During his four-year Tech career at tackle. Bruce became the most honored football player in school history at the time. As a junior in 1983, the Norfolk, Va., native recorded 22 quarterback sacks and was a first-team All-American.

Smith didn't get any easier to block his senior year as he registered 16 more sacks and made a career-high 69 tackles in leading Tech to an Independence Bowl appearance.

The "Sack Man" won the Outland Trophy as America's top lineman and was a consensus All-American. Smith had a career total of 71 tackles behind the line of scrimmage for losses, totaling more than five times the length of a football field (504 yards).

In 1985, the Buffalo Bills made Bruce Smith the No. 1 pick in the NFL draft.

Bill Dooley

When Tech President Bill Lavery offered Bill Dooley the dual role of head football coach and athletic director in the winter of 1977, Tech fans were excited. Dooley had annually taken the best high school talent from the Old Dominion and brought it to Chapel Hill to build fine teams at the University of North Carolina.

Dooley was brought to Blacksburg to rebuild the Tech eleven. He would do that with a strong running game and a very good defense. Under Dooley, the nickname Hokies came to the forefront and the Gobblers faded away: the Gobbler mascot was transformed into the HokieBird; and a new VT logo was adopted.

Dooley started the 1978 season with some players he inherited from the previous staff. Safety Gene Bunn broke the school interception record in '78. Kenny Lewis, a fleet tailback, set a school singlegame rushing record with 223 yards vs. VMI. Fullback Mickey Fitzgerald was a power runner and blocker who carried the nickname "The

Incredible Hulk." Wingback Sidney Snell emerged under Dooley.

A strong recruiter, Dooley brought in running back Cyrus Lawrence, tight end Mike Shaw, defensive tackle Padro Phillips, and offensive linemen Wally Browne and George Evans for the 1979 season.

Dooley would go on to compile the best record of any Tech head coach to that point. He would guide the Hokies to three bowl games and their firstever bowl victory before leaving the program under a cloud of controversy following the 1986 season.

1980 Peach Bowl

Virginia Tech got the decade rolling with an 8-3 regular-season record in 1980 and a date in Atlanta for the Peach Bowl. Coach Bill Dooley's Hokies opened the season with a 16-7 road victory over Wake Forest in front of a regionally-televised ABC-TV


Cyrus Lawrence

On the second carry of his collegiate career, tailback Cyrus Lawrence ran 59 yards for a touchdown. It would be the longest run of his Tech career. But that didn't stop Lawrence from going on to become the Hokies' all-time rushing leader. He did it the hard way with four- and fiveyard gains. He turned in just 14 runs of more than 20 yards while at Tech and had only three runs over 40 yards.

Cyrus Lawrence

rushed for 3,767

yards as a Hokie.



Chris Kinzer's 40-yard field goal gave Tech its first bowl win.

The Kick

With four seconds left in the New Peach Bowl at Atlanta on Dec. 31, 1986, Virginia Tech trailed North Carolina State, 24-22. Pass interference was called on the Wolfpack as it was defending Tech wingback David Everett.

The penalty moved the football to State's 23-yard line. The Hokies were within field goal range — the range of kicker Chris Kinzer.

State called a timeout to rattle the Tech sophomore. Tech finally snapped the ball for the 40-yard field goal attempt. Kinzer kicked and was knocked down on his follow through. The ball sailed through the uprights as time expired and Tech won, 25-24.

It was Tech's first bowl victory ever.

Frank Beamer

Frank Beamer roamed the Tech defensive backfield for teams that went to Liberty Bowls in 1966 and 1968. After he left Blacksburg, he embarked on a coaching career that included stops as an assistant at Maryland, The Citadel and Murray State. He was promoted to head coach at Murray State in 1981 and ran the Racer program for six years.

The ex-cornerback came back to Tech as the first alumnus to guide the Tech football program since 1945. In replacing the departed Bill Dooley, he brought back to Blacksburg the trademark

defense that he learned as a Tech player under Jerry Claiborne and a healthy respect for the importance of special teams. He also brought back to Blacksburg some of the best teams in the land.

In his first five years on the job, Beamer's squads faced 29 bowl-bound teams and 18 Top 20 opponents. Nine of his first 27 games at the helm were against Top 10 teams. In 1987, the Tech slate was rated the most difficult in the nation.

Tech pulled off two big upsets over two of those top teams. The Hokies knocked off a Major Harris-led West Virginia team in Morgantown, 12-10, in 1989, behind four Mickey Thomas field goals and a fired-up defense. The victory over the ninth-ranked Mountaineers started a threegame winning streak over West Virginia — the first time Tech had reeled off three consecutive wins over WVU.

The Hokies also registered a momentous victory over Virginia in the 1990 season finale. The Wahoos had been ranked No. 1 in the nation for part of the season and 54,157 spectators, the largest football



Split end Nick Cullen celebrates a touchdown catch in Tech's big 38-13 win over Virginia in 1990.

crowd in the history of the state at the time, came to see the two teams tangle. ESPN also came and televised the tilt nationally. Vaughn Hebron rushed for 142 yards to lead the Hokie offense, and quarterback Will Furrer threw three touchdown passes in the 38-13 win.

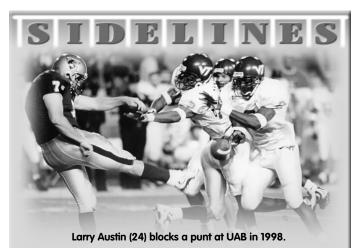
Those upsets were just a hint of things to come under Beamer.

The 'BIG' Break

After competing as a football independent for 26 years, the Hokies became a charter member of the BIG EAST Football Conference in 1991. The football-only conference, which also included Boston College, Miami, Pittsburgh, Rutgers, Syracuse, Temple and West Virginia, was formally announced on Feb. 5, 1991, by Commissioner Michael Tranghese.

No team in the newlyformed league benefited from the alliance as much as Virginia Tech. The Hokies finally had a stage for their football program, and it would only be a short time before they seized the spotlight.

Starting in 1993, the first season of round-robin play in the conference, Tech began a nine-year span that saw it register the most wins of any team in the league. During that stretch, the Hokies were the only BIG EAST school to participate in a bowl each season. Tech would win the conference title in 1995 and 1999 and share it in 1996. The Hokies also would represent the league in the **Bowl Championship Series** each of those three seasons.



One of the trademarks of Coach Frank Beamer's teams at Virginia Tech has been outstanding special teams – most notably, blocking kicks. In the 1990s, no Division I-A team blocked more kicks than the Hokies. Tech blocked a total of 63 kicks during the decade, including 31 punts, 18 PATs and 14 field goals. Blocked kicks played key roles in Tech bowl wins against Indiana in the 1993 Independence Bowl and versus Alabama in the 1998 Music City Bowl. From 1990 through 1999, thirty-one different Tech players blocked kicks while playing for Beamer.

Heading to Another Level

Beamer's success at Tech was not immediate. And it did not come without hard times. Shortly after Beamer took over the reins in Blacksburg, the Tech football program was hit with NCAA sanctions for problems that occurred during the previous regime. Those sanctions included two years of scholarship reductions that impeded Beamer's success into the next decade. In 1992, the Hokies suffered through a gut-wrenching season that saw them hold fourth-quarter leads in seven of their 11 games, but win just two games. The final record was 2-8-1.

Out of the ashes of the 1992 season came a rebirth that would ultimately mark the beginning of the most successful period in the history of the program. During the spring of '93, the Hokies made some changes. They added some new faces to the coaching staff. They adopted an attacking style of defense that emphasized speed and aggressiveness. They finetuned the offense and turned it over to quarterback coach Rickey Bustle, who was elevated to offensive coordinator. Tech's faith in Frank Beamer was about to pay off.

The result was an 8-3 regular-season record and a rousing 45-21 victory over Indiana of the Big Ten in the Independence Bowl. It was the first year of round-robin play in the BIG EAST Conference, and the Hokies finished a surprising fourth. The Tech offense rewrote the school record book, accumulating 4,885 total yards, scoring 400 points and averaging 36.4 points per game.

1995 - Sweet Success

One of the most memorable seasons in Virginia Tech football history did not start out memorably.

First there was a 20-14 home loss to Boston College. Then there was a forgettable 16-0 home whitewashing at the hands of Cincinnati. With Miami — an opponent Tech had never beaten in 12 tries — on the horizon, prospects for a third straight bowl trip didn't appear to be bright.

As it turned out, that appearance was deceiving. Fueled by the leadership of a strong senior class, Tech defeated Miami for the first time ever. 13-7. in a heartstopping finish. And the Hokies didn't stop there. They won their last nine regularseason games in a row capped by a sensational comeback victory over archrival Virginia. Along the way, the Hokies also collected their first BIG EAST championship.

Not only did Tech get its third straight bowl trip, it got a big one. As the BIG EAST representative in the Bowl Alliance, the Hokies earned a trip to New Orleans for the Sugar Bowl. Over 25,000 Tech fans went along for the ride.



Tech won the prestigious Lambert Trophy (above), symbolizing Eastern football supremacy, following the Sugar Bowl win over Texas in 1995 in which Cornell Brown (58) and the Tech defense stymied the Longhorns.

On New Year's Eve 1995, the Tech football program scored its biggest victory to date when it came from behind to defeat Texas, 28-10. The stirring victory capped a 10-2 season and helped the Hokies to their highest ever finish in the national polls at the time.

Tech followed by winning a school-record 10 regular-season games on the way to another 10-2 mark in 1996. The Hokies appeared in the Orange Bowl and held their own before losing to powerful Nebraska. Winning records and bowl games followed again in 1997 and 1998.

A Stepping Stone

Of all the successful Tech football teams of the 1990s, the 1998 squad may have been the most surprising. It was supposed to be a rebuilding year for the men in orange and maroon. No one gave them a chance to win big or to challenge for the BIG EAST championship — but they did both.

Tech fooled the experts that season and actually finished just three or four plays away from an unbeaten record. The Hokies "rebuilt" with a 9-3 record and suffered their three losses by a total margin of 10 points. In a showdown with Syracuse for


the BIG EAST title, Tech lost in heart-breaking fashion at the Carrier Dome on the last play of the game.

The team benefited from both great leadership and great character. It bounced back from each tough loss to win its next game. The Hokies capped their unexpected run with a dominating 38-7 victory against tradition-rich Alabama in the inaugural American General Music City Bowl in Nashville, Tenn. The Crimson Tide entered the game with an all-time 10-0 record against Tech and more bowl wins than any other college program. They exited with the secondworst bowl loss in their storied gridiron history.

Following the game, Coach Frank Beamer was beaming with pride as he addressed the large following of Tech fans whose enthusiasm was never dampened by the evening's wind and freezing rain.

"This is for the future," the Tech coach said. "We've talked about trying to get up that ladder (to the top of the college football ranks). I think we took another step, maybe two steps, because when you beat a team like Alabama it means something."

For Virginia Tech it meant a lot. The victory set the stage for the Hokies' greatest football season ever.





Lee Corso (donning the HokieBird head) and the ESPN GameDay crew came to Blackburg twice in 1999.

Sign of the Times

The sign was simple. It was written in block letters and taped to a door in the football offices. It read: "Preparing to Win a National Championship".

It seemed a bold thought for a program that just seven years earlier had produced only two wins. But Tech's 1999 team took it to heart. They lived and breathed that thought.

There were plenty of reasons for the Hokies to be excited about the '99 season. Thirteen starters were returning, including seven on defense. The special teams were loaded with experienced performers. The preseason

rankings were Tech's highest ever. Season ticket sales were soaring. And there was this new kid at quarterback named Michael Vick.

All the excitement was tempered, however, by reminders of the recent past. A year earlier, Tech had started fast with a 5-0 record only to have its hopes dashed by an upset loss to Temple. Memories of that loss served as fuel to stay focused in 1999.

From the first day of practice, the 1999 squad set out to take the season one game at a time, to prepare the same way for each opponent. And that is exactly what they did — 11 games in a row.

The season unfolded in storybook fashion with Vick and All-American defensive end Corey Moore playing leading roles. Among the prominent chapters were a hard-fought 31-11 Thursday night victory against Clemson on ESPN, a stunning 62-0 victory against Syracuse and a fifth-consecutive win against the Miami Hurricanes, this time by a score of 43-10. The Hokies defeated state-rival Virginia on the road, 31-7, and escaped with an unforgettable, last-second 22-20 victory at West Virginia. Along the way, Tech was visited by the ESPN GameDay crew twice and drew media attention from coast-to-coast. The Hokies rose to No. 2 in both national polls and capped their first ever 11-0 regular season with a convincing 38-14 win over Boston College.

As for the sign, it remained posted on the office door throughout the season.

A Shot at the Title

Tech's reward for its first unbeaten, untied regularseason mark since 1918 was an invitation to the Nokia Sugar Bowl where the Hokies would battle No. 1 Florida

return for a touchdown.

State for the title of national champions. The Tech football program was breaking new ground once

again with yet-another first under Coach Frank Beamer.

Before a crowd of 79,280 — the largest crowd ever to view a Sugar Bowl game at the Superdome — the two teams staged a grand finale to the season.

Although Tech's offense was able to gobble up yardage in the early going, the Hokies were stung by uncharacteristic mistakes in the kicking game. FSU struck quickly from touchdowns on a blocked punt and a punt return. With six minutes left in the first half, Tech trailed 28-7.

A defensive stand deep in Tech territory gave the Hokies one last chance in the first half. Sparked by quarterback Michael Vick, Tech marched 80 yards. Vick capped the drive with a 3-yard TD run to narrow the score to 28-14 at the half.

Vick's touchdown started a run of 22 straight points that vaulted Tech into a 29-28 lead in the third quarter. In the end, however, it was the Seminoles' ability to produce big plays that made the difference. Led by MVP Peter Warrick, FSU scored 18 unanswered points in the fourth quarter to gain its first 12-0 season and its second national title with a 46-29 win.

Tech's 1999 dream season did not end the way it had hoped, but the Hokies proved without a doubt that they belonged in the top echelon of college football.



Coach Frank Beamer and the Hokies were on college football's grandest stage when Virginia Tech took on Florida State for the national championship in the 2000 Nokia Sugar Bowl.

Following the 1999 season,
Corey Moore became Virginia Tech's
most honored football player ever.
The senior defensive end earned
the Bronko Nagurski Award as
college football's defensive player
of the year and won the Lombardi
Award as the college football lineman
of the year. He became just the second
Tech player to gain unanimous All-America
honors and was named the Football News' Defensive Player
of the Year. He finished the season with 60 tackles, 17
quarterback sacks, 11 additional tackles for loss, 25 hurries,
three pass deflections, three fumbles caused and a fumble

Michael Vick

Although his stay in Blacksburg was relatively brief, Michael Vick's impact on the Virginia Tech football program figures to be longlasting.

During the mercurial quarterback's two seasons under center, the Hokies enjoyed unprecedented success. Tech posted back-toback 11-1 seasons, appeared in a national championship game and finished with its highest-ever national rankings. The twoyear period produced skyrocketing ticket sales, increased contributions and an incredible flurry of media exposure that extended from coast-to-coast. All but two of Vick's games at Tech were televised. Every home game of his career was played before a sellout crowd.

Vick didn't create all the success and exposure single-handedly. He had plenty of help. But every time he took the field, he generated the type of excitement that comes with special players.

Tech's coaches realized early-on that Vick was a special player. However, it wasn't until the 1999 season that they found out just how special he would be. Coach Frank Beamer promised to redshirt Vick during his first year at Tech and held to that promise during a rash of injuries at quarterback early in the 1998 season. Bolstered by the redshirt season, the 6-1, 207-pound left-hander from Newport News, Va., made the most anticipated debut in school history when the Hokies opened their 1999 season against James Madison.

In his first collegiate game,

winning field goal. His 75-yard touchdown run against Temple was shown coast-to-coast. He accounted for four more touchdowns and 366 yards of offense in the regular-season finale against Boston College.

Vick's reputation was building. On Jan. 3, 2000, he captivated a national audience with a mesmerizing performance against No. 1 Florida State in the national championship game. Vick Griffin Award as the nation's most valuable player in college football. He finished third in the balloting for the Heisman Trophy and second in the voting for The Associated Press Player of the Year. He was named first-team All-America by The Sporting News and second team by the AP.

By the time his sophomore season began, Vick had appeared on practically every preseason magazine cover and been touted as a Heisman favorite. Early on, he filled the highlights again with his quick

feet and powerful arm.

There was an amazing 82-yard touchdown run at Boston College and a pair of long TD passes against West Virginia. As the season progressed, however, swarming defenses and a troublesome high ankle sprain began to take their toll.

Vick bounced back from six sacks to ice Tech's first win at Syracuse since 1986 with a 55-yard touchdown run with less than two minutes remaining. A week later against Pittsburgh, he was knocked out of the game in the second quarter. The Hokies went on to win that game, but the following week, with Vick limited to 19 plays off the bench against Miami, Tech suffered its lone loss of the 2000 season.

After starting a home victory against Virginia, Vick returned to form in the Toyota Gator Bowl, helping the Hokies to a 41-20 victory over Clemson and gaining MVP honors in the process. It would be his last game in a Tech uniform.

In early January, the Tech star announced his intentions to turn pro during a press conference at the Hampton Road's Boys and Girls Club near his old neighborhood. On that day he assured Tech fans he would "always be a Hokie."

On Apr. 21, Hokie fans everywhere couldn't have been prouder when Vick was named the No. 1 pick in the 2001 NFL draft.



Vick dazzled the fans with three touchdown runs in just over a quarter of play. The last of those three scores ended with a national highlight reel flip into the end zone. It was the first of many highlights for the young quarterback.

Vick accounted for five firsthalf touchdowns in a win at Rutgers. He stunned West Virginia with his last-minute heroics to set up a gameaccounted for 322 yards of offense against the Seminoles' vaunted defense, and even though FSU came on to win the game in the final quarter, he was the talk of a nation. In the blink of an eye, Michael Vick became a household name.

The honors rolled in. Vick won an ESPY as the nation's top college player. He was awarded the first-ever Archie



Tech fans everywhere were riding high with Michael Vick when the freshman quarterback led the Hokies to an undefeated regular season in 1999 and a berth in the 2000 Sugar Bowl national championship game.

Hokie All-Americans

VIRGINIA TECH'S UNANIMOUS ALL-AMERICA SELECTIONS




Jim Pyne
Center • 1993

In 1993, Jim Pyne achieved something even Bruce Smith failed to do — earn unanimous All-America honors. Pyne helped pave the way for a Virginia Tech offensive unit that set school season marks for total offense and scoring in 1993.

The Hokies averaged 444.1 yards and 36.4 points per game and finished 14th nationally in total offense, 11th in scoring offense and 10th in rushing.

Pyne was named firstteam All-America by AP, UPI, Walter Camp, the Football Writers Association and the Football Coaches Association (Kodak). He was one of the 12 semifinalists for the Lombardi Award, which goes to the nation's top lineman.

In four seasons at Tech, Pyne played more than 2,700 snaps and allowed just one quarterback sack. He started 35 consecutive games and 41 of the 42 games in which he played.



Corey Moore

Defensive End 1998, 1999 (Unanimous)


Following an outstanding senior season, Corey Moore became the most honored football player in school history. Moore was voted first-team on all six major All-America teams to become the Hokies' second unanimous All-American.

He also won the 1999 Bronko Nagurski Trophy as college football's defensive player of the year and captured the Lombardi Award as the college football lineman of the year. Moore was selected firstteam All-America by The Associated Press, the Football Writers Association, the Football Coaches Association, Walter Camp, The Sporting News and Football News.

He posted a BIG EAST record 17 sacks during the '99 season to go with 11 other tackles behind the line and 60 total tackles.

Moore also earned All-America honors as a junior in 1998. That season, Moore's first as a starter, he led the BIG EAST with 13.5 sacks, contributed 67 tackles, hurried the quarterback 20 times and blocked three kicks.

He gained first-team All-America recognition from the Football Coaches Association in '98. Moore was a second-team pick by the AP and *The Sporting News* and a third-team choice of *Football News*. He was named the most valuable player in the Hokies' 38-7 victory over Alabama in the 1998 Music City Bowl. Moore was named the BIG EAST Defensive Player of the Year in both 1998 and '99.





Hokie All-Americans

VIRGINIA TECH'S FIRST-TEAM HONOREES




Carroll Dale

E • 1959

After earning second-team Associated Press All-America honors as a junior in 1958, Carroll Dale went on to become the first Virginia Tech football player to earn first-team All-America honors following the 1959 season. Dale was named to the

Football Writers Association (*LOOK Magazine*) and Newspaper Enterprise Association first teams as a senior and was once again a second-team choice by AP. A two-way end for the Hokies, Dale earned most of his notoriety as a receiver. He led Tech in receiving four straight years and finished the '59 season with 17 receptions for 408 yards and six touchdowns.




Bob Schweickert

QB • 1964

One of the finest triple-threat quarterbacks in the history of the Southern Conference, Bob Schweickert was named to the *LOOK* All-America team picked by the Football Writers Association following the 1964 season. Schweickert fought off

injuries during the '64 season to rush for 576 yards and nine touchdowns and pass for 833 yards and nine more TDs. He led the team in total offense with 1,409 yards and also handled the punting duties with a 37.7-yard average. Schweickert played a big role in Tech wins against Florida State and North Carolina State during the season. As a junior in 1963, he was named the Southern Conference Player of the Year and earned third-team All-America honors from The Associated Press.



Frank Loria

5 • 1966, 1967 (Consensus)

Defensive safety Frank Loria was the first Tech football player to gain first-team All-America honors in back-to-back seasons and became the Hokies' first consensus All-America pick in 1967. As a junior in 1966, Loria helped Tech to the

Liberty Bowl as a defender and punt return man. He ranked as one of the team's top hitters and contributed three interceptions from his safety position. Loria also contributed three touchdowns on punt returns, including a pair of 80-yard runbacks. He was named to first-team A-A squads picked by The Associated Press and the Football Writers Association and was a second-team selection by the Helms Athletic Foundation. Loria was named to six major All-America squads following a 1967 season in which he made big play after big play. He finished the year with three interceptions and 420 yards on punt returns, including a 95-yard return for a touchdown against Miami. His first-team honors came from AP, United Press International, Newspaper Enterprise Association, the Football Coaches Association, the Football Writers Association and the Walter Camp Foundation.



Mike Widger

LB • 1968

Mike Widger capped an incredible junior season by earning first-team All-America honors from The Associated Press and the Football Writers Association. Widger compiled a record 825 tackling points and was among the

national leaders in pass interceptions (7) and return yardage (203 yards). He returned two of his interceptions for touchdowns and scored another TD after pulling the football loose from a Kansas State running back and racing 46 yards to the end zone. He was named the *Sports Illustrated* National Lineman of the Week after helping Tech to a 17-6 win at South Carolina. Widger posted 15 unassisted tackles, 14 assists and trapped Gamecock quarterback Tommy Suggs five times behind the line for losses of 41 yards.



Bruce Smith

DT • 1983, 1984 (Consensus)

Bruce Smith was named to first-team All-America squads picked by the Football Coaches Association (Kodak) and the Newspaper Enterprise Association after registering an incredible 22 quarterback sacks as a junior in 1983.

Smith, who also was named to The Associated Press second team that year, finished the '83 season with a total of 55 tackles, 31 of which were behind the line scrimmage for losses of 223 yards. As a senior in 1984, Smith accumulated 16 sacks and nine other tackles behind the line despite being double and triple teamed. He finished the year with 69 total tackles and was a consensus All-America pick, making first teams selected by AP, the Football Writers of America, Kodak and Walter Camp. He missed being a unanimous A-A when UPI named him second team. Smith capped his honors by winning the Outland Trophy as the nation's top interior lineman. He was the first player picked in the 1985 NFL draft.



Eugene ChungOT • 1991

When Eugene Chung was named to the Football Writers Association All-America team following his senior season, he became the first Tech offensive lineman to win first-team All-America honors. Chung

started every game at tackle for the Hokies in 1991, allowing just one quarterback sack in 730 plays. He was rated the top collegiate offensive lineman in the NFL draft by *The Sporting News* and was listed as one of the five most-draftable players overall in the college ranks by the NFL Scouting Combine. The Washington Gridiron Club honored Chung as the National Lineman of the Year.



Cornell Brown

DE • 1995 (Consensus), 1996

Cornell Brown became the first Virginia Tech football player to gain consensus All-America honors as a junior when he was named to five first teams in 1995. Brown, who was named the BIG EAST Conference Defensive Player of the Year after leading the league in sacks with 14, was a first-team A-A pick by AP, UPI, the Football Writers Association, *The Sporting News* and *Football News*. He finished the year with 103 total tackles, 25 of them behind

the line of scrimmage. He was selected National Defensive Player of the Year by *Football News* and was one of five finalists for the Defensive Player of the Year selected by the Football Writers' Association of America. In 1996, Brown missed three games, but still earned first-team honors from Walter Camp and second-team recognition from AP. He posted eight sacks, five other tackles behind the line, 19 quarterback hurries and 58 total tackles during the '96 season.



Billy Conaty

C • 1996

Considered one of the top offensive linemen in school history, Bill Conaty saw action on 98 percent of Virginia Tech's offensive plays in 1996 and went on to earn first-team All-America honors from *The Sporting News*. Conaty helped the Hokies to a 10-2 record and a trip to the Orange Bowl that season, grading a winning percentage in 10 of the 12 games and leading the squad with 65 knockdown blocks. He finished his career by setting an all-time school record for starts and consecutive starts with 48.



Michael Vick

QB • 1999

In a spectacular freshman season that saw him lead Virginia Tech to its firstever 11-0 regular season and its first appearance in the national championship game, Michael Vick became the first Tech freshman football player to earn firstteam All-America honors. Vick was named first-team by *The Sporting News*. He also was a second-team pick by The Associated Press. The redshirt freshman quarterback was third in the voting for the 1999 Heisman Trophy and second in

the voting for the AP Player of the Year. Vick led Division I-A in passing efficiency (180.37), setting an NCAA record for a freshman in the process. He was voted both the BIG EAST Offensive Player of the Year and Rookie of the Year. He completed 59.2 percent of his passes for 1,840 yards and 12 touchdowns. He also contributed 585 yards and eight TDs rushing.




André Davis

PR • 2000

A year after showing he had big-play ability as a receiver, André Davis proved he also was dangerous as a punt returner. Davis finished

the 2000 season second in the Division I-A ranks in punt returns and earned first-team All-America honors on the American Football Coaches Association team as a return specialist. Davis returned 18 punts for 396 yards for a school-record average of 22 yards per return. He tied another school season mark when he returned three punts for touchdowns. His 87-yard TD return against East Carolina was the second-longest in school history. He also had a 76-yard touchdown return against West Virginia and a 71-yard return versus Boston College.

André Davis earned first-team All-America honors as a punt returner in 2000.



Virginia Tech All-Americans

(listed by year)

Unanimous All-Americans

1993 Jim Pyne, c 1999 Corey Moore, de

Consensus All-Americans

1967 Frank Loria, s

1984 Bruce Smith, dt 1995 Cornell Brown, de

All-Americans

1958 Carroll Dale, se

1959 Carroll Dale, se

1964 Bob Schweickert, qb

1966 Frank Loria, s George Foussekis, de

1967 Frank Loria, s

1968 Mike Widger, lb

1972 Don Strock, qb

1981 Robert Brown, de

1983 Bruce Smith, dt

1984 Bruce Smith, dt

1986 Chris Kinzer, pk

1991 Eugene Chung, ot

1993 Jim Pyne, c

1995 Cornell Brown, de J.C. Price, dt

1996 Cornell Brown, de Billy Conaty, c

1997 Pierson Prioleau, rov

1998 Corey Moore, de Derek Smith, ot


1999 Corey Moore, de Michael Vick, qb John Engelberger, de Jamel Smith, lb Anthony Midget, cb

2000 André Davis, pr Matt Lehr, og Lee Suggs, tb Ben Taylor, lb

2001 Ben Taylor, lb Ronyell Whitaker, cb David Pugh, dt

Hokie All-Americans

SECOND- AND THIRD-TEAM ALL-AMERICANS



Carroll Dale



Chris Kinzer



J.C. Price



Pierson Prioleau



Derek Smith



Lee Suggs



Ben Taylor



Matt Lehr

Carroll Dale

E • 1958

2nd-team Associated Press

George Foussekis

DE • 1966

2nd-team Associated Press

Don Strock

QB • 1972

3rd-team Associated Press

Robert Brown

DE • 1981

2nd team-Newspaper Enterprise Association

Chris Kinzer

PK • 1986

2nd-team Associated Press 2nd-team United Press International

J.C. Price

DT • 1995

3rd-team Associated Press

Pierson Prioleau

ROV • 1997

3rd-team The Sporting News

Derek Smith

OT • 1998

3rd-team Football News

John Engelberger

DE • 1999

2nd-team Associated Press

Jamel Smith

LB • 1999

2nd-team Associated Press

Anthony Midget

CB 1999

3rd-team Sporting News

Matt Lehr

OG • 2000

2nd-team Walter Camp

Lee Suggs

TB • 2000

3rd-team Associated Press 3rd-team Football News

Ben Taylor

LB • 2000

3rd-team Associated Press

LB • 2001

2nd-team Associated Press 2nd-team *Football News* 3rd-team *Sporting News*

Ronyell Whitaker

CB • 2001

3rd-team Associated Press

David Pugh

DT • 2001

3rd-team Sporting News



George Foussekis



Don Strock



Robert Brown



John Engelberger



Jamel Smith



Anthony Midget



Ronyell Whitaker



David Pugh

Retired Football Jerseys

84 Carroll Dale

A native of Wise, Va., Carroll Dale entered Virginia Tech in 1956 as an offensive and defensive end. After seeing varsity action as a reserve in the first game of



the '56 season, Dale went on to start the remaining 39 games of his college career and became Tech's first bona fide All-American. As a junior in 1958, he was named the Southern Conference Player of the Year and won the Jacobs Blocking Trophy. In 1959, Dale was captain of the Tech team and earned first-team All-America honors from the Football Writers of America and the Newspaper Enterprise Association. He was named to The Associated Press second-team All-America squad in both 1958 and 1959. Dale led the Hokies in pass receiving each of his four seasons and finished his Tech career with 67 pass receptions for 1,195 yards and 15 touchdowns. He went on to a professional football career that lasted more than a decade and included a stint with the Green Bay Packers. During his time with the Packers, Dale started on three consecutive championship teams for legendary coach Vince Lombardi. Dale was inducted into the College Football Hall of Fame in South Bend, Ind., in 1987.

10 Frank Loria

Despite his 5-9, 175-pound frame, Frank Loria was one of the most tenacious football players ever to play for Virginia Tech. Loria, who started every game at safety from 1965-67, rapidly established himself as one of Tech's all-time greats with his uncanny ability to diagnose plays and pass patterns. He played every defensive play of his sophomore season. During his junior year, he helped the Hokies to the Liberty Bowl and earned first-team All-America honors from The Associated Press and the Football Writers Association. As a senior in 1967, Loria became Tech's first consensus All-American, making seven first-team All-America squads. He also was named a firstteam Academic All-American. Loria finished his Tech career with seven interceptions and still holds Tech records for most touchdowns on punt returns for a season (3) and career (4) and the best punt return average for a career (13.3 ypr). His 95-yard punt return for a touchdown against Miami in 1967 is still the longest in school history. After his playing career, Loria joined the coaching staff at Marshall University where he became the offensive coordinator. In 1970, at age 23, he died in an airplane tragedy that claimed the lives of the Marshall football team and staff. He was inducted into the College Football Hall of Fame on Dec. 7, 1999.

78 Bruce Smith

Known as "The Sack Man" of Virginia Tech football and hailed by thunderous roars of "BRUUUUUCE" during games at Lane Stadium, Bruce Smith



capped his sensational college career in 1984 as the most honored player in Hokie history at the time. As a Tech player, Smith had a career total of 71 tackles behind the line of scrimmage for losses totaling more than five times the length of a football field (504 yards). Smith had 46 career quarterback sacks, including 22 during his junior season in 1983 when he was named first-team All-America by Kodak (coaches) and the Newspaper Enterprise Association. In 1984, the Norfolk, Va., native won the Outland Trophy as America's top lineman and was a consensus All-American. Smith was the No. 1 player picked in the 1985 National Football League draft. During a 15-year career with the Buffalo Bills, he established himself as one of the greatest defensive players ever to play the game. Smith signed the Washington Redskins before the 2000 season and is still a force to reckon with in the NFL.

73 Jim Pyne

Center Jim Pyne became Virginia Tech's first unanimous All-American when he made all five major teams that were selected



in 1993. Pyne clinched the unanimous vote when he made The Associated Press team. He had already become the Hokies' third consensus All-American by making teams picked by the Football Writers of America, the Walter Camp Foundation, United Press International and the Coaches' Association for Kodak. In addition to All-America honors, Pyne was named winner of the Dudley Award as Virginia's Player of the Year. During his four seasons at Tech, he established himself as one of the Hokies' top linemen of all time, leading the charge for the 1993 team that rewrote the school record books for scoring and total offense. Pyne started 35 consecutive games and 41 of the 42 Tech games in which he played. He allowed just one quarterback sack by the man he was assigned to block during more than 2,700 career snaps. Pyne is heading into his ninth season as an NFL lineman.

The Outland Trophy

BRUCE SMITH WAS NAMED AMERICA'S TOP LINEMAN IN 1984

Bruce Smith, "The Sack Man" of Virginia Tech football, capped his sensational college career in 1984 by winning the Outland Trophy as America's top lineman.

The big announcement was made by Wilt Browning at a press luncheon in Tech's Bowman Room. Browning, a sports columnist of *The Greensboro Daily News* and a committee member of the Football Writers' Association of America, began by reading a long list of former Outland Trophy winners. He then said, "Add to that list today, the 1984 winner — Bruce Smith of Virginia Tech."

Smith, bright and articulate, was at his very best as he answered newsmen's questions that day.

What about the doubleteaming and triple-teaming he received from opposing blockers throughout his senior season?

"Oh, it didn't bother me that much," Smith replied. "I took it as a compliment. But it did upset my mother."

Reporting in *The Roanoke Times & World News*, Bill Brill wrote: "The human side of Smith was reflected at the news conference. Not many collegians feel comfortable behind a microphone, but Bruce not only handled himself with aplomb, he also demonstrated the qualities that make him a special person."

Browning explained how the nine-member Outland committee selected Smith as the nation's top lineman. The Greensboro writer said a factor that influenced his decision to vote for Smith was a release that quoted opposing coaches and players about the Hokie tackle. "The one thing though, that stuck in my mind was the statistic on his tackles for losses," Browning said. "In four years at Virginia Tech, he

accounted for losses totaling more than five times the length of a football field (504 yards). That's amazing."

Smith was a consensus All-American and was the first Virginian to win one of the national awards (including the Heisman and the Lombardi).



What Football People Were Saying About Bruce:

"Bruce Smith is a man eater. In my years in coaching college football, I don't remember a defensive lineman who is more difficult to block."

- Al Groh, Wake Forest coach

"There is no question that Bruce Smith is the premier pass rusher in college football."

- Don Nehlen, West Virginia coach

"Smith and I talked about my family, his family, world affairs, just about everything. We had plenty of time to get to know each other. He spent the afternoon with me. I've played against a lot of great defensive players and Smith has got to be one of the best, if not the best."


- Ben Bennett, Duke quarterback

"I've never seen anyone like Bruce Smith in college. He's the best pass rusher in my time."

- Wally English, Tulane coach

"Smith is a one-man wrecking crew."

— Billy Reed, The Louisville (Ky.) Courier-Journal



Outland Trophy winner Bruce Smith pressures the quarterback.

Lombardi & Nagurski





COREY MOORE WON TWO TOP TROPHIES IN 1999

When Corey Moore first came to the Virginia Tech campus, all people saw was a guy who had been labeled as "too small" his whole life. What they ended up getting was one of the best defensive ends to ever play the position in college football.

In his first year as a starter, he was named the BIG EAST Defensive Player of the Year after posting 13.5 sacks and 69 tackles. He followed that campaign up with a senior season people will be talking about for years to come. The Brownsville, Tenn., native recorded 17.0 sacks and 11 tackles for loss.

In three years on campus, Moore amassed 35.0 sacks for losses totalling 292 yards. He also left town as the most decorated player ever to put on the Hokie uniform. He won the 1999 Bronko Nagurski Award as college football's defensive player of the year. Moore also won the 1999 Lombardi Award as college football's lineman of the year. He became Tech's second-ever unanimous All-American, joining Jim Pyne. Moore won the Dudley Award as the top college player in Virginia, the BIG EAST Defensive Player of the Year award again and was selected as Football News' Defensive Player of the Year.

But through all of the awards and accolades, Moore always stayed humble, directing the spotlight toward his teammates.

"I'm very uncomfortable with all of the attention, but I don't want to be rude," Moore said. "I just think it's unfortunate that everyone wants to throw all the attention on me when the defensive line as a whole deserves the attention."

Moore will always be remembered as a terror on the

field and the exact opposite off the field.

"Corey Moore is a special player," Coach Frank Beamer said, "but more importantly, he is a great person."

At 6-foot, 225 pounds, Moore was constantly questioned about his size, but his heart and athleticism more than made up for that. Despite being double and even triple-teamed most of his senior year, Moore was a wrecking ball on the top-rated defense in America and helped lead the Hokies to their first 11-0 regular season.

What Football People Were Saying About Corey:

"Moore is everything he's built up to be ... We couldn't stop the guy. Good players like that will themselves in the fourth quarter to make big plays."

— Tommy Bowden, Clemson coach

"He has the speed of a cornerback. This is the fastest potential (NFL) speed linebacker I ever remember."

— Charlie Casserly, former general manager of the Washington Redskins

"I've seen no better. This guy is just unbelievable. This guy is Superman."

- Lee Corso, ESPN analyst

"He was almost on me as fast as I got the ball."

- Brandon Streeter, Clemson quarterback


Tech Sports Hall of Fame

The Virginia Tech Sports Hall of Fame was established in 1982 to honor and preserve the memory of athletes, coaches, administrators and staff members who have made outstanding contributions to athletics at the university. A total of 106 individuals have been inducted to the Tech Hall of Fame during special annual ceremonies held each fall. Following is a list of the inductees. Although many of the athletes competed in more than one sport, only their primary sport(s) is listed.

1982

Hunter Carpenter	Football
Carroll Dale	Football
Frank Loria	Football
C.P. Miles	Football, Coach,
	Administrator
Frank Moseley	Football Coach,
•	Administrator
Chris Smith	Basketball
1983	
	Danahall Oanah
G.F. (Red) Laird	
H.M. McEver	Football, Coach,
	Administrator
Johnny Oates	Baseball
Frank Peake	Football
George Preas	Football
acorge i reas	F00lbaii

Bob Schweickert Football





Safety Frank Loria was Tech's first consensus All-American and a charter member of the Tech Sports Hall of Fame.

1984

Allan Bristow	Basketball
Paul (Buddy) Dear	Baseball,
, ,,	Basketball
William (Monk) Younge	rFootball,
	Coach, Administrator

1985

Leo Burke	Football, Baseball
Tim Collins	Golf
Madison (Buzz) Nutter	Football
Don Strock	Football
John Wetzel	Basketball

1986

Harry Bushkar	Basketball, Basebal
Mel Henry	Football, Basketball,
	Baseball
George Parrish	Football, Basketball
Henry Redd	Football
	Football Coach
Howie Wright	Football, Baseball

Leo Burke played on the undefeated 1954 Tech football team and later went on to a Major League Baseball career.

1987

Dickie Beard	Football
Glen Combs	Basketball
Hank Crisp	Football
Ed Motley	Trainer
Sonny Utz	Football

1988

Tom Beasley	Football
Dr. Wilson Bell	Baseball
Brandon Glover	Wrestling
Mike Widger	Football

1989

George Foussekis	Football
Stuart Johnson	Track
Leland (Lee) Melear E	Basketball, Baseball
Herb Thomas	Football

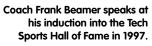
1990

Bob Ayersman	Basketball
Bill Buchanan	Tennis, Coach, Staff
Jack Burrows	Tennis
Dick Esleeck	Football, Coach
Jerry Gaines	Track
Bill Grossmann	Swimming
Ken Whitley	Football, Wrestling

Mac Banks	Football Basketball Football
William Grinus, Jr	Basketball Football, Baseball Football, Baseball Baseball Track Basketball
Lucy Hawk Banks	Tennis Basketball Basketball, Coach, Administrator

1994	
Milton Andes	Wrestling
Richard Bullock	Team Physician
Mike Johnson	
Neff McClary	Golf
Dale Solomon	
Ginny Lessman Stonick	
1995	
Waddey Harvey	Football
Tony Paige	
Louis P. Ripley	Team Surgeon
Bruce Smith	
Linda King Steel	Track
Frank Teske	Wrestling Coach
	-
1996	
Dick Arnold	Track
Dell Curry	Basketball
Connie Sellers	


George Smith Football





Administrator

Mike Johnson was an outstanding linebacker for the Hokies in the early 1980s.



1997	
Frank Beamer	BasketballFootball Football Baseball
1998 Robert Brown Berkeley (Berky) Cundif Don Divers	f Baseball

Berkeley (Berky) Cundiff	Baseball
Don Divers	Football
Loyd King	Basketball
Kenny Lewis	Football, Track

otball
rainer
Track
Track
etball

2000	
Mike Burnop	Football
Bimbo Coles	Basketball
Ken Edwards	Football
Ki Luczak	Football
Bobby Smith	Football
Lori McKee Taylor	. Cross Country, Track

2001	
Amy Byrne Feathers	Basketball
George Canale	Baseball
Don Oakes	Football
Ricky Scales	Football
Margaret Soulen Gilbert	Swimming
Sherman Vandevender	Wrestling

Hokie All-Stars

Blue-Gray All-Star Classic

Montgomery, Alabama

1939 H.W. Gosney

1954 Tom Petty, E

1954 George Preas, L

1954 Howie Wright, HB

1954 Frank Mosely, Coach

1955 Jack Prater, C

1958 Billy Holsclaw, QB

1959 Carroll Dale, SE

1963 Jake Adams, E

1964 Bob Schweickert, QB

1964 Sonny Utz, FB

1964 Jerry Claiborne, Coach

1967 Donald Thacker, DE

1969 Mike Widger, LB

1970 Jack Simcsak, P

1972 Mike Burnop, TE

1972 Don Strock, QB

1972 Craig Valentine, WR

1972 Charlie Coffey, Coach

1975 Phil Rogers, RB

1976 Tom Beasley, DL

1978 Gene Bunn, CB

1979 Kenny Lewis, RB

1979 Doug McDougald

1979 Bill Dooley, Coach

1982 Padro Phillips, DT

1983 Mike Johnson, LB

1983 Mike Shaw, TE

1983 Bill Dooley, Coach

1984 Ashley Lee, FS

1984 Jesse Penn. DE

1984 Bruce Smith, DE

1987 Carter Wiley, S


1989 Roger Brown, CB

1991 William Boatwright, OL


1991 Will Furrer, QB

1991 Frank Beamer, Coach

1992 Vaughn Hebron, RB



Vaughn Hebron played in the **Blue-Gray All Star Classic** following the 1992 season.



Derrius Monroe and Emmett Johnson at the 2002 Rotary Gridiron Classic in Orlando, Fla.

East-West Shrine Football Classic

Palo Alto, California

1967 Frank Loria, DB

1969 Jerry Green, OT

1980 Doug McDougald, DL

1994 Tyronne Drakeford, CB

1995 Ken Brown, OLB

1995 Antonio Freeman, WR

1998 Marcus Parker, FB

1998 Shawn Scales, WR

1999 Derek Smith, OT 2002 Ben Taylor, LB

2002 David Pugh, DT

Rotary Gridiron Classic

Orlando, Florida

1999 Loren Johnson, CB 1999 Pierson Prioleau, S

2000 Carl Bradley, DT

2000 Anthony Midget, CB/S 2000 Jamel Smith, LB

2002 Chad Beasley, DT

2002 Derrius Monroe, DE

2002 Emmett Johnson, WR

Hula Bowl Maui All-Star **Football Classic**

Honolulu, Hawaii

1968 Frank Loria, DB

1973 Don Strock, QB

1982 Robert Brown, DE

1992 Eugene Chung, OG

1992 Damian Russell, FS

1994 Jim Pyne, OL

1995 Ken Brown, LB

1998 Ken Oxendine, RB

1998 Shawn Scales, WR

1999 Pierson Prioleau, S

2000 Jimmy Kibble, P/PK

2001 Matt Lehr, OG

2001 Dave Kadela, OT

2001 Frank Beamer, Coach

Senior Bowl

Mobile, Alabama

1956 Jim Locke, T

1960 Carroll Dale, E

1961 Allen Whittier, T

1961 Mike Zeno, G

1964 Jake Adams, E

1965 Bob Schweickert, B

1965 Sonny Utz, B

1968 Ken Barefoot, E

1985 Joe Jones, TE

1992 Eugene Chung, OL

1992 John Granby, DB

1992 Will Furrer, QB

1992 Damian Russell, DB 1994 Tyronne Drakeford, DB

1994 Jim Pyne, OL

1995 Antonio Freeman, WR

1996 J.C. Price, DL

1997 Cornell Brown, DL

1997 Jim Druckenmiller, QB

1997 Torrian Grav. DB

1997 Jav Hagood, OL

1998 Todd Washington, OL

1999 Derek Smith, OL

2000 Shayne Graham, PK

2000 Corey Moore, DE

2000 Nathaniel Williams, DT 2001 Cory Bird, DB

All-Southern Conference Honors

Virginia Tech's All-Southern Conference football players from 1933-1964:

1933 — Red Negri, end; Al Casey, back

1934 — Dave Thomas, end

1935 — Herman "Foots" Dickerson, fullback

1946 — John Maskas, tackle

1951 — Second team: Ki Luczak, center

1952 — Second team: Buzz Nutter, linebacker

1953 — Second team: George Preas, tackle; Harold Grizzard, guard 1954 — First team: Tom Petty, end; George Preas, tackle; Dickie Beard, back;

Second team: Howie Wright, back

First team: Jim Locke, guard; Jack Prater, center;

Second team: Grover Jones, end; Dickie Beard, back

First team: Jimmy Lugar, back;

Second team: Grover Jones, end; John Hall, center; Bobby Wolfenden, back

1957 — Second team: Carroll Dale, end; Jim Burks, tackle; Corbin Bailey, back

1958 — First team: Carroll Dale, end; Billy Holsclaw, back;

Second team: Jim Burks, tackle; Nick Mihalas, center

1959 — First team: Carroll Dale, end; Mike Zeno, guard; Alger Pugh, back;

Second team: Bernie Vishneski, tackle

First team: Allen Whittier, tackle; Mike Zeno, guard;

Second team: Don Oakes, tackle; Warren Price, back

1961 — First team: Gene Breen, tackle: Second team: Joe Moss, tackle; Warren Price, back

1962 — First team: Newt Green, guard:

Second team: Kyle Albright, end

1963 — First team: Gene Breen, tackle; Newt Green, guard; Bob Schweickert, back;

Sonny Utz, back; Second team: Tommy Marvin, end

1964 — First team: Tommy Marvin, end; Bob Schweickert, back; Sonny Utz, back; Second team: Ken Whitley, linebacker

Varsity Lettermen

TECH'S FOOTBALL MONOGRAM WINNERS SINCE 1932

Bennett, Bill 1949

Bennett, Kevin 1989

Bertovich, Tony 1971

Berish, Jason 1995-96

Bianchin, Mike 1993-95

Bigelow, Jud 1964, 67 Bird, Cory 1997-00

Α

Abraham, Jack 1969-71 Adams, Jim 1946-47 Adams, Jake 1961-63 Adams, Paul 1972, 74-76 Adibi. Nathaniel 2000-01 Agee, Peery 1983-84 Agemy, Jamel 1984-87 Aguilar, Art 1968 Albright, Kyle 1961-63 Albrittain, Chris 1977-78 Alexander, Kirk 1989-92 Allen, Bob 1952-53 Allen, Bobby 1979-81 Ambers, Andy 1984-86 Amos, Mike 1988 Anders, Cliff 1997-99 Anderson, Van 1939-41 Anderson, Billy 1952-54 Anderson, Lars 1980 Andreadis, Chris 1996 Arbaugh, Mike 1973-74, 76 Arians, Bruce 1972-74 Arrington, Marvin 1990-92 Arthur, Richard 1973 Ashworth, Fred 1942 Ausbrooks, Dwight 1983-85 Austin, Larry 1998-01


В

Baaqee, Mikal 2001 Babb, Billy 1962-63 Babione, Dale 1975-77 Bailey, Corbin 1956-57 Bailey, Darryl 1962-64 Bailey, Dave 1968-70 Bailey, Jeff 1977-80 Bailey, Leslie 1986-89 Bailey, Ricky 1983 Ballance, Jeff 1984-86 Ballard, Frank 1945-47 Banks. Antonio 1993-96 Banks, Jim 1976 Banks, Mac 1934-36 Barber, J.B. 1971-73 Barbour, Billy 1942, 46-47 Barefoot, Ken 1965-67 Barefoot, Ken Jr. 1987-88 Barile, Ray 1959-61 Barnes, Mitcheal 1974-76 Barnette, Clyde 1958 Barns, Clinton 1945 Baron, Jim 1994-95 Barry, Chris 1990-93 Barton, Bill 1968 Bartrug, Ed 1957-59 Basham, Bernard 1990-93 Bass, Trenton 1992-94 Baucia, Chris 1988-90 Baylor, Brad 1996-97 Beamer, Frank 1966-68 Beamer, Shane 1996-99 Beard, Dickie 1952-55 Beard, Ralph 1945-46, 48-49 Bearekman, Larry 1972-74 Beasley. Chad 1998-01 Beasley, Ray 1946-48 Beasley, Tom 1973-76 Becton, Desmar 1983-85 Behl. Dennis 1980 Belcher, A.H. 1940, 42 Belcher, Gippy 1976-78 Belcher, J.R. 1937-38 Bell, John 1972-74



Eric Chapman

Birtsch, Greg 1974, 76-78 Blackburn, Preston 1967-69 Blacken, Malcolm 1985-88 Blackmon, Tony 1979 Blandford, Mason 1941-42 Blankenship, Bo 1985-86 Blankenship, Charlie 1959 Blankenship, Herb 1954 Bledsoe, Brent 1973-74 Bloomer, Joe 1962, 64 Blueford, Morris 1973-75 Blunt, Larry 1973-76 Boatwright, William 1988-91 Bobbitte, Gerald 1961-62 Bocko, Steve 1967-69 Boitnott, Tim 1987-89 Bolton, Jeff 1979-81 Bond, Bob 1971 Booth, Don 1952-53 Booth, Jack 1973 Borden, Karl 1987-90 Borden, Mike 1979-80 Bosiack, Tim 1969-71 Boswell, I.W. 1939 Botnick, Benny 1932, 34 Bowe, Nigel 1982-84 Bowen, Rich 1995 Bowles, Floyd Jr. 1945-47 Bowling, Andy 1964-66 Bowling, Herb 1961 Bowser, Franklin 2000 Boyle, Dean 1950-51 Bradley, Carl 1996-99 Bradley, Frank 1951 Bradley, Henry 1974-77 Bradley, Nate 1987 Bradshaw, Bill 1935 Brammer, Mike 1974 Branch, Tyrone 1984 Breen, Gene 1961-63 Breheny, Chris 1992-93 Bria, Sammy 1969-71 Briggs, Wayne 2000-01 Brilliant, Ricky 1979 Brinkley, Ed 1956-58 Briscoe, Mark 1987-88 Britts, Bill 1979 Brooks, Greg 1982-85 Brown, Cornell 1993-96 Brown, Frank 1952-55 Brown, Geoff 1980-82 Brown, Glenn 1972 Brown, Ken 1991-94 Brown, Ralph 1987-88, 90




Ken Barefoot

Brown, Robert 1980-81 Brown, Roger 1986-89 Brown, Todd 1989-90 Brown, Wilson 1935-36 Browne, Wally 1979-82 Brownell, Jud 1967-68 Bruce, Donnie 1964-66 Bruce, George 1987 Bruce, Maynard 1946-47 Bryant, Phil 1988-91 Bryant, Tommy 1951 Bryson, Jimmy 1989-90 Buchanan, G.S. 1939 Buckland, Jason 1998 Buie, Chris 2000 Bulheller, Eddie 1964-66 Bunn. Gene 1976-78 Burke, John 1990-93 Burke, Leo 1952-55 Burks, Jim 1956-58 Burleigh, Bryan 1982-84 Burleson, Hayes 1954-55 Burnell, Keith 2000-01 Burnette, Gene 1950 Burnop, Mike 1970-72 Burns, Tommy 1945-46, 48 Burns, Vinnie 2001 Bush, Rickey 1974 Buskirk, Blair 1974-76 Butler, Tee 1999-00 Byrd, Ken 1957-59 Byrd, Melendez 1989-92

Cahill, Mike 1962-63 Callison, Mike 1975

Camaioni, Alex 1962-63 Cameron, Archie 1937-38 Camp. Cass 1979-81 Camp, Don 1954 Campbell, Bo 1989-92 Campbell, Bryan 1988-91 Campbell, David 1998 Campbell, Johnny 1950 Cannaday, Mike 1980-81 Cannon, Steve 1975-76 Capps, Larry 1974-76 Carpenito, Pat 1955-57 Carpenito, Tommy 1970-72 Carpenter, Buck 1934-35 Carpenter, Keion 1995-98 Carter, Derek 1981-84 Carter. Derek 1997-00 Carter, Eddie 1967-68 Cartwright, Matt 1970 Cartwright, Pete 1962 Cary, Phil 1962-63 Casey, Al 1932-33 Casey, Rickie 1975 Casey, Steve 1978-81 Casto, Ron 1948-50 Chambers, Coy 1946-47, 49 Chamblee, Al 1987-90 Chapman, Erik 1986-87 Charlton, Leroy 1992, 94 Charlton, Ike 1997-99 Chasen, Irvin 1941-42 Chung, Eugene 1988-91 Church, Joe 1948-50 Churchill, Bob 1962, 64 Clapp, Mike 1986 Clark, Al 1995-98



Bill Ellenbogen

Clark, Daniel 1942 Clark, Gerald 1939-41 Clarke, Jake 1980-83 Cobb. Freddie 1966 Cobb, Lamar 2000-01 Cockrell, Randy 1986-89 Cogan, Dennis 1971 Colas, Cols 2000-01 Coleman, Hank 1992-95 Coleman, Jim 1938-40 Coleman, Rainer 1984-85 Coles, Roscoe 1974-77 Colley, Robbie 1992-94 Collis, Chris 1969 Collum, Pete 1947-49 Colobro, Nick 1970-72 Comer, Glen 1977 Conaty, Billy 1993-96 Conlin, Jon 1970 Connor, Bobby 1955-57 Constantinides, George 1966-68 Conway, Travis 2001 Cook, Rusty 1983 Cooke, Donnie 1969-70 Cooke, Jack 1946-47 Cooper, Chad 2001 Cooper, Tom 1974-76 Copeland, Otis 1982-83 Copenhaver, Jim 1933-34 Cosh, Chris 1977-79 Cothran, Bo 1987-88 Courtney, Chris 1973 Cowan, Howard 1950 Cowne, John 1980-83 Cox, David 1983-85 Cox, Joe 1962 Cox, Rod 1969-70 Cox, Mark 1982-85 Cox. Mike 1992 Coyner, Doug 1971 Crabtree, Bob 1959-60 Cramer, Bryson 1977

Cranwell, Billy 1954-55, 57 Cranwell, Dickie 1963-64 Crawford, James 1996 Crawford, Michael 2000-01 Creasey, Skip 1973-74 Creekmore, Larry 1967-69 Creger, Doug 1952-53 Cregger, Pete 1935-37 Crigger, Dee 1967-69 Crittenden, Ray 1992 Cruickshank, Bobby 1954-56 Cruise, Scott 1983-85 Cuba, Chuck 1954-55 Culicerto, Phil 1982 Cullen, Nick 1987-90 Culpepper, Clarence 1965-67 Cupp, Danny 1966, 68 Cure, Allen 1974-75 Cyrus, Chris 1997-99

Culpepper, Clarence 1965-67
Cupp, Danny 1966, 68
Cure, Allen 1974-75
Cyrus, Chris 1997-99

Dick, Kevin 1973-75
Dickerson, Herman 1934-36
DiNapoli, Gennaro 1994-97
Divers, Don 1954-56

Otis Copeland

Dale, Carroll 1956-59 Daley, Bill 1954-56 Dalzell, Tom 1954, 56 Daniels, Greg 1988-91 Daniels, Mike 2001 Daniels, Sam 1992 Daniels, Vince 1984 Darnell, W.T. 1937 Davidson, Bloice 1958-59, 61 Davidson, Ron 1966-68 Davie, Jim 1983-86 Davis, André 1998-01 Davis, Anthony 1999-01 Davis, Don 1990-92 Davis. Ernie 1986-89 Davis, George 1949 Davis, Jim 2000-01 Davis, Junior 1936-37 Davis. Paul 1979-80 Davis, Robert 1990 Davis, Ron, 1973-75 Davis, Rondal 1974-76 Davis, William 1941-42 Dawson, Scott 1966-67 Dawyot, Pete 1967-69 Dean, Johnny 1951-54 Dedo, Damon 1965-67 DeHart, David 1975-77 DelRicco, George 1992-95 DelViscio, Nick 1968-70 DeMarr, Buddy 1970-71 DeMasi, Steve 1999-01 DeMuro, Phil 1937-39 Denardo, Bruce 1970 Denardo, Pat 1947-48 DePoy, James 1990-92 DeShazo, Dick 1946-47 DeShazo, Maurice 1992-94 Devlin, W.H. 1937-38

Dabbs, Bobby 1971-72

Dahl, Jeff 1979-81

Dobbins, John 1970-72 Dodge, Ben 1934-35 Dodson, Dennis 1971-73 Dodson, George 1973 Dolphin, Dave 1975-76, 78 Donahue, Mike 1999-00 Donnelly, Sean 1985-87 Dotson, William 1990-91 Doty, Jeff 1991 Dove. Mitch 1986, 88 Dovel, Scott 1978-81 Doxey, Lloyd 1935-37 Dozier, Vernon 1993-94 Drakeford, Tyronne 1990-93 Drew, Greg 1986-87 Drinkard, John 1977-79 Druckenmiller, Jim 1993-96 Dudley, Tim 1985 Dunn, Jon 2001 Dutton, Hubert 1947-49

Eakin, Lowell 1980 Easlick, Doug 2001 Eastman, Frank 1957, 59 Ebert, Dave 1954-56 Eddy, Danny 1987-89 Edison, Pedro 1996 Edmond, Tyron 1995-98 Edmonds, Brian 1993-96 Edmonds, Johnnie 1980 Edwards, Billy 1963-65 Edwards, Danny 1995 Edwards, Ken 1967-69 Edwards, Lacy 1962-64 Edwards, Randall 1961 Edwards, Tommy 1993-94 Ellenbogen, Bill 1971-72 Ellison, M.L. 1938-39 Ellison, Shelly 1996-97 Ellsworth, Steve 1983-86 Engelberger, John 1996-99 England, Ray 1955-57 Engle, Paul 1976-78

English, Red 1932-33

Evans, George 1979-82

Everett, David 1985-87

Fallen, Larry 1977-78 Farmer, Dave 1965-66 Farmer, John 1961 Farr, Jim 1958-60 Faulkner, Mike 1975-76, 78-79 Felber, Matt 2001 Ferguson, Jarrett 1998-01 Ferguson, Lorenzo 1997-98 Ferrell, William 1992-94 Fisher, Bud 1948-50 Fisher, Gene 1965-67 Fittro, Louis 1934-35 Fitts, Ray 1982-85 Fitzgerald, John 1980-82 Fitzgerald, Kelly 1989 Fitzgerald, Mickey 1976-79 FitzHugh, John 1985-87 Fixx, Jimmy 1938 Fleenor, Glen 1953 Flowers, William 1996 Foltz, Joe 1942

Foran, Jay 1990 Forbes, Charles 1945 Ford, Gillett 1979-82 Forrest, Chris 1985 Forrest, Jamie 1997 Foster, Moses 1974-76 Foussekis, George 1965-67 Fox, Bill 1977 Fox, Rich 1986-89 Francisco. Tommy 1964-66 Frank, Ron 1962-63 Franklin, Milton 1982, 84 Frazee, Barry 1956-57 Frederick, Eustace 1950-51 Freeman, Antonio 1991-94 Freund, Scott 1991 Frontain, Ken 1982-83 Frulla, Bob 1984-86 Fry, Hannon 1980-81 Fry, Keener 1980 Fuerst, Gary 1977 Fuller, Nelson 1941-42, 46 Fuller, Vincent 2001 Furrer, Will 1988-91

G

Gaines, Jerry 1971 Gallagher, Jack 1941-42, 46 Galloway, Steve 1972-73, 75 Gambone, John 1978-80 Garber, Barry 1972-74 Garcia, Sal 1964-66 Garland, Roger 1990-91 Gates, Chester 1951 Gaugler, Jim 1936,38 German, Bob 1969-71 Giacolone. Mike 1979-82 Gibson, Jacob 2001 Gibson, Keith 1973-76 Gildersleeve, Marcus 1996-98 Gillespie, Dave 1961-62 Gilley, Richard 1948-50 Glatthorn, Bruce 1969-71 Glick. Chris 1994 Good, Rodney 1986-87 Goode, Dick 1961 Goodman, Richard 1948-49 Goodwin, John 1976 Gordon, Leon 1981-84 Gosney, H.W. 1938-39 Gowin, Will 1987-88 Graham. Shavne 1996-99 Granby, John 1987-89, 91 Grantham, Todd 1985-88 Grantz, Shon 1989 Graves, Preston 1939-40 Gray, Keith 1994 Gray, Torrian 1993-96 Grayson, Shawn 1990, 92 Green, Dave 1961-63 Green, Eric 2000-01 Green, Jerry 1967-69 Green, Larry 1993-95, 97 Green, Newt 1961-63 Greenwood, Todd 1982-85 Gregory, Bob 1962 Griffith, Bob 1965-67 Grinus, Bill 1932 Grizzard, Harold 1951-53 Groom, Tommy 1964-66

Grove, Jake 2000-01 Grube, Chad 1989-90 Gwaltney, Dwayne 1984-86

Hackbirth, David 1989-90 Hagood, Jay 1993-96 Hair, Tally 1994 Hairston, Kerwin 1996-97 Hale. Steve 1985-88 Hall, Bus 1932 Hall, DeAngelo 2001 Hall, George 1968-70 Hall, John 1954-56 Hall, Ricky 1979 Hall, Ricky 1998-99 Hall, Tom 1986-88 Halstead, David 1972-73 Hamilton, J.L. 1945 Hamlin, Jared 1992-94 Handy, Ken 1996-98 Hanly, Les 1963-65 Hansrote, Larry 1949-50 Hardee, Billy (Jr.) 1973-75 Hardee, Billy (III) 2000-01 Haren, Jim 1952-54 Hargrove, Frank 1949-50 Hargrove, James 1989-91 Harman, Rick 1974-75 Harris, Alan 1982, 84-85 Harris, Bob 1958, 60 Harris, Walt 1960 Harrison, Angelo 1995-98 Hartman, Tom 1982-84 Hartzog, Jeff 2000 Harvey, Waddey 1966-68 Hawkes, Michael 1996-99 Hawkins, Cullen 1996-97, 99-00 Hawkins, Ron 1961 Hawkins, Scott 1969, 71 Hawkins, Tommy 1962-63 Hayes, Eric 1984-85 Havnes, Jeff 1965-67 Hazzard, Noland 1982-85 Heath, George 1973-76 Hebron, Vaughn 1989-92 Hedrick, Jim 1954, 56 Hegamyer, William 1945, 48 Heizer, Jim 1972-73 Heizer, Mike 1975-77 Henderson, Bert 1967-69 Henderson, Chris 1986-88 Henderson, John 1938-41 Henley, Stacy 1991-94 Henry, Kent 1971-73 Henry, Mel 1935-37 Henry, Pat 1958-59 Herb. Charlie 1950, 52-53 Herdman, Darwin 1987-90 Herndon, John 1954-55, 57 Herndon, Larry 1973 Hess, Bob 1945-47 Hewitt, Wayne 1964 Hickam, Jim 1962-63 Hicks, Philip 1999 Hildebrand, Bill 1969 Hiler, Dick 1950 Hill, Danny 1976-79 Hill, Mike 1981-82 Hill. Robert 1980 Hill. Scott 1986-89 Hilman, J.B. 1951 Hines, Charlie 1959-61 Hite, Billy 1979-82 Hite, Gene 1932 Hobbs, Fran 1950 Hodges, G.D. 1942 Hodges, Mike 1990-92 Hodgson, Andy 1950 Hoestine, G.W. 1933 Hoffmann, Joe 1942, 46 Holbrook, Gerald 1960-61 Holbrook, Wynston 1962 Holland, Jeff 1993-95 Holloway, Stephan 1989-91 Holmes, Jermaine 1992, 94-95 Holsclaw, Billy 1956-58 Holsclaw, Duncan 1932-34 Holsclaw, Duncan 1957-58, 60 Holsinger, Ron 1969-71 Holt. Chris 1990-92 Holway, Dickie 1976-78 Hopkins, Archie 1988-90 Hopkins, Oren 1946-49 Horoszko, Pete 1971-73 Hosp, Bob 1969




Wayne Latimer

Houff, Tony 1974-76 House, Bill 1969-71 Houseright, Bill 1973-77 Houseright, Bill Jr. 1995 Houseright, Jake 1998-01 Howard, Harry 1934 Howell, Terrence 1982-85 Hromyak, Andy 1971-72 Hudson, Rankin 1938-40 Hudson, Robby 1992 Huff, Dick 1949 Huffman, Richard 1932-34 Hughes, Mike 1977-78 Hughes, Tom 1951-53 Hummel, Scott 1990 Humphries, Wayne 1968-69 Hunsucker, Jeff 1971 Hunt, Steven 1996-99 Hunter, Ben 1959 Hunter, Eddie 1983-86 Hurd, Caleb 1996-99 Hurd. Scott 1975-76 Hvozdovic, Mike 1962-64

Ilardo, Leno 1982 Immel, Hank 1968 Inge, Jerry 1973-75 Ingles, Bud 1935-36 Irby, Korey 1994-97 Ittner, Jack 1946-49 Ivanac, John 1969-70

Jackson, Pete 1980-81 Jackson, Robby 1983-85 Jackson, T.J. 2000-01 Jackson, Waverly 1993-96 Jacobsen, Steve 1977, 80-81 Jamerson, Bill 1954-55 Jamerson, Phil 1980 James, Bill 1940-42 Jamison, Randy 1982, 85-86 Jeffries, Jon 1987-88, 91 Jennings, Bryan 1993-96 Joe, Tony 1996 Johns, Eddie, 1969-71 Johnson, Emmett 1998-01 Johnson, Erick 1964-66 Johnson, James 1977-78 Johnson, Loren 1995-98 Johnson, Mark 1981, 83-85 Johnson, Mike 1980-83 Johnson, Richard 2001 Johnson, Robert 1946 Johnson, Stacy 1985-86 Johnson, Steve 1984-87 Johnson, Stud 1941-42 Johnson, Ted 1942, 46 Johnson, Vincent 1981-84 Jones, Brad 1989-90 Jones, Calvert 1992 Jones, Dave 1934-36 Jones, Earnie 1984-87 Jones, Grover 1954-56 Jones, Jerry 1983 Jones, Jock 1987-89 Jones, Joe 1980, 82-84 Jones, Kevin 2001

Jones, Lynn 1962-64



Billy Holsclaw

Jones, Scott 1990-93 Jones, Victor 1984-87 Joseph, Bernard 1983 Joyce, Eddie 1973 Judy, Ben 1940-42

Kadela, Dave 1998-00 Kapp, Anthony 1995 Karlsen, Bob 1970-72 Kassem, Shakeep 1950 Kautz, J.R. 1945 Keatley, Chip 1976-78 Keeffe, Kevin 1984-87 Keeton, Bunky 1950 Keiffer, Ed 1981-83 Keister, Ken 2000-01 Kelly, Dickie 1963-64 Kendrick, André 1997-00 Kenley, Mike 1977-78 Kennedy, Tony 1989-92 Kennedy, W.P. 1935 Kerfoot, Billy 1952-54 Kern. Dick 1939-41 Kernan, Charlie 1948-50 Keyes, Howard 1972 Keys, Greg 1981, 83-84 Kibble, Jimmy 1996-99 Kidd, Randolph 1987 Kilpatrick, Baird 1988 Kincaid, Al 1967-69 King, Billy 1975-76 King, Brad 1988 King, Chad 1991-92 King, Eric 1978-80 King, E.S. 1937-38 King, Julian 1951-53 Kinzer, Chris 1985-88 Kitts, Jimmy Jr. 1947, 49 Knight, DeWayne 1990-93 Knupp, Kent 1976-78 Kocicka, Mike 1997 Koel, Treg 1992-93 Kosco, Joe 1950 Kovac, Mike 1978-80 Kraynak, Ed 1950 Krebs, Chris 1998-01

Kreiter, Vic 1962-64 Kritsky, Thor 1980-82 Kroehling, J.H. 1946-47 Kuhn, Richard 1949-50 Kujawa, Anthony 1941 Kushner, Larry 1968-70 Kwiatkowski, Frank 1950-52

Lagana, Lou 1970 Lallis, Jason 2001 Lambert, Ken 1974 Lambo, Anthony 1997-00 Lamie. David 1975-78 Landrum, Ken 1991-94 Larsen, Atle 1994-95 LaRue, Don 1977-79 Lassiter, Greg 1989-92 Lathan, Kevin 1985-86 Latimer. Wavne 1973-75 Latina, John 1976-78 Laury, Dennis 1979-81 Law, Rick 1974 Lawler, Tim 1948-50 Lawlor, Bob 1972 Lawrence, Cyrus 1979-82 Lawrence, Paul 1973 Lawson, Bob 1939-41 Lawson, Chip 1973 Lawson, Frank 1942 Lawson, Leland 1957 Layne, Aaron 1996 Ledbetter, Joe 1985, 87 Lee, Ashley 1980-81, 83-84 Leeson, Billy 1982-84 Lehr, Matt 1998-00 Leland, Harry 1963 Lemmert, Bruce 1972-73 Leonard, Carl 1946-48 Lewis, Ed 1977-78 Lewis, Kenny 1977-79 Lewis, Kevin 2000 Lewis, Lawrence 1992-95 Lindon, Ronnie 1966 Lindsey, K.T. 1933 Linson, Billy 1972 Little, Allen 1982-84

Locke, Jim 1954-55
Longerbeam, Dickie 1965, 67-68
LoPresti, Mike 1988
Loria, Frank 1965-67
Lowery, Curt 1973-76
Lucas, Sean 1986, 88-89
Luczak, Ki 1949-51
Ludd, Danny 1973
Ludlow, John 1979-82
Lugar, Jimmy 1956-57
Luongo, Len 1967-68
Luraschi, Ron 1977-81
Luttrell, Bob 1951-54

M

Maccaroni, Warren 1960-61 Maguigan, Ron 1970-72 Maguigan, Steve 1970 Majcher, Stanley 1945 Maksanty, Dick 1971 Malone, Chris 1992-95 Mangum, Bob 1957 Mann, Tim 1984 Manning, Brandon 2001 Marchant, Joe 1998, 2000 Marsingill, Luke 1974 Martin, Bobby 1986-89 Martin. Charlie 1972-74 Martin, Kevin 1992-94 Marvel, David 1980-83 Marvin, Tommy 1962-63 Maskas, John 1941-42, 46 Massie, Ray 1960-61 Mast, Howard 1937 Matheny, Chris 1987, 89 Matijevich, Rich 1969-71 Maxwell, John 1967-68 Mays. Eugene 1992 Mazzetta, Jared 2001 McCadam, Kevin 2000-01 McCall, Brian 1986-89 McCann, Randy 1971-73 McCarter, Keith 1973-76 McClaugherty, C.A. 1941-42 McClung, Marcus 1990-93 McClure, Roger 1940-42 McCoy, Bob 1956 McCoy, Lynn 1973-74 McCraw, Cordell 1947 McDaniel, Bruce 1973-75 McDonald, Carl 1977-80 McDougald, Doug 1976-79 McGinley, Ray 1973 McGinnis, Bill 1960 McGlothlin, Dave 1976 McGuigan, Ron 1964-66 McIntire, J.A. 1932-33 McKee, Tony 1979-82 McMahon, Damien 1991-94 Mead, Matt 1977-79 Meade. Todd 1989-91 Meehan, Kevin 1969-71 Mehr, Tom 1981, 83-85 Mengulas, Gus 1942, 46-47 Meriwether, Otey Jr. 1947-49 Messamore, Claude 1965 Methfessel, Bucky 1977-80 Meyer, Dave 1998-00 Mickel, Marcus 1988-91 Midget, Anthony 1996-99



Rick Razzano

Mihalas, Nick 1956-58 Mikulski, Tim 1968-70 Mikus, Tom 1973 Miles. Shaine 1993-96 Miley, Rick 1979-82 Miller, Al 1937-38 Miller, Andy 1991-94 Miller, Barry 1974-77 Miller, James 2001 Miller, Milt 1966-67 Mills, Ray 1932-33 Minichan, John 1960 Mitchem, Steve 1985-88 Mitchess, Gary 1952 Mollerup, Jon 2001 Mollo, Richard 1964, 66-67 Monroe, Derrius 1998-99, 01 Moody, John 1952-53, 56-57 Moon. Russ 1956-57 Moon, Wayne, 1975 Mooney, Dan 1965-67 Moore, Corey 1997-99 Morgan, Charlie 1932-33 Morgan, Tim 1989 Moronta, Horacio 1985-86, 88 Morrell, Matt 1993-94 Morrison, Tony 1994-96 Moss. Andrew 1990 Moss, Bill 1992 Moss, Joe 1958-59, 61 Moyer, Keith 1994 Mullinax, Greg 1973-75 Mullins, Bubba 1980-81 Murphy, John 1932-33 Murray, R.P. 1935-37 Mutter, Wayne 1978-81 Myers, Billy 1984-87

N

Nash, Joe 1992 Neal, Jay 1974-75 Neal, Lewis 1976-77 Neel, Eddie 1985-87

Myers, Greg 1998-99

Neel, Roger 1948-50 Negri, Red 1932-33 Nelson, Anthony 2001 Nelson, Clarence 1982-84 Nelson, Jomo 1995-96 Nelson, Paul 1983-86 Neve, Kyle 1982 Newsome, Myron 1995-96 Nihipali, Daniel 1999 Noel, Grant 2001 Norment, James 1942 Novell, Charles 1977-78 Nutter, Buzz 1950-52 Nuttycombe, Chuck 1975-76

0

O'Brien, Tommy 1958
O'Neale, M.L. 1936
Oakes, Don 1958-60
Ochs, Norman 1933-34
Oliver, Frank 1938
Olson, Hilmer 1956
Onhaizer, Jerry 1977
Onderko, Joe 1951
Orr, Ross 1945-48
Osborne, Danny 1993-94
Otey, Eddie 1980-81
Ottaway, Jim 1934
Owens, Bobby 1964-65
Owens, Luke 1999-01
Oxendine, Ken 1994-97

P

Pack, Anthony 1988-91 Page, Darrell 1962-64 Page, Taron 1988 Paige, Tony 1980-83 Paine, Jim 1959-60 Palmer, Benny 1932 Pannell, Jerome 1977-80 Parham, Terrell 1999, 01 Parker, Marcus 1994-97 Parker, Nate 1978-79 Parks, Tom 1968-69 Peery, Larry 1987-88 Pegues, Lamont 1997-98 Pendleton, Rusty 1989-92 Penn. Jesse 1982-84 Perdue, Chuck 1972-75 Perry, Buddy 1959-61 Perry, Joe 1986 Petrovich, Jim 1992-93 Petty, Doug 1951 Petty, Tom 1951-54 Philbrick, Steve 1973-75 Phillips, Padro 1979-82 Philpot, Larry 1962-63 Pierce, Frank 1936-38 Pigninelli, Jim 1968-70 Piland, O.G. 1934-36 Piland, Rick 1966-68 Pile. Willie 2000-01 Piniella, Derek 1998-99 Pitts, Dave 1938-39 Plank, Stuart 1983, 85 Poindexter, Mark 1990-92 Polascik, John 1983 Polito, Jim 1970-72 Popp, Rick 1973 Porterfield, Bill 1932-33 Powers, Sonny 1938 Prater, Jack 1951, 54-55 Preas, George 1951-54 Preston, Jerome 1989-92 Preston, P.J. 1990-92 Price, J.C. 1992-95 Price. Warren 1960-61 Prioleau, Pierson 1995-98 Provitt, Deon 2000-01 Pruett, Art 1959-61 Pryor, John 1983 Pugh, Alger 1957-59 Pugh, David 1998-01 Purdham, Rob 1979-81 Pyne, Jim 1990-93

Pasi, Steve 1973

Patterson, Danny 1973

Pavlik, Skip 1988-89

Peak, Bob 1961-62

Payne, Greg 1974, 76

Patterson, James 1982-83

Patterson, Stuart 1974-76

Pearce, Horace Jr. 1942, 46-47

Peaslee, Robert 2000-01

Peduzzi. Chris 1992-94

Q

Quinn, Jimmy 1969-71

K

Raible, John 1964-66
Rand, Erving 1947
Randall, Bryan 2001
Randall, Jim 1952-53, 57
Ransome, Frank 1946
Rapone, Nick 1974, 77-78
Rash, Wayne 1965
Ratcliffe, Barney 1972
Ratliff, Jay 1945, 48-50
Raugh, Ronnie 1950
Razzano, Rick 1974-77
Reaves, Brian 1990-92
Reba, Jim 1966
Redding, Josh 1997-00

Reed, Channing 2000-01 Reel, Donnie 1971-72 Rehme, John 1989-91 Remley, Brian 1997 Renner, Bill 1979-82 Reynolds, L.S. 1934-35 Reynolds, Tom 1971-73 Rhodes, Leon 1981-83 Rice, Scott 1986-88, 90 Richards, Jimmy 1965-67 Richards, Tom 1952, 54-55 Richardson, Myron 1986-89 Rider, Scott 1983-85 Ringer, Dick 1958 Ripley, Paul 1967-68 Ritz, John 1981-83 Rivers, John 1990-92 Roane, Morgan 1983-86 Roberts, George 1976-77 Roberts, Jeff 1986-88 Roberts, Steve 1993 Robinette, Roy 1950 Robinson, James 1980-83 Robinson, Vegas 2001 Robison, Arthur 1935-37 Robison, Carl 1933 Rodgers, Burt Mack 1962-63 Rogers, Mickey 1977-79 Rogers, Phil 1973-75 Romagnoli, Mike 1977-78 Romero, Tony 1986-87 Rosenbaum, Dick 1950 Roy, Mike 1976 Rucker, John 1941-42 Rudzinski, Don 1974 Ruffing, Sean 1997 Runyan, Bruce 1969-71 Russell, Damien 1988-91 Russell, J.D. 1934-35 Russo, Vince 1969-71

5

Samuel, Reggie 1998 Sanchez, Eros 1989 Sanders, Steve 1991-93 Sansone, Joe 1977-78 Satterwhite, Jim 1999 Saunders, Mike 1964-65 Savage, Ellis 1976-78 Scaggs, Steve 1980-82 Scales, Ricky 1972-74 Scales, Shawn 1994-97 Scharnus, Jerry 1971-73 Scharnus, Mike 1978-81 Schmidt, Ben 1956-57 Schmidt, Larry 1975-76 Schnecker, Tim 1998-99 Schneider, John 1970-72 Schnurr, Rodney 1972-73 Schoenadel, Chuck 1972 Schrews, Bill 1974 Schwabe, Gil 1969-70 Schweickert, Bob 1962-64 Scott, Dennis 1976-78 Scott. John 1979-82 Scott, Mark 1990 Scott, Steve 1975-77 Scruggs, Bobby 1952-55 Seal, Bobby 1952 Seaman, Al 1932

Sebeck, Ron 1970 Sedwick, Rod 1971-73 Segaar, Chris 1996 Selmon, Tim 2001 Semones, Brandon 1993-96 Semones, Dennis 1966 Shaffer, Sam 1957-59 Sharpe, J. 1941 Shaw, Mike 1980-83 Shawhan, D.G. 1939 Sheehan, Jerry 1976-78 Sheehy, John 1964-65 Shields, Jon 1993-94 Shipley, John 1964-65 Shirley, Tom 1972-73 Shockey, Carol 1935-37 Shockley, Greg 1999 Short, Keith 1997-99 Shorter, Chuck 1972 Simcsak, Jack 1968-70 Simmons, Roger 1953-55 Simpson, Donnie 1980-81 Singleton, Rick 1985-86 Singleton, Ron 1985-86 Sink, Donald 1954 Sizemore, Aster 1960-62 Skinner, Bill 1968 Slaughter, Bobby 1967-69 Slowikowski, Bob 1998-01 Smigelsky, Dave 1978-80 Smith, Alonzo 1982-83 Smith, Bobby 1941, 46-47 Smith, Bruce 1981-84 Smith, Derek 1996-98 Smith, Eric 1992 Smith, G.L. 1947 Smith, Gary 1975-78 Smith, Gary 1978-81 Smith, George 1932-34 Smith, Henry 1978 Smith, J.F. 1940 Smith, J.O. 1940 Smith. Jamel 1996-99 Smith, Jim 1980-82 Smith, Jimmy 1982 Smith, Lamar 1987-90 Smith, Larry 1969-71 Smith, Lenny 1968-70 Smith, Mike 1992-93 Smith, Okesa 1993, 95

Smith, Pete 1947 Smith, Ryan 1997-98 Smith, Terry 1990 Smith, Tory 1977-78 Smoot, Terry 1967-69 Snead, Dickie 1957-59 Snell, Donald Wayne 1984-86 Snell, Eddie 1976-77 Snell, Sidney 1977-80 Sodaro, George 1934-36 Soncini, Dale 1972 Sorensen, Nick 1997-00 Spain, Dennis 1990-91 Speck, Charlie 1959-61 Spinner, Baron 1994 Sprenkle, John 1970-72 Sprouse, Donnie 1971-72 Spruill, Hank 1934 Squires, Warren 1949 Stafford, Tommy 1964-66 Staley, E. G. 1945 Stark, William 1950 Steadley, Chris 1997 Steadman, Mark 1976-77 Stephens, Chuck 1958-59 Stevens, Pete 1951 Stevens, Tewon 1992, 94 Stewart, Ramon 1983-84 Stewart, Terry 1971-72 Still, Bryan 1992-95 Stinnette, Wayne 1970-71 Stith, Shyrone 1996, 1998-99 Stokes, Don 1986-89 Stollings, Mike 1975-76 Stonesifer, Wayne 1967, 69 Stortz, Bobby 1950 Strager, Duke 1968-70 Streiff, F.A. 1939 Striffler, Pete 1973 Strock, Dave 1970-72 Strock, Don 1970-72 Strock, Terry 1959-61 Stuart, Lewis 1977-80 Stuewe, Michael 1995-97 Stultz, C.W. 1949 Stump, Bob 1933 Stup, Steve 1984 Sturdivant, Michael 1990-91 Suggs, Lee 1999-00 Sullivan, Sean 1997

Summers, Phillip 1997-00 Sustek, Mike 1983-84 Swarm, Billy 1991-92 Swarm, Joe 1992-93 Swink, Hunter 1952-53 Swords, Tommy 1968

Talbott, Allen 1982-85 Taliaferro, Curtis 1985-86 Tan, Edmund 1996 Taricani, Tom 1984-85 Tate. Ben 1941 Tate. Bill 1939-41 Tate, Steve 1995-97 Taylor, Alfred 1942 Taylor, Ben 1998-01 Taylor, Bob 1946-48 Taylor, Dirk 2001 Taylor, Frank 1948-49 Taylor, G.E. 1940 Tennessee, Andre 1972-74 Tennis. Ed 1970-71 Testerman, Don 1972 Thacker, Don 1965-67 Thacker, Doug 1973-75 Thibodeau, Anthony 2000 Thomas, Allan 1982-85 Thomas, Bob 1981-84 Thomas, Dave 1932-34 Thomas, Dave 1946-48 Thomas, Dwayne 1992-95 Thomas, Herb 1938-40 Thomas, Jeremiah 1979-82 Thomas, John I. 1995 Thomas, John M. 1995 Thomas, Kent 1982-85 Thomas, Mickey 1989-90 Thomas, Mike 1973 Thompson, Jeff 2001 Tiberio, Perry 1968-70 Tilling, Billy 1955, 57 Tilson, Sumner 1945 Toal, Greg 1974 Todd, Andy 1940 Tolley, Rick 1960 Tomblin, Leon 1959-61 Tommelleo, Andy 1979

Trask, Steve 1976-77

Traynham, Pete 1940

Treadwell, Randy 1968 Trice, Tom 1972 Trimble, W.H. 1939 Tucker, Joe 1967-69 Tuggle, John 1982-83 Turner, Joe 1984-86 Turner, Tom 1973-74

U

Udinski, Mark 1979-82 Uglow, Dave 1980 Unger, Phil 1954-55 Unterzuber, R.T. 1940 Urquhart, Cornell 1982-84 Utin, Jon 1965-67 Utz, Kit 1971-72 Utz, Sonny 1962-64

V

Valentine, Craig 1971-72
Vali, Viktor 1988-89
Van Schoick, Craig 1977-80
Varney, Rodney 1986-87
Vaughan, Rob 1987-90
Vaughn, Chad 1995
Vaught, Don 1958-60
Vecellio, Leo 1935-37
Verniel, Marc 1989-92
Vey, Randy 1973-74
Vick, Dwight 1996-98
Vick, Michael 1999-00
Vincent, A.F. 1942
Vishneski, Bernie 1958-60
Vorhies, Bob 1977

W

Wachter, Bob 1949-50 Wade. Don 1981-84 Wade, Tim 1994-96 Waldron, Roe 1977-80 Walker, Leonard 1975-78 Walker, Tommy 1962-63 Wallace, Bill 1973-74 Waller, Quinton 1995 Walton, Harry 1946-48 Ward, Wayne 1998-01 Warley, Carter 2000-01 Warner, P.A. 1941-42 Warriner, George 1938-40 Washington, T.J. 1994-96 Washington, Todd 1995-97 Watkins, Johnny 1958, 60 Watkins, Paul 1978-79 Watson, Bob 1981-83 Watson, Chuck 1985-87 Watts, Glenn 1987-88, 90 Wauters, Scott 1982 Webb, Mark 1983-86 Webb, Bobby 1946, 48-49 Webb, Tom 1976-79 Webster, Frank 1956 Weihe, Buddy 1961-63 Welch, Brian 1998, 2000-01 Wellman, B.J. 1945 Welsh, Don 1951-53 Wheatley, Todd 1995 Wheel, Danny 1995-97 Wheeler, E.H. 1940-41

Mark Webb

Whipple, Cody 1996 Whitaker, Ronyell 1999-01 White, Chad 1950-52 White, Cornelius 1993-96 White, Lawrence 1984-86 White, Ranall 1992-94 White, Richard 1977 Whiteman, Donald 1949 Whitesell, Jay 1957-58 Whitley, Ken 1963-64, 66 Whitten, Jimmy 1987-90 Whittier, Allen 1958-60 Widger, Mike 1967-69 Wilds, Garnell, 2000-01 Wiley, Al 1986-87 Wiley, Carter 1984-87 Wilford, Ernest 2000-01 Wilkins, Willie 1993 Wilkinson, Dan 2000-01 Williams, Brian 1989, 91 Williams, Jack 1951-53 Williams, Maurice 1983-86 Williams, Michael 1993-94 Williams, Nathaniel 1996-99 Williams, Orlando 1984 Williams, Rafael 1992, 95 Williams, Rich 1987-88 Williams, Ryan 1991-94 Willis, Keith 2000-01 Willson, Louis 1939 Wilson, Elmer 1941-42, 46 Wilson, Jason 1988-90 Wilson, Joe 2001 Wiltshire, Jack 1991-92 Wimmer, David 1989-92 Wincek, Matt 1998-01 Windmuller, Denny 1977-78 Winfree, Joe 1973 Wingo, Sterling 1947-50 Wirt, Steve 1977-80 Witten, Shawn 1999-01 Wolfe, Benny 1998-00 Wolfe, Ernie 1953-54 Wolfenden, Bobby 1954-56 Wood, N.S. 1938 Woody, Sands 1964-66 Woolwine, Jimmy 1940 Wooten, Rodd 1989-91 Worthington, George 1936-38 Wrenn, Pete 1966-67 Wright, Howie 1952-54 Wright, Trevor 1983-84 Wynn, Browning 1998-01

Y

Yarborough, Frank 1949 Yarborough, William 1992-95 Yeager, George 1981-83 Young, Cam 1988-89 Young, Lawrence 1978-80

7

Zban, Tom 1991 Zekert, Gerry 1945-47 Zender, Paul 1946 Zeno, Mike 1958-60 Zollicoffer, Ron 1977-78 Zouzalik, Mike 1977-79 Zwinak, B.J. 1980-83 Zydiak, Bill 1939-41



Coaches, Captains, Records

Coach	Year (W-L-T)	Captain(s)
E.A. Smyth	1892 (1-1-0)	W.E. Anderson
E.A. Smyth J.A. Massie	1893 (0-2-0) 1894 (4-1-0)	S.V. Lovenstein T.D. Martin
A.C. Jones	1895 (4-2-0)	J.L. Ingles
A.C. Jones Charles Firth	1896 (5-2-1) 1897 (5-2-0)	J.L. Ingles
J.L. Ingles	1898 (3-2-0)	H.A. Johnson C.M. Wood
Dr. James Morrison	1899 (4-1-0)	W.F. Cox
Dr. Davis	1900 (3-3-1)	J.B. Huffard
Dr. A.B. Morrison, Jr. R.R. Brown	1901 (6-1-0) 1902 (3-2-1)	C.J.B. DeCamps C.H. Carpenter
Dr. C.A. Lueder	1903 (5-1-0)	C.P. Miles
J.C. O'Connor	1904 (5-3-0)	G.C. Wilson
C.P. Miles C.P. Miles	1905 (9-1-0) 1906 (5-2-2)	T.W. Lewis J.A. Nutter
C.R. Williams	1907 (7-2-0)	C.E. Diffendal
R.M. Brown	1908 (5-4-0)	Joe Luttrell
Branch Bocock Branch Bocock	1909 (6-1-0) 1910 (6-2-0)	E.R. Hodgson V.B. Hodgson
L.W. Reiss	1911 (6-1-2)	A.G. Gibbs
Branch Bocock	1912 (5-4-0)	A.G. Gibbs W.H. Burruss
Branch Bocock Branch Bocock	1913 (7-1-1) 1914 (6-2-1)	L.A. Pick
Branch Bocock	1915 (4-4-0)	M.F. Peak, Jr. V.F. Dixon
Jack Ingersell	1916 (7-2-0)	J.S. Caffee
Charles Bernier Charles Bernier	1917 (6-2-1) 1918 (7-0-0)	H.T. Parrish H. Crisp,
Onanes Dernier	1910 (7-0-0)	D. Roden
Charles Bernier	1919 (5-4-0)	J.T. Hardwick
Stanley Sutton	1920 (4-6-0)	H.B. Redd S.D. Tilson
Ben Cubbage Ben Cubbage	1921 (7-3-0) 1922 (8-1-1)	H.J. Hardwick
Ben Cubbage	1923 (6-3-0)	H.M. Sutton
Ben Cubbage	1924 (4-2-3)	S.O. Graham
Ben Cubbage Andy Gustafson	1925 (5-3-2) 1926 (5-3-1)	J.H. Moran J.H. Moran
Andy Gustafson	1927 (5-4-0)	V.E. Miles
Andy Gustafson	1928 (7-2-0)	A.E. Bailey L.B. Nutter
Andy Gustafson O.E. Neale	1929 (5-4-0) 1930 (5-3-1)	L.B. Nutter H.V. Hooper
O.E. Neale	1931 (3-4-2)	C.E. Brown
H.B. Redd	1932 (8-1-0)	W. Grinus, Jr.
H.B. Redd H.B. Redd	1933 (4-3-3) 1934 (5-5-0)	Bill Porterfield George Smith
H.B. Redd	1935 (4-3-2)	Louis Fittro
H.B. Redd	1936 (5-5-0)	Dave Jones
H.B. Redd H.B. Redd	1937 (5-5-0) 1938 (3-5-2)	C.L. Shockey Frank Pierce
H.B. Redd	1939 (4-5-1)	Dave Pitts,
	1010 (5.5.0)	Jim Coleman
H.B. Redd	1940 (5-5-0)	John Henderson, William Zydiak
J.R. Kitts	1941 (6-4-0)	William M. Tate
H.M. McEver	1942 (7-2-1)	W. James,
H.M. McEver	1945 (2-6-0)	S.D. Tilson Floyd Bowles
James Kitts	1946 (3-4-3)	Elmer Wilson
James Kitts	1947 (4-5-0)	Bill Barbour,
Robert McNeish	1948 (0-8-1)	Bobby Smith Tom Burns,
HODER WICHEISH	1940 (0-0-1)	Oren Hopkins
Robert McNeish	1949 (1-7-2)	Jack Ittner,
Robert McNeish	1950 (0-10-0)	Bruce Fisher Ron Casto
Frank Moseley		(none)
Frank Moseley	1951 (2-8-0) 1952 (5-6-0)	(none)
Frank Moseley Frank Moseley	1953 (5-5-0) 1954 (8-0-1)	(none) Billy Kerfoot,
Trank Woseley	1954 (6-0-1)	Howie Wright
Frank Moseley	1955 (6-3-1)	Dickie Beard,
Frank Moseley	1956 (7-2-1)	Jack Prater Don Divers
Frank Moseley	1956 (7-2-1) 1957 (4-6-0)	Corbin Bailey
Frank Moseley	1958 (5-4-1)	Jim Burks
Frank Moseley	1959 (6-4-0) 1960 (6-4-0)	Carroll Dale Allen Whittier
Frank Moseley Jerry Claiborne	1961 (4-5-0)	Terry Strock,
		Joe Moss
Jerry Claiborne	1962 (5-5-0)	Dave Gillespie,
Jerry Claiborne	1963 (8-2-0)	Aster Sizemore Gene Breen,
		Newt Green
Jerry Claiborne	1964 (6-4-0)	Vic Kreiter,
		Darrell Page, Bob Schweickert
Jerry Claiborne	1965 (7-3-0)	Billy Edwards,
		Bobby Owens, Mike Saunders
Jerry Claiborne	1966 (8-2-1)	Dave Farmer,
	(, = . ,	Tommy Groom,
		Sands Woody

Coach Jerry Claiborne	Year (W-L-T) 1967 (7-3-0)	Captain(s) Bob Griffith,	Coach Frank Beamer	Year (W-L-T) 1990 (6-5-0)	Captain(s) Nick Cullen,
	, ,	Frank Loria		,	Jimmy Whitten,
Jerry Claiborne	1968 (7-4-0)	Frank Beamer, Ron Davidson,			Archie Hopkins, Al Chamblee
		Waddey Harvey	Frank Beamer	1991 (5-6)	Phil Bryant,
Jerry Claiborne	1969 (4-5-1)	Jerry Green, Pete Dawyot, Steve Bocko			Eugene Chung, William Boatwright, Wooster Pack
Jerry Claiborne	1970 (5-6-0)	Jim Pigninelli, Perry Tiberio	Frank Beamer	1992 (2-8-1)	Mark Poindexter, Rusty Pendleton,
Charlie Coffey	1971 (4-7-0)	Game Captains			Melendez Byrd,
Charlie Coffey	1972 (6-4-1)	Game Captains			Jerome Preston
Charlie Coffey	1973 (2-9-0)	Game Captains	Frank Beamer	1993 (9-3)	Jim Pyne,
Jimmy Sharpe	1974 (4-7-0)	Randy Vey, Charlie Martin			Tyronne Drakeford, John Burke,
Jimmy Sharpe	1975 (8-3-0)	Doug Thacker, Phil Rogers	5 15	1001 (0.1)	Joe Swarm, Bernard Basham
Jimmy Sharpe	1976 (6-5-0)	Paul Adams, Mitcheal Barnes, Tom Beasley	Frank Beamer	1994 (8-4)	Ken Brown, Maurice DeShazo, Antonio Freeman,
Jimmy Sharpe	1977 (3-7-1)	Rick Razzano,			Damien McMahon,
ommy omarpo	(0)	Roscoe Coles,			Ranall White
		Bill Houseright,	Frank Beamer	1995 (10-2)	J.C. Price,
		George Roberts		()	George DelRicco.
Bill Dooley	1978 (4-7-0)	Dennis Scott,			Hank Coleman,
,	(/	Chip Keatley			Mike Bianchin,
Bill Dooley	1979 (5-6-0)	Kenny Lewis,			Jermaine Holmes
,	(/	Mickey Fitzgerald,	Frank Beamer	1996 (10-2)	Jim Druckenmiller,
		Mike Faulkner,		,	Billy Conaty,
		Danny Hill			Myron Newsome,
Bill Dooley	1980 (8-4-0)	Sidney Snell,			Cornell Brown,
•		Paul Davis,			Waverly Jackson,
		Lewis Stuart			Brandon Semones
Bill Dooley	1981 (7-4-0)	Steve Casey,	Frank Beamer	1997 (7-5)	Gennaro DiNapoli,
		Robert Brown			Kerwin Hairston,
Bill Dooley	1982 (7-4-0)	Padro Phillips,			Ken Oxendine,
		Rick Miley,			Marcus Parker,
		Mark Udinski			Steve Tate,
Bill Dooley	1983 (9-2-0)	Mike Johnson,		1000 (0.0)	Todd Washington
Dill Deeder	1004 (0.4.0)	Tony Paige	Frank Beamer	1998 (9-3)	Al Clark,
Bill Dooley	1984 (8-4-0)	Ashley Lee,			Pierson Prioleau,
		Bruce Smith,			Keion Carpenter,
Pill Dooloy	100E (C E 0)	Joe Jones			Derek Smith,
Bill Dooley	1985 (6-5-0)	Kent Thomas,	Frank Beamer	1000 (11 1)	Dwight Vick
Pill Dooloy	1006 (10 1 1)*	Rainer Coleman Maurice Williams,	Frank Deamer	1999 (11-1)	Corey Moore, Keith Short,
Bill Dooley	1986 (10-1-1)*	Curtis Taliaferro			Michael Hawkes,
Frank Beamer	1987 (2-9-0)	Erik Chapman,			Anthony Midget,
rialik beamer	1907 (2-9-0)	Steve Johnson,			John Engelberger
		Kevin Keeffe,	Frank Beamer	2000 (11-1)	Cory Bird
		Carter Wiley	Trank Deamer	2000 (11-1)	Matt Lehr
Frank Beamer	1988 (3-8-0)	Todd Grantham,			Phillip Summers
Traini Boamor	1000 (0 0 0)	Randy Cockrell,			André Kendrick
		Scott Hill.			Dave Meyer
		Horacio Moronta,	Frank Beamer	2001 (8-4)	Ben Taylor
		Bobby Martin		(• -)	Jarrett Ferguson
Frank Beamer	1989 (6-4-1)	Scott Hill,			Chad Beasley
	()	Randy Cockrell,			André Davis
		Bobby Martin,			3
		Brian McCall	* Includes a forfeit l	by Temple.	
				, r:	

Virginia Tech Coaching Records

(Listed in order of number of victories)

(Listed in order of number of victories)														
Name Seaso	ons	W	L	Т	Pct.	Years	l	Name Seaso	ns	W	L	Т	Pct.	Years
Frank Beamer	15	107	65	2	.621	1987-		Jack Ingersell	1	7	2	0	.778	1916
Bill Dooley	9	†64	37	1	.632	1978-86		A.B. Morrison, Jr.	1	6	1	0	.857	1901
Jerry Claiborne	10	61	39	2	.608	1961-70		L.W. Reiss	1	6	1	2	.778	1911
Frank Moseley	10	54	42	4	.560	1951-60		C.A. Lueder	1	5	1	0	.833	1903
H.B. Redd	9	43	37	8	.534	1932-40		Charles Firth	1	5	2	0	.714	1897
Branch Bocock	6	34	14	2	.680	1909-10;		John C. O'Conner	1	5	3	0	.625	1904
						1912-15		R.M. Brown	1	5	4	0	.556	1908
Ben Cubbage	5	30	12	6	.688	1921-25		J.A. Massie	1	4	1	0	.800	1894
Andy Gustafson	4	22	13	1	.625	1926-29		James Morrison	1	4	1	0	.800	1899
Jimmy Sharpe	4	21	22	1	.489	1974-77		Stanley Sutton	1	4	6	0	.400	1920
Charles Bernier	3	18	6	1	.740	1917-19		J.L. Ingles	1	3	2	0	.600	1898
C.P. Miles	2	14	3	2	.737	1905-06		R.R. Brown	1	3	2	1	.583	1902
James Kitts	3	13	13	3	.500	1941;		Dr. Davis	1	3	3	1	.500	1900
						1946-47		E.A. Smyth	2	1	3	0	.250	1892-93
Charlie Coffey	3	12	20	1	.379	1971-73		Robert McNeish	3	1	25	3	.086	1948-50
A.C. Jones	2	9	4	1	.679	1895-96								
H.M. McEver §	2	9	8	1	.528	1942, '45		† Includes a forfeit b	у Те	mple	durin	g the	1986 5	season.
O.E. Neale	2	8	7	3	.528	1930-31		§ Shared head coad	hing	dutie	es wit	ħ S.E). Tilsor	in in
							1	T						

1942 when team finished 7-2-1.

Year-By-Year Scores, Results

1890s

1892 (1-1)

Coach: E.A. Smyth

O 21 hW 14-10 St. Albans O 29 aL 0-10 St. Albans

VT 14-20

1893 (0-2)

Coach: E.A. Smyth

O 21 aL 0- 6 Emory & Henry N 11 nL7 6-34 Randolph-Macon VT 6-40

1894 (4-1)

Coach: Joseph Massie

O 20 hW 16- 0 Emory & Henry O 29 hW 36- 0 Roanoke College N 10 hW 42- 0 St. Albans N 17 aW 12- 0 St. Albans

N 30 nL8 6-10 VMI VT 112-10

1895 (4-2)

Coach: A.C. Jones

O 05 aL 0-38 Virginia O 12 hW 12- 0 St. Albans O 26 aW 30- 0 W&L

N 09 aW 16- 2 Roanoke YMCA

N 16 nL9 5-32 UNC N 28 nW3 6- 4 VMI VT 69-76

1896 (5-2-1)

Coach: A.C. Jones

O 10 hW 20- 0 Alleghany Inst. O 20 hW 12- 0 Roanoke College O 24 nT10 0- 0 UNC

O 31 aL 0-44 Virginia

N 02 nW3 46- 0 Hampden-Sydney

N 14 aL 4- 6 Tennessee N 16 nW11 52- 0 Maryville College

N 26 nW1 24- 0 VMI

VT 158-50

1897 (5-2)

Coach: Charles Firth

O 16 hW 54- 0 King College O 30 nW10 4- 0 UNC

N 02 hW 41- 0 Roanoke College

N 06 nL4 4-18 Maryland

N 13 aW 36- 0 Richmond

N 15 aW 10- 0 Hampden-Sydney

N 25 nL1 0-18 Tennessee

VT 149-36

1898 (3-2)

Coach: J. Lewis Ingles

N 04 nL5 6-28 UNC N 05 aW 17- 0 Guilford

N 07 nL3 0-23 Maryland N11 hW 58- 0 King College

N 12 hW 29- 0 Bellevue

VT 110-51

1899 (4-1)

Coach: James Morrison

O 13 hW 21- 0 St. Albans

O 27 aW 5- 0 Tennessee

N11 aL 0-28 Virginia

N 18 nW1 45- 0 Roanoke College

N 25 nW1 35- 0 W&L

1900s

1900 (3-3-1) Coach, Dr. Davis

O 06 hW 21- 0 St. Albans O 20 aW 16- 6 St. Albans

O 25 aW 18- 2 N.C. State

O 27 aT 0- 0 UNC N 14 aL 5-17 Virginia

5-12 Clemson N 24 nL9

N 25 nL1 0- 5 VMI

1901 (6-1)

Coach: A.B. Morrison

S 28 aW 16- 0 Roanoke College

O 12 hW 11- 0 W&L

O 19 aW 32- 6 Georgetown

O 26 hL 0-16 Virginia O 31 nW1217-11 Clemson

N 16 nW2 18- 0 Maryland

N 28 nW4 21- 0 VMI

VT 115-33

1902 (3-2-1) Coach: R.R. Brown

O11 nL3 0-6 W&L

O 18 hW 11- 6 N.C. State

O 25 nT1 0- 0 UNC

N 08 hW 28- 0 Georgetown

N 15 aL 0- 6 Virginia N 27 nW4 50- 5 VMI

VT 89-23

1903 (5-1)

Coach: C. A. Lueder

O 14 hW 29- 0 St. Albans O 17 hW 21- 0 N.C. State

O 24 nL2 0-21 Virginia N 07 nW4 21- 0 UNC

N 21 aW 11- 0 Navy

N 25 nW1 26- 0 Davidson

VT 108-21



Coach Branch Bocock

1904 (5-3) Coach: John O'Connor

O 01 hW 18- 0 Richmond

O 07 hW 24- 0 W&L

32- 0 Nashville O 12 hW

O 22 hW 30- 0 Wm & Mary

O 29 hL 0- 6 UNC

0- 5 Virginia N 05 nl 2

N 19 aL 0- 11 Navy

N 24 nW1 17- 5 VT 121-27

1905 (9-1)

Coach: C.P. Miles Roanoke College S 30 hW 86- 0

O 06 hW 12- 0 Cumberland

O 14 aW 16- 6 Army O 21 hW 56- 0 Gallaudet

O 28 nW2 35- 6 UNC

N 04 aW 11- 0 Virginia

N11 hW 15- 0 W&L

N 18 nW1 34- 0 South Carolina 6-12 Navy N 25 aL

N 30 nW2 34- 0

VT 305-24

1906 (5-2-2)

Coach: C.P. Miles

O 06 nW1 12- 0 Wm & Mary

O 08 hW 28- 0 Wm & Mary

O 13 aT Clemson 0- 0 O 27 nT2 0- 0 UNC

N 03 hW 18- 0 Roanoke College

N 10 nL4 0-10 Bucknell

N 17 hW 10- 0 Davidson

N 24 aL 0-5 Navy

N 29 nW2 6- 0 N.C. State

VT 74-15

1907 (7-2) Coach: C.R. Williams

O 05 hW 33- 0 Roanoke College

O 12 hW 18- 0 Hampden-Sydney

O 19 nW3 5- 0 W&L

O 20 nl 1 5-12 Davidson Georgetown

N 02 nW2 20- 0

N 09 nW1 22- 0

N 16 hW 34- 0 G-W N 23 aL 0-12 Navy N 28 nW2 20- 6 UNC

Virginia Tech's first football team opened play on Oct. 21, 1892

with a 14-10 win over St. Albans.

Coach: R.M. Brown O 03 hW 50- 0 Hampden-Sydney

O 10 aW 6- 0 Clemson

O 17 al 4-10

O 24 nW1 10- 0

O 31 nW3 15- 4 W&I

N 10 nW2 10- 0 UNC N 14 hL 0- 6 G-W

4-15 Navy N 21 aL N 26 nL4 5- 6 N.C. State

VT 104-41

1909 (6-1)

Coach: Branch Bocock

O 02 hW 6- 0 Clemson

O 13 aL 6- 8 Princeton

O 23 aW 52- 0 Richmond

O 30 nW3 34- 6 W&L N 06 nW2 15- 0 UNC

N 13 aW 17-8 G-W N 25 nW4 18- 5 N.C. State

VT 148-27

1910s

1910 (6-2)

Coach: Branch Bocock O 01 hW 18- 0 Hampden-Sydney

O 05 hW 16- 6 Davidson

O 15 hW 13- 0 Western Md.

O 22 aL 0- 3 Navv

O 29 nW1 23- 0 W&L N 05 nW2 20- 0 UNC

N 12 nW3 16- 5 G-W

N 24 nL4 3- 5 N.C. State VT 109-19

1911 (6-1-2)

Coach: L.W. Reiss

S 30 hW 16- 0 Hampden-Sydney O 06 nW4 12- 0 Maryland

O 14 aL 0-33 Yale

O 21 hW 94- 0 Roanoke College

O 28 nT1 5-5 W&L

0- 0 UNC N 04 nT2

N 11 hW 36-11 Tennessee N 18 hW 10- 3 Morris Harvey

N 30 nW4 3- 0 N C State VT 176-52

Continued ...

1912 (5-4)

Coach: Branch Bocock

S 30 hW 40- 0 Roanoke College O 05 hW 42- 7 Hampden-Sydney O 12 aL 0-31 Princeton O 19 hW 44- 0 Western Md O 26 nW1926- 0 UNC N 02 hL 0-10 MCV 6-20 W&L N 09 nL1 N 16 hW 41- 0 West Virginia 3-24 Georgetown N 28 aL

1913 (7-1-1)

Coach: Branch Bocock

VT 202-92

26- 0 Roanoke College S 27 hW O 04 hW 14- 0 Hampden-Sydney O 11 hW 34-13 Mississippi O 18 hW 20-12 **VPI Stars** O 25 nW5 14- 7 UNC N 01 nL1 0-21 W&L N 08 hW 47- 0 Marshall 14- 0 Morris Harvey N 15 hW N 27 nT1 6- 6 VMI VT 175-59

1914 (6-2-1)

Coach: Branch Bocock

S 26 hW 35- 0 King College O 03 hW 13- 0 Randolph-Macon O 10 hW 22- 0 Hampden-Sydney O 17 nL16 0-13 W. Va. Wesleyan O 24 hT 7- 7 Roanoke College O 31 nL1 6- 7 W&L N 07 hW 54- 6 Marshall N 14 nW1 3- 0 N.C. State N 26 nW1 3- 0 VMI VT 143-33

1915 (4-4)

Coach: Branch Bocock

S 26 hW 26- 0 Roanoke College 19- 3 Randolph-Macon O 02 hW O 09 hW 19- 0 Hampden-Sydney O 16 nL1 0-13 W&L O 23 aL 0-20 Navy 0-45 O 30 aL Cornell West Virginia N 13 aL 0-19 N 25 nW1 27- 9 VMI VT 91-109

1916 (7-2)

Coach: Jack Ingersoll

S 30 hW 13- 0 Richmond O 07 hW 10- 0 Hampden-Sydney O 14 nL16 0-20 West Virginia O 20 aL 0-19 Yale O 28 nW4 40- 0 N.C. State N 04 nW1 14- 7 UNC N11 hW 52- 0 Wake Forest N 18 hW 41- 0 Roanoke College N 30 nW1 23-14 VMI VT 193-60

1917 (6-2-1)

Coach: Charles Bernier

O 06 hW 12- 0 Hampden-Sydney O 13 hW 59- 6 Emory & Henry O 20 hW 13- 7 Davidson O 27 aL 0-28 Georgetown N 03 hW 50- 0 Wake Forest N 10 nL13 3-27 West Virginia N 17 nT4 7- 7 N.C. State N 24 hW 70- 0 Roanoke College N 29 nW1 6- 0 VMI

> Tech's Mac McEver picks up yardage in the 1929 game against Virginia.

1918 (7-0) Coach: Charles Bernier

O 19 hW 30- 0 Belmont Ath. Club O 26 hW 33- 6 Camp Humphreys N 02 nW1 13- 0 W&L

N 09 hW 27- 0 Wake Forest N 16 nW4 25- 0 N.C. State N 23 aW 18- 7 UNC N 28 nW1 6- 0 VMI

VT 152-13

1919 (5-4)

Coach: Charles Bernier O 04 hW 13- 0 Hampden-Sydney O11 hW 21- 0 Richmond O 18 al 7-33 Georgetown O 25 aW 6- 0 Maryland N 01 nL3 W&L 0-3 N 08 hW 40- 0 Wake Forest N 15 nL4 0- 3 N.C. State N 22 hW 99- 0 Emory & Henry N 27 nL1 0-13 VMI VT 186-52

1920s

1920 (4-6)

Coach: Stanley Sutton

S 25 hW 35- 0 Hampden-Sydney O 02 hW 21- 0 Wm & Mary O 09 hW 75- 6 Emory & Henry O 16 al 6-19 Rutgers O 23 hL 0- 7 Maryland O 30 nL3 W&L 0-13 N 06 aW 21- 0 Richmond N11 nL4 6-14 N.C. State N 20 nL17 0-28 Centre N 25 nL1 7-24 VMI

1921 (7-3) Coach: B.C. Cubbage

VT 171-111

S 24 hW 14- 6 Hampden-Sydney O 01 hW 14- 0 Wm & Mary O 08 aL 0-14 Centre O 15 aW 34- 0 Richmond O 22 nL18 7- 10 Maryland O 29 nL3 0- 3 W&L N 05 hW 54- 7 Morris Harvey 7- 3 N11 nW4 N.C. State N 19 hW 35- 0 Roanoke College N 24 nW1 26- 7 VMI

VT 191-50

1922 (8-1-1)

Coach: B.C. Cubbage

S 23 hW 38- 0 Hampden-Sydney S 30 hW 25- 0 King College O 07 hW 20- 6 Wm & Mary O 14 nL2 6-10 Centre O 21 aT 7- 7 Davidson O 28 hW 73- 0 Catholic U. N 04 hW 21- 0 Maryland N 11 nW4 24- 0 N.C. State N 18 nW3 41- 6 W&L N 30 nW1 7- 3 VMI

1923 (6-3)

Coach: B.C. Cubbage

VT 262-32

S 29 hW 29- 0 Hampden-Sydney O 06 hW 7- 0 Davidson O 13 aL 17-21 3rd Corps Area O 20 nW1816- 7 Maryland O 27 nL3 0-12 W&L N 03 hW 25- 6 Clemson N 10 nW4 16- 0 N.C. State N 17 aW 6- 3 Virginia 0- 6 N 29 nL1 VMI VT 116-55

1924 (4-2-3)

Coach: B.C. Cubbage

S 27 hW 28- 0 Richmond O 04 hW 10- 0 Hampden-Sydney O11 nT2 0- 0 Auburn O 17 nW1812- 0 Marvland O 25 nT3 0-0 W&L N 01 aW 50- 6 Clemson N 08 aL 3- 6 N.C. State N 15 hL 0- 6 Virginia N 27 nT1 0- 0 VMI

1925 (5-3-2)

Coach: B.C. Cubbage

VT 103-18

10- 0 Lynchburg College S 19 hW S 26 hT 0- 0 Roanoke College O 03 hW 13- 3 Hampden-Sydney O 10 aL 0-19 Auburn O 17 nW18 3- 0 Maryland O 24 nL3 0-20 W&L O 31 nW2 6- 0 South Carolina N 07 hT 0- 0 N.C. State N 14 aL 0-10 Virginia N 26 nW1 7- 0 VMI VT 39-52

1926 (5-3-1)

Coach: A.F. Gustafson

S 25 hW 47- 0 Roanoke College O 02 hW 30- 0 Hampden-Sydney O 09 aL 0-21 Dartmouth Maryland O 16 nW4 24- 8 O 23 hW 6- 0 Virginia O 30 aT 13-13 Kentucky N 06 nL2 0-19 South Carolina N 13 nL3 0-13 W&L N 25 nW1 14- 7 VMI VT 134-81

1927 (5-4)

Coach: A.F. Gustafson S 24 hW 21- 2 Roanoke College O 01 hW 13- 0 Hampden-Sydney O 08 aW 6- 0 Colgate O 15 nL4 7-13 Maryland O 22 aL 0- 7 Virginia O 29 aL 13-14 Chattanooga N 05 nW2 35- 0 South Carolina N 12 hW 21- 0 W&L N 24 nL1 9-12 VMI VT 125-48

1928 (7-2)

Coach: A.F. Gustafson

S 29 hW 34- 7 Roanoke College O 06 hW 32- 7 Hampden-Sydney O 13 aL 14-35 Colgate O 20 aW 16-14 UNC O 27 hW 54- 0 King College N 03 nW4 9- 6 Maryland N 10 hW 20- 0 Virginia N 17 aW 13- 7 W&L N 29 nL1 6-16 VMI VT 198-92

1929 (5-4)

Coach: A.F. Gustafson

S 28 hW 19- 0 Roanoke College O 05 hW 37- 6 Hampden-Sydney Pennsylvania O 12 aL 8-14 O 19 nW2 25-14 Wm & Mary O 26 aL 13-38 UNC N 02 nW3 36- 6 W&L N 09 aW 32-12 Virginia N 16 nL4 0-24 Maryland N 28 nl 1 0-14 VMI VT 170-128

1930s

1930 (5-3-1)

Coach: O.E. Neale

S 24 hW 9- 0 Roanoke College O 04 hL 21-39 UNC Vanderbilt O11 aL 0-40 O 18 nW2 7- 6 Wm & Mary O 25 aW 20-19 Davidson 0- 0 W&L N 01 aT N 08 hW 34-13 Virginia

N 15 nL4 7- 13 Maryland N 27 nW1 24- 0

VMI VT 122-130

1931 (3-4-2)

Coach: O.E. Neale

S 26 hW 33- 0 King College O 03 aL 0-40 Georgia O 10 hW 18- 6 Davidson O 17 nT2 6- 6 Wm & Mary O 24 aL 6-20 Kentucky O 31 hL 0-20 Maryland 0- 6 N 07 nL1 W&L N 14 aT 0- 0 Virginia N 26 nW1 13- 6 VMI VT 76-104

VT 220-75

1932 (8-1)

Coach: Henry B. Redd

S 24 hW 32- 7 Roanoke College O 01 aW 7- 6 Georgia O 08 aW 23- 0 Maryland O 15 nW2 7- 0 Wm & Mary O 22 hW 7- 0 Kentucky O 29 aW 32- 6 W&L N 05 aL 6- 9 Alabama N 12 hW 13- 0 Virginia N 24 nW1 26- 0 VMI

1933 (4-3-3)

Coach: Henry B. Redd

VT 153-28

S 23 hW 7- 0 Roanoke College S 30 aL 0-27 Tennessee O 07 nW4 14- 0 Maryland O 14 nW2 13- 7 Wm & Mary O 21 aW 7- 0 Richmond O 28 hL 0-12 South Carolina N 04 hT 7- 7 W&L N 11 al 0-27 Alabama N 18 aT 6- 6 Virginia 0- 0 VMI N 30 nT1 VT 54-86

1934 (5-5)

Coach: Henry B. Redd

S 22 hW 21- 0 Roanoke College S 29 aL 0-34 Temple O 06 hL 13-20 Florida O 13 nW2 6- 0 Wm & Mary O 20 nL4 9-14 Maryland O 27 aL 7-13 W&L N 03 aL 0-20 South Carolina N 10 nW21 7- 6 N.C. State N 17 hW 19- 6 Virginia N 29 nW1 13- 0 VMI VT 95-113

1935 (4-3-2)

Coach: Henry B. Redd

S 21 hW 7- 0 Roanoke College S 28 hL 7-28 Clemson O 05 nL23 0- 7 Maryland O 12 nT2 0- 0 Wm & Mary O 26 nW6 15- 0 W&L N 02 hW 27- 0 South Carolina N 09 nL21 0- 6 N.C. State N 16 aT 0- 0 Virginia N 28 nW1 12- 6 VMI

1936 (5-5)

Coach: Henry B. Redd

S 17 hW 16- 7 Roanoke College S 26 aL 0-20 Clemson O 03 nL1 0- 6 Maryland O 10 nW2 14- 0 Wm & Marv O 17 aL 0-14 South Carolina O 24 aL 0-13 N.C. State O 31 hW 20- 7 Richmond N 07 aL 0-27 W&I N 14 hW 7- 6 Virginia N 26 nW1 6- 0 VMI VT 63-100

1937 (5-5)

Coach: Henry B. Redd

S 18 hW 27- 7 Roanoke College S 25 nL15 0-25 Duke O 02 aL 0-27 Tennessee O 09 nL2 0-12 Wm & Marv O 16 aL 7-13 N.C. State O 23 hW 19- 7 W&L 31- 0 Hampden-Sydney O 30 hW N 06 aL 7-12 Richmond N 13 aW 14- 7 Virginia N 25 nW1 12- 6 VMI VT 117-116

1938 (3-5-2)

Coach: Henry B. Redd

S 17 hW 33- 0 Emory & Henry S 24 nL15 0-18 Duke O 01 al 0-39 Army O 08 nW2 27- 0 Wm & Mary 6-14 Virginia O 15 hL O 22 aL 0- 6 W&L O 29 hW 7- 0 N.C. State N 05 aL 0- 7 UNC N 11 aT 0- 0 Richmond N 24 nT1 2- 2 VMI VT 75-86

1939 (4-5-1)

Coach: Henry B. Redd

S 23 hW 26- 0 Randolph-Macon 0-20 Marshall S 30 aL O 07 nL4 6-13 UNC O 14 nT2 6- 6 Wm & Mary O 21 hW 28- 0 Centre O 28 nL3 0- 6 W&I N 04 hW 20- 7 Furman N 11 aL 0-13 Richmond N 18 aW 13- 0 Virginia N 30 nL1 7-19 VMI VT 106-84

1940s

1940 (5-5)

Coach: Henry B. Redd

S 21 hW 34-12 Catawba S 28 aL 7-13 Marshall O 05 hL 7-13 Richmond O 12 nL2 13-20 Wm & Mary O 19 aL 4-46 Georgetown O 26 nW3 21- 0 W&L N 02 nW4 6- 0 Virginia N 09 hW 38-21 Furman N 16 aW 10- 6 Centre N 21 nL1 0-14 VMI VT 140-145

1941 (6-4)

Coach: James R. Kitts

S 20 hW 22- 2 Catawba S 27 nL17 14-37 Kentucky O 04 hW 3- 0 Georgetown 7-16 O11 nL2 Wm & Marv O 18 aW 16- 0 Davidson O 25 nW3 13- 3 W&L N 01 nL4 0-34 Virginia N 08 nW5 14-13 N.C. State N 20 nL3 10-15 VMI N 29 hW 13- 0 Richmond VT 112-120

1942 (7-2-1)

Coaches: S.D. Tilson/H.M. McEver

S 19 hW 28-14 Catawba S 26 aW 7- 6 Furman O 03 hL 7-21 Wm & Marv O 10 hW 16- 0 Davidson O 17 nT1 21-21 Kentucky O 24 nW3 19- 6 W&L O 31 nW4 20-14 Virginia N 07 aW 16- 7 Richmond N 14 aL 7-19 Army N 26 nW1 20- 6 VMI VT 161-114

1945 (2-6)

Coach: H.M. McEver

O 06 nL1 0-14 UNC O 13 nL2 0-38 Wm & Mary O 20 hW 21-13 Maryland O 27 nL1 13-31 Virginia N 03 aL 0- 6 N.C. State N 10 aL 0-35 Clemson N 17 hW 44- 6 Richmond N 22 nL1 0- 7 VMI VT 78-150

1946 (3-4-3) Coach: James R. Kitts

S 28 aT 14-14 UNC O 05 nT1 21-21 Virginia O 12 aL 0-49 Wm & Mary 0- 6 Maryland O 18 al O 26 hW 14-6 N.C. State N 02 hL 7-14 Clemson N 09 nW3 13- 7 W&L N 16 aT 7- 7 Richmond N 28 nW1 20- 7 VMI VT 96-131

Sun Bowl

(Jan. 1, 1947 at El Paso, Texas) nL VT 6-18 Cincinnati

1947 (4-5)

Coach: James R. Kitts

S 27 hW 20- 6 Furman 7-41 Virginia O 04 nL1 O11 nL2 7-21 Wm & Mary O 18 aL 0-40 Army 19-21 Maryland O 25 hl O 31 aW 42- 6 G-W N 08 nW3 27-14 W&L N 15 hW 26-14 Richmond N 27 nL1 14-28 VMI VT 162-191

1948 (0-8-1)

Coach: Robert C. McNeish

S 25 hL 0-13 G-W O 02 nL1 0-28 Virginia O 09 nL18 0-28 Maryland O 16 hL 0-30 Wm & Mary O 23 nL1 0- 7 Duke O 30 aL 7-49 Army N 06 nL3 7-14 W&L N 13 aT 7- 7 Richmond 7-33 VMI N 25 nL1 VT 28-209

1949 (1-7-2)

Coach: Robert C. McNeish

S 17 nL22 14-33 Quantico S 24 hL 7-34 Maryland O 01 aL 13-39 Wm & Mary O 08 nL1 0-26 Virginia O 15 hL 14-24 G-W O 22 al 7-55 Duke O 29 nL4 13-14 N.C. State N 05 nT3 6- 6 W&L N 12 aW 28-13 Richmond N 24 nT1 28-28 VMI VT 130-272

1950s


1950 (0-10)

Coaches: Robert C. McNeish/ Allan M. Learned

S 30 hL 21-61 Quantico O 07 nL1 6-45 Virginia O 13 aL 7-42 G-W O 21 hL 0-54 Wm & Mary O 28 aL 6 - 34N.C. State N 04 aL 7-25 W&L N11 hL 12-32 Richmond N 18 nL5 6-47 Duke N 23 nL1 0-27 VMI 7-63 D 02 aL Maryland VT 72-430

Continued ...

Tech's 1932 team posted wins over Georgia and Kentucky.





Coach Frank Moseley gives advice to quarterback Jimmy Lugar and end Carroll Dale.

1951 (2-8)

Coach: Frank O. Moselev

S 15 nW6 18-12 Marshall S 29 hL 20-32 Davidson O 06 nL1 0-33 Virginia O 12 nL22 13-38 G-W O 20 nL4 6-55 Duke O 27 hL 14-19 N.C. State N 03 nL2 0-60 W&I N 10 aL 7-28 Wm & Mary N 17 hW 20-14 Richmond 7-20 VMI N 22 nL1 VT 105-311

1952 (5-6) Coach: Frank O. Moseley

S 13 nW6 19-14 Marshall S 20 aW 27-14 Davidson The Citadel S 27 aW 14- 7 O 04 nL1 0-42 Virginia O11 aL 0-33 Alabama 0- 6 G-W O 18 hL O 25 aL 27-34 W&L N 01 aW 20- 2 Richmond N 08 hL 15-35 Wm & Mary 7-27 West Virginia N 15 al N 27 nW1 26- 7 VMI

1953 (5-5)

Coach: Frank O. Moseley

VT 155-221

S 19 nW6 7- 0 Marshall S 26 aW 20- 6 Virginia O 03 aL 13-20 Rutgers O 10 hW 21- 7 Richmond 7-13 Wm & Mary O 17 al O 24 hW 32-12 W&L O 30 nW1 22- 0 The Citadel 7-12 West Virginia N 07 nl 6 N 13 aL 0-26 Miami (Fla.) N 26 nL1 13-28 VMI VT 142-124

1954 (8-0-1)

Coach: Frank O. Moseley

S 18 hW 30-21 N.C. State S 25 nW2 32- 0 Wake Forest O 02 aW 18- 7 Clemson O 16 aW 19-12 Richmond O 23 nW1 6- 0 Virginia O 30 hT 7- 7 Wm & Mary N 05 aW 20-13 G-W N 13 hW 20- 6 Waynesburg N 25 nW1 46- 9 VMI VT 198-75

1955 (6-3-1)

Coach: Frank O. Moseley

S 17 aL 0-13 Wake Forest S 24 aW 33- 0 Pennsylvania O 01 aW 14- 7 Wm & Marv O 08 aW 24-20 Florida State O 15 hT 7- 7 Richmond O 22 nW1 17-13 Virginia 7-13 G-W O 29 hL N 05 nL1 16-21 Clemson N 12 nW6 34-26 N.C. State N 24 nW1 39-13 VMI VT 191-133

1956 (7-2-1)

Coach: Frank O. Moseley

S 15 nW6 37- 2 East Carolina S 22 aL 14-21 Tulane S 29 nW4 35- 6 N.C. State O 06 aW 20-7 Florida State O 13 hW 34- 7 Wm & Mary O 20 aW 46-14 Richmond O 27 nW1 14- 7 Virginia 6-21 N 03 aL Clemson N 10 hT 13-13 Wake Forest N 22 nW1 45- 0 VMI VT 264-98

1957 (4-6)

Coach: Frank O. Moseley

S 20 aW 14-13 Tulane S 28 aL 0-14 West Virginia O 05 aL 7-13 Wm & Mary O 12 hW 21-14 Villanova O 19 nL2 7-38 Virginia Florida State O 26 al 7-20 N 02 hW 42- 7 Richmond N 09 aW 10- 3 Wake Forest N 16 nl 1 0-12 N.C. State N 28 nL1 6-14 VMI VT 114-148

1958 (5-4-1)

Coach: Frank O. Moseley

S 20 nW1 28-12 West Texas State Wake Forest S 27 nl 4 6-13 O 04 hW 27-15 Wm & Mary O 11 nW1 22-13 Virginia O 18 aL 0-28 Florida State O 25 nL2 20-21 West Virginia N 01 aT 14-14 N.C. State N 08 hW 27-23 Richmond 0-41 N 15 aL Southern Miss N 27 nW1 21-16 VMI

1959 (6-4)

Coach: Frank O. Moseley

S 19 nL4 13-15 N.C. State 18-27 Wake Forest S 26 aL O 03 nW1 20-14 Wm & Mary 6- 7 Florida State O 10 hl O 17 nW2 40-14 Virginia O 24 aW 24-14 Villanova O 31 hW Richmond 51-29 N 07 aW 26-21 West Texas State N 14 aW 12- 0 West Virginia N 26 nL1 12-37 VMI VT 222-178

1960s

1960 (6-4)

Coach: Frank O. Moseley S 17 aL 14-29 N.C. State

S 24 nW2 15- 0 West Virginia O 01 aL 7-13 Clemson O 08 hW 22-13 Wake Forest O 15 aW 27- 0 Wm & Mary O 22 nW1 40- 6 Virginia O 29 aW 20- 0 Richmond N 05 hL 7- 9 Davidson N11 aL 8-21 G-W N 24 nW1 13-12 VMI

VT 173-103

1961 (4-5)

Coach: Jerry Claiborne S 16 nW1 20- 6 Wm & Mary 0-28 West Virginia O 07 aL O 14 aL 14-27 Tulane O 21 nW1 20- 0 Virginia O 28 hW 10- 7 Florida State N 04 aL 0- 11 Richmond 15-24 Wake Forest N 11 al N 17 hW 14- 3 G-W N 23 nL1 0- 6 VMI

1962 (5-5)

Coach: Jerry Claiborne

VT 93-112

S 15 aL 0- 3 Wm & Mary S 22 nW1 15-14 G-W S 29 nL2 0-14 West Virginia O 06 nW1 20-15 Virginia O 13 hW 13- 7 Richmond O 20 aL 12-20 Army O 27 aL 7-20 Florida State N 03 aW 24-22 Tulane N 10 hW 37- 8 Wake Forest N 22 nL1 9-14 VMI

VT 137-137



1963 (8-2)

Coach: Jerry Claiborne

14-33 Kentucky S 21 aL S 28 aW 27- 0 Wake Forest O 05 nW1 10- 0 Virginia O11 aW 22-8 G-W O 19 hW 28-13 Wm & Mary O 26 aW 31-23 Florida State 14-13 Richmond N 02 aW 7-13 N.C. State N 09 aL N 16 aW 28- 3 West Virginia

1964 (6-4)

Coach: Jerry Claiborne

N 28 nW1 35-20 VMI

VT 216-126

S 19 aW 18-14 Tampa S 26 nL1 21-38 Wake Forest O 03 aL 17-20 Virginia O 10 hW 33- 0 G-W O 17 hL 10-23 West Virginia O 24 hW 20- 11 Florida State O 31 aW 27-20 Wm & Marv N 07 hW 28-19 N.C. State 15-20 N 14 aL Syracuse N 26 nW1 35-13 VMI VT 224-178

1965 (7-3)

Coach: Jerry Claiborne

S 18 nW1 12- 3 Wake Forest S 25 aW 25-7 Richmond O 02 hW 9- 7 Wm & Mary O 09 aW 17-12 G-W 10-21 Vanderbilt O 16 aL O 23 hW 22-14 Virginia O 30 aL 6- 7 Florida State N 06 aL 22-31 West Virginia N 13 hW 21-19 Villanova N 25 nW1 44-13 VMI VT 188-134

1966 (8-2-1)

Coach: Jerry Claiborne

S 17 aL 0-13 Tulane S 24 hW 49- 0 G-W O 01 hT 13-13 West Virginia O 08 aW 7- 0 Kentucky O 15 nW2 21- 6 Vanderbilt Virginia O 22 aW 24- 7 O 29 hW 23-21 Florida State N 05 aW 11- 0 Wake Forest N 12 aW 20-18 Wm & Mary N 24 nW1 70-12 VMI VT 238-90

Liberty Bowl

(Dec. 10, 1966 at Memphis, Tenn.) VT 7-14 Miami (Fla.)

1967 (7-3)

Coach: Jerry Claiborne

S 16 aW 13- 3 Tampa S 23 hW 31- 7 Wm & Mary S 30 aW 15- 3 Kansas State O 07 hW 3- 0 Villanova O 14 aW 24-14 Kentucky O 21 hW 45-14 Richmond O 28 aW 20- 7 West Virginia 7-14 Miami (Fla.) N 04 hL 15-38 Florida State N 11 aL N 23 nL1 10-12 VMI VT 183-112

Jerry Claiborne guided Tech to a Southern Conference championship and two bowl games during the 1960s.

1968	(7-4)
	٠,

Coach: Jerry Claiborne

S 21 nL14 7-14 Alabama S 28 aW 12- 0 Wm & Mary O 05 hL 19-34 Kansas State 7- 6 Wake Forest O 12 hW O 18 al 8-13 Miami (Fla.) O 26 hW 27-12 West Virginia N 02 aW 40-22 Florida State 31-18 Richmond N 09 hW N 16 aW 17- 6 South Carolina N 28 nW1 55- 6 VMI

Liberty Bowl

(Dec. 14, 1968 at Memphis, Tenn.) VT 17-34 Mississippi nL

1969 (4-5-1)

Coach: Jerry Claiborne

VT 223-131

S 20 hL 13-17 Alabama S 27 aL 10-16 Wake Forest O 04 aL 10-17 Richmond 6- 7 O 11 hl Kentucky O 18 hL 16-17 South Carolina O 25 aW 21- 7 Buffalo N 01 nW1 48- 7 Wm & Mary 10-10 Florida State N 08 hT N 15 nW4 48-12 Duke N 27 nW1 52- 0 VMI VT 234-110

1970s

1970 (5-6)

Coach: Jerry Claiborne

S 12 hl 0- 7 Virginia S 19 nL14 18-51 Alabama S 26 hL 20-21 Memphis State 7-24 South Carolina O 03 al O 10 aL 9-28 Wake Forest O 17 hW 17-14 Tulsa O 24 hW 31-14 Buffalo O 31 aW 35-14 Wm & Mary 34- 7 Villanova N 07 hW 8-34 Florida State N 14 aL N 21 nW1 20-14 VMI

1971 (4-7)

Coach: Charlie Coffey

VT 199-228

S 18 hL VT 9-20 Wake Forest 16-24 Okla. State S 25 aL O 02 hL 3-17 Florida State O 09 aL 39-46 Tulsa O 16 hW 41-30 Wm & Mary O 23 hW 37-29 Ohio Univ. O 30 aL 27-33 Kentucky N 06 aW 6- 0 Virginia 29-56 N 13 aL Houston N 20 hL 8-17 Southern Miss N 27 nW1 34- 0 VMI VT 249-272

1972 (6-4-1)

Coach: Charlie Coffey

20-24 Virginia S 16 aL S 23 aL 15-27 Florida State S 30 hW 13-10 SMU O 07 hT 27-27 Houston O 14 hW 34-32 Okla. State O 21 aW 53-21 Ohio Univ. O 28 nL2 16-17 Wm & Mary N 04 hW 27-14 Southern Miss N11 hW 45-20 South Carolina N 18 aL 13-52 Alabama N 25 aW 44- 9 Wake Forest VT 307-253

1973 (2-9)

Coach: Charlie Coffey

S 08 hL 24-31 Wm & Mary S 15 aL 26-31 Kentucky S 22 aL 10-24 West Virginia S 29 al 6-37 SMU O 06 hL 24-27 South Carolina O 12 aL 27-54 Houston O 20 hW 27-15 Virginia O 27 aL 6-77 Alabama N 03 aL 16-49 Memphis State N 10 hW 36-13 Florida State 21-22 VMI N 17 hL VT 223-380

1974 (4-7)

Coach: Jimmy Sharpe

7-38 Kentucky S 14 hL S 21 aL 25-28 SMU S 28 hL 12-49 Houston O 05 nL2 17-22 VMI O 12 aW 31-17 South Carolina 27-28 O 19 al Virginia O 26 hW 41- 7 Richmond 7-14 N 01 aL Miami (Fla.) N 09 aW 34-15 Wm & Mary N 16 aW 56-21 Florida State N 23 hL 21-22 West Virginia VT 278-261

1975 (8-3)

Coach: Jimmy Sharpe

S 13 aL 8-27 Kentucky S 20 aL 11-17 Kent State S 27 hW 21- 9 Richmond O 04 aW 23-16 Auburn O11 hW 13-10 Florida State O 18 hW 24-17 Virginia O 25 aL 7-10 West Virginia N 01 nW4 24- 7 Wm & Mary N 08 aW 34-28 Houston N 15 hW 33- 0 VMI N 22 hW 40-10 Wake Forest VT 238-151

1976 (6-5)

Coach: Jimmy Sharpe

S 04 aW 23- 6 Wake Forest S11 aL 0-19 Texas A&M S 18 hW 16- 7 Southern Miss O 02 hL 15-27 Wm & Mary O 09 nW2 37- 7 VMI O 16 aW 14-10 Virginia O 23 hW 42-14 Kent State O 30 hW 24- 7 West Virginia N 06 hL 31-35 Tulsa 0-16 N 13 aL Richmond N 20 aL 21-28 Florida State VT 223-176

1977 (3-7-1)

Coach: Jimmy Sharpe S 17 hL VT 6-27 Texas A&M S 24 aL 20-21 Memphis State O 01 hL 13-31 Clemson O 08 nW2 17- 8 Wm & Mary O 15 hT 14-14 Virginia O 22 aL 14-17 Richmond O 29 aL 0-32 Kentucky N 05 hL 21-23 Florida State N 12 aL 14-20 West Virginia N 19 hW 28-10 Wake Forest N 26 hW 27- 7 VMI VT 174-210

Mickey Fitzgerald scores a touchdown against VMI in 1977.

1978 (4-7)

Coach: Bill Dooley								
S 09	hL	33-35	Tulsa					
S 16	aW	28- 6	Wake Forest					
S 23	hL	7-18	Auburn					
S 30	hW	22-19	Wm & Mary					
O 07	aL	7-38	Clemson					
O 14	hW	16- 3	West Virginia					
O 21	aL	7- 17	Virginia					
O 28	aL	0-35	Alabama					
N 04	hL	0-28	Kentucky					
N 11	aL	14-24	Florida State					
N 18	hW	28- 2	VMI					
VT 162-225								

1979 (5-6)

Coach: Bill Dooley

S 08 aW 15-14 Louisville S 15 hW 41-32 Appalachian St. S 22 hW 35-14 Wm & Marv S 29 hL Florida State 10-17 14-19 O 06 hL Wake Forest O 13 hl 0-21 Clemson O 20 hW 34- 0 Richmond O 27 aL 7-31 N 03 al 23-34 West Virginia N 10 aL 18-20 Virginia N 17 hW 27-20 VMI VT 224-222

1980s

1980 (8-4)

Coach: Bill Dooley S 06 aW 16- 7 Wake Forest S 13 hW 35- 7 East Tenn. St. S 20 hW 7- 3 Wm & Mary S 27 hW 38- 6 James Madison O 04 al 10-13 Clemson O11 hW 34- 7 Rhode Island O 18 hW 30- 0 Virginia O 25 al 7-18 Richmond N 01 hW 34- 11 West Virginia 7-31 N 08 aL Florida State N 15 nW4 21- 6 VMI

VT 239-109 **Peach Bowl**

(Jan. 2, 1981 at Atlanta, Ga.) nl VT 10-20 Miami (Fla.)

1981 (7-4)

Coach: Bill Dooley

28-12 Richmond S 12 hW S19 hW 47- 3 Wm & Mary S 26 hW 30-14 Wake Forest 0.03 hW17-13 Memphis State O 10 aL 7-14 Duke O 17 aL 6-27 West Virginia O 24 hW 34-12 Appalachian St. O 31 aW 29- 3 Kentucky 14-21 N 14 aL Miami (Fla.) VMI N 21 hL 0- 6 N 28 aW 20- 3 Virginia VT 232-128



1982 (7-4) Coach: Bill Dooley

Coac	II. DIII	Dooley							
S 04	aW	20- 9	Richmond						
S 18	hL	8-14	Miami (Fla.)						
S 25	hW	47- 3	Wm & Mary						
O 02	hL	10-13	Wake Forest						
O 09	aW	22-21	Duke						
O 16	hL	6-16	West Virginia						
O 23	hW	34- 0	Appalachian St.						
O 30	hW	29- 3	Kentucky						
N 13	aL	0-45	Vanderbilt						
N 20	nW4	14- 3	VMI						
N 25	hW	21-14	Virginia						
VT 211-141									

1983 (9-2)

Coac	h: Bill	Dooley	
S 10	hL	6-13	Wake Forest
S 17	aW	17-10	Memphis State
S 24	hW	28- 0	VMI
O 01	hW	31- 0	Louisville
O 08	hW	27-14	Duke
O 15	aL	0-13	West Virginia
O 22	hW	38- 0	Richmond
O 29	hW	59-21	Wm & Mary
N 05	aW	26-10	Tulane
N 12	hW	21-10	Vanderbilt
N 19	aW	48- 0	Virginia
	VT (-	

1984 (8-4)

Coach: Bill Dooley

S 08 aW 21-20 Wake Forest 7-14 S 15 hL West Virginia S 22 hW 21-13 Richmond S 29 hL 23-26 Virginia O 06 nW4 54- 7 VMI O 13 hW 27- 0 Duke O 20 hW 38-14 Wm & Marv O 27 aW 9- 7 Temple N 03 hW 13- 6 Tulane N 10 aL 10-17 Clemson N 17 aW 23- 3 Vanderbilt VT 246-127

Independence Bowl

(Dec. 15, 1984 at Shreveport, La.) VT 7-23 Air Force

1985 (6-5)

Coach: Bill Dooley

A 31 aL Cincinnati S 07 hL Richmond 14-24 S 14 hl 17-20 Clemson S 28 hW 24-14 Syracuse O 05 al 9-24 West Virginia O 12 hW 40-10 Wm & Mary O 19 aW 28-10 Virginia O 26 aL 18-35 Florida N 02 hW 31-10 Memphis State N 09 hW 41-17 Louisville N 16 aW 38-24 Vanderbilt VT 274-219

1986 (10-1-1)*

Coac	h: Bil	I Dooley	
S 06	hL	20-24	Cincinnati
S 13	aW	20-14	Clemson
S 20	aW	26-17	Syracuse
S 27	hW	37-10	East Tenn. S
O 04	hW	13- 7	West Virginia
O 11	hΤ	27-27	South Caroli
O 18	Fn4	13-29	Temple

O 25 hW 42-10 Virginia N 01 hW 17-15 Kentucky N 08 aW 17-10 Richmond

N 15 hW 29-21 Vanderbilt VT 261-184

New Peach Bowl

(Dec. 31, 1986 at Atlanta, Ga.) VT 25-24 N.C. State

*Temple forfeited game because of an ineligible player.

Continued ...

1987 (2-9)

Coach:	Frank	Beamer

S 12	hL	10-22	Clemson		
S 19	aL	13-14	Virginia		
S 26	hL	21-35	Syracuse		
O 03	hW	31-11	Navy		
O 10	aL	10-40	South Carolina		
O 17	hL	23-32	East Carolina		
O 24	aL	38-57	Tulane		
O 31	aL	7-14	Kentucky		
N 07	aL	16-28	West Virginia		
N 14	aL	13-27	Miami (Fla.)		
N 21	hW	21-20	Cincinnati		
VT 203-300					

1988 (3-8)

Coach: Frank Beamer

Cuac	II. FIG	Cuacii. Frank Deamer					
S 03	aL	7-40	Clemson				
S 10	hW	27-16	East Carolina				
S 17	aL	13-35	Southern Miss				
S 24	aL	0-35	Syracuse				
O 01	hL	10-22	West Virginia				
O 08	hL	24-26	South Carolina				
O 15	aW	41-14	Cincinnati				
O 29	hL	10-16	Virginia				
N 05	aL	3-13	Louisville				
N 12	aL	14-41	Florida State				
N 19	hW	27- 6	James Madison				
VT 176-264							

1989 (6-4-1)

Coach: Frank Beamer

S 02	hW	29- 3	Akron
S 09	аТ	17-17	South Carolina
S 16	hL	7-27	Clemson
S 23	hW	23- 0	Temple
O 07	aW	12-10	West Virginia
0 14	hL	7-41	Florida State
O 21	aL	10-14	East Carolina
O 28	hW	30-13	Tulane
N 04	hW	18- 0	Vanderbilt
N 11	aL	25-32	Virginia
N 18	aW	25-23	N.C. State
	VT 2	203-180	

1990s

1990 (6-5) Coach: Frank Beamer

S 01	aL	13-20	Maryland
S 08	hW	21- 7	Bowling Green
S 15	aW	24-23	East Carolina
S 22	hL	24-35	South Carolina
S 29	aL	28-39	Florida State
O 06	hW	26-21	West Virginia
O 20	aL	28-31	Temple
O 27	hW	20-16	Southern Miss
N 03	hW	20-16	N.C. State
N 10	aL	3- 6	Georgia Tech
N 24	hW	38-13	Virginia
	VT 2		

1991 (5-6)

Coach: Frank Beamer

A 31	hW	41-12	James Madison
S 07	aL	0- 7	N.C. State
S 21	aL	21-28	South Carolina
S 28	aL	17-27	Oklahoma
O 05	aW	20-14	West Virginia
O 12	nL20	20-33	Florida State
O 19	hW	56- 9	Cincinnati
O 26	hW	41-13	Louisville
N 09	hW	42-24	Akron
N 16	hL	17-24	East Carolina
N 23	aL	0-38	Virginia
	VT 2	275-229	

1992 (2-8-1)

Coach: Frank Beamer

S 05	hW	49-20	James Madisor		
S 12	aL	27-30	East Carolina		
S 19	aW	26- 7	Temple		
S 26	hL	7-16	West Virginia		
O 10	aL	17-21	Louisville		
O 17	hΤ	13-13	N.C. State		
O 24	hL	23-43	Miami (Fla.)		
O 31	aL	49-50	Rutgers		
N 07	aL	9-28	Syracuse		
N 14	hL	12-13	Southern Miss		
N 21	hL	38-41	Virginia		
VT 270-282					

1993 (9-3)

Coach: Frank Beamer

S 04	hW	33-16	Bowling Green		
S 11	aW	63-21	Pittsburgh		
S 18	aL	2-21	Miami (Fla.)		
S 25	hW	55-28	Maryland		
O 02	aL	13-14	West Virginia		
O 16	hW	55- 7	Temple		
O 23	hW	49-42	Rutgers		
O 30	hW	31-12	East Carolina		
N 06	aL	34-48	Boston Colleg		
N 13	hW	45-24	Syracuse		
N 20	aW	20-17	Virginia		
VT 400-250					

Independence Bowl

(Dec. 31, 1993 at Shreveport, La.) VT 45-20 Indiana

1994 (8-4)

Coach: Frank Beamer

S 03	hW	34- 7	Arkansas State
S 10	aW	24-14	Southern Miss
S 17	aW	12- 7	Boston College
S 22	hW	34- 6	West Virginia
O 01	aL	20-28	Syracuse
O 08	hW	41-13	Temple
O 15	aW	27-20	East Carolina
O 22	hW	45- 7	Pittsburgh
O 29	aL	3-24	Miami (Fla.)
N 12	hW	41-34	Rutgers
N 19	hL	23-42	Virginia
	VT	304-202	

Gator Bowl

(Dec. 30, 1994 at Gainesville, Fla.) VT 23-45 Tennessee nl



Coach: Frank Beamer

507	nL	14-20	Boston College
S 16	hL	0-16	Cincinnati
S 23	hW	13- 7	Miami (Fla.)
S 30	aW	26-16	Pittsburgh
O 07	aW	14- 0	Navy
O 14	hW	77-27	Akron
O 21	aW	45-17	Rutgers
O 28	aW	27- 0	West Virginia
N 04	hW	31- 7	Syracuse
N 11	nW18	338-16	Temple
N 18	aW	36-29	Virginia
	VT 3	321-155	

Sugar Bowl

(Dec. 31, 1995 at New Orleans, La.) VT 28-10 Texas

1996 (10-2)

Coach: Frank Beamer

S 07	aW	21-18	Akron
S 14	aW	45- 7	Boston College
S 21	hW	30-14	Rutgers
S 28	aL	21-52	Syracuse
O 12	hW	38- 0	Temple
O 26	hW	34-17	Pittsburgh
N 02	hW	47-16	SW Louisiana
N 09	hW	35-14	East Carolina
N 16	aW	21- 7	Miami (Fla.)
N 23	hW	31-14	West Virginia
N 29	hW	26- 9	Virginia
	VT :		

Orange Bowl

(Dec. 31, 1996 at Miami, Fla.) VT 21-41 Nebraska

1997 (7-5)

Coach: Frank Beamer

A 30	aW	59-19	Rutgers	
S 13	hW	31- 3	Syracuse	
S 20	aW	23-13	Temple	
S 27	hW	50- 0	Arkansas State	
O 04	hL	17-24	Miami (Ohio)	
011	hW	17- 7	Boston College	
O 25	aL	17-30	West Virginia	
N 01	hW	37- 0	UAB	
N 08	hW	27-25	Miami (Fla.)	
N 22	aL	23-30	Pittsburgh	
N 28	aL	20-34	Virginia	
VT 321-185				

Gator Bowl

(Jan. 1, 1998 at Jacksonville, Fla.) VT 3-42 North Carolina

1998 (9-3)

Coach: Frank Beamer

S 05	hW	38- 3	East Carolina		
S 12	aW	37- 0	Clemson		
S 19	aW	27-20	Miami (Fla.) (OT)		
S 26	hW	27- 7	Pittsburgh		
O 08	aW	17- 0	Boston College		
O 17	hL	24-28	Temple		
O 24	aW	41- 0	UAB		
O 31	hW	27-13	West Virginia		
N 14	aL	26-28	Syracuse		
N 21	hW	47- 7	Rutgers		
N 28	hL	32-36	Virginia		
VT 040 140					

Music City Bowl

(Dec. 29, 1998 at Nashville, Tenn.) VT 38- 7 Alabama nW

Jermaine Holmes hauls in the winning touchdown reception in the Hokies' 36-29 win over Virginia in 1995.

1999 (11-1)

Coach: Frank Beamer

S 04	hW	47- 0	James Madison
S 11	hW	31-10	UAB
S 23	hW	31- 11	Clemson
O 02	aW	31- 7	Virginia
O 09	aW	58-20	Rutgers
O 16	hW	62- 0	Syracuse
O 30	aW	30-17	Pittsburgh
N 06	aW	22-20	West Virginia
N 13	hW	43-10	Miami (Fla.)
N 20	aW	62- 7	Temple
N 26	hW	38-14	Boston College
	VT	455-116	

Sugar Bowl

(January 4, 2000 at New Orleans, La.) VT 29-46 Florida State

2000s

2000 (11-1)

Coac	Coacii. Frank Deamer						
S 02	hW	52-23	Akron				
S 07	aW	45-28	East Carolina				
S 16	hW	49- 0	Rutgers				
S 30	aW	48-34	Boston College				
O 07	hW	35-13	Temple				
0 12	hW	48-20	West Virginia				
O 21	aW	22-14	Syracuse				
O 28	hW	37-34	Pittsburgh				
N 04	aL	21-41	Miami				
N 11	aW	44-21	UCF				
N 25	hW	42-21	Virginia				
	VT	443-249					

Gator Bowl

(January 1, 2001 at Jacksonville, Fla.) VT 41-20 Clemson

2001 (8-4)

Coach: Frank Beamer

Coacii. I falik Dealliel					
S 01	hW	52-10	Connecticut		
S 08	hW	31- 0	Western Michigan		
S 22	aW	50- 0	Rutgers		
S 29	hW	46- 14	UCF		
O 06	aW	35- 0	West Virginia		
O 13	hW	34-20	Boston College		
O 27	hL	14-22	Syracuse		
N 03	aL	7-38	Pittsburgh		
N 11	aW	35- 0	Temple		
N 17	aW	31-17	Virginia		
D 01	hL	24-26	Miami		
	VT	359-147			

Gator Bowl

(January 1, 2002 at Jacksonville, Fla.) VT 17-30 Florida State

Neutral Sites

- Roanoke
- Richmond Lynchburg
- 4. 5. Norfolk
- Winston-Salem, N.C.
- 6. 7. Bluefield, W. Va.
- 8. Staunton
- 9. 10. Charlotte, N.C.
- Danville Knoxville, Tenn. 11.
- 12. Columbia, S.C.
- Huntington, W. Va.
- Birmingham, Ala.
- 15. Greensboro, N.C.
- Charleston, W. Va. Louisville, Ky. Washington, D.C. 16. 17.
- 18.
- Raleigh, N.C.
- Orlando, Fla.
- 21. Portsmouth 22 Alexandria
- Baltimore, Md.

Tech vs. All Opponents

ALL-TIME RECORD: 588-401-46 (1,035 GAMES, 108 SEASONS)

(20	02 opp	onents i	in bold t	type)			
Air Force Akron Alabama Alabama-Birmingham Alleghaney Institute Appalachian State Arkansas State Army Auburn	Met 1 5 11 3 1 3 2 6 4	Series Began 1984 1989 1932 1997 1896 1979 1994 1905 1924	Year 1984 2000 1998 1999 1896 1982 1997 1962 1978	Score 7-23 52-23 38-7 31-10 20-0 34-0 50-0 12-20 7-18	W 0 5 1 3 1 3 2 1 1	L 1 0 10 0 0 0 0 5 2	T 0 0 0 0 0 0 0 1
Bellevue Belmont Athletic Club Boston College Bowling Green Bucknell Buffalo	1 1 9 2 1 2	1898 1918 1993 1990 1906 1969	1898 1918 2001 1993 1906 1970	29-0 30-0 34-20 33-16 0-10 31-14	1 1 7 2 0 2	0 0 2 0 1 0	0 0 0 0
Camp Humphreys Catawba Catholic University Central Florida Centre Chattanooga Cincinnati Citadel Clemson Colgate Connecticut Cornell Cumberland	1 3 1 1 5 1 7 2 28 2 1 1	1918 1940 1922 2000 1920 1927 1946 1952 1900 1927 2001 1915 1905	1918 1942 1922 2001 1940 1927 1995 1953 2001 1928 2001 1915 1905	33-6 28-14 73-0 46-14 10-6 13-14 0-16 22-0 41-20 14-35 52-10 0-45 12-0	1 3 1 2 0 3 2 10 1 1 0	0 0 0 0 3 1 4 0 17 1 0	0 0 0 0 0 0 0 0 0
Dartmouth Davidson Duke	1 14 11	1926 1903 1937	1926 1960 1984	0-21 7-9 27-0	0 10 4	1 3 7	0 1 0
East Carolina East Tennessee State Emory & Henry	12 2 6	1956 1980 1893	2000 1986 1938	45-28 37-10 33-0	8 2 5	4 0 1	0 0 0
Florida Florida State Furman	2 31 4	1934 1955 1939	1985 2002 1947	18-35 17-30 20-6	0 10 4	2 20 0	0 1 0
Gallaudet George Washington Georgetown Georgia Georgia Tech Guilford	1 19 8 2 1	1905 1907 1901 1931 1990 1898	1905 1966 1941 1932 1990 1898	56-0 49-0 3-0 7-6 3-6 17-0	1 11 4 1 0	0 8 4 1 1 0	0 0 0 0 0
Hampden-Sydney Houston	24 5	1896 1971	1937 1975	31-0 34-28	24 1	0 3	0 1
Indiana	1	1993	1993	45-20	1	0	0
James Madison	5	1980	1999	47-0	5	0	0
Kansas State Kent State Kentucky King College	2 2 19 6	1967 1975 1926 1897	1968 1976 1987 1931	19-34 42-14 7-14 33-0	1 1 6 6	1 1 11 0	0 0 2 0
Louisville	6	1979	1992	17-21	4	2	0

10-0

1925


Lynchburg College

						•	
	Times	Series	Last N	leeting			
	Met	Began	Year	Score	W	L	Т
Marshall	7	1913	1953	7-0	5	2	0
Maryland	30	1897	1993	55-28	13	17	0
Maryville College	1	1896	1896	52-0	1	0	0
Medical College of Va.	1	1912	1912	0-10	0	1	0
Memphis State	6	1970	1985	31-10	3	3	0
Miami, Fla.	19	1953	2001	24-26	5	14	0
Miami, Ohio	1	1997	1997	17-24	0	1	0
Mississippi	2	1913	1969	17-34	1	1	0
Morris-Harvey	3	1911	1921	54-7	3	0	0
Nashville	1	1904	1904	32-0	1	0	0
Navy	10	1904	1904	32-0 14-0	3	7	0
Nebraska	1	1996	1996	21-41	0	1	0
North Carolina	27	1895	1998	3-42	12	9	6
North Carolina State	44	1900	1992	13-13	23	17	4
Tronus Gardinia Grand	• •					• •	
Ohio University	2	1971	1972	53-21	2	0	0
Oklahoma	1	1991	1991	17-27	0	1	0
Oklahoma State	2	1971	1972	34-32	1	1	0
Pennsylvania	2	1929	1955	33-0	1	1	0
Pittsburgh	9	1993	2001	7-38	7	2	0
Princeton	3	1908	1912	0-31	0	3	0
Quantico Marines	2	1949	1950	21-61	0	2	0
Randolph-Macon	4	1893	1939	26-0	3	1	0
Rhode Island	1	1980	1980	34-7	1	Ó	0
Richmond	51	1897	1986	17-10	37	10	4
Roanoke College	28	1894	1937	27-7	26	0	2
Roanoke YMCA	1	1895	1895	16-2	1	Ö	0
Rutgers	12	1920	2001	50-0	9	3	Ŏ
J							
Saint Albans	9	1893	1903	29-0	8	1	0
SMU	3	1972	1974	25-28	1	2	0
South Carolina	20	1905	1991	21-28	7	11	2
Southern Mississippi	8	1958	1994	24-14	4	4	0
Southwestern Louisiana	1 15	1996	1996	47-16 14-22	1 7	0 8	0 0
Syracuse	15	1964	2001	14-22	′	0	U
Tampa	2	1964	1967	13-3	2	0	0
Temple	15	1934	2001	35-0	12	3	0
Tennessee	7	1896	1994	23-45	2	5	0
Texas	1	1995	1995	28-10	1	0	0
Texas A&M	2	1976	1977	6-27	0	2	0
Third Corps Area	1	1923	1923	17-21	0	1	0
Tulane	9	1956	1989	30-13	5	4	0
Tulsa	4	1970	1978	33-35	1	3	0
Vanderbilt	9	1930	1989	18-0	6	3	0
Vanderbiit Villanova	5	1957	1970	34-7	5	0	0
Virginia	83	1895	2001	31-17	42	36	5
VMI	79	1894	1984	54-7	49	25	5
VPI Stars	1	1913	1913	20-12	1	0	Ö
	•				•	·	·
Wake Forest	32	1916	1984	21-20	20	11	1
Washington & Lee	48	1895	1953	32-12	23	20	5
Waynesburg	1	1954	1954	20-6	1	0	0
West Texas State	2	1958	1959	26-21	2	0	0
West Virginia Wesleyan	1	1914	1914	0-13	0	1	0
West Virginia	47	1912	2001	35-0	20	26	1
Western Maryland	2	1910	1912	44-0	2	0	0
Western Michigan	1	2001	2001	31-0	1	0	0
William & Mary	61	1904	1985	40-10	39	18	4
Yale	2	1911	1916	0-19	0	2	0
			.0.0		ŭ	117	,

Tech and the AP Rankings

ALL-TIME GAMES VERSUS TEAMS IN THE ASSOCIATED PRESS POLL

Date VT Rank		Opponent	Rank W/L Score				
10/26/46	-	N.C. State	12	hW 14-6			
10/18/47	-	Army	7	hL 19-21			
10/23/48	-	Duke	16	nL 0-7			
10/30/48	-	Army	5	aL 7-49			
10/4/52	-	Virginia	16	nL 0-42			
10/11/52	-	Alabama	18	aL 0-33			
11/07/53	-	West Virginia	7	nL 7-12			
9/29/56	-	N.C. State	20	nW 35-6			
11/3/56	15	Clemson	13	aL 6-21			
11/16/57	-	N.C. State	19	nL 0-12			
11/28/57	-	VMI	17	nL 6-14			
10/1/60	-	Clemson	7	aL 7-13			
10/24/64	-	Florida State	10	hW 20-11			
12/10/66	-	Miami	9	nL 7-14			
9/21/68	-	Alabama	7	nL 7-14			
10/18/68	-	Miami	12	aL 8-13			
11/2/68	-	Florida State	18	aW 40-22			
9/20/69	-	Alabama	15	hL 13-17			
11/13/71	-	Houston	18	aL 29-56			
9/23/72	-	Florida State	17	aL 15-27			
10/14/72	-	Oklahoma	19	hW 34-32			
11/18/72	-	Alabama	2	aL 13-52			
10/12/73	-	Houston	14	aL 27-54			
10/27/73	-	Alabama	2	aL 6-77			
9/11/76	-	Texas A&M	14	aL 0-19			
9/17/77	-	Texas A&M	7	hL 6-27			
10/29/77	-	Kentucky	7	aL 0-32			
11/5/77	-	Florida State	15	hL 21-23			
10/28/78	-	Alabama	3	aL 0-35			
9/29/79	-	Florida State	12	hL 10-17			
10/27/79	-	Alabama	1	aL 7-31			
11/8/80	-	Florida State	3	aL 7-31			
1/2/81	-	Miami	20	nL 10-20			
11/14/81	-	Miami	12	aL 14-21			
9/18/82	-	Miami	15	hL 8-14			



Tech's defense kept the pressure on **West Virginia** quarterback Major Harris on the way to a 12-10 victory over the ninth-ranked **Mountaineers** in 1989.

Rank W/L Score

Date VT Ra	nk	Opponent	Rank	W/L	Score
10/16/82	-	West Virginia	13	hL	6-16
10/15/83	-	West Virginia	4	aL	0-13
11/26/85	-	Florida	2	aL	18-35
12/31/86	-	N.C. State	18	nW	25-24
9/12/87	-	Clemson	10	hL	10-22
11/14/87	-	Miami	3	aL	13-27
9/3/88	-	Clemson	4	aL	7-40
10/1/88	-	West Virginia	7	hL	10-22
10/8/88	-	South Carolina	a 8	hL	24-26

Duto 1.		Opponont		,_ 000.0
11/12/88	-	Florida State	5	aL 14-41
9/16/89	-	Clemson	7	hL 7-27
10/7/89	-	West Virginia	9	aW 12-10
10/14/89	-	Florida State	19	hL 7-41
11/11/89	-	Virginia	18	aL 25-32
9/29/90	-	Florida State	2	aL 28-39
11/10/90	-	Georgia Tech	7	aL 3-6
11/24/90	-	Virginia	17	hW 38-13
9/28/91	-	Oklahoma	6	aL 17-27
10/12/91	-	Florida State	1	nL 20-33
11/16/91	-	East Carolina	14	hL 17-24
11/23/91	-	Virginia	20	aL 0-38
10/17/92	-	N.C. State	21	hT 13-13
10/24/92	-	Miami	1	hL 23-43
11/7/92	-	Syracuse	10	aL 9-28
9/18/93	-	Miami	3	aL 2-21
10/2/93	-	West Virginia	25	aL 13-14
11/20/93	25	Virginia	23	aW 20-17
12/31/93	22	Indiana	21	nW 45-20
10/29/94	13	Miami	6	aL 3-24
11/19/94	14	Virginia	16	hL 23-45
9/23/95	-	Miami	17	hW 13-7
11/4/95	-	Syracuse	20	hW 31-7
11/18/95	20	Virginia	13	aW 36-29
12/31/95	13	Texas	9	nW 28-10
11/16/96	21	Miami	18	aW 21-7
11/23/96	17	West Virginia	23	hW 31-14
11/29/96	17	Virginia	20	hW 26-9
1/1/97	10	Nebraska	6	nL 21-41
10/25/97	19	West Virginia	21	aL 17-30

North Carolina 7 nL 3-42

Syracuse 16 hW 62-0 Miami 19 hW 43-10

Boston College 22 hW 38-14

Florida State 1 nL 29-46 Miami 3 aL 21-41 Clemson 16 nW 41-20

2 Miami 3 aL 21-41 6 Clemson 16 nW 41-20 14 Miami 1 hL 24-26

15 Florida State 24 nL 17-30

16 hL 32-36 24 aW 31-7

10/31/98 20 West Virginia 21 hW 27-13

Virginia Virginia

Date VT Rank Opponent

1/1/98

10/2/99

10/16/99 11/13/99

11/26/99

1/4/00

11/4/00 1/1/01 12/1/01

1/1/02

11/28/98 20

Miscellaneous Rankings Information

Virginia Tech's first ranking in the AP poll Oct. 4, 1954 — #19
Longest consecutive-poll streak 52 — Jan. 5, 1999 (final postseason) through present (2001 preseason)
Highest regular season ranking#2 — During the 1999 and 2000 seasons
Highest final ranking#2 after the 1999 season
First game against a ranked opponent Oct. 26, 1946 vs. #12 N.C. State — W, 14-6 @ Blacksburg, Va.
First game between two ranked teamsNov. 3, 1956 — #15 VT vs. #13 Clemson — L, 21-6 @ Clemson, S.C.
Highest ranked opponent defeated
VT has faced #1 five times Oct. 27, 1979 vs. Alabama — L, 31-7 @ Tuscaloosa, Ala. Oct. 12, 1991 vs. Florida State — L, 33-20 @ Orlando, Fla. Oct. 24, 1992 vs. Miami — L, 43-23 @ Blacksburg, Va. Jan. 4, 2000 vs. Florida State — L, 46-29 @ New Orleans, La.

Dec. 1, 2001 vs. Miami — L, 24-26 @ Blacksburg, Va.

GAMES WHEN THE HOKIES WERE RANKED BY THE AP

Date VT F	Rank	Opponent Rai	nk	W/L Score
10/16/54	16	Richmond	_	aW 19-12
10/23/54	14	Virginia	_	nW 6-0
10/30/54	14	William & Mary	_	hT 7-7
11/5/54	18	George Washingto		aW 20-13
11/3/54	15	Waynesburg	-	hW 20-13
11/15/54	16	VMI	-	nW 46-9
10/20/56	18	Richmond		aW 46-14
10/20/56	16		-	nW 14-7
11/3/56	15	Virginia Clemson	13	aL 6-21
11/6/93	25	Boston College	-	aL 0-21
11/0/93	25	•	23	aL 34-46 aW 20-17
,,	22	•	∠ა 21	nW 45-20
12/31/93			۱ -	
9/3/94	21	Arkansas State	-	hW 34-7 aW 24-14
9/10/94	21	Southern Miss	-	
9/17/94	18	Boston College	-	aW 12-7
9/22/94	14	West Virginia	-	hW 34-6
10/1/94	14	Syracuse	-	aL 20-28
10/8/94	20	Temple	-	hW 41-13
10/15/94	19	East Carolina	-	aW 27-20
10/22/94	17	Pittsburgh	-	hW 45-7
10/29/94	13	Miami	6	aL 3-24
11/12/94	16	Rutgers	-	hW 41-34
11/19/94	14	9	16	hL 23-45
12/30/94	17	Tennessee	-	nL 23-45
9/7/95	20	Boston College	-	hL 14-20
11/11/95	21	Temple	-	nW 38-16
11/18/95	20	3	13	aW 36-29
12/31/95	13	Texas	9	nW 28-10
9/7/96	15	Akron	-	aW 21-18
9/14/96	19	Boston College	-	aW 45-7
9/21/96	18	Rutgers	-	hW 30-14
9/28/96	18	Syracuse	-	aL 21-52
11/9/96	25	East Carolina	-	hW 35-14
11/16/96	21		18	aW 21-7
11/23/96	17		23	hW 31-14
11/29/96	17		20	hW 26-9
1/1/97	10	Nebraska	6	nL 21-41
9/13/97	22	Syracuse	-	hW 31-3
9/20/97	18	Temple	-	aW 23-13
9/27/97	14	Arkansas State	-	h W 50-0
10/4/97	14	Miami (Ohio)	-	hL 17-24
10/11/97	23	Boston College	-	hW 17-7
10/25/97	19		21	aL 17-30
11/1/97	23	UAB	-	hW 37-0
11/8/97	20	Miami	-	hW 27-25
11/22/97	19	Pittsburgh	-	aL 23-30
9/26/98	21	Pittsburgh	-	h W 27-7
10/8/98	17	Boston College	-	aW 17-0

Date VT F	Pank	Opponent Ran	k W	L Score	1	Date VT	Dank	Opponent	Rank	W/I	Score
10/17/98	14			24-28		9/30/00	4	Boston College		aW	48-3
		Temple		_				•			
10/24/98	23	UAB	- aV	_		10/7/00	3	Temple			35-13
10/31/98	20	West Virginia 2	1 hV	V 27-13		10/12/00	3	West Virginia	-		48-20
11/14/98	16	Syracuse	- aL	26-28		10/21/00	2	Syracuse	-	aW	22-14
11/21/98	23	Rutgers	- hV	V 47-7		10/28/00	2	Pittsburgh	-	hW	37-34
11/28/98	20	Virginia 1	6 hL	32-36		11/4/00	2	Miami	3	aL	21-41
9/4/99	11	James Madison	- hV	V 47-0		11/11/00	8	UCF	-	aW	44-21
9/11/99	11	UAB	- hV	V 31-10		11/25/00	6	Virginia	-	hW	42-21
9/23/99	8	Clemson	- hV	V 31-11		1/1/01	6	Clemson	16	nW	41-20
10/2/99	8	Virginia 2	4 aV	V 31-7		9/1/01	9	Connecticut	-	hW	52-10
10/9/99	5	Rutgers	- aV	V 58-2		9/8/01	9	Western Michi	gan-	hW	31-0
10/16/99	4	Syracuse 1	6 hV	V 62-0		9/22/01	9	Rutgers	-	aW	50-0
10/30/99	3	Pittsburgh	- aV	V 30-17		9/29/01	8	UCF	-	hW	46-14
11/6/99	3	West Virginia	- aV	V 22-20		10/6/01	8	West Virginia	-	aW	35-0
11/13/99	2	Miami 1	9 hV	V 43-10		10/13/01	6	Boston College	e -	hW	34-20
11/20/99	2	Temple	- aV	V 62-7		10/27/01	5	Syracuse	-	hL	14-22
11/26/99	2	Boston College 2	2 hV	V 38-14		11/3/01	12	Pittsburgh	-	aL	7-38
1/4/00	2	Florida State	1 nL	29-46		11/10/01	23	Temple	-	hW	35-0
9/2/00	11	Akron	- hV	V 52-23		11/17/01	18	Virginia .	-	aW	31-17
9/7/00	10	East Carolina	- aV	V 45-28		12/1/01	14	Miami	1	hL	24-26
9/16/00	8	Rutgers	- hV	V 49-0		1/1/01	15	Florida State	24	nL	17-30



Jay Hagood and Tech fans celebrate Tech's 28-10 Sugar Bowl victory over Texas in 1995 that earned the Hokies the No. 9 spot in the final AP Poll

Virginia Tech's Current Run in the National Polls

Virginia Tech has been a regular	1	994		1	995		19	996)	1	997	7	19	1998 1999		2	2000		2001					
in the national	Date	AP	USAT	Date	AP	USAT	Date	AP	USAT	Date	AP	USAT	Date	AP	USAT	Date	AP	USAT	Date	AP	USAT	Date	AP	USAT
polls the past nine	of Poll	Poll	/ESPN	of Poll	Poll /	ESPN	of Poll	Poll /	/ESPN	of Poll	Poll	/ESPN	of Poll	Poll	/ESPN	of Poll	Poll	/ESPN	of Poll	Poll /	ESPN	of Poll	Poll	/ESPN
	Pre.	#22	#19	Pre.	#24	NR	Pre.	#16	#15	Pre.	NR	#25	Pre.	NR	NR	Pre.	#13	#14	Pre.	#11	#10	Pre.	#9	#9
seasons, finishing	8/30	#21	no poll	8/28	#24 r	llog or	8/25	#14	no poll	8/25	NR	no poll	9/6	NR	NR	8/29	#11	no poll	8/28	#11	#10	8/27	#9	#9
as high as No. 2 in	9/4	#21	#18	9/3	#20	#22	9/1	#15	#14	8/31	NR	#22	9/13	NR	#21	9/5	#11	#11	9/3	#10	#9	9/2	#9	#9
the final AP poll	9/11	#18	#16	9/10	NR	NR	9/8	#19	#19	9/7	#22	#19	9/20	#21	#19	9/12	#10	#10	9/10	#8	#8	9/9	#9	#9
following the 1999	9/18	#14	#12	9/17	NR	NR	9/15	#18	#16	9/14	#18	#14	9/27	#19	#16	9/19	#8	#8	9/17	#5	#4	9/23	#8	#7
season.	9/25	#14	#10	9/24	NR	NR	9/22	#18	#16	9/21	#14	#12	10/4	#17	#15	9/26	#8	#7	9/24	#4	#4	9/30	#8	#6
1002	10/2	#20	#17	10/1	NR	NR	9/29	NR	#23	9/28	#14	#12	10/11	#14	#10	10/3	#5	#5	10/1	#3	#3	10/7	#6	#5
1993	10/9	#19	#14	10/8	NR	NR	10/6	NR	#23	10/5	#23	#20	10/18	#23	#21	10/10	#4	#4	10/8	#3	#2	10/14	#6	#4
Date AP USAT	10/16	#17	#13	10/15	NR	NR	10/13	NR	#23	10/12	#22	#19	10/25	#20	#17	10/17	#4	#4	10/15	#2	#2	10/21	#5	#4
of Poll Poll /ESPN	10/23	#13	#10	10/22	NR	NR	10/20	NR	#21	10/19	#19	#17	11/2	#15	#14	10/24	#3	#3	10/22	#2	#2	10/28	#12	#12
10/24 NR #24	10/30	#17	#16	10/29	NR	NR	10/27	NR	#20	10/26	#23	#22	11/9	#16	#12	10/31	#3	#3	10/29	#2	#2	11/4	#23	#22
10/31 #25 #23	11/6	#16	#12	11/5	#21	#19	11/3	#25	#17	11/2	#20	#18	11/16	#23	#20	11/7	#2	#2	11/5	#8	#8	11/11	#18	#17
11/7 NR NR	11/13	#14	#11	11/12	#20	#18	11/10	#21	#13	11/9	#19	#17	11/23	#20	#19	11/14	#2	#2	11/12	#7	#7	11/18	#16	#15
11/14 #25 #23	11/20	#18	#16	11/19	#13	#11	11/17	#17	#9	11/16	#19	#15	11/30	#25	#24	11/21	#2	#2	11/19	#6	#5	11/25	#14	#13
11/21 #22 #20	11/27	#17	#15	11/26	#13	#11	11/24	#17	#9	11/23	NR	#21	Final Re			11/28	#2	#2	11/26	#6	#5	12/2	#15	#16
11/28 #22 #22	Final Re			Final Re			12/1	#11	#9	11/30	NR	NR	i iliai i io	NR	#24	Final Re			Final Re			Final Re		
Final Regular Season	1 11101 110	#17	#15	i iiiai i io	#13	#11	Final Re			Final Re			Final Po			1 11101 110	#2	#2	i iliai i io	#6	#5	i iiiai i to	#15	#16
#22 T- #20	Final Po			Final Po			- marrio	#10	#9	1	NR	NR	i mari o	23	19	Final Po			Final Po			Final Po		
Final Postsesason	1	NR	#24	i iiiai i u	#10	#9	Final Po			Final Po				20	13	' ''''	#2	#3	i iiiai i o	#6	#6	imaiio	#18	#18
#22 #20		MIL	π ∠ 4		π10	17-3	inalio	#13	#12	' ''''	NR	NR					π2	πυ		π0	#10		π 1 0	π10

Football Team Awards

MEN WHO HAVE LED THE HOKIES UNDER COACH BEAMER

/	
Most Valuable Player	
1989 S	cott Hill.
Randy	Cockrel
1990Jimmy	Whitten
W	ill Furrer
1991 Ph	il Bryant
1992 Jerome	
1993 Maurice D	
1994 Corne	
1995 Corne	
1996 Jim Druck	
1997	
Marcu	
1998Corey	v Moore.
	Al Clark
1999 Mich	nael Vick
2000 Le	
2001 Be	
	,
Outstanding Senior	
1989 Sea	
1990 Darwin H	Herdman
1991 Greg	
1992 Mark Po	
1993 Steve	Sanders
1004 Kovi	

Outstan	ding Senior
1989	Sean Lucas
1990	Darwin Herdman
1991	Greg Daniels
1992	Mark Poindexter
1993	Steve Sanders
1994	Kevin Martin
1995	Bryan Still
1996	Waverly Jackson,
	Bryan Jennings
1997	Michael Stuewe
1998	Loren Johnson
1999	Carl Bradley
2000	Cory Bird
	Browning Wynn

Outstanding Defensive Lineman

1989	Scott Hill
1990	Jimmy Whitten
1991	Wooster Pack
1992	Jerome Preston
1993	J.C. Price
1994	Cornell Brown
1995	J.C. Price
1996	Cornell Brown
1997	Kerwin Hairston
1998	John Engelberger
1999	Corey Moore
2000	David Pugh
2001	David Pugh

Outstanding Linebacker

1989	Randy Cockrell
1990	Archie Hopkins
1991	P.J. Preston
1992	Ken Brown
1993	Ken Brown
1994	George Del Ricco
1995	George Del Ricco
1996	Myron Newsome
1997	Steve Tate
1998	Jamel Smith
	Jamel Smith
2000	Ben Taylor
2001	Ben Taylor

^	utstandi	D		D	
	HITSTANGI	na i	etensi	VP K	ark

1989 .	Damien Russell
1990 .	Damien Russell
1991 .	Damien Russell
1992 .	Tyronne Drakeford
	Scott Jones
1994 .	William Yarborough
1995 .	William Yarborough
	Torrian Gray
1997 .	Pierson Prioleau
1998 .	Pierson Prioleau
1999 .	Anthony Midget
2000 .	Ronyell Whitaker
2001	Ronyell Whitaker
	Willie Pile, Kevin McCadam

Outstanding Specialist

Outstanding .	opecialist
1989	Mickey Thomas
1990	Chris Baucia,
	Marcus Mickel
1991	Bo Campbell
1992	James Depoy,
	Brian Reaves
	Robbie Colley
1994	Robbie Colley
1995	Atle Larsen
1996	Shawn Scales
1997	Shayne Graham
1998	Jimmy Kibble
1999	Shayne Graham
2000	Carter Warley
2001	Wayne Ward

Outstanding Offensive Lineman

Lincinan	
1989	Eugene Chung
1990	Eugene Chung
1991	Eugene Chung
1992	Jim Pyne
1993	Jim Pyne
1994 Jay Hago	ood, Chris Malone
1995	Billy Conaty
1996	Billy Conaty
1997	Gennaro DiNapoli
1998	Derek Smith
1999	Keith Short
2000	Matt Lehr
2001	Matt Wincek
	Steve DeMasi

Outstanding Offensive Back

Outstanding	Offensive Back
1989	Vaughn Hebron
1990 Vaugh	nn Hebron Phil Bryant
1991	Phil Bryant
1992	Tony Kennedy
1993	Dwayne Thomas
1994	Dwayne Thomas
1995	Dwayne Thomas
1996	Ken Oxendine,
	Brian Edmonds
1997	Ken Oxendine
1998	Shyrone Stith
1999	Shyrone Stith
2000	Lee Suggs
2001	Jarrett Ferguson

Outstanding Receiver

Myron Richardson	1989
Nick Cullen	1990
Bo Campbell	1991
Antonio Freeman	1992
Antonio Freeman	1993
Bryan Still	1994
Jermaine Holmes	1995
Bryan Jennings	1996
Shawn Scales	1997
Ricky Hall	1998
André Davis	1999
Emmett Johnson	2000
André Davis	2001

Blacksburg Sports Club Paul Frederick Cobb Award

This award is given in memory of former Tech player Freddie Cobb, who was awarded the Navy Cross for heroism in Vietnam. It goes to the most spirited player.

1993	 Jim Petrovich
1994	 William Ferrell
1995	 Chris Malone,
	Jeff Holland
1996	 Shaine Miles
1997	 Danny Wheel
1998	 Tyron Edmond
1999	 Jimmy Kibble
2000	 Tee Butler
	Benny Wolfe
2001	 Brian Welch

John William Schneider Award

This is given in memory of former player William Schneider, who was killed in an automobile crash. It goes to a player who excels in athletics, scholarship and leadership.

1989	Rich Fox
1990	Lamar Smith
1991	Will Furrer
	Kirk Alexander
1993	Marcus McClung
1994	Chris Peduzzi
1995	Lawrence Lewis,
	Jim Baron
1996	Brandon Semones
1997	Korey Irby
1998	Ken Handy
1999	Greg Shockley,
	Steven Hunt
2000	Dave Kadela
2001	Bob Slowikowski

Lawrence R. White Award

This award is given in honor of the late Lawrence White, a former Tech linebacker who excelled in the weight room and was a positive role model for all Tech football players. It is given to the team's most outstanding strength and conditioning athlete.

1997	Todd Washington
1998	Dwight Vick
1999	Michael Hawkes
2000	Josh Redding
2001	Larry Austin

Wes Worsham Award

Named for long-time Tech supporter Wes Worsham, this award is given to a player who exceeds expectations and surprises everyone with his performance.

1997	Brad Baylor
1998	Ryan Smith
1999	Tim Schnecker
2000	Josh Redding
2001	Dan Wilkinson

Edward G. Ferrell Award

This award is given in honor of the late Eddie Ferrell, whose hard work, sense of humor, devotion and unselfishness touched thousands of athletes during his 28-year career as a trainer at Tech. It is given to the player who best exemplifies hard work and unselfishness.

1998	Lamont Pegues,
	Angelo Harrison
1999	Nathaniel Williams
2000	Anthony Lambo
2001	Chad Beasley

Williams-Moss Award

Named in honor of John E. Williams, a former Dean of the College, and Joseph S. Moss, a former player and coach at Tech. The award goes to the player who demonstrates the highest quality of leadership and character.

1999	Chris Cyrus
2000	Nick Sorensen
2001	Jarrett Ferguson

Paul Torgersen Award

Given in honor of former Tech President Paul Torgerson who has served the university with distinction for three decades in a variety of capacities. The award goes to a player who shows a commitment to hard work and great effort every time he takes the field.

1999	John Engelberger
2000	Cullen Hawkins
2001	Jake Houseright

TECH'S BOWL GAMES

1947 Sun Bowl

CINCINNATI 18, VIRGINIA TECH 6

EL PASO, Texas — The University of Cincinnati Bearcats swept to three second-half touchdowns to defeat Virginia Tech, 18-6, in the 12th annual Sun Bowl. The game marked Tech's first-ever bowl appearance and the first bowl game in which a football team from the

commonwealth of Virginia had participated.

Tech had a chance to take an early lead on the heavily-favored Bearcats, but stalled two yards short of the goal.

Quarterback Harry Walton set up the early threat with a 25-yard run to the Cincinnati 23.

Walton then caught a pass from halfback Ralph Beard to move the ball to the Bearcats' 2-yard line. From there, the big Cincinnati line held on four straight running plays.

The game remained scoreless until the third quarter when quick-opening plays from the T-formation began clicking for the Bearcats. Cincinnati halfback Hal Johnson spun through the center of the line for a 13-yard touchdown run midway through the third quarter. Keyed by a 19-

yard run by All-American halfback Roger Stephens, UC scored again on its next possession. Fullback Al Sabato plunged the final yard for the touchdown.

Tech mounted another threat late in the third quarter, marching to the UC 23 before having a pass intercepted in

> the end zone. The Hokies held the Bearcats and bounced right back. Aided by a pair of costly Cincinnati penalties,

Tech marched inside the UC 5, and Beard scored on a fourth-down run from the 1.

An interception return by

Johnson to the Tech 25 helped Cincinnati put the game away in the fourth quarter. The Bearcats promptly moved the ball to the Tech 3, where Don

McMillan carried it in for the final touchdown. The Hokies blocked all three UC extra point kicks during the game.

Cincinnati's vaunted running attack produced a total of 369 yards as the Bearcats piled up 463 yards of total offense. Tech managed 13 first downs — just three less than UC — despite gaining only 34 yards on the ground and 85

January 1, 1947 • El Paso, Texas Kidd Field at Sun Bowl Stadium • Att: 10,000						
Cincinnati 0 0 12 6 — 18 Virginia Tech 0 0 0 6 — 6 Scoring Cincinnati — touchdowns, Johnson, Sabato and McMillin Virginia Tech — touchdown, Beard						
Team Statistics First Downs Rushing yds. Passing yds. Total off. Passes Punting avg. Fumbles Penalty yds.	UC 16 369 94 463 5-19-3 19 0 85		V 1 3 8 11 4-15- 4	3 4 5 9 2 1		

through the air. The Hokies' defense contributed three interceptions in the game and lineman John Maskas blocked his seventh punt of the season.

The bowl week was marked by "unusual" weather. Three-inches of snow fell atop frozen rain the day before the game, and when kickoff time rolled around, the teams took the field under cloudy skies and below-freezing temperatures. According to one newspaper account, "blankets, fur caps, galoshes, ski suits, stocking caps and all types of winter wear were much in evidence" among the crowd of 10.000.



Tech defenders (dark jerseys) surround a Cincinnati runner during the 1947 Sun Bowl game.

1966 Liberty Bowl

MIAMI 14, VIRGINIA TECH 7

MEMPHIS, Tenn. — The Miami Hurricanes, getting second wind from a third-quarter roughing the kicker penalty, rebounded for two touchdowns in the second half to score a come-from-behind 14-7 win over Virginia Tech in the eighth annual Liberty Bowl.

In a game dominated primarily by defense, Tech got the early edge when Jimmy Richards blocked Miami's first punt of the game. The block gave the Hokies possession at the Miami 21. It took Tech just five plays to cash in on the opportunity with a 2-yard touchdown run by tailback Tommy Francisco. Jon Utin's extra-point kick gave Tech a 7-0 lead.

The Hokies got two more golden opportunities during the first half, marching inside the Miami 30 on both

occasions. Both times Tech came up empty handed, seeing one drive stall on a clipping penalty and the other end on a dropped pass at the goal line and a fumbled snap. Although Tech dominated the first half, the failed chances would come back to haunt the Hokies.

Tech's relentless defense held the Hurricanes to just 16 yards of total offense during the first half. But Miami, ranked ninth with wins over Southern Cal, Georgia and Florida, slowly, turned the tide in the second half. First, the 'Canes stopped a Tech threat with a 42-yard interception return. The play did not lead to a touchdown, but it changed the momentum of the game, as well as the battle for field position.

On its next possession, Miami got the spark it needed for its offense. After a drive stalled at the Hokies' 41, the Hurricanes got new life when a roughing the kicker penalty against Tech gave them a first down at the Tech 26. Five plays later UM quarterback Bill Miller found halfback Joe Mira for a 7-yard touchdown pass, and Ray Harris tied the game with his extra point at the 4:20 mark of the third quarter.

By the midway point of the third quarter, Miami's size and strength were starting to make a difference on defense. UM All-American defensive end Ted Hendricks and company kept the Hokies bottled up in their own territory and allowed just one second half first down.

Miami's winning drive marked the only lengthy offensive push by either team all day. The Hurricanes started at their own 30 and made the march in 10 plays,

including a key 38-yard pass from Miller to end Jim Cox that put the ball at the Tech 5. It took the 'Canes four tries to score, with fullback

Doug McGee diving over from the one on fourth down.

A Liberty Bowl record 39,101 tickets were sold for the game, but only 25,012

December 10, 1966 • Memphis, Tenn.

Miami 0 0 7 7 — 14 Virginia Tech 7 0 0 0 — 7

VT (7:34 re 1st) — Francisco 1 run (Utin kick)
UM (4:20 re 3rd) — Mira 7 pass from Miller (Harris kick)
UM (8:05 re 4th) — McGee 1 run (Harris kick)

Team Statistics	UM	VT
First Downs	11	7
Rushing yds.	55	36
Passing yds.	108	75
Total off.	163	111
Passes	10-28-0	6-16-1
Punts-avg.	8-30.1	11.39.3
Fumbles lost	1	2
Penalties-yds.	7-80	6-57


Individual Leaders

Rushing — VT, Francisco 21-55, Garcia 3-15, Piland 4-10, Beamer 1-(-12), Stafford 8-(-16), Barker 3-(-16); UM, McGee 12-36, Acuff 6-25, Mira 11-9, Cassidy, 2-4, Domke 1-4, McGuirt 1-1, Miller 11-(-24).

Passing — VT, Stafford 4-13-1-59, Barker 2-3-0-16; UM, Miller 9-26-0-99, Olivo 1-2-0-9.

Receiving — VT, Cupp 1-35, Barefoot 4-34, Piland 1-6; UM, Cox 5-77, Russo 2-15, Mira 2-14, Smith 1-2.

braved the 36-degree weather. The game was televised nationally by ABC and was not blacked out in the Memphis area.



Miami quarterback Bill Miller finds himself alone in the backfield with Don Thacker (67) and other Tech defenders.

1968 Liberty Bowl

MISSISSIPPI 34, VIRGINIA TECH 17

MEMPHIS, Tenn. — Virginia Tech's second visit to the Liberty Bowl played out much like its first — the Hokies built an early lead, then saw the game turn on a play in the kicking game. This time it was the University of Mississippi and sophomore quarterback Archie Manning, who tamed the Hokies, 34-17, before 46,206 fans, the largest crowd in the 10-year history of the bowl.

For 13 minutes and 11 seconds, it appeared that Tech would blow Ole Miss out of cold, blustery Memorial Stadium. Scoring on a 58-yard run by Ken Edwards on a quick-snap, trick play on the game's second offensive play, Tech shocked the Rebels with its ground attack. The Hokies recovered a fumble on Mississippi's first offensive play and got their second touchdown just three plays

later on a 7-yard run by Terry Smoot. Before the quarter was over, Jack Simcsak added a 29-yard field goal for a 17-0 Tech lead.

Eager to capitalize on their momentum, the Hokies attempted an on-side kick following Simcsak's field goal. The ploy took Ole Miss by surprise, but the ball failed to travel the required 10 yards and the Rebels took over at the Tech 49. Manning quickly turned Mississippi's good fortune into a touchdown with a 21-yard scoring pass to end Hank Shows.

Just like that, the momentum of the game turned, and when it did, it turned completely.

What followed was a rash of Tech penalties, fumbles and interceptions that Ole Miss was all too happy to take advantage of.

Eventually, a 79-yard touchdown run by tailback Steve Hindman on the first play of the second half and a 70-yard interception return for a TD by monster man Bob Bailey

gave Mississippi the victory. Hindman finished the game with 121 yards on 15 carries and was named the MVP.

Tech continued to battle, making two goal-line stands in the second half. But the Hokies could not overcome their three fumbles, two interceptions and 120 yards in penalties.

December 14, 1968 • Memphis, Tenn. Memphis Memorial Stadium • Att: 46,206

Virginia Tech	17	0	0	0	_	17
Mississippi	0	14	7	13	_	34

VT (14:23 re 1st) — Edwards 58 run (Simcsak kick) VT (12:49 re 1st) — Smoot 7 run (Simcsak kick)
VT (12:49 re 1st) — FG Simcsak 29
UM (14:30 re 2nd) — Shows 21 pass from Manning

(Brown kick)

UM (4:28 re 2nd) — Felts 23 pass from Manning (Brown kick)

UM (14:41 re 3rd) — Hindman 79 run (Brown kick) UM (11:54 re 4th) — Bailey 70 interception return (Brown kick)

UM (9:09 re 4th) - FG Brown 46 UM (0:00 re 4th) — FG Brown 26

Team Statistics	UM	VT
First Downs	7	14
Rushes-yds.	46-185	60-330
Passing yds.	141	2
Passes	12-28-1	1-7-2
Punts-avg.	5-37.4	7-40.8
Fumbles-lost	3-2	5-3
Penalties-yds.	4-30	12-120

Individual Leaders

Rushing — VT, Edwards 12-119, Smoot 21-91, Kincaid 15-55, Constantinides 4-45, Humphries 5-8, Tiberio 2-5, Longerbeam 1-7; UM, Hindman 15-121, Bowen 19-65, Felts 1-0, Manning 11-(-1). Passing — VT, Kincaid 0-4-1-0, Humphries 1-3-1-2;

UM, Manning 12-28-1-141.

Receiving — VT, Crigger 1-2; UM, Shows 6-70, Hindman 3-32, Felts 1-23, Bowen 1-8, Franks 1-8.



Tech's Kenny Edwards (33) heads to the end zone for a touchdown in the 1968 Liberty Bowl.

1981 Peach Bowl

MIAMI 20, VIRGINIA TECH 10

ATLANTA, Ga. - Explosive Miami of Florida fought off a gallant Virginia Tech comeback to defeat the Hokies, 20-10, in the 13th annual Peach Bowl game.

The Hurricanes scored two touchdowns in the first 16 minutes of the game and appeared to be on their way to an easy triumph after thwarting two Tech threats with interceptions at the goal line. The Hokies, however, had other ideas, holding 18thranked Miami to just two field goals the rest of the way.

Over 14,000 Tech fans cheered the Hokies on as they closed the gap to 14-10. First, place-kicker Dennis Laury booted a Peach Bowl record-tying 42-yard field goal with just 29 seconds remaining in the first half. Then, midway through the third quarter, tailback Cyrus Lawrence capped an 80-yard Tech drive with a 1yard scoring plunge. The big play in the drive was a 44-yard pass from

guarterback Steve Casey to tight end Rob Purdham.

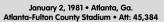
Suddenly, the Hurricanes' lead was just four. But poor field position, penalties and the tough Miami defense prevented Tech from getting any closer.

Lawrence, who lost out in the most valuable offensive player voting to UM quarterback Jim Kelly, rushed for 134 yards on 27 carries. Kelly completed 11 of 22 passes for 179 yards and a

touchdown.

The Hokie defense, which limited UM to six points after the 13:47 mark of the second quarter, was led by freshman linebacker Ashley Lee's 15 tackles. Safety Mike Scharnus contributed eight tackles and an interception, while end Robert

Brown and linebacker Mike Johnson were in on eight tackles each.



Miami Virginia Tech

UM (12:37 re 1st) - Brodsky 15 pass from Kelly (Miller kick)

UM (13:47 re 2nd) — Hobbs 12 run (Miller kick) VT (0:29 re 2nd) — FG Laury 42 VT (8:52 re 3rd) — Lawrence 1 run (Laury kick)


UM (0:29 re 3rd) — FG Miller 31 UM (6:27 re 4th) — FG Miller 31


Team Statistics	UM	VT
First Downs	19	7
Rushes-yds.	40-157	50-180
Passing yds.	179	119
Total off.	336	299
Passes	11-22-1	9-24-2
Punts-avg.	5-37.0	6-38.1
Fumbles-lost	4-1	3-0
Penalties-vds	6-66	7-72

Individual Leaders

Rushing — VT, Lawrence 27-134, Dovel 9-41, Casey 13-8, Paige 1-(-3); UM, Roan 16-86, Hobbs 10-66, Neal 4-17, Rush 2-5, Jornea 2-1, Griffin 2-5, Kelly 5-(-21). Passing — VT, Casey 9-23-1-119, Lawrence 0-1-1-0; UM, Kelly 11-22-1-179.

Receiving — VT, Purdham 2-56, Giacolone 2-30, Hite 2-15, McKee 1-8, Snell 1-8, Dovel 1-2; UM, Brodsky 4-80, Baratta 2-34, Belk 1-27, Walker 2-26, Rodriguez 1-7,





Padro Phillips (94) and Ahsley Lee stop a Miami runner (above), while tailback Cyrus Lawrence (45) celebrates his 1-yard touchdown plunge that cut the Hurricanes' lead to 14-10 in the third quarter.

1984 Independence Bowl

AIR FORCE 23, VIRGINIA TECH 7

SHREVEPORT, La. — Quarterback Bart Weiss got Air Force's wishbone attack going in the second half and led the Falcons to a 23-7 victory over Virginia Tech in the Independence Bowl.

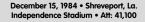
Tech took a 7-3 lead in the first quarter on a 10-play, 72-yard drive that featured a 32-yard run by tailback Eddie Hunter. Maurice Williams, who alternated at the tailback spot with Hunter, capped the march with a 3-yard touchdown run.

The complexion of the game changed drastically midway through the second quarter when the Falcons forced and recovered a fumble at the Tech 3. Halfback Jody Simmons took a pitchout to the left and put Air Force ahead.

The Hokies missed a great chance to regain the lead before the half, and found themselves trailing 10-7, despite having 192 yards of offense and 11 first downs to Air Force's 73 yards and three first downs.

The news got worse for Tech in the second half when Weiss got the Falcons' ground attack going. Neither team scored

> in the third quarter, but Air Force controlled the football for all but eight plays of the quarter. The Falcons got a break in the fourth quarter when a halfback pass by Hunter was intercepted. From their own 38, the Falcons scored on a classic wishbone drive that ate up



AF (6:05 re 1st) — FG Maetos 35
VT (1:42 re 1st) — Williams 3 run (Wade kick)
AF (8:50 re 2nd) — Simmons 3 run (Maetos kick)
AF (6:00 re 4th) — Brown 2 run (Maetos kick)

AF (2:08 re 4th) — Weiss 13 run (kick failed)

Team Statistics	VT	AF
First Downs	17	15
Rushes-yds.	42-207	55-221
Passing yds.	102	49
Total off.	309	270
Passes	11-26-2	6-7-0
Punts-avg.	4-40.0	6-42.5
Fumbles-lost	2-2	2-0
Penalties-yds.	11-112	4-30

Individual Leaders

Virginia Tech

Rushing — VT, Hunter 12-75, Williams 12-60, M. Cox 10-33, Bowe 4-23, Becton 3-18, Greenwood 1-(-2); AF, Weiss 29-93, Evans 15-58, Simmons 5-27, Pittman 1-24, Brown 3-8, Knorr 1-6.


Passing — VT, M. Cox 6-17-1-50, Greenwood 5-8-0-52, Hunter 0-1-1-0; AF, Weiss 6-7-0-49.

Receiving — VT, Rider 4-45, Nelson 3-24, Jones 2-21, Howell 1-7, Bowe 1-5; AF, Simmons 2-7, Coleman 1-16, Fleming 1-14, Brennan 1-9, Brown 1-3.


seven minutes and put them ahead 17-7 with just six minutes remaining in the game.

Tech's comeback hopes ended when a fumble at its own 30 set up another Air Force score. Weiss, who was named the game's most valuable offensive player, put the finishing touches on the Falcons' win with a 13-yard touchdown run.

Tech linebacker Vince Daniels, who was credited with 15 tackles, was named the game's most valuable defensive player.



Quarterback Mark Cox (left) looks for running room in the 1984 Independence Bowl. Tech defenders (above) smother an Air Force ballcarrier.



1986 Peach Bowl

VIRGINIA TECH 25, N.C. STATE 24

ATLANTA, Ga. — Virginia Tech earned its first-ever bowl victory in dramatic fashion when Chris Kinzer's 40-yard field goal as time expired gave the Hokies a heart-stopping 25-24 comeback win over North Carolina State in the Peach Bowl.

Tech started the winning drive at its own 20 with a full compliment of timeouts and 1:53 on the clock. Quarterback Erik Chapman moved the ball to the Tech 44 with a pair of first down

a pair of first down passes to tight end Steve Johnson. But another completion, followed by four running plays, left the Hokies facing a fourth-and-three at the State 37 with just 20 seconds left. Again it was Chapman to Johnson, this time for nine yards and a first down on the Wolfpack 28.

With 15 seconds left, Tech opted for a long pass. The Hokies were penalized for holding on the incompletion, moving the ball back to the 38. Chapman once again went to the air on a deep pattern to

wingback David Everett. Another flag fell, but this time it was a 15-yard pass interference call against State.

The penalty moved the ball to the 23 with four seconds left. Out trotted Kinzer, whose field goals had already been the difference in five wins and a tie during the regular season. Earlier in the game, he had connected on a 46-yarder, the second longest in Peach Bowl history at the time.

The Wolfpack called a time out, but anyone who knew Kinzer knew it would not matter. Although flattened on his follow through, the Tech kicker was right on target as the final second disappeared in what had been one of the wildest and most exciting finishes in any bowl game.

Tech's last-minute comeback was actually the Hokies' second rally of the game. At one point, State led 21-10 with just six minutes left in the third quarter. The Tech defense turned the tide by forcing fumbles on two consecutive
Wolfpack possessions. Both times the
Hokies were able to capitalize on State's
mistakes, with Chapman directing the
team to a pair of touchdowns. Chapman's
6-yard touchdown pass to Johnson with
9:36 remaining in the game put Tech on
top, 22-21.

State put together its only scoring drive of the second half to regain the lead on a Mike Cofer field goal with

7:12 left in the game. Then, after halting a Tech drive, the 'Pack threatened to put the game away when Kelly Hollodick faked a punt and ran for a crucial first down at the Hokie 35.

Linebacker Jamel Agemy kept Tech's hopes alive with back-to-back tackles behind the line. Two plays later State was forced to punt, and the Hokies began their winning drive. Just seconds after Kinzer's kick cleared the goalpost, thousands of Tech fans stormed the field to celebrate.

December 31, 1986 • Atlanta, Ga. Atlanta-Fulton County Stadium • Att: 53,668

Virginia Tech 10 0 6 9 — 25 N.C. State 7 14 0 3 — 24

VT (11:04 re 1st) — Hunter 1 run (Kinzer kick)
NCSU (6:41 re 1st) — Bulluck recover blocked punt in
end zone (Cofer kick)
VT (1:06 re 1st) — FG Kinzer 46

NCSU (8:55 re 2nd) — Worthen 25 pass from Kramer (Cofer kick)

NCSU (4:31 re 2nd) — Britt 5 pass from Kramer (Cofer kick)

VT (0:33 re 3rd) — Williams 1 run (pass failed)
VT (9:36 re 4th) — Johnson 6 pass from Chapman

(run failed) NCSU (7:12 re 4th) — FG Cofer 33 VT (0:00 re 4th) — FG Kinzer 40


VT	NCSU
29	16
60-287	37-132
200	155
487	287
20-30-2	12-19-0
14	15
2-34.0	5-42.0
1-1	2-2
5-51	3-25
	29 60-287 200 487 20-30-2 14 2-34.0 1-1

Individual Leaders

Rushing — VT, Hunter 22-113, Williams 16-129, Jones 7-32, Donnelly 3-10, Everett 1-6, Chapman 11-(-3); NCSU, Crite 14-101, Crumpler 9-21, Hollodick 1-5, Kramer 10-4, Harris 4-1.

Passing — VT, Chapman 20-30-2-200; NCSU, Kramer 12-19-0-155.

Receiving — VT, S. Johnson 6-54, M. Williams 4-39, Snell 4-37, Hunter 2-34, Donnelly 2-19, Everett 1-12, Richardson 1-5; NCSU, Worthen 5-70, Jeffires 3-44, Crumpler 2-27, F. Harris 1-9, Britt 1-5.



Chris Kinzer boots the last-second field goal that gave Tech its first-ever bowl victory.

1993 Independence Bowl

VIRGINIA TECH 45, INDIANA 20



Poulan

Defensive end J.C. Price chases down the Indiana quarterback John Paci.

SHREVEPORT, La. — In a stunning turn of events, Virginia Tech scored two touchdowns in the final 35 seconds of the first half to spark an unforgettable 45-20 victory over No. 20 Indiana in the Poulan Weed Eater

Independence Bowl.

Tech led the New Year's Eve bowl game by one point (14-13) just before the half, but Indiana was rallying. With 35 seconds left and the ball on the Tech 49, IU quarterback John Paci dropped back to pass and was hit by Hokie defenders

George DelRicco and DeWayne Knight. The ball popped loose and eventually bounced into the hands of Tech end Lawrence Lewis who sprinted the final 20 yards to the end zone.

Suddenly, the Tech lead was 21-13 and the Hokies had a big momentum boost going into the locker room. But the half wasn't quite over.

Indiana returned the ensuing kickoff to the Tech 42, then Paci completed a 9-yard pass. The Hokies thought time expired and started trotting off the field. The officials ruled, however, that IU had called timeout with one second remaining.

The Hoosiers lined up for a 51-yard field goal. When the ball was snapped,

Tech's Jeff Holland pushed through the line and tipped the kick. The ball caromed in the air and Hokie defensive back Antonio Banks settled under it at the 20.

> Banks started to his right, then reversed his field as blockers formed. A block by teammate Torrian Gray at the IU 15 cleared the last obstacle, and Banks strutted into the end zone untouched with an 80-yard return.

Just like that, the No. 22 Hokies sealed a win in their first bowl appearance of the Frank Beamer era. Tech's 21 points

were the most ever scored in the second quarter of the 18-year bowl game.

Tech quarterback Maurice DeShazo won the Outstanding Offensive Player award after completing 19 of 33 passes for 193 yards and two touchdowns. One of his scoring tosses was a 42-yard strike to split end Antonio Freeman, who finished the day with five catches for 66 yards.

Banks, who had an interception, a fumble recovery and nine tackles to go with his touchdown return, was named the Outstanding Defensive Player. The Hokies were credited with seven quarterback sacks in the game and allowed an Independence Bowl record-low 11 first downs, including just six during the first three quarters.

December 31, 1993 • Shreveport, La Independence Stadium • Att: 33,819

Virginia Tech	7	21	0	17	_	45
Indiana	7	6	0	7	_	20

- IU (5:36 re 1st) Lewis 75 pass from Paci (Manolopoulos kick)
- VT (0:09 re 1st) D. Thomas 13 pass from DeShazo (Williams kick)
- VT (11:14 re 2nd) Swarm 6 run (Williams kick)
- IU (8:47 re 2nd) FG Manolopoulos 26 IU (5:25 re 2nd) FG Manolopoulos 40
- VT (0:23 re 2nd) Lewis 20 fumble return (Williams kick)
- VT (0:00 re 2nd) Banks 80 blocked FG return
- (Williams kick)
- VT (9:37 re 4th) Freeman 42 pass from DeShazo (Williams kick)
- VT (9:21 re 4th) -- Edwards 5 run (Williams kick)
- VT (6:00 re 4th) FG Williams 42 IU (4:26 re 4th) Lewis 42 pass from Dittoe

Team Statistics	VT	IU
First downs	17	11
Rushes-yds.	48-125	31-20
Passing yds.	193	276
Return yds.	38	61
Passes	19-33-2	17-37-2
Punts-avg.	8-39	7-38
Fumbles-lost	2-1	2-2
Penalties-yds.	8-84	7-55
Time of poss.	32:48	27:12
Sacks by	7 / 2	2 12

Individual Leaders

Rushing — VT, Thomas 24-65, Swarm 9-40, Edwards 5-15, R. White 4-3, DeShazo 5-1, Druckenmiller 1-1; IU, Thurman 1-37, Chaney 11-34, Batts 3-10, Glover 3-6, Thomas 1-(-4), Paci 5-(-26), Dittoe 7-(-37).
Passing — VT, DeShazo 19-33-2-193; IU, Paci 10-22-

1-171, Dittoe 7-14-1-105, DiGuilio 0-1-0-0.

Receiving — VT, Freeman 5-66, Thomas 4-27, Burke 3-26, C. White 2-35, Sanders 2-15, Swarm 1-13, Edmonds 1-6, Still 1-5; IU, Lewis 6-177, Hales 2-49, Matthews 2-35, Glover 2-1, Chaney 2-(-1), Baety 1-9, Hobbs 1-4, Eggebrecht 1-2.



A blocked field goal by Jeff Holland (74) led to a key 80-yard touchdown return for the Hokies.

1994 Gator Bowl

TENNESSEE 45, VIRGINIA TECH 23

GAINESVILLE, Fla. — Quick-striking Tennessee got off to a big lead early and went on to defeat Virginia Tech, 45-23, in the transplanted Outback Steakhouse Gator Bowl game at Ben Hill Griffin Stadium on the University of Florida campus.

Tech backed itself into a corner early, throwing an interception on the game's second play. The Volunteers kept the Hokies there with a variety of big plays that resulted in a 35-10 halftime advantage. Overall, UT had seven plays of 20 or more yards and a total of 495 yards of offense.

Tennessee capitalized on the early interception for its first touchdown, then got its second on a 36yard scoring pass by quarterback Payton Manning — whose father, Archie, directed Mississippi to a bowl win over Tech in 1968. The Vols used a 75-yard endaround to set up their third TD and a 21-0 advantage just 17 minutes into the game.

When the Hokies finally got going, they piled up 426 yards of offense, including 237 yards through the air. Tech also got a game-high 102 yards rushing from tailback Dwayne Thomas. Thomas had a 1-yard burst for a touchdown in the second quarter and ran 27 yards to set up

> a third-quarter TD, which came on a 7-yard option run by quarterback Maurice DeShazo.

> > Any hopes the Hokies had of a second-half rally were erased by a dropped touchdown pass by a Tech receiver and a 5-yard TD run by Tennessee running back James Stewart. Stewart was named the game's MVP after running for three touchdowns and passing for another.

A contingent of 18,000-plus Tech fans were among the 62,200 spectators who made the trip from Jacksonville to Gainesville for the game. The site of the game was moved to Gainesville due to renovations being made to Gator Bowl Stadium after Jacksonville was awarded an NFL franchise.

December 30, 1994 • Gainesville, Fla. Ben Hill Griffin Stadium • Att: 62,200

Virginia Tech	0	10	6	7	_	23
Tennessee	14	21	0	10	_	45

UT (11:41 re 1st) — J. Stewart 1 run (Becksvoort kick)
UT (1:08 re 1st) — Nash 36 pass from Manning
(Becksvoort kick)
UT (13:23 re 2nd) — Graham 1 run (Becksvoort kick)
VT (5:17 re 2nd) — Thomas 1 run (Williams kick)
UT (3:22 re 2nd) — J. Stewart 1 run (Becksvoort kick)
UT (2:13 re 2nd) — Jones 19 pass from J. Stewart
(Becksvoort kick)

(Becksvoort kick)
VT (0:03 re 2nd) — FG Williams 28
VT (7:03 re 3rd) — DeShazo 7 run (Williams kick)

UT (13:17 re 4th) — J. Stewart 5 run (Becksvoort kick) UT (9:41 re 4th) — FG Becksvoort 19 VT (4:13 re 4th) — Still 9 pass from Druckenmiller (Williams kick)

Team Statistics	VT	UT
First downs	22	18
Rushes-yds.	43-189	47-245
Passing yds.	237	250
Return yds.	18	112
Passes	23-38-2	16-23-0
Punts-avg.	5-43	5-43
Fumbles-lost	5-1	0-0
Penalties-yds.	3-25	7-58
Time of poss.	29:05	30:55
Sacks by	2-16	0-0

Individual Leaders

Rushing — VT, Thomas 19-102, DeShazo 11-39, Edmonds 5-29, Still 1-8, Oxendine 4-7, Parker 1-3, Edwards 1-1, Druckenmiller 1-0; UT, J. Stewart 22-87, Jones 1-76, B. Stewart 2-31, Graham 8-30, Manning 2-29, Pilow 5-4, Phillips 2-3, Nash 1-1, Ford 2-1, Kerney 1-0, Wheaton1-(-13).

Passing — VT, DeShazo 17-30-2-140, Druckenmiller 6-8-0-97; UT, Manning 12-19-0-189, B. Stewart 3-3-0-43, J. Stewart 1-1-0-19.

Receiving — VT, Still 5-79, Holmes 5-45, Freeman 4-30, Thomas 3-18, Oxendine 2-13, Martin 2-6, Jennings 1-41, Scales 1-5; UT, Kent 6-116, Nash 3-54, Jones 2-37, Phillips



Eight Hokie defenders surround a Tennessee ballcarrier during the 1994 Gator Bowl game.

1995 Sugar Bowl


VIRGINIA TECH 28, TEXAS 10

NEW ORLEANS, La. — Virginia Tech scored one of the most stirring victories in the university's athletic history when it came from behind to defeat Texas, 28-10, in the 1995 Nokia Sugar Bowl.

A crowd of 70,283 at the Superdome saw Tech spot the favored Longhorns a 10-0 lead and then race back behind the NOKIA SugarBowl sensational play of flanker Bryan Still. The momentum changed dramatically when Still

returned a punt 60 yards for a Tech touchdown with 2:34 left in the first half. In the second half, it was more of the same.

Still caught a 27-yard pass from quarterback Jim Druckenmiller at the Texas 2-yard line to set up a touchdown run by Marcus Parker that put the Hokies ahead 14-10. Then, Still got behind the Texas defenders and pulled in a 54-yard touchdown pass from Druckenmiller. That play spelled doom for the Longhorns and helped earn Still the game's MVP award.



Sugar Bowl MVP Bryan Still hauls in a touchdown pass (above). William Yarborough and George DelRicco (right) drag down Texas running back Ricky Williams, part of the Longhorns' renowned BMW offense.

Tech's defense blitzed Texas into submission. Led by All-America end Cornell Brown, the Hokies sacked Texas quarterback James Brown five times and came up with three pass

> interceptions. The defense also accounted for Tech's last touchdown when a Brown sack forced a fumble that was picked up and returned 20 vards for a TD by tackle Jim Baron.

> > The Tech defense.

No. 1 in the nation against the rush, held the Longhorns to 226 total yards. Texas stars Ricky Williams and Shon Mitchell were held to 62 and 57 yards, respectively.

Offensively, Tech finished the game with 371 yards of offense. Druckenmiller led the way, completing 18 of 34 passes for 266 yards. Still and tight end Bryan Jennings were each on the receiving end of six passes totaling 119 and 77 yards, respectively.

The win was the 10th straight for Tech. which earned the appearance with its first BIG EAST Conference championship. The Hokies had

December 31, 1995 • New Orleans, La. Louisiana Superdome • Att: 70,283

Virginia Tech

UT (4:32 re 1st) — Fitzgerald 4 pass from Brown

(Dawson kick) UT (13:19 re 2nd) — FG Dawson 52

VT (2:34 re 2nd) — Still 60 punt return (Larsen kick) VT (2:32 re 3rd) — Parker 2 run (Larsen kick)

(12:28 re 4th) — Still 54 pass from Druckenmiller

(Larsen kick)

VT (5:08 re 4th) — Baron 20 fumble return (Larsen kick)

Team Statistics	VT	TEXAS
First Downs	20	15
Rushes-yds.	32-105	33-78
Passing yds.	266	148
Return yds.	84	42
Passes	18-24-1	14-37-3
Punts-avg.	8-37.0	9-40.0
Fumbles-lost	5-2	2-1
Penalties-yds.	11-99	9-91
Time of poss.	30:25	29:35
Sacks by	5-36	2-1

Individual Leaders

Rushing — VT, D. Thomas 15-62, Oxendine 8-31, Edmonds 3-10, Parker 2-4, Druckenmiller 3-1, Whipple 1-(-3); TEX, Williams 12-62, Mitchell 15-59, Brown

Passing — VT, Druckenmiller 18-34-1-266; TEX,

Brown 14-36-3-148, McLemore 0-1-0-0.

Receiving — VT, Still 6-119, Jennings 6-77, Holmes 2-30, Edmonds 2-16, White 1-16, Parker 1-8; TEX, M. Adams 6-92, Fitzgerald 3-21, Davis 2-27, Williams 1-6, McGarity 1-1, Mitchell 1-1.

tremendous fan support at the game. The Tech Ticket Office sold its complete allotment of 15,000 tickets in just four days; it was estimated that nearly 25,000 Tech fans were on hand for the victory.



1996 Orange Bowl

NEBRASKA 41, VIRGINIA TECH 21

MIAMI, Fla. — Virginia Tech's second venture into Bowl Alliance territory wasn't as successful as the first, but the Hokies' 41-21 loss to power-packed Nebraska, was much closer than the final scored indicated.

Nebraska out-gained Tech by just seven yards, 415 to 408, in total offense and managed to lead by only three points with less than one minute remaining in the third quarter. In the end, it was the Nebraska depth that wore down the Hokies.

A crowd of 51,212 at Pro
Player Stadium saw Tech quarterback Jim
Druckenmiller throw three touchdown
passes despite a fierce rush by the
Cornhusker defenders. Tech opened the
scoring with 3:14 left in the first quarter
when Marcus Parker scored on a 19-yard
screen pass from Druckenmiller.

Nebraska answered with a 25-yard field goal by Kris Brown and a 5-yard scoring run by quarterback Scott Frost. Then came the play that may have been

most crucial in the Hokies' defeat. Druckenmiller fumbled when hit and Nebraska's Jason Peter scooped up the ball and ran 31 yards into the end zone.

That made the score 17-7, Nebraska.

Tech came right back, scoring with just 19 seconds left in the half on a 6-yard pass from Druckenmiller to Shawn Scales, who took the ball away from a Cornhusker defender. The score was 24-21 in favor of Nebraska after Druckenmiller's 33-yard scoring pass to Cornelius White late in the third quarter. But

Nebraska then salted the victory away, scoring the final 17 points.

Tailback Ken Oxendine was voted Tech's Most Valuable Player after running for 150 yards on 20 carries — the fifthbest individual rushing performance in the bowl's history. Druckenmiller wound up completing 16 of 33 passes for 214 yards. The Hokies' top defensive player was safety Torrian Gray who had a total of 12 tackles.

December 31, 1996 • Miami, Fla. Pro Player Stadium • Att: 51,212

Virginia Tech 7 7 7 0 — 21 Nebraska 0 17 14 10 — 41

VT (3:14 re 1st) — Parker 19 pass from Druckenmiller (Graham kick)

UN (13:25 re 2nd) — FG Brown 25

UN (9:14 re 2nd) — Frost 5 run (Brown kick)
UN (3:36 re 2nd) — Peter 31 fumble ret (Brown kick)

VT (0:19 re 2nd) — Feler 31 fullible fet (Blown kick)
VT (0:19 re 2nd) — Scales 6 pass from Druckenmiller
(Graham kick)

UN (9:54 re 3rd) — Benning 33 run (Brown kick)

VT (4:58 re 3rd) — White 33 pass from Druckenmiller (Graham kick)

UN (0:20 re 3rd) — Benning 6 run (Brown kick) UN (7:52 re 4th) — FG Brown 37

UN (3:26 re 4th) — Frost 22 run (Brown kick)


Team Statistics	VT	UN
First downs	22	25
Rushes-yds.	39-193	49-279
Passing yds.	214	136
Return yds.	95	147
Passes	16-33-0	11-22-0
Punts-avg.	5-34	2-45
Fumbles-lost	1-1	1-0
Penalties-yds.	5-89	3-16
Time of poss.	31:02	28:58
Sacks by	0-0	3-24

Individual Leaders


Rushing — VT, Oxendine 20-150, Parker 8-22, Druckenmiller 9-18, Stith 2-3; UN, Benning 15-95, Frost 9-62, Green 7-52, Sims 8-48, Makovicka 4-12, Turman 2-8, Schuster 4-2.

Passing — VT, Druckenmiller 16-33-0-214; UN, Frost 11-22-0-136.

Receiving — VT, Jennings 4-58, Oxendine 3-60, Parker 3-28, White 2-38, Stuewe 2-23, Scales 2-7; UN, Wiggins 3-36, Lake 2-27, Cheatham 1-23, Brown 1-23, S. Jackson 1-11, V. Jackson 1-9, Holbein 1-5, Benning 1-2, S.



Jim Druckenmiller (above) threw three TD passes against Nebraska and Ken Oxendine (right) ran for 150 yards in the 1996 Orange Bowl.



1998 Gator Bowl

NORTH CAROLINA 42, VIRGINIA TECH 3

JACKSONVILLE, Fla. — Highly-rated North Carolina outplayed Virginia Tech in every phase of the game to score a 42-3 victory in the Toyota Gator Bowl game at Alltel Stadium.

The Tar Heels, ranked seventh by the AP and fifth by the coaches, impressed a crowd of 54,116 by passing for 318 yards and grinding out 124 more yards on the ground. Tech, meanwhile, was held to a total of 185 yards, its lowest total of the season.

Two of Carolina's first-half touchdowns came on defensive plays. The Tar Heels blocked a punt in the first quarter and Dré Bly returned it six yards for a touchdown. Then in the second period, Tech quarterback Al Clark fumbled in the end zone and Greg Ellis fell on it for another UNC touchdown.

The Hokies never could get their offense on track, losing three of their six fumbles. Tech's only points came on a 40-yard field goal by Shayne Graham late

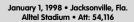
in the third quarter.

Clark, recovering from a postseason knee operation, had to give way to reserve Nick Sorensen at the start of the second half. Sorensen went on to be voted Tech's Player of the Game by the media.

Tech was the winner in one

category. For the fifth straight year, Hokie fan support far exceeded that of their bowl opponent. The Hokies sold almost twice as many tickets as the Tar Heels.





Virginia Tech North Carolina 16

UNC (9:15 re 1st) — FG McGee 29

UNC (6:07 re 1st) - Barnes 62 pass from Keldorf (McGee kick)

UNC (1:03 re 1st) — Bly 6 blocked punt return (kick failed)

UNC (14:53 re 2nd) — Ellis fumble recovery in end zone (pass failed)

UNC (9:43 re 3rd) — Linton 1 run (kick failed) VT (4:37 re 3rd) — FG Graham 40

UNC (14:55 re 4th) — Barnes 14 pass from Keldorf

(McGee kick) UNC (5:01 re 4th) - Carrick 4 pass from Keldorf

Team Statistics	VT	UNC
First downs	14	18
Rushes-yds.	40-95	37-109
Passing yds.	90	318
Return yds.	11	25
Passes	13-25-0	18-29-0
Punts-avg.	6-30.8	3-40.3
Fumbles-lost	6-3	0-0
Penalties-yds.	4-36	6-61
Time of poss.	30:29	29:31
Sacks by	2-9	5-40

Individual Leaders
Rushing — VT, Oxendine 10-39, Scales 1-29, Pegues 7-27, Sorensen 10-19, Parker 4-2, Hawkins 1-1, Clark 7-(-22); UNC, Linton 20-68, Geter 7-25, D. Williams 5-24, Keldorf 5-(-8).

- VT, Clark 9-17-0-66, Sorensen 4-8-0-24;

Barnes 3-89, Linton 6-81, Crumpler 5-77, N. Brown 2-39,




Tech fans take over Jacksonville (above) for a Gator Bowl pep rally on New Year's Eve. The Hokies are well known for their tremendous bowl following, and for the fifth straight year, took more fans to a bowl game than their opponent. Tech defenders track down a Tarheel (right) at Alltel Stadium.

279

1998 Music City Bowl

VIRGINIA TECH 38, ALABAMA 7



Al Clark got the Hokies on the board early with this 43-yard touchdown run.

NASHVILLE, Tenn. — A sellout crowd of 41,600, who braved freezing rain and a wind chill that dipped to 14 degrees, watched as Virginia Tech beat Alabama, 38-7, in the inaugural American General Music City Bowl in Nashville, Tenn.

The win was Tech's first-ever football victory against Alabama, snapping a 10-game losing streak against the Crimson Tide. The winning margin was the largest ever in a bowl game for the Hokies, while

the losing margin was the second-worst in a bowl game for the Tide.

Quarterback Al Clark got Tech off to a quick start with a 43yard touchdown run on the fourth play of the game. But for the rest of the first half, the Hokies failed to



take advantage of opportunities. A 44-yard Shayne Graham field goal near the end of the second quarter enabled Tech to take a 10-7 lead at halftime.

Things changed dramatically for the Hokies in the second half as they began to make the most of every opportunity, thanks in large part to the play of defensive end Corey Moore.

Moore forced Alabama quarterback Andrew Zow to throw an interception to Tech linebacker Phillip Summers early in the third quarter. That led to a 1-yard touchdown run by Lamont Pegues, which gave the Hokies a 17-7 lead. Moore then blocked an Alabama punt to set up another Tech rushing touchdown – this time a 4-yard burst by Shyrone Stith.

Dec. 29, 1998 • Nashville, Tenn. Vanderbilt Stadium • Att: 41,600

Virginia Tech	7	3	14	14 —	38
Alabama	0	7	0	0 —	7

VT (12:25 re 1st) — Clark 43 run (Graham kick)
UA (9:13 re 2nd) — Vaughn 5 pass from Zow
(Pflugner kick)

VT (6:41 re 2nd) — FG Graham 44

VT (8:16 re 3rd) — Pegues 1 run (Graham kick) VT (5:08 re 3rd) — Stith 4 run (Graham kick)

VT (13:31 re 4th) — Pegues 1 run (Graham kick)


VT (7:33 re 4th) — Midget 27 interception return (Graham kick)

Team Statistics	VT	UA
First downs	15	15
Rushes-yds	43-207	32-50
Passing yds.	71	224
Return yds.	78	-3
Passes	7-14-1	19-35-3
Punts-avg.	3-46.7	6-29.0
Fumbles-lost	0-0	2-1
Penalties-yds.	5-31	10-94
Time of poss.	23:43	36:17
Sacks by	3-13	4-27

Individual Leaders

Rushing — VT, Stith 10-71, Clark, 9-55, Pegues 15-41, Kendrick 3-27, Harrison 1-9, Ward 2-4, J. Ferguson 3-0; UA, Alexander 21-55, McClintock 3-3, Zow 8-(-8). Passing — VT, Clark 7-14-71-1; UA, Zow 19-35-224-3. Receiving — VT, Harrison 2-11, J. Ferguson 1-14, Stith 1-9, Hall 1-20, E. Johnson 1-8, Pegues 1-9; UA Alexander 8-87, Vaughn 3-55, Milons 2-17, Jackson 2-20, Hall 2-14, Bowens 1-16, Locke 1-15.

Tech polished things off in the fourth quarter. The Hokies recovered a fumbled punt at the Alabama 19 and marched in for another TD by Pegues. Tech defensive back Anthony Midget put the finishing touches on with a 27-yard interception return for a touchdown.



Tech blocked two punts against the Crimson Tide, including this one by Keion Carpenter.

National Championship 2000 Sugar Bowl

FLORIDA STATE 46, VIRGINIA TECH 29

NEW ORLEANS, La. — Playing on the biggest stage in school history - the national championship game - Virginia

Tech proved it belonged among the nation's elite, but fell short in its drive to capture the coveted national crown. In the end, the Hokies simply could not overcome their own mistakes and the big plays of the Florida State Seminoles during a 46-29 loss in the Nokia Sugar Bowl.

In one of the best championship games in recent history, Tech rallied from a 21-point firsthalf deficit to take the lead from the topranked Seminoles going into the fourth quarter. The Hokies had the momentum of 22-straight points heading into the final

Michael Vick (above) wowed the nation with his performance in the national championship game against Florida State. Great plays such as Anthony Midget's interception (right) had the Hokies leading going into the fourth quarter.

period, but that momentum turned in FSU's favor on a crucial fourth-and-one play with just over 14 minutes remaining in the game.

> The Seminoles picked up the first down and went on to take the lead with a touchdown at the 12:59 mark. A Tech fumble led to an FSU field goal less than three minutes later. and the Seminoles iced the game with another TD with 7:42 remaining.

Tech showed no fear against its highly-touted opponent, driving 76 yards to the FSU 4 on its first possession of the game only to fumble. It was the first of several costly mistakes. Florida State scored on a blocked punt

> and a punt return on the way to building a 28-7 lead.

Sensational freshman quarterback Michael Vick directed an 80-yard scoring drive just before the half to get the Hokies closer at 28-14. Tech added 15 more points in the third quarter to go ahead, 29-28.

Vick accounted for 323 yards of total offense. He constantly avoided FSU's rush with a dazzling display of footwork that led to 97 yards rushing and a touchdown. Vick added 225yards passing and another TD.

January 4, 2000 • New Orleans, La. Louisiana Superdome • Att: 79,280

Virginia Tech	7	7	15	0 —	29
Florida State	14	14	0	18 —	46

FSU (3:22 re 1st) — Warrick 64 pass from Weinke (Janikowski kick)

FSU (2:14 re 1st) -- Chaney 6 blocked punt return (Janikowski kick) (0:30 re 1st) — Davis 49 pass from Vick

(Graham kick) FSU (13:45 re 2nd) — Dugans 63 pass from Weinke

(Janikowski kick) FSU (11:40 re 2nd) — Warrick 59 punt return

(Janikowski kick)
VT (0:37 re 2nd) — Vick 3 run (Graham kick)
VT (7:54 re 3rd) — FG Graham 23

VT (5:57 re 3rd) — Kendrick 29 run (Graham kick) VT (2:13 re 3rd) — Kendrick 6 run (Graham kick)

FSU (12:59 re 4th) - Dugans 14 pass from Weinke

(Warrick pass from Weinke)
FSU (10:26 re 4th) — FG Janikowski 32
FSU (7:42 re 4th) — Warrick 43 pass from Weinke (Janikowski kick)

Team Statistics	VT	FSL
First downs	24	15
Rushes-yds.	52-278	23-30
Passing yds.	225	329
Return yds.	88	80
Passes	15-29-0	20-34-1
Punts-avg.	6-29	7-44
Fumbles-lost	3-3	2-0
Penalties-yds.	6-65	7-59
Time of poss.	36:25	23:35
Sacks by	4-31	7-37

Individual Leaders
Rushing — VT, Vick 23-97, Kendrick 12-69, Stith 11-68, Davis 1-16, Johnson 1-12, Sorensen 1-7, Ferguson 1-5, Hawkins 1-4, Graham 1-0; FSU, Chaney 4-43, Minor 9-39, Team 3-(-7), Weinke 7-(-41).

Passing - VT, Vick 15-29-0-225; FSU, Weinke

Receiving — VT, Davis 7-108, Hawkins 2-49, Kendrick 2-27, Johnson 1-23, Wynn 1-7, Ferguson 1-6, Carter 1-5; FSU, Warrick 6-163, Dugans 5-99, Minnis 2-25, Minor 2-23, Morgan 2-10, Chaney 2-5, Boldin 1-4.

Tech out-gained the Seminoles, 503 vards to 359, but 170 of FSU's total yards came on three long touchdown passes.



2001 Gator Bowl

VIRGINIA TECH 41, CLEMSON 20

Thanks to big plays from a Michael Vick-led offense and a strong defensive performance, Virginia Tech exorcised its Jacksonville demons and rang in the new year by defeating Clemson 41-20 in front of 68,741 fans at the 56th annual Gator Bowl. With the win, Tech snapped its twogame losing streak in Gator Bowl games.

The Hokies held Clemson to threeand-out on the Tigers' first possession, forcing them to punt. Clemson snapper

Henry Owen, though, tossed back a poor snap to Jamie Somaini who was tackled for a loss at the Clemson 23.

The Hokies then took advantage of the great field position. On their first play, quarterback Michael Vick hit fullback Jarrett Ferguson with a perfect strike up the middle and Ferguson coasted into the end zone for the touchdown.

Vick accounted for Tech's second touchdown as well. Near the end of the first quarter, the redshirt sophomore led the Hokies on a 59-yard march that ended with him scoring on a 6-yard run — on third-and-goal — with 1:08 left in the quarter.

Clemson sliced into Tech's lead in the second quarter, but the Hokies answered,

getting three plays for 45 yards or more and all three led to touchdowns.

A 49-yard pass play from Vick to André Kendrick on thirdand-2 put the Hokies at the Clemson 4, and two plays later, tailback Lee Suggs scored from the 3. The extra point capped a sevenplay, 78-yard drive and gave

> The Tech defense harrassed Tiger **QB Woody** Dantzler all game long.

the Hokies a 21-10 lead that they took into the locker room at halftime.

On Tech's first possession of the second half, Vick hit André Davis for a 55-yard gain to the Clemson 1 and Suggs scored from a yard out on the next play — his second of three scores on the day.

After a Clemson field goal made the score 27-13, the Hokies answered with another big play and another touchdown.

> A 45-yard run by Kendrick got the Hokies into Clemson territory, and four plays later, Ferguson polished off the drive - and the Tigers with a 5-yard touchdown run.

On the other side of the ball, Tech kept Clemson quarteback Woody Dantzler on the run — backwards all day long. The Hokies held Clemson to 88 yards rushing,

sacked Clemson's quarterbacks six times and picked off two passes.

Vick finished the game with 224 yards of total offense and earned the game's most valuable player award. He completed 10 of 18 passes for 205 yards, with one touchdown and one interception. He averaged more than 20 yards per completion.

January 1, 2001 • Jacksonville, Fla. Alltel Stadium • Att: 68.741

Clemson Virginia Tech

VT (13:23 re 1st) - Ferguson 23 pass from Vick (Warley kick)

VT (1:08 re 1st) — Vick 6 run (Warley kick) CU (2:34 re 2nd) — Zachery 23 pass from Dantzler (Hunt kick)

CU (5:45 re 2nd) — Hunt 28 FG
VT (2:26 re 2nd) — Suggs 3 run (Warley kick)
VT (12:19 re 3rd) — Suggs 1 run (kick failed)
CU (7:19 re 3rd) — Hunt 26 FG
VT (5:14 re 3rd) — Ferguson 5 run (Warley kick)
CU (7:19 re 4th) — Gardner 23 pass from Simmons

(Hunt kick) VT (3:41 re 4th) — Suggs 5 run (Warley kick)

Team Stats	VT	CU
First downs	19	21
Rushes-yds.	47-211	35-88
Passing yds.	205	243
Return yds.	31	0
Passes	10-18-1	21-44-2
Punts-avg.	2-32.0	5-38.4
Fumbles-lost	2-2	2-0
Penalties-yds.	2-20	7-50
KO retyds.	4-96	5-94
Interceptions-yds.	2-27	1-0
Time of poss.	31:36	28:24
3rd downs	5 of 11	5 of 16
4th downs	0 of 1	1 of 3
Sacks by	6-28	2-22


Individual Leaders

Rushing — VT, Suggs 20-73, Kendrick 4-52, Ferguson 6-26, Ward 4-24, Vick 9-19, Burnell 1-6, Hawkins 2-6, Johnson 1-5; CU, Dantzler 18-81, Zachery 5-15, Rambert 4-7, Kelly 2-3, team 1-(-8),

Simmons 5-(-10).

Passing — VT, Vick 10-18-1-205; CU, Dantzler
15-32-1-180, Simmons 6-12-1-63.

Receiving — VT, A. Davis 2-70, Kendrick 2-55,
Wynn 2-27, Ferguson 1-23, Hawkins 1-14, Wilford 1-9, Johnson 1-7; CU, R. Gardner 7-94, Watts 4-59, Zachery 2-25, Robinson 2-25, Kelly 3-22, Rambert 2-14, Youngblood 1-4.



2002 Gator Bowl

FLORIDA STATE 30, VIRGINIA TECH 17

Despite 158 yards receiving from André Davis in the final game of his career, Virginia Tech couldn't hold off the big-play capabilities of Florida State, falling to the Seminoles, 30-17, in front of 72,202 fans at the 57th annual Gator Bowl in Jacksonville, Fla., on New Year's Day.

In a game eerily similar to the 1999 Sugar Bowl game in which the Hokies and Seminoles battled for the national championship, Tech led after three quarters. A 55-yard touchdown pass from Tech quarterback Grant Noel to Davis with 40 seconds left in the third quarter gave the Hokies a 17-13 lead.

But then the big plays by FSU killed Tech. On the first play of the fourth quarter, FSU quarterback Chris Rix found Javon Walker on a 77-yard scoring play that gave the Seminoles a 20-17 lead.

The Hokies drove to the Seminole 32 on their next possession, but tailback Kevin Jones was stopped on fourth-and-1, giving FSU the ball on downs. On the next play,

Rix hit Walker again, this time for 50 yards to the Tech 18. That led to a 35-yard field goal by Xavier Beitia with 10:13 left in the game that gave the Seminoles a 23-17.

The Seminoles put the game away late in the fourth quarter. A 23-yard

> touchdown pass from Rix to Walker accounted for the final

Rix threw for 326 yards and two touchdowns, while Walker caught four passes for 195 yards — a new Gator Bowl record — and two touchdowns.

Noel completed 15-of-27 for 269 yards for Tech. Davis was the Hokies' MVP in the game, catching five passes for

158 yards and a score.

The loss marked the end of the careers of 22 Tech seniors. That senior class went down as the winningest class in school history with a 39-9 record.

The Gator Bowl appearance marked Tech's ninth-straight bowl game, a current feat matched by only six other college

January 1, 2002 • Jacksonville, Fla. Alltel Stadium • Att: 72,202

Virginia Tech

VT (10:56 re 1st) - Warley 36 FG FSU (6:32 re 2nd) - Rix 1 run (Beitia kick) FSU (1:26 re 2nd) - Beitia 50 FG VT (10:02 re 3rd) – Jones 5 run (Warley kick) FSU (1:42 re 3rd) – Beitia 47 FG

VT (0:40 re 3rd) – Davis 55 pass from Noel (Warley kick) FSU (14:48 re 4th) – Walker 77 pass from Rix (Beitia kick)

FSU (10:13 re 4th) – Beitia 35 FG FSU (2:14 re 4th) – Walker 23 pass from Rix (Beitia kick)


Team Stats	VT	FSU
First downs	16	19
Rushes-yds.	40-43	39-104
Passing yds.	269	326
Return yds.	23	19
Passes	15-29-1	12-25-1
Punts-avg.	7-29.9	4-40.5
Fumbles-lost	2-1	1-1
Penalties-yds.	4-30	4-25
KO retyds.	6-127	4-52
Interceptions-yds.	1-9	1-6
Time of poss.	31:09	28:51
3rd downs	3 of 14	4 of 12
4th downs	0 of 2	1 of 1
Sacks by	4-34	5-33

Individual Leaders
Rushing – VT, K. Jones 23-55, J. Ferguson 3-13,
Burnell 2-1, Noel 12-(-26); FSU, G. Jones 23-120,
Maddox 3-6, Gardner 1-(-3), Rix 12-(-19),
Passing – VT, Noel 15-27-0-269, Randall 0-1-1-0,
Johnson 0-1-0-0; FSU, Rix 12-25-1-326.

Receiving – VT, A. Davis 5-158, J. Ferguson 5-32, Slowikowski 2-36, E. Johnson 2-21, Parham 1-22; FSU, J. Walker 4-195, Bell 3-43, C. Thorpe 2-48, T. Gardner 2-21. N. Maddox 1-29.



Kevin Jones heads into the endzone for the Hokies' first touchdown of the game (above). André Davis (right) later scores on a 55-yard pass from Grant Noel.



Bowl Superlatives

LONGEST RUN FROM SCRIMMAGE: 77 yds., tb Maurice Williams vs. N.C. State, 1986 Peach Opponent: 79 yds., tb Steve Hindman, Mississippi, 1968 Liberty (TD)

LONGEST PASS COMPLETION: 55 yds., qb Michael Vick to fl André Davis vs. Clemson, 2001 Gator; qb Grant Noel to fl André Davis vs. Florida State, 2002 Gator (TD)

Opponent: 77 yds., qb Chris Rix to se Javon Walker, Florida State, 2002 Gator (TD)

LONGEST PUNT RETURN: 60 yds., Bryan Still vs. Texas, 1995 Sugar (TD) Opponent: 59 yds., Peter Warrick, Florida State, 2000 Sugar (TD)

LONGEST KICKOFF RETURN: 63 yds., André Kendrick vs. Florida State, 2000 Sugar

Opponent: 51 yds., Jermaine Chaney, Indiana, 1993 Independence

LONGEST INTERCEPTION RETURN: 27 yds., cb Anthony Midget vs. Alabama, 1998 Music City (TD); cb Ronyell Whitaker vs. Clemson, 2001 Gator

Opponent: 70 yds., mon Robert Bailey, Mississippi, 1968 Liberty (TD)

LONGEST PUNT: 62 yds., Gene Fisher vs. Miami, 1966 Liberty

Opponent: 63 yds., Mark Simon, Air Force, 1984 Independence

LONGEST FIELD GOAL: 46 yds., Chris Kinzer vs. N.C. State, 1986 Peach

Opponent: 52 yds., Phil Dawson, Texas, 1995 Sugar

MOST RUSHING CARRIES: 27, tb Cyrus Lawrence vs. Miami, 1981 Peach

Opponent: 29, qb Bart Weiss, Air Force, 1984 Independence

MOST RUSHING YARDS: 150, tb Ken Oxendine vs. Nebraska, 1996 Orange Opponent: 121, tb Steve Hindman, Mississippi, 1968 Liberty

MOST RUSHING TOUCHDOWNS: 3, to Lee Suggs vs. Clemson, 2001 Gator

Opponent: 3, James Stewart, Tennessee, 1994 Gator

MOST PASSING ATTEMPTS: 34, Jim Druckenmiller, 1995 Sugar Opponent: 36 James Brown, Texas, 1995 Sugar

MOST PASSING COMPLETIONS: 20, Erik Chapman vs. N.C. State, 1986 Peach

Opponent: 20, Chris Weinke, Florida State, 2000 Sugar

MOST PASSING YARDS: 269, Grant Noel vs. Florida State, 2002 Gator

Opponent: 329, Chris Weinke, Florida State, 2000 Sugar

MOST TOUCHDOWN PASSES THROWN: 3, Jim Druckenmiller vs. Nebraska, 1996 Orange

Opponent: 4, Chris Weinke, Florida State, 2000 Sugar

MOST RECEPTIONS: 7, fl André Davis vs. Florida State, 2000 Sugar

Opponent: 7, wr Rod Gardner, Clemson, 2001 Gator



Richard Johnson set a Tech bowl record with 118 kickoff return yards against Florida State in the Gator Bowl last year.

Bowl Results

1947 Sun Bowl

Cincinnati 18, Virginia Tech 6

1966 Liberty Bowl

Miami (Fla.) 14, Virginia Tech 7

1968 Liberty Bowl

Mississippi 34, Virginia Tech 17

1980 Peach Bowl

Miami (Fla.) 20, Virginia Tech 10

1984 Independence Bowl Air Force 23, Virginia Tech 7

1986 Peach Bowl

Virginia Tech 25, N. C. State 24

1993 Independence Bowl

Virginia Tech 45, Indiana 20

1994 Gator Bowl

Tennessee 45, Virginia Tech 23

1995 Sugar Bowl

Virginia Tech 28, Texas 10

1996 Orange Bowl

Nebraska 41, Virginia Tech 21

1998 Gator Bowl

North Carolina 42, Virginia Tech 3

1998 Music City Bowl

Virginia Tech 38, Alabama 7

2000 Sugar Bowl

Florida State 46, Virginia Tech 29

2001 Gator Bowl

Virginia Tech 41, Clemson 20

2002 Gator Bowl

Florida State 30, Virginia Tech 17

MOST YARDS ON RECEPTIONS: 158, fl André Davis vs. Florida State, 2002 Gator

Opponent: 195, se Javon Walker, Florida State, 2002 Gator

MOST TOUCHDOWNS BY RECEPTIONS: 1, 10 different players

Opponent: 2, fl Thomas Lewis, Indiana, 1993 Independence; wr Octavus Barnes, North Carolina, 1998 Gator; wr Peter Warrick, Florida State, 2000 Sugar; wr Ron Dugans, Florida State, 2000 Sugar; se Javon Walker, Florida State, 2002 Gator

MOST YARDS TOTAL OFFENSE: 322, qb Michael Vick vs. Florida State, 2000 Sugar

Opponent: 307, qb Chris Rix, Florida State, 2002 Gator

MOST POINTS: 18, tb Lee Suggs vs. Clemson, 2001 Gator

Opponent: 20, wr Peter Warrick, Florida State, 2000 Sugar

MOST FIELD GOALS MADE: 2, Chris Kinzer vs. N.C. State, 1986 Peach

Opponent: 3, Xavier Beitia, Florida State, 2002 Gator

MOST TACKLES: 15, lb Ashley Lee vs. Miami, 1981 Peach; lb Vince Daniels vs. Air Force, 1984 Independence Opponent: 17, lb Pat Teague, N.C. State, 1986 Peach

MOST INTERCEPTIONS: 2, db Floyd Bowles vs. Cincinnati, 1947 Sun; rov Torrian Gray vs. Texas, 1995 Sugar Opponent: 1, 18 different players

MOST INTERCEPTION RETURN YARDS: 27, cb Anthony Midget vs. Alabama, 1998 Music City;

cb Ronyell Whitaker vs. Clemson, 2001 Gator Opponent: 70, mon Robert Bailey, Mississippi, 1968 Liberty

MOST KICKOFF RETURN YARDS: 118, Richard Johnson vs. Florida State, 2002 Gator

Opponent: 89, Troy Russell, N.C. State, 1986 Peach

MOST PUNT RETURN YARDS: 88, Ike Charlton vs. Florida State, 2000 Sugar

Opponent: 89, Shawn Summers, Tennessee, 1994 Gator

BEST PUNTING AVERAGE: 46.7 yds., Jimmy Kibble vs. Alabama, 1998 Music City

Opponent: 44.5 yds., Jesse Kosch, Nebraska, 1996 Orange

100-YARD RUSHING PERFORMANCES: Ken Oxendine (150 yds. vs. Nebraska, 1996 Orange);

Cyrus Lawrence (134 yds., vs. Miami, 1981 Peach; Maurice Williams (129 yds., vs. N.C. State, 1986 Peach); Ken Edwards (119 yds., vs. Mississippi, 1968 Liberty); Eddie Hunter (113 yds., vs. N.C. State, 1986 Peach); Dwayne Thomas (102 yds., vs. Tennessee, 1994 Gator)

Opponent: Steve Hindman (121 yds., Mississippi, 1968 Liberty); Mal Crite (101 yds., N.C. State, 1986 Peach); Greg Jones (120 yds., Florida State, 2002 Gator)

BLOCKED PUNTS: John Maskas (vs. Cincinnati, 1947 Sun); Jimmy Richards (vs. Miami, 1966 Liberty, set up TD); Keion Carpenter (vs. Alabama, 1998 Music City); Corey Moore (vs. Alabama, 1998 Music City, set up TD) Opponent: Derrick Taylor (N.C. State, 1986 Peach, resulted in TD); Quinton Savage (North Carolina, 1998

Gator, resulted in TD); Tommy Polley (Florida State, 2000 Sugar, resulted in TD); Marcello Church (Florida State, 2002 Gator, set up TD)

MISCELLANEOUS TOUCHDOWNS: 1, Lawrence Lewis vs. Indiana, 1993 Independence, returned fumble 20 yds.; Antonio Banks vs. Indiana, 1993 Independence, returned blocked field goal 80 yds.; Jim Baron vs. Texas, 1995 Sugar, returned fumble 20 yds.

Opponent: 1, Brian Bulluck, N.C. State, 1986 Peach, recovered blocked punt for TD; Jason Peter, Nebraska, 1996 Orange, returned fumble 31 yds.; Dré Bly, North Carolina, 1998 Gator, returned blocked punt 6 yds.; Greg Ellis, North Carolina, 1998 Gator, recovered fumble for TD.

Team Bowl Marks

TECH OFFENSIVE HIGH AND LOW MARKS


	BEST	WORST
FIRST DOWNS	29 vs. N.C. State, 1986 Peach	7 vs. Miami, 1966 Liberty
Rushing	15 vs. N.C. State, 1986 Peach	4 vs. Miami, 1966 Liberty
Passing	13 vs. N.C. State, 1986 Peach	0 vs. Mississippi, 1968 Liberty
RUSHING YARDS	330 vs. Mississippi, 1968 Liberty	34 vs. Cincinnati, 1947 Sun
	269 vs. Florida State, 2002 Gator	
TOTAL OFFENSE	503 vs. Florida State, 2000 Sugar	111 vs. Miami, 1966 Liberty
OFFENSIVE PLAYS	90 vs. N.C. State, 1986 Peach	56 vs. Miami, 1966 Liberty
Rushing Att	60 twice (1968 Liberty, 1986 Peach)	
	38 vs. Tennessee, 1994 Gator	
PASSES COMPLETED	23 vs. Tennessee, 1994 Gator	1 vs. Mississippi, 1968 Liberty
PASSES HAD INTERCEPTED	0 three times (1996 Orange, 1998 Gator, 2000 Sugar)	2 vs. seven teams
FUMBLES LOST	0 three times (1947 Sun, 1981 Peach, 1998 Music City)	
		2000 Sugar)
YARDS PENALIZED	20 vs. Clemson, 2001 Gator	120 vs. Mississippi, 1968 Liberty
POINTS SCORED	45 vs. Indiana, 1993 Independence	3 vs. North Carolina, 1998 Gator
RUSHING TOUCHDOWNS	5 vs. Clemson, 2001 Gator	0 twice (1996 Orange, 1998 Gator)
PASSING TOUCHDOWNS	3 vs. Nebraska, 1996 Orange	0 vs. seven teams
POINTS IN A QUARTER	21 vs. Indiana, 1993 Independence (2nd quarter)	
POINTS IN A HALF	28 vs. Indiana, 1993 Independence (1st half)	0 vs. four teams
	vs. Alabama, 1998 Music City (2nd half)	

TECH DEFENSIVE HIGH AND LOW MARKS

	BEST	WORST
FIRST DOWNS	11 twice (1966 Liberty, 1993 Independence)	25 vs. Nebraska, 1996 Orange
Rushing	3 twice (1966 Liberty, 1993 Independence)	15 vs. Nebraska, 1996 Orange
Passing	2 vs. Air Force, 1984 Independence	13 vs. Clemson, 2001 Gator
	20 vs. Indiana, 1993 Independence	
PASSING YARDS	49 vs. Air Force, 1984 Independence	329 vs. Florida State, 2000 Sugar
TOTAL OFFENSE	163 vs. Miami, 1966 Liberty	495 vs. Tennessee, 1994 Gator
OFFENSIVE PLAYS	56 vs. N.C. State, 1986 Peach	79 vs. Clemson, 2001 Gator
	23 vs. Florida State, 2000 Sugar	
	7 vs. Air Force, 1984 Independence	
	5 vs. Cincinnati, 1947 Sun	
	3 three times (1947 Sun, 1995 Sugar, 1998 Music City)	
	2 vs. three teams	
POINTS GIVEN UP	7 vs. Alabama, 1998 Music City	46 vs. Florida State, 2000 Sugar
	0 three times (1966 Liberty, 1995 Sugar, 1998 Music City)	
RUSHING TDS ALLOWED	0 six times (1986 Peach, 1993 Independence,	4 twice (1994 Gator, 1996 Orange)
	1995 Sugar,1998 Music City, 2000 Sugar, 2001 Gator)	
PASSING TDS ALLOWED	0 vs. three teams	4 vs. Florida State, 2000 Sugar

LONGEST TOUCHDOWN DRIVE BY TECH: 80 yards vs. Miami, 1981 Peach; vs. Tennessee, 1994 Gator; vs. Nebraska, 1996 Orange (twice); vs. Florida State, 2000 Sugar (twice); vs. Clemson, 2001 Gator

LONGEST TOUCHDOWN DRIVE BY AN OPPONENT: 99 yards by Miami, 1981 Peach



In the national championship 2000 Sugar Bowl game, the Hokies put up a school bowl-record 503 yards of total offense.

Hokies on Television

TECH INCREASES EXPOSURE - AND WINS - ON TV

			50-14 62-30
Home Television F	Record		40-13
Away Television F	Record		31-19
Neutral Television	Record		5-10
2001 Hokies			
vs. Connecticut	(hW, 52-10)	9/1	ESPN Regional
vs. W. Michigan vs. Rutgers	(hW, 31-0) (aW, 50-0)	9/8 9/22	ESPN2 (national) BIG EAST Network (regional)
vs. UCF	(hW, 46-14)	9/29	Sunshine Network (Florida)
vs. West Virginia	(aW, 35-0)	10/6	ESPN2 (national)
vs. Boston College vs. Syracuse	(hW, 34-20) (hL, 14-22)	10/13 10/27	ESPN2 (national) BIG EAST Network (regional)
vs. Pittsburgh	(aL, 7-38)	11/3	
vs. Virginia	(aW, 31-17)	11/17	
vs. Miami vs. Florida State	(hL, 24-26) (nL ⁹ , 17-30)	12/1 1/1	ABC (national) NBC (national)
2000 Hokies	(112 , 17 00)	.,.	1120 (Hational)
vs. Akron	(hW, 52-23)	9/2	BIG EAST Network (regional)
vs. East Carolina	(aW, 45-28)	9/7	ESPN (national)
vs. Rutgers vs. Boston College	(hW, 49-0) (aW. 48-34)	9/16 9/30	BIG EAST Network (regional) CBS (split national)
vs. Temple	(hW, 35-13)	10/7	ESPN Regional
vs. West Virginia	(hW, 48-20)	10/12	ESPN (national)
vs. Syracuse vs. Pittsburgh	(aW, 22-14) (hW, 37-34)	10/21 10/28	ESPN (national) CBS (regional)
vs. Miami	(aL, 21-41)	11/4	CBS (national)
vs. UCF	(aW, 44-21)	11/11	ESPN Regional
vs. Virginia vs. Clemson	(hW, 42-21) (nW ⁹ , 41-20)	11/25 1/1/01	ESPN (national) NBC (national)
va. Olemaun	(1144 , 41-20)	1/1/01	(Hational)

1999 Hokies			
vs. Clemson	(hW, 31-11)	9/23	ESPN (national)
vs. Virginia	(aW, 31-7)	10/2	ESPN2 (national)
vs. Rutgers	(aW, 58-20)	10/9	ESPN Regional
vs. Syracuse	(hW, 62-0)	10/16	ESPN (national)
vs. Pittsburgh	(aW, 30-17)	10/30	ESPN2 (national)
vs. West Virginia	(aW, 22-20)	11/6	CBS (national)
vs. Miami	(hW, 43-10)	11/13	ESPN (national)
vs. Temple	(aW, 62-7)	11/20	ESPN2 (national)
vs. Boston College	(hW, 38-14)	11/26	CBS (national)
vs Florida State	(nl 7 29-46)	1/4/00	ABC (national)

vs. Temple vs. Boston College vs. Florida State	(aW, 62-7) (hW, 38-14) (nL ⁷ , 29-46)	11/20 11/26 1/4/00	ESPN2 (national) CBS (national) ABC (national)
1998 Hokies			
vs. East Carolina	(aW, 38-3)	9/5	Home Team Sports (regional)
vs. Miami	(aW, 27-20 OT)	9/19	ESPN (national)
vs. Pittsburgh	(hW, 27-7)	9/26	ESPN2 (national)
vs. Boston College	(aW, 17-0)	10/8	ESPN (national)
vs. West Virginia	(hW, 27-13)	10/31	BIG EAST Network (regional)
vs Syracuse	(al 26-28)	11/14	ESPN2 (national)

vs. Virginia vs. Alabama	(hL, 32-36) (nW ¹⁰ , 38-7)	11/28 12/29	ESPN (national) ESPN (national)
1997 Hokies			
vs. Rutgers	(aW, 59-19)	8/30	ESPN (national)
vs. Syracuse	(hW, 31-3)	9/13	ESPN (national)
vs. Boston College	(hW, 17-7)	10/11	BIG EAST Network (regional)
vs. West Virginia	(aL, 17-30)	10/25	CBS (regional)
vs. Miami	(hW, 27-25)	11/8	ESPN2 (national)
vs. Virginia	(aL, 20-34)	11/29	ESPN (national)
vs. North Carolina	(nL ⁹ , 3-42)	1/1/98	NBC (national)

vs. North Carolina	(IIL , 0-42)	1/1/30	NDO (Hational)
1996 Hokies			
vs. Boston College	(aW, 45-7)	9/14	ESPN (national)
vs. Rutgers	(hW, 30-14)	9/21	BIG EAST Network (regional)
vs. Syracuse	(aL, 21-52)	9/28	CBS (regional)
vs. Pittsburgh	(hW, 34-17)	10/26	BIG EAST Network (regional)
vs. East Carolina	(hW, 35-14)	11/9	ESPN2 (national)
vs. Miami	(aW, 21-7)	11/16	CBS (regional)
vs. West Virginia	(hW, 31-14)	11/23	ESPN2 (national)
vs. Virginia	(hW, 26-9)	11/29	CBS (national)
vs. Nebraska	(nL ⁸ , 41-21)	12/31	CBS (national)
1995 Hokies			

vs. Boston College	(hL, 14-20)	9/7	ESPN (national)
vs. Miami	(hW, 13-7)	9/23	BIG EAST Network (regional)
vs. Pittsburgh	(aW, 26-16)	9/30	BIG EAST Network (regional)
vs. West Virginia	(aW, 27-0)	10/28	BIG EAST Network (regional
vs. Syracuse	(hW, 31-7)	11/4	ABC (regional)
vs. Virginia	(aW, 36-29)	11/18	ABC (regional)
vs. Texas	(nW ⁷ , 28-10)	12/31	ABC (national)

1994 Hokies vs. Boston College vs. West Virginia vs. Syracuse vs. Miami vs. Virginia vs. Tennessee	(aW, 12-7) (hW, 34-6) (aL, 20-28) (aL, 3-24) (hL, 23-42) (nL ⁶ , 23-45)	9/17 9/22 10/1 10/29 11/19 12/30	BIG EAST Network (regional) ESPN (national) ABC (regional) ABC (regional) BIG EAST Network (regional) WTBS (cable)
1993 Hokies vs. Miami vs. West Virginia vs. Boston College vs. Syracuse vs. Virginia vs. Indiana	(aL, 2-20) (aL, 13-14) (aL, 34-48) (hW, 45-24) (aW, 20-17) (nW³, 45-20)	9/18 10/2 11/6 11/13 11/20 12/31	Sunshine Network (Florida) BIG EAST Network (regional) BIG EAST Network (regional) BIG EAST Network (regional) Jefferson-Pilot (regional) ESPN (national)
1992 Hokies vs. East Carolina vs. Temple vs. Miami vs. Syracuse	(aL, 27-30) (aW, 26-7) (hL, 23-43) (aL, 9-28)	9/12 9/19 10/24 11/7	Pirate Network (regional) BIG EAST Network (regional) BIG EAST Network (regional) BIG EAST Network (regional
1991 Hokies vs. West Virginia vs. Florida State vs. Virginia	(aW, 20-14) (nL ⁵ , 20-33) (aL, 0-38)	10/5 10/12 11/23	BIG EAST Network (regional) BIG EAST Network (regional) Jefferson-Pilot (regional)
1990 Hokies vs. Maryland vs. Virginia	(aL, 13-20) (hW, 38-13)	9/1 11/24	Jefferson-Pilot (regional) ESPN (national)
1989 Hokies vs. Akron vs. Clemson vs. Temple vs. Florida State vs. Tulane vs. Vanderbilt	(hW, 29-3) (hL, 7-27) (hW, 23-0) (hL,7-41) (hW, 30-13) (aW, 18-0)	9/2 9/16 9/23 10/14 10/28 11/4	SportsChannel America (cable); WJPR-TV WJPR-TV (state) WJPR-TV (state) WJPR-TV (state) SportsChannel America (cable); WJPR-TV WJPR-TV (state)
1988 Hokies vs. Clemson	(aL, 7-40)	9/3	Jefferson-Pilot (regional)
1986 Hokies vs. Clemson vs. Syracuse vs. West Virginia vs. Temple vs. Richmond vs. N.C. State	(aW, 20-14) (aW, 26-17) (hW, 13-7) (nF ⁴ , 13-29) (aW, 17-10) (nW ² , 25-24)	9/13 9/20 10/4 10/18 11/8 12/31	Jefferson-Pilot (regional) Creative Sports Marketing (regional) Creative Sports Marketing (regional) WDBJ, WRLH, WHSV, WTVZ (state WDBJ, WRLH, WHSV, WTVZ (state Mizlou (national)
1985 Hokies vs. Syracuse vs. William & Mary vs. Louisville	(hW, 24-14) (hW, 40-14) (hW, 41-17)	9/28 10/12 11/9	Home Team Sports (regional) Home Team Sports (regional) Home Team Sports (regional)
1984 Hokies vs. West Virginia vs. Duke vs. Air Force	(hL, 7-14) (hW, 27-0) (nL ³ , 7-23)	9/15 10/13 12/15	USA Network (cable) Home Team Sports (regional) Mizlou Network, ESPN (cable)
1983 Hokies vs. West Virginia	(aL, 0-13)	10/15	CBS (regional)
1982 Hokies vs. Miami vs. Duke vs. Virginia	(hL, 8-14) (aW, 22-21) (hW, 21-14)	9/18 10/9 11/25	CBS (regional) CBS (regional) WTBS (cable)
1001 Haldes			

Neutral
Games/
Sites

1981 Hokies

1980 Hokies

1979 Hokies

1978 Hokies

vs. Clemson

1968 Hokies

1966 Hokies

1959 Hokies

vs. Florida State vs. Miami

vs. Florida State

vs. Mississippi

vs. Wake Forest

vs. Florida State

vs. Florida State

vs. VMI

vs. Miami

Liberty Bowl: Memphis, Tenn. Peach Bowl; Atlanta, Ga.

(hL, 0-6)

(aW, 16-7) (aL, 7-31) (nL², 10-20)

(hL, 10-17)

(aL, 7-38)

(nL1, 17-34)

(hW, 23-21) (nL¹, 7-14)

(hL, 6-7)

11/21

9/6

11/8

1/2/81

12/14

12/10

ABC (regional)

ABC (regional) ABC (regional) CBS (national)

ABC (regional)

ABC (regional)

ABC (national)

ABC (regional) ABC (national)

10/10 WSLS/Chesley Co. (regional)

- Independence Bowl; Shreveport, La. Oyster Bowl; Norfolk, Va. (reg. season) Orlando, Fla. (reg. season)
- Gator Bowl: Gainesville, Fla. Sugar Bowl; New Orleans, La.
- Orange Bowl; Miami, Fla. Gator Bowl: Jacksonville, Fla.
- 10. Music City Bowl; Nashville, Tenn.