

# The BIG EAST Means...

# **Bowl Games**

• The BIG EAST has always assured itself of prestigious bowl invitations. The league champion will attend the Tostitos Fiesta, FedEx Orange or Nokia Sugar Bowls as part of its membership in the Bowl Championship Series. The Hokies have represented the league in two of the aforementioned bowls — the Nokia Sugar Bowl (twice) and the FedEx Orange Bowl.


• The BIG EAST and the Toyota Gator Bowl have a multi-year pact, which allows the Gator Bowl to select a BIG EAST bowl-eligible team after the league's representative in the Bowl Championship Series has been determined. The BIG EAST has sent a team to the Gator Bowl for seven of the past eight seasons. Since joining the league, Tech has represented the BIG EAST in four Gator Bowls, including last season's game against Florida State.

• The Insight.com Bowl is entering its fourth year as a partner with the BIG EAST. The Phoenix, Ariz.-based game will select a third league team.

• The conference also has an agreement with the new Continental Tire Bowl. The agreement allows the Charlotte, N.C.-based bowl to choose a fourth league squad. A representative from the BIG EAST conference will meet a team from the Atlantic Coast Conference.

• The BIG EAST is in its first season of a deal to send a team to the San Francisco Bowl, to be played at Pacific Bell Park in San Francisco. A BIG EAST team will be pitted against a squad from the Mountain West Conference.

• Tech holds the longest active bowl string in the BIG EAST. The Hokies have been to nine straight bowls.



# A Shot at the National Title



## Exposure

• The league established its own regional television package in 1991 before a game was played. The BIG EAST Television Network immediately was the largest regional college football network in the country.

• Last year, the BIG EAST began new multi-year contracts with ABC and ESPN. Prior to the current deal, the BIG EAST enjoyed a five-year deal with CBS and ESPN.

• For the seventh-straight season, ESPN Regional Television of Charlotte, N.C., will own telecasting rights for all telecasts not assigned to ABC or ESPN. ERT will produce and distribute additional games for a Game of the Week syndication, local markets and pay-per-view.

• Once again this season, BIG EAST Conference football will be viewed in over 33 cities, including the major television markets of New York, Philadelphia, Boston, Washington, D.C., Tampa, Miami, Pittsburgh, Baltimore and Indianapolis.

• The BIG EAST has been a charter member in each of the major bowl agreements, designed to help determine a national champion. It began with the Bowl Coalition in 1992 followed by The Bowl Alliance in 1995. The Bowl Championship Series began in 1998 and will continue this season.

• The Hokies have been to a bowl every year since the BIG EAST started round-robin play. A league team has played for a claim of the national championship seven times, including Virginia Tech following the 1999 season and Miami, which won the national title last season.

# The BIG EAST botball, a league team has hard for a plane at the

seasons of BIG EAST football, a league team has played for a claim of the national championship. Last January, the Miami Hurricanes won their second national crown as a member of the BIG EAST. The Hurricanes defeated Nebraska in the Rose Bowl. UM's last national championship came in the 1991 season, which was the first year of BIG EAST football.

While the BIG EAST is justifiably proud of the "bookend" national titles for Miami, it has plenty of other recent postseason success to shout about. The league has compiled a 4-1 bowl record in each of the past two seasons, the best bowl mark of any of the conferences that participate in the Bowl Championship Series.

Last season, Miami, Boston College, Pittsburgh and Syracuse all won bowl games. Virginia Tech was the lone BIG EAST bowl squad that did not win, but the Hokies have done more than their share to lift the stature of the league. Two years ago, Virginia Tech played in the national title game.

While the recent postseason success has called attention to the league's competitive prowess, the BIG EAST has always been a national force, both on and off the field.

The BIG EAST is proud of its football student-athletes for their academic achievements. Last year, two of the eight members of the National Football Foundation's Scholar-Athlete Team were from the BIG EAST. They were offensive tackle Joaquin Gonzalez of Miami and wide receiver André Davis of Virginia Tech.

The BIG EAST Conference's entrance into When the Miami Hurricanes visited Blacksburg in 2001, Cols Colas and the Hokies came close to upsetting the eventual national champions.

football was announced on February 5, 1991. The league gained instant notice and credibility with its level of excellence on the field and its television and bowl relationships. Commissioner Michael Tranghese has spearheaded the development of BIG EAST football since its start. The BIG EAST has been a charter member of each of the major bowl agreements with conferences, beginning with The Bowl Coalition in 1992 followed by The Bowl Alliance in '95. The Bowl Championship Series began in '98 and will continue this season

Extensive television exposure has been a constant in the BIG EAST. For football, the league established its own regional television package in 1991 before it had played a game. The BIG EAST Television Network immediately became the largest regional college football network in the country.

The BIG EAST is in the second year of broadcast deals with ABC and ESPN that run through the 2007 season. ABC telecasts five games per year. ESPN and ESPN2 will carry at least 10 games each season. Both agreements will mean that ABC or ESPN will telecast a BIG EAST game virtually every week of the year.

ESPN Regional Television owns broadcasting rights for all telecasts not assigned to ABC or ESPN. ERT, which took over for the BIG EAST Network in 1996, produces and distributes additional games, including a BIG EAST Game of the Week, through syndication, local markets and pay-per-view.

The BIG EAST has always aligned itself with prestigious bowl games. The league champion will go to the Tostitos Fiesta, FedEx Orange, Nokia Sugar or Rose Bowls as part of its membership in the Bowl Championship Series.

The BIG EAST and the Toyota Gator Bowl have a multi-year pact, which allows the Gator Bowl to select a BIG EAST bowl-eligible team after the league's representative in the Bowl Championship Series has been determined.

The Insight.com Bowl is in its fifth year as a partner with the BIG EAST. That Phoenixbased bowl will have the third selection.

This year, the Continental Tire and San Francisco Bowls will have BIG EAST ties.

BIG EAST teams have enioved plenty of success in recent years. League squads have played in 18 bowl games on or after New Year's Day. Virginia Tech is on a nine-year bowl streak, the longest active string in the conference. In addition to last year's national championship, Miami captured national titles in 1983, '87, '89 and '91. Syracuse has been to the postseason in 12 of the last 15 years. West Virginia has gone to bowl games in six of the past nine seasons and Boston College has gone "bowling" six times in the past 10 years, including the last three in a row.

Some of the same elements that were in place when The BIG EAST Conference was born in 1979 are present in BIG EAST football. The football members are a group of schools that, for the most part, were traditional rivals, but were never a formal league. They are: Boston College, University of Miami, University of Pittsburgh, Rutgers University, Temple University, Syracuse University, Virginia Tech and West Virginia University.



Mike Tranghese opened the office doors of the BIG EAST when the league was born in 1979. He has helped guide the conference to national prominence while adhering to his unwavering commitment to create opportunities for BIG EAST student-athletes to succeed academically and athletically.

The 2002-03 academic year will be Tranghese's 13<sup>th</sup> as Commissioner. The BIG EAST Conference has flourished under his direction.

Tranghese has led the BIG EAST through membership expansions, a significant increase in the number of championships, the formation of BIG EAST football and numerous television negotiations. All of this has been accomplished in the face of an NCAA national landscape that seems to change regularly.

Tranghese has been an active leader nationally since becoming Commissioner on June 21, 1990. In 2000-01, he concluded a five-year term on the NCAA Men's Basketball Committee by serving as chair. Tranghese also has served as chair of the NCAA Men's Basketball Subcommittee on Television. He was on the NCAA's negotiating team that secured a record \$6 billion contract from CBS for broadcast rights to the men's basketball championship.

For the 2002 and 2003 football seasons, Tranghese will oversee the administration of the Bowl Championship Series, the group of major conferences and bowls that helps produce a national championship and the best possible bowl matchups.

In addition, he has served as chair of the Division I-A

# Michael A. Tranghese

## **BIG EAST CONFERENCE COMMISSIONER**

Commissioners and the Collegiate Commissioners Association.

Shortly after being named Commissioner, Tranghese laid the groundwork and put together The BIG EAST Football Conference. In response to the beginning of significant conference realignment nationally, he coordinated an expansion, which included the University of Miami becoming a full league member in 1991-92 and being a key addition to the unique football group. Despite its youth as a league, the BIG EAST was a charter member of the Bowl Championship Series.

After establishing BIG EAST football, Tranghese guided the league through a critical time that many observers felt could have resulted in a permanent split among its members. In March, 1994, the conference added football members Rutgers University and West Virginia University as its 11th and 12th full-time members and maintained its overall structure.

Just four months later, the University of Notre Dame, clearly the nation's premier men's basketball independent, joined the BIG EAST. Rutgers, West Virginia and Notre Dame began BIG EAST competition in the 1995-96 academic year.

In 1999, football member Virginia Tech was admitted to the league as the 14th full member. It began competing in the BIG EAST in all sports in 2000-01.

The league's athletic directors unanimously appointed Tranghese in 1990 after his 11 years of service. the last nine as associate commissioner. As Commissioner, he has led the BIG EAST while maintaining the principles which have marked the conference's explosive rise to prominence - promoting and cultivating intercollegiate athletic programs in an environment of integrity while pursuing excellence at the highest possible level.

Tranghese's career in college athletics began at American International College in his hometown of Springfield, Mass. He was the sports information director at Providence College where he garnered publicity for the immensely successful Friar teams of the 1970s



The BIG EAST Conference

222 Richmond Street, Suite 110 Providence, RI 02903 www.bigeast.org (401) 453-0660 – Communications (401) 272-9108 – Switchboard (401) 751-8540 – Fax under Dave Gavitt. As the media focus on Eastern college basketball and the growth of sports events on television increased, Gavitt and Tranghese were ready to take advantage. Gavitt became the BIG EAST's first Commissioner in 1979 and served until 1990 when Tranghese assumed the helm.

Under Tranghese, the BIG EAST championship slate has expanded from seven men's championships in 1979 to 20 men's and women's events in 1993. The recent addition of women's lacrosse increases the number of sports to 21.

His negotiating expertise also has resulted in a longterm partnership with Madison Square Garden, host of the BIG EAST Men's Basketball Championship since 1983. The league and the Garden have agreed to be partners through 2011.

Today, Tranghese is an acknowledged leader in the area of television, including negotiation and technical production. The BIG EAST has been a long-time partner with CBS Sports and ESPN and has enjoyed multi-year agreements with both entities in basketball and football. Tranghese negotiated a new television package for football with ABC. That contract began in 2001.

Additionally, Tranghese was the force behind The BIG EAST Television Network which, for 10 years, was a benchmark for regional network television. In 1995, the league awarded ESPN, Inc., exclusive rights to all of its basketball and football games not broadcast on a national network.

Tranghese is a 1965 graduate of St. Michael's College in Winooski, Vt. He is married to Susan Huntemann.

## **BIG EAST Staff**









Tom Odjakjian

John Paquette






Stan Wilcox

Tammy Donovan

**Rob Carolla** 

Commissioner Michael Tranghese Associate Commissioner for Sport Administration Donna DeMarco
Associate Commissioner
Associate Commissioner for Communications
Associate Commissioner for Football Nick Carparelli, Jr.
Director of Special Projects John Marinatto
Assistant Commissioner for Finances Susan Scorpio Eaton
Assistant Commissioner for Sport Administration James Siedliski
Assistant Commissioner for Compliance Jerome Rodgers
Assistant Commissioner/Women's Basketball Officiating
Barbara Jacobs



# **BIG EAST Team Directory**



Athletic Director: Gene DeFilippo Football Coach: Tom O'Brien Primary Football Contact: Chris Cameron Office Phone: (617) 552-3004 Home Phone: To be announced E-mail Address: cameroch@bc.edu SID Fax: (617) 552-4903 School Website: www.bceagles.com



Athletic Director: Paul Dee Football Coach: Larry Coker Primary Football Contact: Doug Walker Office Phone: (305) 284-3244 Home Phone: (305) 598-8527 E-mail Address: dwalker@miami.edu SID Fax: (305) 284-2807 School Website: www.hurricanesports.com



Athletic Director: Steve Pederson Football Coach: Walt Harris Primary Football Contact: E.J. Borghetti Office Phone: (412) 648-8240 Home Phone: (412) 441-2431 E-mail Address: eborghetti@athletics.pitt.edu SID Fax: (412) 648-8248 School Website: www.pittsburghpanthers.com



Athletic Director: Robert E. Mulcahy, III Football Coach: Greg Schiano Primary Football Contact: John Wooding Office Phone: (732) 445-4200 Home Phone: (732) 548-7005 E-mail Address: jwooding@scarletknights.com SID Fax: (732) 445-3063 School Website: www.scarletknights.com



Football Coach: Paul Pasqualoni Primary Football Contact: Sue Edson Office Phone: (315) 443-2608 Home Phone: (315) 469-8007 E-mail Address: sedson@syr.edu SID Fax: (315) 443-2076 School Website: www.suathletics.com



Interim Athletic Director: Jack Lengvel Football Coach: Bobby Wallace Primary Football Contact: Kevin Lorincz Office Phone: (215) 204-1608 Home Phone: (856) 854-0292 E-mail Address: lorinczk@temple.edu SID Fax: (215) 204-7499 School Website: www.owlsports.com



Athletic Director: Jim Weaver Football Coach: Frank Beamer Primary Football Contact: Dave Smith E-mail Address: vtsid@vt.edu Assistant SID: Bryan Johnston SID Phone: (540) 231-6726 SID Fax: (540) 231-6984 School Website: www.hokiesports.com



Athletic Director: Ed Pastilong Football Coach: Rich Rodriguez Primary Football Contact: Shelly Poe Office Phone: (304) 293-2821 Home Phone: (304) 599-7259 E-mail Address: shelly.poe@mail.wvu.edu SID Fax: (304) 293-4105 School Website: www.MSNsportsNET.com

# 2001 BIG EAST Honors

## 2001 BIG EAST FOOTBALL AWARDS

BIG EAST

Offensive Players of the Year WILLIAM GREEN, BOSTON COLLEGE KEN DORSEY, MIAMI

BIG EAST Defensive Players of the Year EDWARD REED, MIAMI DWIGHT FREENEY, SYRACUSE

BIG EAST Special Teams Player of the Year PHILLIP BUCHANON, MIAMI

BIG EAST Rookie of the Year KEVIN JONES, VIRGINIA TECH

BIG EAST Coach of the Year LARRY COKER, MIAMI

#### **First Team Offense**

<b>Pos.</b> WR	<b>Player</b> Antonio Bryant**	<b>School</b> Pittsburgh	<b>Ht.</b> 6-2	<b>Wt.</b> 195	CI. Jr.
WR	André Davis	Virginia Tech	6-1	198	Sr.
OT	Bryant McKinnie**	Miami	6-9	336	Sr.
OG	Martin Bibla	Miami	6-4	306	Sr.
С	Brett Romberg	Miami	6-3	289	Jr.
OG	Sean O'Connor	Syracuse	6-4	299	Sr.
OT	Joaquin Gonzalez	Miami	6-5	294	Sr.
TE	Jeremy Shockey**	Miami	6-6	246	Jr.
QB	Ken Dorsey**	Miami	6-5	200	Jr.
RB	William Green**	Boston College	6-1	215	Jr.
RB	Clinton Portis**	Miami	5-11	201	Jr.
PK	Todd Sievers**	Miami	6-3	214	Jr.
KR/PR	Phillip Buchanon	Miami	5-11	182	Jr.

# CONFERENCE

## Final 2001 Standings

	Conf	erence	Ov	Overall				
	Rec.	Pct.	Rec.	Pct.				
Miami	7-0	1.000	11-0	1.000				
Syracuse	6-1	.857	9-3	.750				
Virginia Tech	4-3	.571	8-3	.727				
Boston College	4-3	.571	7-4	.636				
Pittsburgh	4-3	.571	6-5	.545				
Temple	2-5	.286	4-7	.364				
West Virginia	1-6	.143	3-8	.273				
Rutgers	0-7	.000	2-9	.182				

#### **First Team Defense**

Pos.	Player	School	Ht.	Wt.	CI.
DL	Jerome McDougle	Miami	6-4	260	Jr.
DL	Dwight Freeney**	Syracuse	6-2	250	Sr.
DL	Dan Klecko**	Temple	6-1	264	Jr.
DL	David Pugh	Virginia Tech	6-3	276	Sr.
LB	Jonathan Vilma	Miami	6-2	220	So.
LB	Gerald Hayes	Pittsburgh	6-3	245	Jr.
LB	Clifton Smith	Syracuse	6-3	263	Jr.
LB	Ben Taylor	Virginia Tech	6-2	235	Sr.
CB	Phillip Buchanon	Miami	5-11	182	Jr.
СВ	Ronyell Whitaker	Virginia Tech	5-9	198	Jr.
S	Edward Reed**	Miami	6-0	198	Sr.
S	Ramon Walker	Pittsburgh	6-0	195	Jr.
Р	Freddie Capshaw	Miami	5-11	186	Jr.

#### **Second Team Offense**

Pos.	Player	School	Ht.	Wt.	CI.
WR	Andre Johnson	Miami	6-3	212	So.
WR	Sean Dillard	Temple	5-9	162	Jr.
OT	Marc Colombo	Boston College	6-8	303	Sr.
OG	Sherko Haji-Rasouli	Miami	6-6	315	Jr.
С	Dan Koppen	Boston College	6-3	293	Jr.
OG	Mark Parenteau	Boston College	6-5	308	Jr.
OT	P.J. Alexander	Syracuse	6-4	290	Sr.
TE	L.J. Smith	Rutgers	6-4	243	Sr.
QB	Brian St. Pierre**	Boston College	6-4	217	Jr.
RB	James Mungro	Syracuse	5-10	212	Sr.
RB	Avon Cobourne	West Virginia	5-9	190	Jr.
PK	Brenden Rauh	West Virginia	5-9	180	Sr.
KR/PR	Shawn Terry	West Virginia	6-3	175	Sr.

#### Second Team Defense

Player	School	Ht.	Wt.	CI.
Antonio Garay	Boston College	6-4	290	Sr.
Sean Guthrie	Boston College	6-4	265	Sr.
William Joseph	Miami	6-5	282	Jr.
Chad Beasley	Virginia Tech	6-5	294	Sr.
Scott Bradley	Boston College	6-1	226	Sr.
Bryan Knight	Pittsburgh	6-2	240	Sr.
Kyle Kayden	West Virginia	6-3	235	Sr.
Mike Rumph	Miami	6-2	190	Sr.
Willie Ford	Syracuse	6-2	200	Sr.
Quentin Harris	Syracuse	6-1	214	Sr.
Rick Sherrod	West Virginia	6-3	195	Sr.
Mike Shafer	Syracuse	5-9	177	Jr.
Kevin McMyler	Boston College	6-1	194	Jr.
	Antonio Garay Sean Guthrie William Joseph <b>Chad Beasley</b> Scott Bradley Bryan Knight Kyle Kayden Mike Rumph Willie Ford Quentin Harris Rick Sherrod Mike Shafer	Antonio GarayBoston CollegeSean GuthrieBoston CollegeWilliam JosephMiamiChad BeasleyVirginia TechScott BradleyBoston CollegeBryan KnightPittsburghKyle KaydenWest VirginiaMike RumphMiamiWillie FordSyracuseQuentin HarrisSyracuseRick SherrodWest VirginiaMike ShaferSyracuse	Antonio GarayBoston College6-4Sean GuthrieBoston College6-4William JosephMiami6-5Chad BeasleyVirginia Tech6-5Scott BradleyBoston College6-1Bryan KnightPittsburgh6-2Kyle KaydenWest Virginia6-3Mike RumphMiami6-2Willie FordSyracuse6-2Quentin HarrisSyracuse6-1Rick SherrodWest Virginia6-3Mike ShaferSyracuse5-9	Antonio GarayBoston College6-4290Sean GuthrieBoston College6-4265William JosephMiami6-5282Chad BeasleyVirginia Tech6-5294Scott BradleyBoston College6-1226Bryan KnightPittsburgh6-2240Kyle KaydenWest Virginia6-3235Mike RumphMiami6-2190Willie FordSyracuse6-1214Rick SherrodWest Virginia6-3195Mike ShaferSyracuse5-9177

Ties in the voting created additional positions for Offensive Player of the Year, Defensive Player of the Year, linebacker (first team) and punter (second team).

\*\* - unanimous selection

# VIRGINIA TECH YEAR-BY-YEAR All-BIG EAST Honors

- 1991 First Team: Eugene Chung, ot; Second Team: William Boatwright, og; Tyronne Drakeford, cb; Bo Campbell, return specialist.
- **1992 First Team:** Tyronne Drakeford, cb; **Second Team:** Jim Pyne, c.
- 1993 First Team: Jim Pyne, c; Tyronne Drakeford, cb; Second Team: Antonio Freeman, wr; John Burke, te; Ken Brown, Ib.
- 1994 First Team: Ken Brown, lb; Torrian Gray, s; Ryan Williams, pk; Second Team: Antonio Freeman, wr & return specialist; Cornell Brown, dl; Antonio Banks, db; William Yarborough, db.
- 1995 First Team: Cornell Brown, dl; J.C. Price, dl; George DelRicco, lb; William Yarborough, db; Chris Malone, og; Second Team: Jim Druckenmiller, qb; Dwayne Thomas, rb; Jay Hagood, ol; Billy Conaty, c; Brandon Semones, lb; Torrian Gray, s.
   Defensive Player of the Year: Cornell Brown Coach of the Year: Frank Beamer
- 1996 First Team: Jim Druckenmiller, qb; Billy Conaty, c; Bryan Jennings, te; Ken Oxendine, rb; Cornell Brown, dl; Shayne Graham, pk;
   Second Team: Jay Hagood, ol; T.J. Washington, ol; Myron Newsome, lb; Brandon Semones, lb; Torrian Gray, s; Antonio Banks, cb.
- 1996 —Co-Offensive Player of the Year: Jim Druckenmiller Coach of the Year: Frank Beamer
- 1997 First Team: Gennaro DiNapoli, ol; Todd Washington, ol; Kerwin Hairston, dl; Pierson Prioleau, S; Shayne Graham, pk; Jimmy Kibble, p.
   Second Team: Ken Oxendine, rb; John Engelberger, dl;
  - Steve Tate, lb.
- 1998 First Team: Shayne Graham, pk; Corey Moore, dl; Loren Johnson, cb; Pierson Prioleau, s; Jimmy Kibble, p;
   Second Team: Dwight Vick, ol; Derek Smith, ol; John Engelberger, dl; Nathaniel Williams, dl; Jamel Smith, lb; Keion Carpenter, s.


Defensive Player of the Year: Corey Moore.

- 1999 First Team: Michael Vick, qb; Shyrone Stith, rb; Shayne Graham, pk; Ricky Hall, pr/kr; Corey Moore, dl; John Engelberger, dl; Anthony Midget, cb; Jimmy Kibble, p;
  Second Team: André Davis, wr; Keith Short, c; Matt Lehr, og; Dave Kadela, ot; Michael Hawkes, lb; Jamel Smith, lb; Ike Charlton, cb.
  Offensive Player of the Year: Michael Vick Defensive Player of the Year: Shayne Graham Rookie of the Year: Michael Vick
- Coach of the Year: Frank Beamer
   2000 First Team: Dave Kadela, ot; Lee Suggs, rb; David Pugh, dl; Ben Taylor, lb;
   Second Team: Matt Lehr, og; Browning Wynn, te; Michael Vick, qb; Carter Warley, pk; André Davis, kr/pr; Chad Beasley, dl; Ronyell Whitaker, cb; Cory Bird, s.

Co-Offensive Player of the Year: Lee Suggs


2001 — First Team: André Davis, wr; David Pugh, dl; Ben Taylor, lb; Ronyell Whitaker, cb;
 Second Team: Chad Beasley, dl

Rookie of the Year: Kevin Jones, tb.



## Tech in the BIG EAST

	Overall	Conf.	
Year	Record	Record	Finish
1991	5-6	1-0	-
1992	2-8-1	1-4	-
1993	9-3	4-3	4th
1994	8-4	5-2	2nd
1995	10-2	6-1	Champion
1996	10-2	6-1	Co-champion
1997	7-5	5-2	2nd
1998	9-3	5-2	Tied 2nd
1999	11-1	7-0	Champion
2000	11-1	6-1	2nd
2001	8-4	4-3	Tied 3rd



# **2001** BIG EAST Statistics

RUSHING GREEN, William COBOURNE, Avon PORTIS, Clinton MUNGRO, James JONES, Kevin SHARPS, Tanardo BURNELL, Keith KIRKLEY,Raymond GORE, Frank THOMAS, Dennis	Team BC WVU UM SU VT TU VT UP UM RU	CI JR JR SR FR JR FR SR	<b>G</b> 10 11 12 <b>11</b> 10 <b>11</b> 11 11 9	Att 265 267 220 248 175 150 149 155 62 97	Yds 1559 1298 1200 1170 <b>957</b> 771 <b>707</b> 645 562 372	<b>Avg</b> 5.9 4.9 5.5 4.7 <b>5.5</b> 5.1 <b>4.7</b> 4.2 9.1 3.8	<b>TD</b> 15 9 10 14 <b>5</b> 3 5 1	Yds/G 155.9 118.0 109.1 97.5 <b>87.0</b> 77.1 <b>64.3</b> 58.6 51.1 41.3
PASSING AVG/GAME DORSEY, Ken PRIESTLEY,David ST. PIERRE, Brian NOEL, Grant CUBIT, Ryan LEWIS, Brad ANDERSON, R.J. DEVITO, Mac	UM UP BC VT RU WVU	CI G JR 11 SR 11 JR 11 JR 11 JR 11 JR 11 JR 11 SO 12 SR 10	Att 318 280 279 254 268 237 144 105	Cmp 184 165 149 <b>146</b> 120 135 72 50		9 2652 9 2128 4 2016 5 1826 8 1433 0 1339 0 1123	<b>TD</b> 23 18 25 <b>16</b> 9 7 5 7	Avg/G 241.1 193.5 183.3 <b>166.0</b> 130.3 121.7 93.6 61.5
TOTAL OFFENSE DORSEY, Ken ST. PIERRE, Brian PRIESTLEY,David NOEL, Grant GREEN, William LEWIS, Brad CUBIT, Ryan COBOURNE, Avon ANDERSON, R.J PORTIS, Clinton	Team UM BC UP VT BC WVU RU WVU SU UM	JR SR JR JR FR JR SO	11 11 2 11 10 19 11 11 11 12 12 2	3 2 217 2 53 2 <b>-14 1</b> 559 41 1 -99 1 298	2652 2016 2128 8 <b>26</b> 0 339 433 0 123	330       2         346       2         336       2 <b>315</b> 1         265       1         291       1         354       1         265       1         291       1         255       1	<b>otal</b> 2655 2233 2181 <b>812</b> 559 380 334 298 368 200	Yds/G 241.4 203.0 198.3 164.7 155.9 125.5 121.3 118.0 114.0 109.1
RECEPTIONS/GAME DILLARD, Sean BRYANT, Antonio NASTASI, AJ ENGLISH, R.J. SHOCKEY, Jeremy DAVIS, André JOHNSON, Andre DEWALT, Dedrick BROWN, Antonio TERRY, Shawn	ե Մ Մ Մ	10 JR 11 JR 12 JR 12 JR 14 SR 14 SR 14 SO 14 SR 14 SR 14 SR 14 SR	<b>G</b> 11 10 11 11 <b>11</b> 11 11 10 10	Rec 51 42 42 41 40 <b>39</b> 37 37 31 29	Yds 747 659 334 760 519 <b>623</b> 682 539 291 291	3 9 3 6 7 7 10 5 1	<b>/g/C</b> 14.6 15.7 8.0 18.5 13.0 <b>16.0</b> 18.4 14.6 9.4 10.0	Rec/G 4.64 4.20 3.73 3.64 <b>3.55</b> 3.36 3.36 3.36 3.10 2.90
RECEIVING YDS/GAM ENGLISH, R.J. DILLARD, Sean BRYANT, Antonio JOHNSON, Andre DAVIS, André DEWALT, Dedrick MARTIN, Aaron SHOCKEY, Jeremy MORANT, Johnnie BEARD, Kevin	L U V B F U S	m CI IP SR IP JR IP JR M SO T SR SO T SR IV JR IV SO M SO	10 11 <b>11</b> 11 11	Rec 41 51 42 37 39 37 25 40 18 25	Yds 760 747 659 682 623 539 523 519 409 409	6 3 9 10 <b>7</b> 5 3 7 2	<b>/g/C</b> 18.5 14.6 15.7 18.4 <b>16.0</b> 14.6 20.9 13.0 22.7 16.4	Yds/G 69.1 67.9 65.9 62.0 56.6 49.0 47.5 47.2 37.2 37.2
ALL PURPOSE GREEN, William COBOURNE, Avon PORTIS, Clinton DAVIS, André MUNGRO, James TERRY, Shawn SHARPS, Tanardo JONES, Kevin DILLARD, Sean BRYANT, Antonio	Team BC WVU UM VT SU WVU TU VU TU TU UP	JR JR SR SR JR FR JR	11 12 <b>11</b> 12 11 10 10 7	59       26         98       12         00       12         -2       62         70       9         0       29         71       6         57       4	cv         PR           60         0           24         0           25         0           23         437           94         0           95         0           96         0           97         0           47         234           59         207	0 0 <b>218</b> 127 726 131 <b>0</b> 0	Yds 1819 1422 1325 <b>1276</b> 1391 1017 967 <b>1004</b> 985 866	Avg/G 181.9 129.3 120.5 <b>116.0</b> 115.9 101.7 96.7 <b>91.3</b> 89.5 86.6
INTERCEPTIONS REED, Edward BUCHANON, Phil PILE, Willie HARRIS, Quentin OLIVER, LaTroy LACEY, Chonn BRYANT, Richard LEWIS, James McCADAM, Kevin HALL, DeAngelo	Team UN VT SL SL TL WVL UN VT VT		CI SR JR JR SR SR SR SR FR	G 11 11 12 12 12 11 11 11 11 11		9 2 5 4 4 4 4 4 3 3 3 3 3	/ds 206 157 77 42 39 7 5 112 69 37	<b>TD</b> 2 1 <b>0</b> 0 0 0 1 1 <b>1</b> 0


PASS EFFICIENCY DORSEY, Ken PRIESTLEY, David ST. PIERRE, B NOEL, Grant ANDERSON, R.J. DEVITO, Mac LEWIS, Brad	UM UP BC VT SU TU WVU	SR 11 JR 11 J <b>R 11</b> SO 12 SR 10 JR 11	<b>Att Cmj</b> 318 18 280 16 279 14 <b>254 14</b> 144 7 105 50 237 13	4 9 5 8 9 10 6 11 2 2 0 3 5 9	57.9 2 58.9 2 53.4 2 57.5 1 50.0 1 47.6 57.0 1	Yds         TD           652         23           128         18           016         25           826         16           123         5           615         7           3399         7	Eff. 146.1 138.3 136.5 <b>130.0</b> 124.2 113.1 106.6
CUBIT, Ryan PUNT RETURNS BUCHANON, Phil RIDDLE, Jamel DAVIS, André DILLARD, Sean FRAZIER, Lance BRYANT, Antonio DEWALT, Dedrick	RU Team UM SU VT TU WVU UP BC	FR 11 : JR SO <b>SR</b> JR SO JR SO JR SR	268 120 <b>G</b> 11 12 <b>11</b> 11 11 10 11	0 19 <b>Ret</b> 31 22 <b>35</b> 26 20 28 18	44.8 1 Yds 464 288 437 234 151 207 95	433 9 <b>TD</b> 2 1 <b>1</b> 0 0 0 0 0	86.6 <b>Avg</b> 15.0 13.1 <b>12.5</b> 9.0 7.6 7.4 5.3
SCORING SIEVERS, Todd GREEN, William MUNGRO, James RAUH, Brenden WARLEY, Carter PORTIS, Clinton LOTZ, Nick JOHNSON, Andre BRYANT, Antonio COBOURNE, Avon	Team UM BC SU WVU VT UM UP UM UP WVU	CI JR SR SR SR SR SR SR SR JR SO JR	11 10 1 12 1 9 <b>11</b> 11 1 11	0 7 5 0 <b>0</b> 1	0 ( 25 1; 44 1 <sup>-</sup> 0 ( 31 1 <sup>-</sup> 0 ( 0 (	1       119         0       102         0       90         3       64         1       77         0       66	Pts/G 10.8 10.2 7.5 7.1 7.0 6.0 5.8 5.5 5.4 4.9
SCORING (TDs) GREEN, William MUNGRO, James PORTIS, Clinton JOHNSON, Andre BRYANT, Antonio COBOURNE, Avon BURNELL, Keith BURKE, Jamal FERGUSON, Jarrett DAVIS, André	Team BC SU UM UM UP WVU VT BC VT VT	CI         G           JR         10           SR         12           JR         11           SO         11           JR         10           JR         10           JR         11           JR         11           JR         11           SR         11           SR         11	17 15 11 10	sh Pas 15 14 10 0 1 9 9 9 9 0 5 0	Ss         Ret           2         0           1         0           1         0           0         0           9         0           0         0           8         0           3         0           7         1	PAT         Pts           0         102           0         90           0         66           0         60           0         54           0         54           0         54           0         48           0         48           0         48	Pts/G 10.2 7.5 6.0 5.5 5.4 4.9 4.9 4.4 4.4 4.4 4.4
SCORING (KICK) SIEVERS, Todd RAUH, Brenden WARLEY, Carter LOTZ, Nick McMYLER, Kevin POKLEMBA, Cap SANDS, Ryan JAMES, Todd SHAFER, Mike	Tean UM WVL UF BC TL RL WVL SL	M JR J SR <b>F SO</b> P SR J JR J SO J SO	9 <b>11</b> 11	PATs 56-58 25-25 44-44 31-32 29-32 15-15 8-10 3-3 1-1	FGs 21-26 13-15 11-21 11-17 7-10 9-16 6-6 0-2 0-1	Pts 119 64 77 64 50 42 26 3 1	Pts/G 10.8 7.1 7.0 5.8 4.5 3.8 2.6 0.3 0.1
FIELD GOALS SIEVERS, Todd RAUH, Brenden LOTZ, Nick WARLEY, Carter POKLEMBA, Cap MCMYLER, Kevin SANDS, Ryan	Team UM WVU UP VT TU BC RU	CI JR SR SR <b>SO</b> JR JR SO	<b>G</b> 11 9 11 <b>11</b> 11 11 10	FG 21 13 11 <b>11</b> 9 7 6	FGA 26 15 17 <b>21</b> 16 10 6	Pct. 80.8 86.7 64.7 52.4 56.2 70.0 100.0	FG/G 1.91 1.44 1.00 1.00 0.82 0.64 0.60
PAT KICKING PCT WARLEY, Carter RAUH, Brenden POKLEMBA, Cap JAMES, Todd SHAFER, Mike LOTZ, Nick SIEVERS, Todd McMYLER, Kevin SANDS, Ryan	Team VT WVU TU WVU SU UP UM BC RU	CI SO SR JR SO JR SR JR SO	<b>G</b> 11 9 11 11 12 11 11 11 10		de 44 25 15 3 1 31 56 29 8	Att 44 25 15 3 1 32 58 32 10	Pct. 100.0 100.0 100.0 100.0 100.0 96.9 96.6 90.6 80.0

190

Tackles	Team	G	Solo	Ast	Tot	Av/G	Sack	Tackles	Team	G	Solo	Ast	Tot	Av/G	Sack				
SHERROD, Rick	WVU	10	102	54	156	15.6	0.0	MARTIN, Ben	RU	11	46	30	76	6.9	3.5	-		1200	
KAYDEN, Kyle	WVU	11	88	71	159	14.5	2.0	PARENT, Ralph	BC	11	59	16	75	6.8	0.0		_		
HACKETT, Shawn	WVU	10	59	54	113	11.3	0.0	PONKO, Mark	UP	11	37	31	68	6.2	2.5		1 P E	76	6
TAYLOR, Ben	VT	11	67	54	121	11.0	4.5	WELCH. Brian	VT	11	36	-	68	6.2	1.5		40 5		
WALKER, Ramon	UP	11	74	46	120	10.9	1.0	MOORE, Lewis	UP	11	34	-	67	6.1	4.5		EET	E	~
WILEY, Grant	WVU	9	51	47	98	10.9	2.0	CAMPBELL, Chris	UM		33		66	6.0	2.0			1	
HARRIS, Quentin	SU	12	59	67	126	10.5	0.0	UPCHURCH, David	WVU		42		66	6.0	4.0				
HAYES, Gerald	UP	11	62	42	104	9.5	7.0	UPCHUNCH, David	00,00		42	24	00	0.0	4.0				
SEABROOKS, Shaw	RU	11	52	47	99	9.0	1.0												
PILE, Willie	VT	11	53	41	94	8.5	0.0		eam Yd	-	ot Av	/G	TAC	KLES	FOR LOSS	Team	Yds	Tot	Av/G
BRACKETT, Gary	RU	11	64	28	92	8.4	3.5	FREENEY, Dwight	SU 12			46	FRI	EENE	/, Dwight	SU	141	25.5	2.12
COLON. Nate	RU	11	61	30	91	8.3	1.0	JOSEPH, William	UM 6	88	5 0.	77	KLE	ECKO,	Dan	TU	68	19.5	1.77
VILMA, Jonathan	UM	10	52	30	82	8.2	0.0	KNIGHT, Bryan	UP 6		5 0.	77	TA	LOR,	Ben	VT	56	18.0	1.64
CIURCIU, Vinny	BC	11	41	46	87	7.9	0.0	GUTHRIE, Sean	BC 4	98	.5 0.	85	KA	/DEN,	Kyle	WVU	42	17.0	1.55
SMITH, Clifton	SU	12	57	36	93	7.8	3.0	DAVIS, James	NVU 5	58	0 0.	73	KN	GHT, I	Bryan	UP	72	16.5	1.50
BRADLEY, Scott	BC	11	45	40	85	7.7	3.0	McDOUGLE, J.	UM 3	87	0 0.	64	JOS	SEPH,	William	UM	84	16.0	1.45
BESSETTE, Doug	BC	11	52	33	85	7.7	1.0	HAYES, Gerald	UP 3	67	.0 0.	64	UP	CHUR	CH, D.	WVU	35	14.0	1.27
ESTRADA, Angel	WVŪ	9	43	26	69	7.7	2.0	GREEN, Jamaal	UM 4	66	.5 0.	59	HA	YES, G	erald	UP	50	14.0	1.27
LACEY, Chonn	ΤŪ	11	68	16	84	7.6	0.0	KLECKO, Dan	TU 4	26	5 0.	59	PU	GH. Da	avid	VT	51	14.0	1.40
McINTYRE, Corey	WVU	10	41	35	76	7.6	0.0	TAYLOR, Ben	VT 3	44	5 0.	41	DA	/IS. Ja	mes	WVU	69	14.0	1.27
McCADAM, Kevin	VT	11	58	25	83	7.5	2.0	FERRARA, C.	SU 2		5 0.	38		_,					
WALLACE, Jamal	TU	11	54	23	77	7.0	0.0	DAVIS, Jim	VT 2		5 0.								
CUNNINGHAM, B.	RÜ	9	36	27	63	7.0	0.0	MOORE, Lewis	UP 2		5 0.	-							
		•							0	• •									

## Final 2001 BIG EAST Regular-Season Team Rankings

SCORING OFFENSE	G	TD	ХР	2XP	DXP	FC	Saf	Pts	Avg
Miami	11	59	56	0	0	21	1	475	43.2
Virginia Tech	11	46	44	1	0	11	2	359	32.6
Boston College	11	42	37	1	0	8	1	317	28.8
Syracuse	12	40	33	2	0	9	2	308	25.7
Pittsburgh	11 11	33 28	31 28	0 0	0 0	11 13	0 0	262 235	23.8 21.4
West Virginia Temple	11	28 24	28	1	0	10	0	235 198	21.4 18.0
Rutgers	11	14	8	1	0	7	2	119	10.8
lagoro	•••	• •	Ŭ		Ŭ	'	-	110	10.0
SCORING DEFENSE	G	TD	ХР	2XP	DXP	FC	Saf	Pts	Avg
Miami	11	14	11	1	0	2	0	103	9.4
Virginia Tech	11	17	16	0	0	9	1	147	13.4
Boston College	11	25	23	0	0	12	1	211	19.2
Syracuse	12	30	25	1	0	11	2	244	20.3
Pittsburgh	11	29	28	0	0	8	0	226	20.5
West Virginia	11 11	33 39	29 37	1 0	0	13 12	0 2	268 311	24.4 28.3
Temple	11	50	46	2	0	12	2	397	20.3 36.1
Rutgers		50	40	2	0	15	'	391	30.1
PASS OFFENSE	G	At	Cmp	IntP	Pct.	Yds	Ava	TD	DS/G
Miami	11	340	194			2752	8.1		250.2
Pittsburgh	11	348	188	12	-	2434	7.0		221.3
Boston College	11	292	157	11	53.8	2071	7.1	25	188.3
Virginia Tech	11	291	159	12		1973	6.8		179.4
Temple	11	330	159	15	-	1841	5.6		167.4
West Virginia	11	357	192	19		1811	5.1		164.6
Syracuse	12	249	130	8	-	1857	7.5		154.8
Rutgers	11	282	128	21	45.4	1508	5.3	9	137.1
PASS DEFENSE	G	Δŧŧ	Cmp	Int	Pct.	Yds	Δva		/ds/G
West Virginia	11	251	122	11		1504	6.0		136.7
Miami	11	290	129	27		1520	5.2		138.2
Pittsburgh	11	342	181	6	52.9	1824	5.3		165.8
Virginia Tech	11	354	161	19	45.5	1829	5.2	8	166.3
Boston College	11	313	154	18		1911	6.1		173.7
Temple	11	307	167	15		2011	6.6		182.8
Syracuse	12	360	184	13	-	2268	6.3		189.0
Rutgers	11	284	155	10	54.6	2085	7.3	22	189.5
RUSHING OFFENSE	G	2	Att	Yds	Λ.	vg	TD	、	/ds/G
Boston College	11		451	2290		<b>vg</b> 5.1	16		208.2
Miami	11		422	2251		5.3	25		204.6
Virginia Tech	11		502	2142		1.3	23		194.7
West Virginia	11		475	1992	4	1.2	16		181.1
Syracuse	12	2	580	2096	3	3.6	28		174.7
Pittsburgh	11		391	1357		3.5	11		123.4
Temple	11		423	1297		3.1	8		117.9
Rutgers	11		454	1150	2	2.5	3		104.5
RUSHING DEFENSE	G	. D	shes	Yards	۸.	.a	TD	、	/ds/G
Virginia Tech	11		371	788		/g. 2.1	7	1	71.6
Pittsburgh	11		444	1307		2.9	17		118.8
Temple	11		417	1428		3.4	17		129.8
Miami	11		468	1460		3.1	7		132.7
Boston College	11		490	1688		3.4	11		153.5
Syracuse	12		447	2042	4	4.6	16		170.2
West Virginia	11		565	2345		1.2	23		213.2
Rutgers	11		473	2535	5	5.4	21		230.5



2002 VIRGINIA TECH FOOTBALL

4.9

Rutaers

94 0

19


11

Boston College

18 103

11

# CONFERENCE RECORDS HELD BY TECH BIG EAST Records




Dwayne Thomas' 170-yards on the ground helped Tech to a BIG EAST record 500 yards rushing against Pittsburgh in 1993.

#### **Most Field Goals Attempted**

Game	6	vs. Miami 9/23/95
Season	32	1998
Most Field	Goal	s Made
Game	4	(tie) vs. Syracuse 10/1/94
		(tie) vs. Pittsburgh 9/30/95
		(tie) vs. SW Louisiana 11/2/96
		(tie) vs. Virginia 11/28/98
Season	22	1998
Most Interc	epti	ons
Game	6	(tie) vs. Rutgers 10/31/92
	6	(tie) vs. Rutgers 11/21/98
<b>Most Shuto</b>	uts	
Season	4	2001
<b>Most Shuto</b>	uts,	Conference Games
Season	3	(tie) 2001
Sacks		
Season	58	1999 (449 yards)

### **BIG EAST TEAM RECORDS**

Most Rus	hes			
Game	72	vs. Pittsburgh 9/11/93 (500 yards)		
Season	582	1993 (2,671 yards)		
<b>Rushing</b>	ards			
Game	500	vs. Pittsburgh 9/11/93 (72 rushes)		
Season	2,975	2000 (570 rushes)		
Rushing Yards Per Game				
		2000 (2,975 yards)		
<b>Rushing</b> 1				
		(tie) vs. Akron, 10/14/95		
Season	46	2000		
Passing Y	ards <b>F</b>	Per Attempt		
		1999 (2,177 yards on 199 attempts)		
		Per Completion		
-		1999 (2,177 on 117 completions)		
Most Rushing First Downs				
Season	162	2000		
Most Pun	t Retu	rns		
Game	10	(tie) vs. Clemson 9/12/98 (129 yards)		
Season	48	1998 (572 yards)		
Most Yard	ds Per	Punt Return		
Game	41.3	vs. East Carolina 9/7/00 (3 for 124)		
		2000 (39 for 711)		
Most Poir	Its	, , , , , , , , , , , , , , , , , , ,		
Quarter	35	(tie) vs. Rutgers 10/9/99		
Most Touchdowns				
Game	11	vs. Akron 10/14/95		



192 2002 VIRGINIA TECH FOOTBALL

## **BIG EAST INDIVIDUAL RECORDS**

Per NCAA guidelines, all game, season and career records do not include bowl games.

#### **Yards Per Play**

Game 16.63 Michael Vick vs. Rutgers 10/9/99 (19 for 316) Season 9.24 Michael Vick, 1999 (262 for 2,420 yards)

#### Rushing Quarterback Yards Gained

Game 210 Michael Vick vs. Boston College 9/30/00 (16 rushes)

#### **Touchdowns Rushing**

Game 5 Lee Suggs vs. Central Florida 11/11/00 Season 27 Lee Suggs, 2000

#### Completion Percentage (Min. 10 completed)

- Game 91.7 Michael Vick vs. Rutgers 10/9/99 (11 of 12, 248 yds) Scoring Game 30 Lee Suggs vs. Central Florida 11/11/00 Game 100 Les Suggs vs. Central Florida 11/11/00
  - Season 168 Lee Suggs, 2000 (27 RuTD, 1 ReTD)
  - Career 371 Shayne Graham, 1996-99 (68 FG, 167 PAT)

#### Touchdowns

Game5Lee Suggs vs. Central Florida 11/11/00Season28Lee Suggs, 2000 (27 rush, 1 rec.)

#### **Field Goals Attempted**

- Game 6 Atle Larsen vs. Miami 9/23/95 (two made)
- Season 32 Shayne Graham, 1998 (22 made)
- Career 93 Shayne Graham, 1996-99 (68 made)


#### **Field Goals Made**

Game

- 4 (tie) Shayne Graham vs. Virginia 11/28/98 (four attempted) (tie) Shayne Graham vs. SW Louisiana (now UL Lafayette) 11/2/96 (five attempted)
  - (tie) Atle Larsen vs. Pittsburgh 9/30/95 (four attempted)
  - (tie) Ryan Williams vs. Syracuse 10/1/94 (four attempted)
- Season 22 Shayne Graham, 1998 (32 attempted)
- Career 68 Shayne Graham, 1996-99 (93 attempted)

#### PAT Kicks Percentage (Min. 8 attempts)

Game 100 (tie) Shayne Graham vs. Syracuse 10/16/99 (8 of 8) (tie) Shayne Graham vs. Rutgers 10/9/99 (8 of 8) (tie) Shayne Graham vs. Rutgers 8/29/97 (8 of 8)



Keion Carpenter returned an interception 100 yards for a touchdown against Miami in 1996.

#### PAT Kicks Percentage (Min. 25 made)

- Season 100 (tie) Carter Warley, 2001 (44 of 44) (tie) Shayne Graham, 1998 (37 of 37)
  - (tie) Shayne Graham, 1996 (39 of 39)

#### **Consecutive PATs Made (includes bowl games)**

Career 102 Shayne Graham, 1997-99

#### **Points Scored by Kicking**

Career 371 Shayne Graham, 1996-99 (68 FG, 167 PAT)

Game 17 (tie) Shayne Graham vs. SW Louisiana 11/2/96 (4 FG, 5 PAT)

#### Gain Per Punt Return

Season 22.0 André Davis, 2000 (18 returns for 396 yards)

#### Longest Interception Return

100 yds Keion Carpenter vs. Miami, 11/16/96


#### **Most Interceptions**

- Game 3
- (tie) Willie Pile vs. Syracuse (11 yards, 10/21/00) (tie) Anthony Midget vs. Miami (5 yards, 11/13/99)
  - (tie) Ike Charlton vs. West Virginia (29 yards, 10/31/98)
  - (tie) Keion Carpenter vs. Pittsburgh (63 yards, 9/26/98)
  - (tie) Lorenzo Ferguson vs. Clemson (40 yards, 9/12/98)

#### **Quarterback Sacks**

Career 36 Cornell Brown, 1993-96 (267 yards)

Place-kicker Shayne Graham is the BIG EAST Conference's all-time scoring leader.



# **Conference Bowl Ties**



The BIG EAST champion wins a BCS slot and will participate in one of three BCS bowls (Orange, Sugar or Fiesta).



#### Nokia Sugar Bowl January 1, 2003

Paul J. Hoolahan, Executive Director The Sugar Bowl Committee 1500 Sugar Bowl Drive New Orleans, Louisiana 70112 paulh@sugarbowl.gs.net http://www.nokiasugarbowl.com 504/525-8573 FAX: 504/525-4867 Louisiana Superdome (72,000) Sponsor: Nokia Mobile Telephones



#### FedEx Orange Bowl January 2, 2003

Keith R. Tribble, Executive Director Orange Bowl Committee 601 Brickell Key Drive, Suite 206 Miami, Florida 33131 ktribble@orangebowl.org cmarcher@orangebowl.org 305/371-4600 FAX: 305/371-8565 Pro Player Stadium (75,172) Sponsor: Federal Express



#### Tostitos Fiesta Bowl

January 3, 2003 (Championship Game) John Junker, President/CEO Arizona Sports Foundation 120 South Ash Avenue Tempe, Arizona 85281 jjunker@fiestabowl.org 480/350-0900 FAX: 480/350-0916 Facility: Sun Devil Stadium (73,185) Title Sponsor: Frito Lay The BIG EAST also has agreements with these bowls:



#### Insight.com Bowl

December 26, 2002 John Junker, Executive Director Insight.com Bowl 120 South Ash Avenue Phoenix, Arizona 85281 jijunker@fiestabowl.org 480/350-0900 FAX: 480/350-0916 Facility: Bank One Ballpark (43,463) Title Sponsor: Insight Enterprises



#### Continental Tire Bowl December 28, 2002

Ken Haines, Executive VP and COO, Raycom 2815 Coliseum Drive, Suite 200 Charlotte, NC 28217 704/378-4428 FAX: 704/378-4465 Facility: Ericsson Stadium (73,637) Title Sponsor: Continental Tire North America, Inc.



#### San Francisco Bowl December 31, 2002

Gary Cavalli, Executive Director San Francisco Bowl 24 Willie Mays Place San Francisco, CA 94102 415/972-1812 FAX: 415/947-2925 Facility: Pacific Bell Park (40,000)



#### **Toyota Gator Bowl**

January 1, 2003 Richard M. Catlett, President Toyota Motor Sales/Southeast Toyota One Gator Bowl Boulevard Jacksonville, Florida 32202 rcatman@gatorbowl.com 904/798-1700 FAX: 904/632-2080 Facility: Alltel Stadium (76,945) Title Sponsor: Toyota Motor Sales of America

## **Division I-A Football Bowl Games for 2002**

#### Date Bowl

Dec. 17	New Orleans Bowl
Dec. 18	GMAC Bowl
Dec. 23	Tangerine Bowl
Dec. 25	Sega Sports Las Vegas Bowl
Dec. 25	Hawaii Bowl
Dec. 26	Motor City Bowl
Dec. 26	Insight.com Bowl
Dec. 27	Houston Bowl
Dec. 27	MainStay Independence Bowl
Dec. 27	Holiday Bowl
Dec. 28	Alamo Bowl
Dec. 28	Continental Tire Bowl
Dec. 30	Seattle Bowl
Dec. 30	Gaylord Hotels Music City Bowl
Dec. 31	Crucial.com Humanitarian Bowl
Dec. 31	Wells Fargo Sun Bowl
Dec. 31	Silicon Valley Football Classic
Dec. 31	AXA Liberty Bowl
Dec. 31	Chick-fil-A Peach Bowl
Dec. 31	San Francisco Bowl
Jan. 1	Outback Bowl
Jan. 1	SBC Cotton Bowl
Jan. 1	Toyota Gator Bowl
Jan. 1	Capital One Bowl
Jan. 1	Rose Bowl
Jan. 1	Nokia Sugar Bowl
Jan. 2	FedEx Orange Bowl
Jan, 3	Tostitos Fiesta Bowl
oun o	IUSIIIUS I IESIA DOWI

Matchup Sun Belt champ vs. C-USA C-USA No. 2 vs. MAC ACC No. 4 vs. Big 12 No. 5/6/7 Mountain West No. 2 vs. Pac-10 C-USA vs WAC MAC No. 1/2 vs. Big Ten No. 7 Big East No. 3 or ND vs. Pac-10 C-USA vs. Big 12 No. 5/6/7 Big 12 No. 5/6/7 vs. SEC Pac-10 No. 2 vs. Big 12 No. 3 Big Ten No. 4 vs. Big 12 No. 4 Big East vs. ACC Mountain West vs. ACC Bia Ten vs. SEC WAC vs. At Large Big Ten No. 5 vs. Pac-10 No. 3 WAC Selection vs. At Large C-USA No. 1 vs. Mtn. West No. 1 ACC vs. SEC Mountain West vs. Big East Big Ten No. 3 vs. SEC Big 12 No. 2 vs. SEC (or ND or Big East) Big East No. 2 or ND vs. ACC No. 2 Big Ten No. 2 vs. SEC Big 10 vs. Pac-10 BCS vs BCS BCS vs. BCS BCS vs. BCS

Site	тν
New Orleans, La.	ESP
Mobile, Ala.	ESP
Orlando, Fla.	ESP
Las Vegas, Nev.	ESP
Honolulu, Hawaii	ESP
Detroit, Mich.	ESP
Phoenix, Ariz.	ESP
Houston, Texas	ESP
Shreveport, La.	ESP
San Diego, Calif.	ESP
San Antonio, Texas	ESP
Charlotte, N.C.	ESP
Seattle, Wash.	ESP
Nashville, Tenn.	ESP
Boise, Idaho	ESP
El Paso, Texas	CBS
San Jose, Calif.	FOX
Memphis, Tenn.	ESP
Atlanta, Ga.	ESP
San Francisco, Calif.	ESP
Tampa, Fla.	ESP
Dallas, Texas	FOX
Jacksonville, Fla.	NBC
Orlando, Fla.	ABC
Pasadena, Calif.	ABC
New Orleans, La.	ABC
Miami, Fla.	ABC
Tempe, Ariz.	ABC

	Time (FT)
	Time (ET)
N2	9 p.m.
N2	8 p.m.
'N	5:30 p.m.
'N	4:30 p.m.
'N	8 p.m.
'N	5 p.m.
N2	TBD
'N	1 p.m.
'N	4:30 p.m.
'N	8 p.m.
N	7 p.m.
N	TBD
'N	TBD
'N	TBD
N	Noon
;	2 p.m.
SN	3:30 p.m.
'N	3:30 p.m.
'N	7:30 p.m.
N2	10:30 p.m.
'N	11 a.m.
	11 a.m.
	12:30 p.m.
	1 p.m.
	5 p.m.
	8:30 p.m.
	8 p.m.
	8 p.m.
	0 p.m.

Web Site neworleansbowl.com gmacbowl.com fcsports.com lvbowl.com TBD motorcitybowl.com tostitosfiestabowl.com TBD independencebowl com holidaybowl.com alamobowl.com TBD seattlebowl.theinsiders.com musiccitybowl.com humanitarianbowl com sunbowl.com bowlbythebay.com libertybowl.org peachbowl.com sanfranciscobowl.com outbackbowl.com cottonbowl.org gatorbowl.com fcsports.com tournamentofroses.com nokiasugarbowl.com orangebowl.org

tostitosfiestabowl.com

#### Venue

Louisiana Superdome Ladd Peebles Stadium Florida Citrus Bowl Sam Boyd Stadium Aloha Stadium USA Pontiac Silverdome Bank One Ballpark Reliant Stadium Independence Bowl Qualcomm Stadium Alamodome Ericsson Stadium Safeco Field Adelphia Coliseum Bronco Stadium Sun Bowl Spartan Stadium Liberty Bowl Georgia Dome Pacific Bell Park Raymond James Stadium Cotton Bowl Alltel Stadium Citrus Bowl Rose Bowl Louisiana Superdome Pro Player Stadium Sun Devil Stadium