

# **2013 VIRGINIA TECH BASEBALL**

	<u>Record</u>	<u>Home</u>	<u>Away</u>	<u>Neutral</u>	<u>Streak</u>
Overall	21-9	9-5	<i>7</i> -3 ُ	5-1	W2
ACC	7-5	3-3	4-2		W1
Non-conf.	14-4	6-2	3-1	5-1	W1

### 15 MLB PLAYERS • 19 ALL-AMERICANS • 9 NCAA APPEARANCES • 78 DRAFT SELECTIONS

IS M	LD PLATERS .	17 ALL-AM
SC	HEDULE/RES	ULTS
FEBRUARY (	B-1)	
Fri. 15	vs. Kent State#	W 10-9
Sat. 16	vs. Kent State#	W 8-1
	at UNC Wilmington#	W 9-0 (8)
Sun. 17	at UNC Wilmington#	W 7-2
Sat. 23	Temple	3-7 L
	Holy Cross	W 7-5
Sun. 24	Delaware	W 13-4
Mon. 25	Delaware	W 5-3
Wed. 27	Radford	W 14-10
<b>MARCH (12-</b>	8)	
Fri. 1	vs. Rhode Island\$	W 7-3
	vs. Ohio\$	W 8-2
Sat. 2	vs. #22 Notre Dame\$	0-3 L
Sun. 3	vs. Tennessee\$	W 7-3
Fri. 8	#14 Georgia Tech*	1-11 L
Sat. 9	#14 Georgia Tech*	9-14 L
Sun. 10	#14 Georgia Tech*	W 6-2
Tue. 12	at Charlotte	W 6-1
Wed. 13	at Elon	3-4 L
Fri. 15	at Duke*	W 2-1 (11)
Sat. 16	at Duke*	W 14-7
Sun. 17	at Duke*	W 6-2
Tue. 19	Liberty	W 16-6
Fri. 22	at Miami*	9-11 L
Sat. 23	at Miami*	0-2 L
Sun. 24	at Miami*	W 8-5 (10)
Tue. 26	VMI	0-8 L
Fri. 29	#4 Florida State*	W 3-2
Sat. 30	#4 Florida State*	10-11 L
	#4 Florida State*	10-11 L W 8-1
APRIL (1-0)	#4 Florida State*	W 8-1
APRIL (1-0) Tue. 2	#4 Florida State* VCU	W 8-1
APRIL (1-0) Tue. 2 Fri. 5	#4 Florida State*  VCU at NC State*	W 11-5 6:30 p.m.
APRIL (1-0) Tue. 2 Fri. 5 Sat. 6	#4 Florida State*  VCU at NC State* at NC State*	W 11-5 6:30 p.m. 1:00 p.m.
APRIL (1-0) Tue. 2 Fri. 5 Sat. 6 Sun. 7	#4 Florida State*  VCU at NC State* at NC State* at NC State*	W 8-1 W 11-5 6:30 p.m. 1:00 p.m. 1:00 p.m.
APRIL (1-0) Tue. 2 Fri. 5 Sat. 6 Sun. 7 Tue. 9	#4 Florida State*  VCU at NC State* at NC State* at NC State* Longwood	W 11-5 6:30 p.m. 1:00 p.m. 1:00 p.m. 5:30 p.m.
APRIL (1-0) Tue. 2 Fri. 5 Sat. 6 Sun. 7 Tue. 9 Fri. 12	#4 Florida State*  VCU at NC State* at NC State* at NC State* Longwood North Carolina*	W 11-5 6:30 p.m. 1:00 p.m. 1:00 p.m. 5:30 p.m. 5:30 p.m.
APRIL (1-0) Tue. 2 Fri. 5 Sat. 6 Sun. 7 Tue. 9 Fri. 12 Sat. 13	#4 Florida State*  VCU at NC State* at NC State* at NC State* Longwood North Carolina* North Carolina*	W 11-5 6:30 p.m. 1:00 p.m. 1:00 p.m. 5:30 p.m. 5:30 p.m. 2:00 p.m.
APRIL (1-0) Tue. 2 Fri. 5 Sat. 6 Sun. 7 Tue. 9 Fri. 12 Sat. 13 Sun. 14	#4 Florida State*  VCU at NC State* at NC State* at NC State* Longwood North Carolina* North Carolina*	W 8-1 W 11-5 6:30 p.m. 1:00 p.m. 1:00 p.m. 5:30 p.m. 5:30 p.m. 2:00 p.m.
APRIL (1-0) Tue. 2 Fri. 5 Sat. 6 Sun. 7 Tue. 9 Fri. 12 Sat. 13 Sun. 14 Tue. 16	#4 Florida State*  VCU at NC State* at NC State* at NC State* Longwood North Carolina* North Carolina* vs. Tennessee%	W 11-5 6:30 p.m. 1:00 p.m. 1:00 p.m. 5:30 p.m. 5:30 p.m. 2:00 p.m. 1:00 p.m.
APRIL (1-0) Tue. 2 Fri. 5 Sat. 6 Sun. 7 Tue. 9 Fri. 12 Sat. 13 Sun. 14 Tue. 16 Fri. 19	#4 Florida State*  VCU at NC State* at NC State* at NC State* Longwood North Carolina* North Carolina* vs. Tennessee% at Maryland*	W 11-5 6:30 p.m. 1:00 p.m. 1:00 p.m. 5:30 p.m. 5:30 p.m. 2:00 p.m. 6:00 p.m. 6:30 p.m.
APRIL (1-0) Tue. 2 Fri. 5 Sat. 6 Sun. 7 Tue. 9 Fri. 12 Sat. 13 Sun. 14 Tue. 16 Fri. 19 Sat. 20	#4 Florida State*  VCU at NC State* at NC State* at NC State* Longwood North Carolina* North Carolina* vs. Tennessee% at Maryland* at Maryland*	W 8-1 W 11-5 6:30 p.m. 1:00 p.m. 1:00 p.m. 5:30 p.m. 5:30 p.m. 6:00 p.m. 6:00 p.m. 6:30 p.m.
APRIL (1-0) Tue. 2 Fri. 5 Sat. 6 Sun. 7 Tue. 9 Fri. 12 Sat. 13 Sun. 14 Tue. 16 Fri. 19 Sat. 20 Sun. 21	#4 Florida State*  VCU at NC State* at NC State* at NC State* Longwood North Carolina* North Carolina* vs. Tennessee% at Maryland* at Maryland* at Maryland*	W 8-1 W 11-5 6:30 p.m. 1:00 p.m. 1:00 p.m. 5:30 p.m. 5:30 p.m. 6:00 p.m. 6:00 p.m. 6:30 p.m. 1:00 p.m.
APRIL (1-0) Tue. 2 Fri. 5 Sat. 6 Sun. 7 Tue. 9 Fri. 12 Sat. 13 Sun. 14 Tue. 16 Fri. 19 Sat. 20 Sun. 21 Tue. 23	#4 Florida State*  VCU at NC State* at NC State* at NC State* Longwood North Carolina* North Carolina* North Carolina* vs. Tennessee% at Maryland* at Maryland* at Maryland* at WMI	W 8-1 W 11-5 6:30 p.m. 1:00 p.m. 1:00 p.m. 5:30 p.m. 2:00 p.m. 6:00 p.m. 6:30 p.m. 3:00 p.m. 6:00 p.m.
APRIL (1-0) Tue. 2 Fri. 5 Sat. 6 Sun. 7 Tue. 9 Fri. 12 Sat. 13 Sun. 14 Tue. 16 Fri. 19 Sat. 20 Sun. 21 Tue. 23 Fri. 26	#4 Florida State*  VCU at NC State* at NC State* at NC State* Longwood North Carolina* North Carolina* vs. Tennessee% at Maryland* at Maryland* at Maryland* at VMI Virginia*	W 8-1  W 11-5 6:30 p.m. 1:00 p.m. 1:00 p.m. 5:30 p.m. 2:00 p.m. 6:00 p.m. 6:00 p.m. 6:00 p.m. 6:00 p.m. 6:00 p.m.
APRIL (1-0) Tue. 2 Fri. 5 Sat. 6 Sun. 7 Tue. 9 Fri. 12 Sat. 13 Sun. 14 Tue. 16 Fri. 19 Sat. 20 Sun. 21 Tue. 23 Fri. 26 Sat. 27	#4 Florida State*  VCU at NC State* at NC State* at NC State* Longwood North Carolina* North Carolina* vs. Tennessee% at Maryland* at Maryland* at Maryland* at VMI Virginia* Virginia*	W 8-1  W 11-5 6:30 p.m. 1:00 p.m. 1:00 p.m. 5:30 p.m. 2:00 p.m. 6:00 p.m. 6:00 p.m. 6:00 p.m. 6:30 p.m. 2:00 p.m. 6:30 p.m. 2:00 p.m.
APRIL (1-0) Tue. 2 Fri. 5 Sat. 6 Sun. 7 Tue. 9 Fri. 12 Sat. 13 Sun. 14 Tue. 16 Fri. 19 Sat. 20 Sun. 21 Tue. 23 Fri. 26 Sat. 27 Sun. 28	#4 Florida State*  VCU at NC State* at NC State* at NC State* Longwood North Carolina* North Carolina* vs. Tennessee% at Maryland* at Maryland* at Maryland* at WMI Virginia* Virginia* Virginia*	W 8-1  W 11-5 6:30 p.m. 1:00 p.m. 1:00 p.m. 5:30 p.m. 2:00 p.m. 6:00 p.m. 6:00 p.m. 6:00 p.m. 6:00 p.m. 6:30 p.m. 1:00 p.m. 6:00 p.m. 1:00 p.m.
APRIL (1-0) Tue. 2 Fri. 5 Sat. 6 Sun. 7 Tue. 9 Fri. 12 Sat. 13 Sun. 14 Tue. 16 Fri. 19 Sat. 20 Sun. 21 Tue. 23 Fri. 26 Sat. 27 Sun. 28 Tue. 30	#4 Florida State*  VCU at NC State* at NC State* at NC State* Longwood North Carolina* North Carolina* vs. Tennessee% at Maryland* at Maryland* at Maryland* at VMI Virginia* Virginia*	W 8-1  W 11-5 6:30 p.m. 1:00 p.m. 1:00 p.m. 5:30 p.m. 2:00 p.m. 6:00 p.m. 6:00 p.m. 6:00 p.m. 6:30 p.m. 2:00 p.m. 6:30 p.m. 2:00 p.m.
APRIL (1-0) Tue. 2 Fri. 5 Sat. 6 Sun. 7 Tue. 9 Fri. 12 Sat. 13 Sun. 14 Tue. 16 Fri. 19 Sat. 20 Sun. 21 Tue. 23 Fri. 26 Sat. 27 Sun. 28 Tue. 30 MAY	#4 Florida State*  VCU at NC State* at NC State* at NC State* Longwood North Carolina* North Carolina* vs. Tennessee% at Maryland* at Maryland* at Maryland* at WMI Virginia* Virginia* Virginia* at Radford	W 11-5 6:30 p.m. 1:00 p.m. 1:00 p.m. 5:30 p.m. 5:30 p.m. 6:00 p.m. 6:00 p.m. 6:00 p.m. 6:30 p.m. 6:00 p.m. 6:00 p.m. 6:00 p.m.
APRIL (1-0) Tue. 2 Fri. 5 Sat. 6 Sun. 7 Tue. 9 Fri. 12 Sat. 13 Sun. 14 Tue. 16 Fri. 19 Sat. 20 Sun. 21 Tue. 23 Fri. 26 Sat. 27 Sun. 28 Tue. 30 MAY Fri. 3	#4 Florida State*  VCU at NC State* at NC State* at NC State* Longwood North Carolina* North Carolina* vs. Tennessee% at Maryland* at Maryland* at Maryland* at VMI Virginia* Virginia* Virginia* at Radford at Boston College*	W 8-1  W 11-5 6:30 p.m. 1:00 p.m. 1:00 p.m. 5:30 p.m. 5:30 p.m. 2:00 p.m. 6:00 p.m. 6:00 p.m. 6:30 p.m. 6:30 p.m. 1:00 p.m. 6:30 p.m. 1:00 p.m. 6:00 p.m.
APRIL (1-0) Tue. 2 Fri. 5 Sat. 6 Sun. 7 Tue. 9 Fri. 12 Sat. 13 Sun. 14 Tue. 16 Fri. 19 Sat. 20 Sun. 21 Tue. 23 Fri. 26 Sat. 27 Sun. 28 Tue. 30 MAY Fri. 3 Sat. 4	#4 Florida State*  VCU at NC State* at NC State* at NC State* Longwood North Carolina* North Carolina* North Carolina* vs. Tennessee% at Maryland* at Maryland* at WMI Virginia* Virginia* Virginia* at Radford  at Boston College* at Boston College*	W 8-1  W 11-5 6:30 p.m. 1:00 p.m. 1:00 p.m. 5:30 p.m. 2:00 p.m. 6:00 p.m. 6:30 p.m. 6:00 p.m. 6:30 p.m. 1:00 p.m. 6:00 p.m. 6:00 p.m. 6:00 p.m. 6:00 p.m. 1:00 p.m.
APRIL (1-0) Tue. 2 Fri. 5 Sat. 6 Sun. 7 Tue. 9 Fri. 12 Sat. 13 Sun. 14 Tue. 16 Fri. 19 Sat. 20 Sun. 21 Tue. 23 Fri. 26 Sat. 27 Sun. 28 Tue. 30 MAY Fri. 3 Sat. 4 Sun. 5	#4 Florida State*  VCU  at NC State*  at NC State*  at NC State*  Longwood  North Carolina*  North Carolina*  North Carolina*  vs. Tennessee%  at Maryland*  at Maryland*  at Waryland*  at VMI  Virginia*  Virginia*  Virginia*  at Radford  at Boston College*  at Boston College*  at Boston College*	W 8-1  W 11-5 6:30 p.m. 1:00 p.m. 1:00 p.m. 5:30 p.m. 5:30 p.m. 2:00 p.m. 6:00 p.m. 6:30 p.m. 3:00 p.m. 6:30 p.m. 1:00 p.m. 6:30 p.m. 1:00 p.m. 6:30 p.m. 1:00 p.m. 6:30 p.m. 1:00 p.m. 1:00 p.m. 1:00 p.m. 1:00 p.m.
APRIL (1-0) Tue. 2 Fri. 5 Sat. 6 Sun. 7 Tue. 9 Fri. 12 Sat. 13 Sun. 14 Tue. 16 Fri. 19 Sat. 20 Sun. 21 Tue. 23 Fri. 26 Sat. 27 Sun. 28 Tue. 30 MAY Fri. 3 Sat. 4 Sun. 5 Wed. 8	#4 Florida State*  VCU at NC State* at NC State* at NC State* Longwood North Carolina* North Carolina* North Carolina* vs. Tennessee% at Maryland* at Maryland* at WMI Virginia* Virginia* Virginia* at Radford  at Boston College* at Boston College*	W 8-1  W 11-5 6:30 p.m. 1:00 p.m. 1:00 p.m. 5:30 p.m. 2:00 p.m. 6:00 p.m. 6:00 p.m. 6:00 p.m. 1:00 p.m. 6:00 p.m. 1:00 p.m. 1:00 p.m. 6:00 p.m. 1:00 p.m. 5:30 p.m. 2:00 p.m. 1:00 p.m. 6:00 p.m.
APRIL (1-0) Tue. 2 Fri. 5 Sat. 6 Sun. 7 Tue. 9 Fri. 12 Sat. 13 Sun. 14 Tue. 16 Fri. 19 Sat. 20 Sun. 21 Tue. 23 Fri. 26 Sat. 27 Sun. 28 Tue. 30 MAY Fri. 3 Sat. 4 Sun. 5 Wed. 8 Sat. 11	#4 Florida State*  VCU at NC State* at NC State* at NC State* Longwood North Carolina* North Carolina* North Carolina* vs. Tennessee% at Maryland* at Maryland* at Waryland* at VMI Virginia* Virginia* virginia* at Radford  at Boston College* at Boston College *	W 8-1  W 11-5 6:30 p.m. 1:00 p.m. 1:00 p.m. 5:30 p.m. 2:00 p.m. 6:00 p.m. 6:00 p.m. 6:00 p.m. 6:00 p.m. 1:00 p.m. 6:00 p.m.
APRIL (1-0) Tue. 2 Fri. 5 Sat. 6 Sun. 7 Tue. 9 Fri. 12 Sat. 13 Sun. 14 Tue. 16 Fri. 19 Sat. 20 Sun. 21 Tue. 23 Fri. 26 Sat. 27 Sun. 28 Tue. 30 MAY Fri. 3 Sat. 4 Sun. 5 Wed. 8 Sat. 11 Sun. 12	#4 Florida State*  VCU  at NC State* at NC State* at NC State* Longwood North Carolina* North Carolina* North Carolina* vs. Tennessee% at Maryland* at Maryland* at Maryland* at Maryland* at Wirginia* Virginia* Virginia* Tirginia* at Radford  at Boston College*	W 8-1  W 11-5 6:30 p.m. 1:00 p.m. 1:00 p.m. 5:30 p.m. 2:00 p.m. 6:00 p.m. 6:00 p.m. 6:00 p.m. 6:00 p.m. 6:00 p.m. 6:00 p.m. 1:00 p.m. 6:00 p.m. 1:00 p.m. 6:00 p.m. 1:00 p.m. 1:00 p.m. 1:00 p.m. 1:00 p.m. 1:00 p.m.
APRIL (1-0) Tue. 2 Fri. 5 Sat. 6 Sun. 7 Tue. 9 Fri. 12 Sat. 13 Sun. 14 Tue. 16 Fri. 19 Sat. 20 Sun. 21 Tue. 23 Fri. 26 Sat. 27 Sun. 28 Tue. 30 MAY Fri. 3 Sat. 4 Sun. 5 Wed. 8 Sat. 11	#4 Florida State*  VCU at NC State* at NC State* at NC State* Longwood North Carolina* North Carolina* North Carolina* vs. Tennessee% at Maryland* at Maryland* at Maryland* at Maryland* at Maryland at Moston College* at Boston College* at Boston College *	W 11-5 6:30 p.m. 1:00 p.m. 1:00 p.m. 5:30 p.m. 5:30 p.m. 6:00 p.m.
APRIL (1-0) Tue. 2 Fri. 5 Sat. 6 Sun. 7 Tue. 9 Fri. 12 Sat. 13 Sun. 14 Tue. 16 Fri. 19 Sat. 20 Sun. 21 Tue. 23 Fri. 26 Sat. 27 Sun. 28 Tue. 30 MAY Fri. 3 Sat. 4 Sun. 5 Wed. 8 Sat. 11 Sun. 12 Thu. 16	#4 Florida State*  VCU at NC State* at NC State* at NC State* Longwood North Carolina* North Carolina* North Carolina* vs. Tennessee% at Maryland* at Maryland* at Maryland* at Wall Virginia* Virginia* Virginia* at Radford  at Boston College*	W 8-1  W 11-5 6:30 p.m. 1:00 p.m. 1:00 p.m. 5:30 p.m. 5:30 p.m. 6:00 p.m. 6:00 p.m. 6:00 p.m. 6:00 p.m. 1:00 p.m. 1:00 p.m. 1:00 p.m. 1:00 p.m. 1:00 p.m. 1:00 p.m.
APRIL (1-0) Tue. 2 Fri. 5 Sat. 6 Sun. 7 Tue. 9 Fri. 12 Sat. 13 Sun. 14 Tue. 16 Fri. 19 Sat. 20 Sun. 21 Tue. 23 Fri. 26 Sat. 27 Sun. 28 Tue. 30 MAY Fri. 3 Sat. 4 Sun. 5 Wed. 8 Sat. 11 Sun. 12 Thu. 16 Fri. 17	#4 Florida State*  VCU at NC State* at NC State* at NC State* Longwood North Carolina* North Carolina* North Carolina* vs. Tennessee% at Maryland* at Maryland* at Maryland* at Maryland* at Maryland at WMI Virginia* Virginia* virginia* the Radford  at Boston College* at Boston College *	W 11-5 6:30 p.m. 1:00 p.m. 1:00 p.m. 5:30 p.m. 5:30 p.m. 6:00 p.m.
APRIL (1-0) Tue. 2 Fri. 5 Sat. 6 Sun. 7 Tue. 9 Fri. 12 Sat. 13 Sun. 14 Tue. 16 Fri. 19 Sat. 20 Sun. 21 Tue. 23 Fri. 26 Sat. 27 Sun. 28 Tue. 30 MAY Fri. 3 Sat. 4 Sun. 5 Wed. 8 Sat. 11 Sun. 12 Thu. 16 Fri. 17 Sat. 18	#4 Florida State*  VCU at NC State* at NC State* at NC State* Longwood North Carolina* North Carolina* North Carolina* vs. Tennessee% at Maryland* at Maryland* at Maryland* at Maryland* at Maryland at Moryland* at Moryland at Hoston College* at Boston College *	W 8-1  W 11-5 6:30 p.m. 1:00 p.m. 1:00 p.m. 5:30 p.m. 5:30 p.m. 6:00 p.m. 6:00 p.m. 6:00 p.m. 6:00 p.m. 1:00 p.m. 6:00 p.m. 1:00 p.m. 6:00 p.m. 1:00 p.m. 6:00 p.m. 1:00 p.m.

Home games in <b>Bold</b>	* – ACC game
# - UNC Wilmington Tourname	ent, Wilmington, N.C.
Classia IICA	Campley Camy N.C.

% – Hokie-Smokey Classic, Pioneer Park, Greeneville, Tenn.

Weekend #8 • April 5-7 • Games 31-33

# #22 Virginia Tech Hokies (21-9, 7-5 ACC) at #25 NC State Wolfpack (21-10, 5-7 ACC)

Doak Field at Dail Park - Raleigh, N.C.

		•
Weekend Slate	VT Starting Pitcher	NC St. Starting Pitcher
Friday, 6:30 p.m.	RHP Brad Markey	LHP Carlos Rodon
ESPN3	3-2, 3.71 ERA, 51.0 IP, 39 K, 11 BB	3-2, 4.12 ERA, 43-2 IP, 73 K, 19 BB
Saturday, 1:00 p.m.	RHP Devin Burke	RHP Ethan Ogburn
RSN/ESPN3	5-1, 2.61 ERA, 41.1 IP, 20 K, 13 BB	2-2, 3.24 ERA, 25.0 IP, 18 K, 9 BB
Sunday, 1:00 p.m.	LHP Joe Mantiply	LHP Brad Stone
ESPN3	2-0, 3.32 ERA, 21.2 IP, 14 K, 5 BB	2-1, 7.03 ERA, 24.1 IP, 26 K, 10 BB

#### Hokies return to state of North Carolina for ACC series

**The weekend series:** The Hokies continue their 120th season of baseball this weekend with a three-game ACC series against No. 25 NC State at Doak Field at Dail Park.

This will be the fourth trip the Hokies will take to the state of North Carolina, and they have fared pretty well there in their three previous trips. Tech is now 11-2 in the state and includes a three-game sweep at Duke three weeks ago (more on this later).

Facing the Wolfpack: The Hokies have faced NC State a total of 57 times with the Wolfpack holding a 35-20-2 record in the series and are 22-8-1 at home.

Since Tech joined the ACC, the team is 6-11 against NC State and that includes a 3-6 mark in Raleigh, N.C. In the series, never have both teams been ranked.

The Wolfpack are 5-3 when they are ranked and won the only game when the Hokies were ranked, which was during the 2010 ACC Championship tournament - a 10-9 decision in 10 innings when Tech was No. 18.

A winning start in the ACC: Before this season, Tech had never been above .500 after 12 games of the ACC slate. In 2010, the Hokies were 6-6 after 12 games.

After 15 games, the team has been above .500 just once, in 2010 when the Hokies were 8-7 and the most wins after that is five in both the 2009 and 2012 seasons.

20 wins, no fooling: The Hokies said farewell to the month of March with a 20-9 record. Only twice in their history before this year had the Hokies reached the 20-win mark before April 1 -

1985 (March 30) and 1992 (March 29). They won game 20 this year on March 30.

Also, only now 18 times in their history has Tech reached 20 victories before its 30th game, the last time 2010 (20-9), while in 2003 it took just 28 games and 1993 it took 27 games.

ON THIS DAY	April 5	April 6	April 7
Record:	28-17 • 3-2 ACC	32-17-2 • 7-3 ACC	33-14-1 • 6-2 ACC
Last Game:	W, 3-2, vs. Wake Forest ('09)	W, 8-4, vs. Boston College ('12)	W, 8-4, vs. Boston College ('12)
Streak/Last 5/10:	: W1/4-1/6-4	W3/3-2/8-2	W1/4-1/7-3
Biggest win:	15-1, at La Salle ('98)	25-0, vs. NC A&T ('84)	25-2, vs. King College ('25)
Worst defeat:	22-1, at North Carolina ('46)	16-4, vs. North Carolina ('26)	12-2, at Duke ('41)
Runs scored: Virgini	a Tech: 257	273	314
Oppon	ent: 228	222	218

# HOKIES' HISTORY vs. NC State

Series Started: 1907 Overall: 20-35-2 • In ACC: 6-11 H: 12-9-1 • A: 8-22-1 • N: 0-4 Under Hughes: 4-10

First Meeting: April 8, 1907 in Raleigh, N.C.; L, 4-15 Last Meeting: May 13, 2012 in Blacksburg, Va.; W, 6-4 Largest Margin in win: 10 - 11-1 March 5, 1983; Raleigh, N.C. Largest Margin in loss: 18 - 21-3 May 12, 2006; Blacksburg, Va.

won I	1-4		3-/		
		<u>VT</u>	Орр.		
<b>Total Runs S</b>	cored:		400		
Adams Dams C	Sanaral.	20	21		

Last Five

Last 10



#### NUMERICAL ROSTER

110 N-	MILKICAL I		e۱	D		14/4	D /T		111-1-6-11 /16-11\
NO.	Name	<u>Pronunciation</u>	<u>Cl.</u>	Pos.	Ht.	Wt.	<u>B/T</u>	Hometown	High School (Last School)
_ <u>2</u>	Mark Zagunis	ZUH-goo-nis	So.	(	6-0	195	R/R	Cinnaminson, N.J.	Holy Cross
	Clark Labitan	luh-BEET-in	r-Sr.	P	5-8	175	R/R	San Diego, Calif.	Mira Mesa
4	Kyle Wernicki	wer-NIK-ee	r-So.	OF_	5-10	175	R/R	Skillman, N.J.	Montgomery
_	Chad Pinder		Jr.	IF	6-2	192	R/R	Poquoson, Va.	Poquoson
6	Logan Bible		r-Fr.	0F	6-0	180	R/L	Raleigh, N.C.	Leesville Road
7	Tyler Knight		Fr.	P	5-11	166	R/R	Carmel, Calif.	Carmel
8	Alex Perez		So.	IF	5-10	156	L/R	Miami, Fla.	Immaculata-LaSalle
9	Kit Scheetz		Fr.	P	5-9	150	Ĺ/L	Midlothian, Va.	James River
11	Luis Collazo	Coy-YA-zo	Fr.	P	5-9	156	Ĺ/L	Miami, Fla.	Christopher Columbus
12	Jake Joyce	•	Sr.	P	6-0	192	R/R	Collinsville, Va.	Carlisle
			r-Jr.	P	6-1	210	R/R	Darien, Conn.	Darien (Duke)
	Joe Mantiply	MAN-tuh-ply	Sr.	P	6-4	217	R/L	Danville, Va.	Tunstall
15	Phil Sciretta	SIR-et-tuh	Fr.	IF/P	6-2	201	R/L	Duxbury, Mass.	Noble and Greenough School
	Ryan Burns	J	r-Fr.	IF/C	6-2	210	R/R	Miami, Fla.	South Miami
18	Saige Jenco		Fr.	OF	5-9	170	L/L	State College, Pa.	State College
20	Andrew Rash		r-Sr.	OF	5-11	190	R/R	Anderson, S.C.	Westside
21	Colin O'Keefe		Jr.	P	6-1	185	R/L	Waterford, Conn.	Waterford
22	Carson Helms		So.	OF	6-1	192	R/R	Farmington, Conn.	Farmington
	Jake Conway		So.	(	5-10	160	R/R	Haymarket, Va.	Battlefield
24	Ricky Hodges		r-So.	P	5-10 5-9	161	<u> </u>	Darien, Conn.	Darien
	Sean Keselica	KUH-sell-ick-uh	So.	IF/P	6-2	205		Glen Gardner, N.J.	Voorhees
	Eddie Campbell	KUII-SEII-ICK-UII	Jr.	P	6-0	184	<u>t/t</u> 		Bridgewater-Raynham
		HOD:					<u> </u>	Bridgewater, Mass.	• •
	Tyler Horan	HOR-in	r-Jr.	<u> </u>	6-2	232		Middleboro, Mass.	Boston College High
28	Tanner McIntyre	Mac-in-tire	Sr.	<u>P</u>	5-9	171	R/R	Corning, Calif.	Corning (Butte CC)
29	Sean Kennedy		Fr.	<u>P</u>	6-0	175	<u>L/L</u>	Fredericksburg, Va.	North Stafford
	Andrew Mogg		Fr.	(	5-11	195	<u>R/R</u>	Windmere, Fla.	West Orange
32	Gary Schneider	SH-nye-der	r-Jr.	IF/OF	6-0	211	R/L	Germantown, Md.	Georgetown Prep (Maryland)
	Chad Morgan		r-Jr.	(	5-11	187	R/R	Springfield, Va.	Paul VI Catholic
			So.	IF/P	6-6	208	L/R	Twin Lakes, Wis.	Wilmot Union
35	Brad Markey	MARK-ee	Jr.	P	5-11	185	R/R	Bel Air, Md.	C. Milton Wright (Georgia Tech/Santa Fe)
37	Josh Moore		Fr.	UT/P	6-4	182	L/R	Newport News, Va.	Menchville
38	Matt Tulley		Fr.	P	5-11	200	R/R	Lowell, Mass.	Lowell
40	Tim Kelly		Fr.	OF/P	6-2	203	R/R	Hampton, Va.	York
41	Matt Dauby	DOE-bee	Fr.		6-1	184	R/R	Carmel, Ind.	Cathedral

ALPHABETICAL		
No.	<u>Name</u>	
6	Logan Bible	
13	Devin Burke	
16	Ryan Burns	
26	Eddie Campbell	
-11	Luis Collazo	
23	Jake Conway	
41	Matt Dauby	
34	Brendon Hayden	
22	Carson Helms	
24	Ricky Hodges	
27	Tyler Horan	
18	Saige Jenco	
12	Jake Joyce	
40	Tim Kelly	
29	Sean Kennedy	
25	Sean Keselica	
7	Tyler Knight	
3	Clark Labitan	
14	Joe Mantiply	
35	Brad Markey	
28	Tanner McIntyre	
30	Andrew Mogg	
37	Josh Moore	
33	Chad Morgan	
21	Colin O'Keefe	
8	Alex Perez	
5	Chad Pinder	
20	Andrew Rash	
9	Kit Scheetz	
32	Gary Schneider	
15	Phil Sciretta	
38	Matt Tulley	
4	Kyle Wernicki	
2	Mark Zagunis	

#### **COACHING STAFF**

19 Pete Hughes Head Coach (Davidson, 1990), Seventh season

39 Patrick Mason Associate Head Coach (Northeastern, 2007), Third season

42 Mike Kunigonis KU-nuh-GO-niss Assistant Coach (American International, 2001), Fifth season

36 Pat Pinkman Student Assistant Coach, First season 31 Michael McMenamin Student Assistant Coach, First season

### **ROSTER BY STATE**

<u>California (3)</u>	
Tyler Knight	Carmel
Clark Labitan	
Tanner McIntyre	Corning
Connecticut (4)	•
Devin Burke	
Carson Helms	Farmington
Ricky Hodges	Darien
Colin O'Keefe	Waterford
<u>Florida (4)</u>	
Ryan Burns	
Luis Collazo	Miami
Andrew Mogg	Windmere
Alex Perez	Miami
<u>Indiana (1)</u>	
Matt Dauby	Carmel

# Maryland (2)

Brad Markey	Bel Air	
Gary Schneider	Germantown	
<u>Massachusetts</u>	s (4)	
Eddie Campbell	Bridgewater	
Tyler Horan		
Phil Sciretta	Duxbury	
Matt Tulley	Lowell	
New Jersey (3		
Sean Keselica		
Kyle Wernicki	Skillman	
Mark Zagunis	Cinnaminson	
North Caroline	1 (1)	
Logan Bible		
<u>Pennsylvania</u>		
	<del></del>	

Saige Jenco.....State College

#### South Carolina (1)

Andrew Kash	Anderson
<u>Virginia (9)</u>	
Jake Conway	Haymarket, Va.
Jake Joyce	Collinsville
Tim Kelly	
Sean Kennedy	
Joe Mantiply	
Josh Moore	
Chad Morgan	
Chad Pinder	
Kit Scheetz	Midlothian
<u> Wisconsin (1)</u>	
Brendon Hayden	Twin Lakes

A -- al - -- -- --

#### **BY CLASS**

#### Seniors (5)

Joyce, Labitan, Mantiply, McIntyre, Rash

#### Juniors (8)

Burke, Campbell, Horan, Markey, Morgan, O'Keefe, Pinder, Schneider

#### Sophomores (8)

Conway, Hayden, Helms, Hodges, Keselica, Perez, Wernicki, Zagunis

#### Freshmen (13)

Bible, Burns, Collazo, Dauby, Jenco, Kelly, Kennedy, Knight, Mogg, Moore, Scheetz, Sciretta, Tulley



# **#19 Pete Hughes Head Coach** Seventh Season



#### Personal:

**Education:** 

Born: 1/11/68, Brockton, Mass. Hometown: Brockton, Mass. Wife: former Debby DeCou Children: Thomas, Hal, Dominic, Grace, PJ

High School: Boston College High School (1986) College: Davidson College (1990)

#### **Playing Experience:**

1986-90 Davidson College

4-year letterman, baseball/football

#### **Coaching Career:**

1990-91 Hamilton College assistant coach, baseball/football 1991-96 Northeastern University assistant coach, baseball/football 1996-98 Trinity University head coach, baseball

1998-06 **Boston College** head coach, baseball

2006-Virginia Tech head coach, baseball

### Career Head Coaching Record:

1997	Trinity University	19-19-0	
1998	Trinity University	33-11-0	
1999	Boston College	26-21-1	
2000	Boston College	35-20-0	
2001	Boston College	29-22-0	
2002	Boston College	30-25-0	
2003	Boston College	33-21-0	
2004	Boston College	32-27-0	
2005	Boston College		
2006	Boston College	28-25-1	
2007	Virginia Tech		
2008	Virginia Tech	23-32-0	
2009	Virginia Tech		
2010	Virginia Tech	40-22-0	
2011	Virginia Tech	30-25-0	
2012	Virginia Tech	34-21-0	
2013	Virginia Tech	21-9-0	
Overd	·II:	505-372-2	(.576)
At Tri	nity:	52-30-0	(.634)

#### **English Field - Home of the Hokies**

English Field was officially dedicated during a special ceremony on April 8, 1989 and is named for the late E.R. 'Red' English and his wife, Ruth, who provided financial support for construction of the field.

English, a native of Altavista, Va., played as an offensive and defensive guard on the Tech football

teams from 1930-33 and graduated from Tech in 1934. English contributed to Tech athletics for more than 50 years and was one of the founders of The Student Aid Association in 1949. He served as president of that organization two of its first three years. English received the most outstanding alumni award at Tech in 1984.

Through a generous gift from alumnus George Sampson, the home team dugout was named for long-time Tech baseball coach G.F. 'Red' Laird during a ceremony on April 12, 1991. Laird recruited and coached Sampson at Tech.

The Tech athletics department continues to make upgrades to the facility, with its newest completed in the spring of 2012. The natural grass surface was replaced with artificial turf. The \$1 million field enables the Hokies to practice even during inclement weather, as grounds keepers can remove snow off of it quickly.

Plus, it also drains quickly, allowing for a speedy resumption of play following any rain delays. Also, as part of this project, the dugouts were expanded to almost twice the size, and a new batter's eye and a new padded outfield fence were added.

The Hokies opened play at their new home with a 7-2 victory against George Mason on March 22, 1989, and went on to post a 17-7 home record during their first season in the facility. The team's year-by-year and overall mark in its 25th seasons at English Field can be seen in the graph on the right.

Prior to the 2004 season, a new lighting system was installed and the Hokies played their first baseball game under the lights in Blacksburg on April 28 of that year, defeating VMI, 8-0.

Before English Field, Tech played its home baseball games at Tech Park, where it compiled a 431-122-1 record over 34 seasons. For a complete history of all the improvements made to English Field, visit http://www.hokiesports.com/baseball/englishfield.

nt English Eight								
at English Field:								
<u>Season</u>		<u>Pct.</u>						
1989	17-7	.708						
1990	22-5	.814						
1991	17-9	.654						
1992	17-3-1	.833						
1993	19-4	.826						
1994	16-6	.727						
1995	19-6	.760						
1996	14-4	.777						
1997	17-6	.739						
1998	14-8-1	.630						
1999	16-6	.727						
2000	15-9-1	.620						
2001	15-7	.682						
2002	18-11	.620						
2003	18-10	.643						
2004	18-10	.643						
2005	10-10	.500						
2006	14-13	.519						
2007	11-16	.407						
2008	16-15	.516						
2009	18-11	.620						
2010	24-7	.774						
2011	14-17	.452						
2012	22-7	.759						
2013	9-5	.643						
Overall:	411-213-3	.658						

Year-by-Year record

### **#39 Patrick Mason** Associate Head Coach/ **Pitching Coach** Third Season

### Personal:

Born: 8/24/75, Boston, Mass. Hometown: Franklin, Mass. Wife: Former Leigh Shea



#### **Education:**

High School: Franklin (1993) College: Northeastern (1997)

#### **Playing Experience:**

1994-97 Northeastern

#### **Coaching Experience:**

Franklin Hiah School assistant coach 1998-2002 Boston College assistant coach 2003-06 Harwich Mariners CCL head coach 2004-05 Framinaham State assistant coach 2005-10 Northeastern assistant coach 2010-12 Virginia Tech assistant coach 2012-Virainia Tech associate head coach

### **#42 Mike Kunigonis Assistant Coach** Fifth Season

#### Personal: Born: 6/4/80,

Worcester, MA Hometown: Worcester, Mass. Wife: Former Amy Miller



#### **Education:**

High School: St. Peter Marian (1998) College: American International (2001) Post Graduate: Canisius (2006)

#### Playing Experience:

1998-2002 American International

#### Conching Experience

	.gp
2002-04	Niagara University
	assistant coach
2003	Kelowna Falcons PIL
	assistant coach
2004	Wayne County Raptors NYCBL
	head coach
2004-07	Canisius College
	assistant coach
2007-08	Radford University
	volunteer assistant
2008-10	Virginia Tech
	volunteer assistant coach
2010-	Virginia Tech

assistant coach

#### **2013 Virginia Tech Quick Facts**

General Information
School (Nickname)Virginia Tech (Hokies)
City, Zip Blacksburg, Va. 24061
Founded 1872
Enrollment31,000
Colors Chicago maroon & burnt orange
AffiliationNCAA, Division I
Conference Atlantic Coast (9th Year)
PresidentCharles W. Steger
Athletics DirectorJim Weaver

#### <u>Team Information</u>

Overall Record In 201234-21
Home/Away/Neutral 22-7/8-13/4-1
Conference Record11-19
Home/Away 8-7/3-12
Conference Finish 9th overall, 5th Coastal Div.
Conference TournamentNA
Starters Returning Pos. Players: 6, Pitchers: 1
Starters LostPos. Players: 3, Pitchers: 3
Lettermen Returning/Lost17/8
Newcomers14

Baseball Information
Home Field (Capacity) English Field (4,000)
Press Box Phone540-231-8974
SurfaceAstroTurf
Dimensions(330-375-400-375-330)
First Game
All-Time Record2,037-1,389-25
College World Series Appearancesnone
NCAA Regional Appearances9
Last NCAA Appearance
Record (Overall)2-2 (7-18)
Conference Titles
Last Conference Title2002 (BIG EAST reg.)

#### **Support Staff**

Equipment Assistant	Shawn Fize
Baseball Field Coordinator	Tyler Brewei
Game Operations Manager	Jerry Cheyne
Marketing & Promotions	Grant Duncar
Webmaster	Damian Salas
Photographer	Dave Knache
Videographer	Kevin Hicks

#### **Media Information**

n I lie i i	44 11
Baseball Contact	irc Mullen
Office Phone540-	231-1894
Cell Phone540-	998-5900
Emailmarcr	n@vt.edu
Fax540-	231-6984
Office Address 460-F Jamerson Athle	tic Center
Blacksburg, VA 24	061-0502
RadioSuper Sports 101.7 FM (AC	C games)
hokiesports.com (non-conferenc	e games)
AnnouncerAndrew	Allegretta
Fmail andrew allegretta@imay	vorld com

#### **INTERVIEW POLICY**

Off Days - All player and coach interview requests need to be arranged through the Virginia Tech Athletics Communications Office. Players and coaches should not be called directly under any

Game Days - Hughes and requested players will be available to the media after the game and following a 10-minute cooling off period. Interviews will take place on the field or in the Tech dugout.



### **CHECKING THE POLLS**

Hokies vs. Ranked Opponents vs. 11-15 5-17 vs. 21-25 vs. No. 1 2-12 vs. Top 5 10-31 vs. 16-20 3-8 vs. 26-30 4-8 vs. 6-10 9-17 vs. 11-20 8-25 vs. 21-30 6-10 vs. **Top 10** 19-48 vs. Top 20 27-73 vs. Top 30 33-83 - Top 30 in the Hughes Era (2007-current)

The Hokies were 5-13 versus ranked opponents in 2012 All-time, Tech is 39-115 (25.3%) versus ranked opponents

#### 2013 Opponents/ACC teams in polls

Baseball America															
	Pre	1	2	3	4	5	6	7	8	9	10	11	12	13	14
UNC	1	1	1	1	1	1	1	1							
Virginia	_		-	25	22	14	9	5							
FSŰ	20	19	19	18	12	12	6	8							
GT	16	16	16	14	9	9	13	12							
ND	_		22	22	17	15	16	20							
VT	_	24	25	24		24		22							
NC State	8	10	10	9	18	16	-	-							
			US	A To	oda	v/E	SPN	Coa	che	s Po	oll				
	Pre	1	2	3	4	5	6	7	8	9	10	11	12	13	14
UNC	4	-	1	1	1	1	1	1							
FSU	9	-	2	5	5	5	4	5							
Virginia	25t	-	19	17	13	13	8	8							
GT	21	-	20	18	12	11	15	15							
N. Dame	RV	-	RV	RV	22	22	21	24							
NC State	11	-	18	14	21	18	RV	25t							
VT	RV	-	RV	RV	RV	RV	RV	RV							
UNCW	RV	-	-	-	-	-	RV	RV							
Miami	RV	-	21	24	RV	RV	RV	-							
Clemson	RV	-	RV	RV	RV	RV	RV	-							
VCU	-	-	-	RV	-	-	-	-							
Radford	-	-	RV				-	-							
Kent St.	RV	-	-				-	-							
				(	olle	gia	te E	Base	ball						
	Pre	1	2	3	4	5	6	7	8	9	10	11	12	13	14
UNC	2	1	1	1	1	1	1	1							
Virginia	35	29	24	17	12	11	5	4							
FSU	19	18	18	15	7	7	4	7							
GT	17	17	19	16	11	10	16	15							
N. Dame	RV	-	-	25	21	19	17	23							
NC State	11	13	11	8	17	16	29	27							
Clemson	27	28	28		26	-	-	-							
Miami	28	20	20	24	29	-	-	-							
VT	-	-	-	27	-	-	-	-							
Maryland	۱.	-	-	30	-	-	-	-							
Kent St.	34	-	-	-	-	-	-	-							
Tenn.	RV	-	-	-	-	-	-	-							
R. Island	RV	-	-	-	-	-	-	-							
VCU	RV	-	-	-	-	-	-	-							
UNCW	RV	-	-	-	-	-	-	-							
Liberty	RV	-	-	-	-	-	-	-							
H. Point	RV	-	-	-	-	-	-	-							
							CBW								
l	Pre	1	2	3	4	5	6	7	8	9	10	11	12	13	14
UNC	2	1	1	1	1	1	1	1							
Virginia	30	25	22	19	17	15	9	6							
FSU	11	9	7	5	5	5	4	7							
GT	21	20	20	18	14	11	16	15							
N. Dame	RV	RV	RV	26	23	22	19	24							
NC State	9	16	16	12	18	19	27	25							
VT	-	RV	RV	30	RV	RV	RV	30							
Miami	29	23	21	24	29	R۷	RV	RV							
UNCW	RV	-	-	-	-	-	RV	RV							
Clemson	28	30	26	RV	R۷	R۷	RV	-							
Liberty	-	-	-	RV	-	-	-	-							
VCU	-	-	RV	RV	-	-	-	-							
Kent St.	31	-	-	-	-	-	-	-							

**The yo-yo that is the Tech ranking:** With its success the first weekend of the season, Tech found itself ranked in the Top 25 in the first in-season Baseball America poll, entering at No. 24. It marked the first time the Hokies had been ranked since the end of the 2010 season, when they were 16th in the BA poll heading into the NCAA Baseball Championship.

After dropping a pair to No. 14 Georgia Tech, the Hokies fell out of the top 25, but returned to the No. 24 position after a 5-1 week and an ACC sweep at Duke. They again fell out of the rankings after a 2-2 week that included a pair of losses at Miami, but find themselves back in the poll at No. 22 after a series win over No. 4 Florida State.

Facing ranked teams: In the column to the left is the record of Tech baseball versus ranked opponents all-time, as well as a detailed breakdown under head coach Pete Hughes.

With a trip to No. 25 NC State coming up, the Hokies are 29-75 all-time against teams ranked No. 25 or better, but ironically have never faced a team ranked No. 25.

**As a ranked team:** Tech is 11-6 this season as a ranked team, which includes a 7-3 mark at home, 4-3 away from English Field and 1-3 against other ranked teams. Under Hughes, the Hokies are 31-18 overall as a ranked team and that includes a 17-6 mark at home, 14-12 away from English Field and 9-12 against other ranked opponents.

Facing RV teams: Although Tech is just 1-3 against ranked opponents this year (top 30), Tech was 5-0 against teams receiving votes in various polls the week they played them - Kent State (2-0), UNCW (2-0) and Radford (1-0) (chart on left).

**Four games versus 2012 conference champs:** In the opening weekend of 2013, Tech was the only team in the country to face two conference tournament champions (who were also picked to repeat), and went 4-0 over the weekend.

Tech was one of just four teams in the nation that started the year with a total of four games against a team (or teams) that won a 2012 conference tournament title. The others:

Portland (0-4) at Mississippi State (SEC)
Miss. Valley St. (1-3) vs. Prairie View A&M (SWAC)
West Michigan (0-4) at Pepperdine (West Coast)

**Tech in Blacksburg:** All-time, Tech is 411-213-3 in 24 seasons at English Field (*chart previous* page). The Hokies are also 1,181-500-17 in games played in Blacksburg and a 9-5 this year.

### Hokies 2013 record ...

nukies zu i	o retoru
vs. ranked opponents3-4	when hitting a home run 14-1
vs. unranked opponents 18-5	when opponent hits a home run7-3
vs. ACC7-5	when making 0 errors 5-1
vs. Atlantic 10 3-1	when making 1 error11-2
vs. Big East0-1	when making 2+ errors 5-6
vs. Big South2-1	•
vs. Colonial Athletic4-0	in day games 18-7
vs. MAAC 1-0	in night games 3-2
vs. Mid-American2-0	in doubleheaders/2-in-1 day 2-0-2
vs. Patriot League 1-0	•
vs. Southeastern 1-0	vs. lefty starters5-3
vs. Southern 0-1	vs. righty starters 16-6
when score in the first inning 10-3	in February 8-1
when opponent scores in the first 6-1	in March12-8
when scoring first 14-4	in April1-0
when opponent scores first 7-5	in May0-0
in one-run games 3-2	in June 0-0
in two-run games2-2	_
in five+ run games 10-3	on Monday 1-0
in extra innings2-0	on Tuesday3-1
in shutouts1-3	on Wednesday 1-1
	on Thursday 0-0
leading after 6 19-2	on Friday5-2
trailing 1-6	on Saturday 5-5
tied 1-1	on Sunday 6-0
leading after 7 19-0	
trailing 1-8	when wearing white5-3
tied 1-1	when wearing cream2-2
leading after 8 17-0	when wearing maroon
trailing0-9	when wearing grey (black #s) 2-0
tied 3-0	when wearing grey (orange #s) 5-2

27

12

28

16

30

11

17

14

23

20

Score by Innings

Virginia Tech

Opponent

Ex

Total

210

145



Helping to Strike Out ALS: The Virginia Tech baseball team is partnering with Bull & Bones Brewhaus and Grill to help raise awareness and funds for ALS research. With every strikeout recorded by Tech's pitching staff this season, \$5 will be donated to The Angel Fund in the name of Pete Frates - a former Hughes player (at Boston College) who was diagnosed with the disease just last year. The amount will go up to \$10 for strikeouts recorded in any ACC Tournament game and \$25 for any strikeout in an NCAA Regional or Super Regional game.

Total money raised
\$910

A long non-conference win streak comes to an end: The Hokies ended the 2012 season on an 18-game non-conference winning streak, the longest streak at the school since 1982, when Tech posted 20 straight in a single season. There has been just three streaks longer than the 2012 Hokies' streak in a single season.

Tech then extended its non-conference winning streak to 22 straight, before losing to Temple (2/23). That streak was the third longest ever in the program's history (spanning more than one season and excluding postseason).

Before the loss to the Owls, the Hokies were just three wins shy of matching the streak that set the standard almost a century ago.

Season	Streak
1977	31
1915	21
1982	20
2012	18

Seasons	Streak	Notes
1977-78	35	won last 31 of '77 (lost two in NCAAs) and first four of '78
1914-16	25	won last three of '14, went 21-0 in '15 and won first of '16
2012-13	22	won last 18 of 2012 season and first four of 2013
1982	20	won 20 in a row during the season
		-

**More non-conference win streaks end:** With the Hokies' 4-3 loss to Elon earlier this season, a pair of Hokie win streaks were snapped by the Phoenix.

First, a 21-game midweek non-conference win streak came to an end - the last loss was on March 29, 2011 versus Radford (7-5).

The other was a 14-game midweek non-conference road win streak - the last loss was on April 22, 2009 at Liberty (ironically 4-3).

With the Hokies' loss to VMI on Tuesday, March 26, it ended a 14-game winning streak on Tuesdays, the last loss being the Radford defeat.

Here is Tech's record over the past five seasons in non-conference games, with a breakdown of home, road and neutral sites:

<u>Year</u>	2009	2010	2011	2012	2013	<u>Overall</u>
Home	12-3	13-3	11-5	14-0	6-2	56-13
Road	<i>7</i> -1	6-1	6-1	5-1	3-1	27-5
Neutral	1-0	1-1	2-0	4-1	5-1	13-3
Overall	20-4	20-5	19-6	23-2	14-4	96-21

**Comeback wins:** Certainly, it's up for debate what is truly a comeback win, but last year Tech pulled out wins in 25 games in which they trailed. However there should be no debate to the 19 times they came back when trailing as late as entering their at-bats in the fifth and that included four games entering their at-bats in the ninth.

They have four wins this year when trailing as late as their half of the fifth frame.

**Comeback win - not necessary - especially in first weekend:** Twenty-five of 34 (73.5 percent) of Tech's victories last year saw the team trail at one time during the contest. This season, it's been just eight of 21 (38.1 percent).

A good reason, Tech did not trail at any point during its first weekend. More impressive, excluding its first at-bats of the game, the Hokies came to the plate just four times in 30 innings with the game tied. That was mostly due to the team scoring in the first frame in three of the games.

So far this year, the Hokies have scored 34 first-inning runs (compared to allowing just 12). They are 10-3 when scoring in the first inning and 14-4 when scoring first.

**Still haven't trailed too often:** Going into weekend number seven, the Hokies have come to the plate just 72 times in 260 innings (27.7 percent of the time) trailing in the contest. That includes 44 times in ACC games (107 innings, 41.1 percent). The ACC innings include 18 versus Georgia Tech, in which they won one, seven times in a three-game sweep at Duke, 10 frames at Miami, and nine against Florida State.

A welcomed rest: Tech's scheduled game with William & Mary on March 6 was cancelled due to weather, giving Tech a four-day rest heading into its first ACC weekend series. It may have been welcomed as the Hokies were just coming off a stretch of playing nine games in nine days - they went 7-2 - and a week in which they played six games - 5-1.

nine days - they went 7-2 - and a week in which they played six games - 5-1.

The last time that happened was in 2010, when Virginia Tech played nine games from March 12-20, and they went just 4-5. They also played six games in a week in that span (March 15-20) and posted a 2-4 mark.

### ACC Standings (thru April 4

	Co	nfer	enc	е	0	vera	II	
<b>Atlantic Division</b>	W	L	T	Pct.	W	L	T	Pct.
1. Florida State	8	4	0	.667	25	4	0	.862
2. Clemson	6	6	0	.500	18	11	0	.621
3. NC State	5	7	0	.417	21	10	0	.677
4. Maryland	4	8	0	.333	16	12	0	.571
Wake Forest	4	8	0	.333	17	14	0	.548
6. Boston College	0	11	0	.000	5	22	0	.185
Coastal Division	W	L	T	Pct.	W	L	T	Pct.
1. North Carolina	9	2	0	.818	26	2	0	.929
2. Virginia	9	3	0	.750	27	3	0	.900
3. Georgia Tech	8	4	0	.667	22	7	0	.759
4. Virginia Tech	7	5	0	.583	21	9	0	.700
5. Duke	6	6	0	.500	17	13	0	.567
6. Miami	5	7	0	.417	20	12	0	.625

#### **2013 Preseason Coaches' Poll**

Predicted Order of Finish

## School (1st-place votes) Points 2012 ACC Finish Atlantic Division

NC State (10)	69	19-11 (2nd)
Florida State (1)	60	24-6 (1st)
Clemson (1)	50	16-14 (3rd)
Wake Forest	34	13-17 (4th)
Maryland	22	10-20 (t5th)
Boston College	17	10-20 (t5th)

#### **Coastal Division**

North Carolina (9)	69	22-8 (1st)
Georgia Tech (1)	55	12-18 (4th)
Virginia (2)	50	18-12 (2nd)
Miami	39	16-14 (3rd)
Virginia Tech	27	11-19 (5th)
Duke	12	9-21 (6th)

#### **ACC Overall Champion (votes)**

NC State (6), North Carolina (4), Florida State (1), Virginia (1)

Tech in ACC games: Now in its ninth campaign in the ACC, Tech owns a 74-160 record in ACC games. Here's how the Hokies have finished:

<u>Year</u>	Record	Home	Away	Finish	<b>ACC Champ</b>
2005	7-19	3-8	4-11	9th of 11	0-1
2006	4-25	4-10	0-15	6th, Coastal	DNQ
2007	7-23	2-13	5-10	6th, Coastal	DNQ
2008	6-24	4-11	2-13	6th, Coastal	DNQ
2009	12-17	6-8	6-9	6th, Coastal	DNQ
2010	16-14	11-4	5-10	4th, Coastal	2-1
2011	11-19	3-12	8-7	5th, Coastal	DNQ
2012	11-19	8-7	3-12	5th, Coastal	DNQ
2013	7-5	3-3	4-2		_
Totals:	81-165	44-76	37-89		

#### **Watching Tech**

on TV: The Hokies will appear on television at least once this season, not counting ACC postseason. On TV last year, Tech went 2-8.

April 5-7: Virginia Tech at NC State (RSN, E3)

Wed.-Sun., May 22-26: ACC Championship (RSN, E3, E2\*)

on web: Entering the season, Hokie All-Access was scheduled to broadcast 20 Tech home games. Although, the schedule is subject to change, the following link http://www.hokiesports.com/baseball/recaps/20130207aaa.html provides all the dates that were previously released.

RSN - Regional Sports Network; E3 - ESPN3; E2 - ESPN2 (\* - Championship Game Only)



### Starts/Record by position

<u> </u>		
PITCHER: 13 Devin Burke	7	- (E 2)
35 Brad Markey	7 7	(5-2) (4-3)
28 Tanner McIntvre	4	(4-0)
14 Joe Mantiply	4 4 3 3 1	(4-0)
26 Eddie Campbell 25 Sean Keselica	3	(1-2) (2-1)
34 Brendon Hayden		(1-0)
21 Colin O'Keefe	1	(0-1)
CATCHER: 2 Mark Zagunis	16	(12-4)
33 Chad Morgan	14	(9-5)
FIRST BASE:		()
25 Sean Keselica	17	(13-4)
34 Brendon Hayden 32 Gary Schneider	9 4	(5-4) (3-1)
SECOND BASE:	4	(3-1)
34 Brendon Hayden	15	(10-5) (11-3)
41 Matt Dauby	14	
16 Ryan Burns THIRD BASE:	1	(0-1)
5 Chad Pinder	30	(21-9)
SHORTSTOP:	20	(24.0)
8 Alex Perez LEFT FIELD:	30	(21-9)
27 Tyler Horan	25	(17-8)
2 Mark Zagunis	4	(3-1) (1-0)
20 Andrew Rash	1	(1-0)
CENTER FIELD: 20 Andrew Rash	29	(20-9)
32 Gary Schneider	1	(1-0)
RIGHT FIELD:		(40.7)
32 Gary Schneider	19	(12-7) (5-0)
4 Kyle Wernicki 27 Tyler Horan	5 4 2	
2 Mark Zagunis	2	(3-1) (1-1)
DESIGNATED HITTER:	0	(= 2)
2 Mark Zagunis 25 Sean Keselica	8 8	(5-3) (4-4)
34 Brendon Hayden	6	(6-0)
33 Chad Morgan	4	(3-1)
4 Kyle Wernicki 27 Tyler Horan	3 1	(2-1) (1-0)
27 Tylei Horali	1	(1-0)

### Starts/Record by lineup

<u> Jiulis/ Ketul</u>	ч ы	
LEADOFF:		
32 Gary Schneider	15	(8-7)
8 Alex Perez 2 Mark Zagunis	14 1	(12-2) (1-0)
2ND SPOT:	1	(1-0)
25 Sean Keselica	17	(10-7)
32 Gary Schneider	7	(6-1)
8 Alex Perez	3 2 1	(3-0)
20 Andrew Rash	2	(1-1)
4 Kyle Wernicki	1	(1-0)
3RD SPOT: 5 Chad Pinder	28	(20-8)
27 Tyler Horan	20	(20-0)
CLEANUP:	_	()
27 Tyler Horan	15	(9-6)
2 Márk Zagunis 5TH SPOT:	15	(12-3)
		()
2 Mark Zagunis	14	(8-6)
27 Tyler Horan 5 Chad Pinder	13	(11-2) $(1-1)$
20 Andrew Rash	2 1	(1-0)
6TH SPOT:	-	(10)
20 Andrew Rash	27	(19-8)
34 Brendon Hayden	3	(2-1)
7TH SPOT:	27	(10.0)
34 Brendon Hayden 25 Sean Keselica	27	(19-8)
33 Chad Morgan	2 1	(1-1) (1-0)
8TH SPOT:	-	(10)
33 Chad Morgan	13	(8-5)
4 Kyle Wernicki	6	(5-1)
8 Alex Perez	5 5	(2-3)
25 Sean Keselica	5 1	(5-0)
32 Gary Schneider 9TH SPOT:	1	(1-0)
41 Matt Dauby	14	(11-3)
8 Alex Perez	8	(4-4)
33 Chad Morgan	4	(3-1)
16 Ryan Burns	1	(0-1)
32 Gary Schneider	1	(1-0)
25 Sean Keselica 4 Kyle Wernicki	1 1	(1-0) (1-0)
T NYIC WEITHICK!	1	(1-0)

**Starting pitching a question coming in:** A huge unknown entering the 2013 season was going to be starting pitching, as the Hokies returned just 15 career starts from its rotation minus those of staff ace **Joe Mantiply** and his 34 career starts.

However, **Brad Markey** and **Devin Burke** have stepped up as weekend starters and all they've done is combine to post an 8-3 mark in 14 starts, throw 92.1 innings, strike out 59 and hold a 3.21 ERA.

Mantiply, who sat out a few weeks due to forearm stiffness, has returned and gives Tech a tremendous 1-2-3 punch. The trio, in ACC games, are a combined 5-2 in 11 starts, have thrown 69.2 innings with 39 strikeouts and sport a 3.75 ERA.

**Burke in rare company: Devin Burke** improved to 5-0 with his win over Duke to become the first Tech pitcher as a member of the ACC to win his first five starts in a season. He also joined Rhett Ballard (2007) as the only pitchers to earn wins in the first two ACC weekends.

Josh Biber was the last Hokie starter to post a 5-0 mark, but that was after six starts of the 2003 season (as a member of the Big East). Joe Saunders was the last Hokie to post a 6-0 mark, but that was after nine starts during the 2002 season. Brad Clontz was Tech's last pitcher to win his first five starts, and actually won his first seven starts to the 1992 season.

Burke was on the losing end of a 2-0 loss at Miami, ending his bid to make it six for six.

Mantiply a solid game three starter: Joe Mantiply improved to 2-0 on the season with his win over Florida State last Saturday, which helped the Hokies improve to 4-0 in game threes of the ACC weekend. Interestingly, he joined Georgia Tech's Buck Farmer as the only two pitchers with two career regular season wins over Florida State - he also beat the Seminoles 2-1 back in 2011.

The only Hokie pitcher to post a 3-0 record in the ACC was Mathew Price, who won his first three starts to the 2010 season (not consecutive). Justin Wright, in 2009, was the only pitcher to win three straight ACC starts, as he actually won four.

**ACC game threes successes:** Thanks in part to **Joe Mantiply**, the Hokies have no matched the game three win total of last year and 2011 (four games each season). That is the second-most ever during an ACC season, with the 2010 squad winning the most at five.

In their history in the ACC, the Hokies had never won four straight games (in terms of game 1s, game 2s or game 3s), and had just seven streaks of winning three in a row. The most ever games won is six game one victories during the 2010 season.

**Pounding out some offense at Duke:** Tech registered a season-high 16 hits in a 14-7 win at Duke, which was the most by the team in an ACC game since 2011, when the team had 18 against Florida State (4/16). The 14 runs scored were the most scored in an ACC game by Tech since May 15, 2000 when the Hokies beat Duke at English Field, 18-8. The last time they scored 14 or more on the road in the ACC was a 19-18 loss at NC State on March 29, 2009.

**The road sweep and ACC win streak:** Tech swept its first ever road ACC series outside of Maryland (2009 and 2011) with its sweep at Duke. The three wins also extended the Hokies' ACC win streak to four games for just the third time in their history (2010 - five and 2009 - six).

**Making some history at Duke:** In the March 16 game at Duke, **Tyler Horan** recorded a pair of triples, tying both a Tech and ACC record for most triples in a game. He became the 13th Hokie to do it, the last was Alex Perez, last year against Boston College (April 6). He became the 57th ACC player to accomplish the feat.

**Another rare feat: Sean Keselica** won his second game of the season after throwing six frames in a start against Liberty on March 19. He also hit a two-run home run in the game, becoming the first Hokie to hit a home run and pick up a win as the starting pitcher since Larry Bowles accomplished the feat on May 1, 1999 at Duquesne.

After 500 came 2007: Pete Hughes notched his 500th career win as a baseball coach with the Hokies' victory at Duke on March 17. With the Hokies' win at Miami a week later (March 24), Hughes picked up career win number 200 as Tech's head coach.

**Hokies walk-off seven times:** Under Hughes, Tech has registered 12 walk-off victories in six years, which included seven last season.

**Andrew Rash's** solo home run in game 1 of a doubleheader against Yale (3/4/12) lifted the Hokies to a 6-5 win. He became the second Hokie (under Hughes) to hit a walk-off home run, as Austin Wates did the same, but in the 10th of a 5-4 win over No. 10 Virginia (5/14/09). Of the 12 walk-off wins, three have been in extra innings.

Interestingly, Rash has played in 102 of Coach Hughes' victories, his record is 102-67.

**Speaking of extra innings:** When the Hokies defeated Miami, 8-5 in 10 innings on Sunday, it marked the sixth straight victory in extra innings on the road for the team. Their last extra inning road loss was at North Carolina on March 15, 2008.

In regular-season games, Tech has won eight-of-nine (since the Wates' home run), with the only loss a 4-2 decision in 11 innings to NC State last year at English Field.

The Hokies also lost a 10-inning game to the Wolfpack on May 29, 2010, but that was during the postseason - at the ACC Championship tournament in Greensboro, N.C.



Home (state) away from home: During the 2013 season, Tech is scheduled to play 28 games at English Field, a good sign, because entering the season the team had a .659 winning percentage in its 24-year history and have had just two losing seasons at their home.

Of their 28 road games scheduled, the Hokies are playing in the state of North Carolina 16 times, which included a 4-0 start to open the season and a 3-1 mark in the third weekend. The Hokies are getting used to the I-81 to I-77 road trip, as they completed a 4-1 stretch during the fifth weekend of the year that included a three-game sweep at Duke.

Their Florida trip (to face Miami) was the first games played by Tech outside of Blacksburg or the state of North Carolina. The other locations Tech will travel to this year include three games each in the state of Maryland and Massachusetts, while playing two others in Virginia and one in Tennessee.

The 28 games in North Carolina does not include any games in the ACC Championship, if the Hokies advance, which will be played in Durham at the DBAP. Interestingly, with its three-game sweep at Duke, Tech has now won five straight games at DBAP.

**The turning point:** The 2010 season has now been referenced many times in the notes in regards to successful starts. Looking back on that season, it compares pretty similarly to this season.

On March 31, 2010, the team was 18-9 after a win at ETSU and entered the ACC weekend 4-5 as the Hokies were heading to No. 4 Florida State.

On March 29, 2013, the team was 18-8 after a loss to VMI, but entered the ACC weekend 5-4 as getting ready to host ... No. 4 Florida State.

The 2010 Hokies took the first two games of that series - their first ever series win over the Seminoles - to get to 20-10 overall and 6-5 in the ACC.

The 2013 Hokies won games 1 and 3 of their series - their second ever series win over the Seminoles - to get to 20-9 overall and 7-5 in the ACC.

The rest of the way for the 2010 Tech team included posting its only winning record in the ACC (16-14) and advancing to both the ACC and NCAA Tournaments.

**Knocking off a top five team**: Tech has only won a series against a top five opponent three times in its history, and two of them have been against No. 4 Florida State. Tech's only other series win over a top five program was at No. 3 Georgia Tech, also in 2010. Hence, the Hokies won their first ever series over a top five opponent at English Field with their win over the Seminoles.

At least taking a split: After splitting the doubleheader with Florida State last Saturday, the Hokies have not lost both ends of a doubleheader (or two games in a single day, with both games starting on the same day) since May 14, 2011 (versus Clemson). They have won five of those scenarios and have split the other four in that span.

#### **WHAT'S A HOKIE**

That's the most frequently asked question regarding Virginia Tech athletics. The answer leads all the way back to 1896 when Virginia Agricultural and Mechanical College changed its name to Virginia Polytechnic Institute.

With the change came the necessity for writing a new cheer and a contest for such a purpose was held by the student body. Senior O.M. Stull won first prize for his "Old Hokie" yell which still is used today.

Later, when asked if "Hokie" had any special meaning, Stull explained the words he used had no hidden or symbolic meaning, but had been thought up in an effort to get attention. Hokie soon became a nickname for all Tech teams and for those people loyal to Tech athletics.

Following is the "Old Hokie" yell in its original form:

Hoki, Hoki, Hoki Hy! Tech! Tech! V.P.I.! Sola-Rex Sola-Rah Polytech-Vir-gin-i-a!! Rae, Ri, V.P.I.

#### **JUST VIRGINIA TECH, PLEASE**

While the full name of the school is Virginia Polytechnic Institute and State University, the school is commonly referred to as "Virginia Tech."

Founded in 1872, as Virginia Agricultural and Mechanical College, the university changed its named to Virginia Polytechnic Institute in 1896

Fans of the athletic department, as well as media covering the Hokies, shortened the name to VPI, but it eventually became Virginia Tech.

The "State University" was added in 1970 to bring the official title to what it is today.

Those covering Hokie athletics are asked to refer to the university as simply "Virginia Tech."

Virginia Tech University, VPI and SU, VPI&SU, VT or VA Tech are not recognized names and should not be used.

#### TECH'S 2013 SEASON HONOR ROLL

Mark Zagunis NCBWA Preseason All-American, Second Team, catcher College Baseball Insider, Honorable Mention, catcher Johnny Bench Award Watch List

<u>Clark Labitan</u> NCBWA Stopper of the Year Watch List, relief pitcher

> <u>Chad Pinder</u> ACC Player of the Week (Feb. 18)



Virginia Tech Baseball AB-R-H-RBI Breakdown for Virginia Tech (as of Apr 04, 2013) (All games)

															H	0	K		3	G	A	1	1		Ν	0	Π	4	5	- '	W
#5	Zagunis,M	4-2-2-1	3-1-1-0	4-2-1-0	5-1-4-3	4-0-1-0	4-2-2-2	5-1-1-2	3-0-1-1	5-2-3-2	3-2-1-0	4-1-3-3	4-0-1-0	5-0-1-0	3-0-0-0	4-0-0-0	4-1-1-0	5-1-2-2	2-1-0-0	5-0-2-0	3-3-2-3	3-2-0-0	3-2-2-4	3-0-0-1	3-0-0-0	5-2-2-2	3-0-0-0	3-0-1-1	4-2-3-2	2-2-0-0	3-3-2-1
#	Wernicki,K	0-1-0-0	:	1-0-1-0	:	:	0-0-0-0	:::	2-1-0-0	Def	:::	Def		1-1-1-0	1-0-0-0		1-0-0-0	3-1-1-0	1-0-1-0	5-0-1-0	:	3-0-1-2	4-3-2-2	1-1-1-0	0-0-0-0	2-0-0-0		3-1-1-0	5-1-2-1	:	:
#15	Sciretta,P		:	Def	:	:		:::	:::	1-0-0-0	::::	:		:	1-0-0-0		::::	:::	:::	:::	:::		1-0-0-0	:::	:	:		:	i	:	i
#32	Schneider,	4-2-0-0	5-2-2-0	1-3-1-2	4-2-2-0	2-1-0-0	5-1-2-0	4-1-1-0		2-0-0	4-1-2-0	:	4-0-1-0	Def	4-1-1-0	2-2-1-0	2-0-0-0	4-0-0-1	4-0-0-0	2-0-3-0	5-1-1-0		4-1-1-0	4-1-1-0	4-0-1-0	5-0-1-0		3-1-1-1	4-1-3-1	5-1-1-0	i
#50	Rash,A	4-0-1-1	4-0-2-1	4-0-1-2	3-0-0-1	3-1-1-1	4-1-1-1	3-1-2-1	3-1-1-1	5-2-4-3	4-0-3-1	4-1-1-2	3-0-0-0	5-1-2-1	3-0-0-0	4-0-1-1	2-1-1-0	4-1-0-0	3-0-0-0	5-0-1-0	6-2-2-2	5-1-1-1	4-1-2-4	2-0-0-0	2-0-0-0	5-3-2-2	4-0-2-0	4-0-1-0	4-1-1-1	4-1-3-3	4-0-1-0
<b>\$</b>	Pinder,C	3-2-2-5	3-2-2-3	4-0-0-0	4-1-1-1	4-0-2-1	4-1-1-0	5-1-3-3	3-0-1-0	2-1-0-1	4-1-2-2	3-1-1-0	3-0-1-0	4-1-2-0	4-0-1-1	4-1-2-3	5-0-2-1	2-1-2-0	4-1-1-0	5-0-1-0	4-3-1-0	4-0-2-0	5-3-3-0	5-1-3-2	4-0-0-0	5-2-2-0	3-0-3-0	3-0-0-0	5-1-0-0	5-2-3-1	4-4-3-3
8#	Perez,A	5-2-1-0	5-1-1-1	4-0-0-0	3-1-0-0	5-0-1-0	2-0-0-0	4-2-2-1	3-1-0-0	3-1-2-1	4-1-0-0	5-1-1-0	3-0-0-0	3-1-0-1	3-0-1-0	4-1-1-0	4-1-3-1	3-0-0-0	3-0-1-1	4-1-1-1	4-0-2-2	4-0-1-1	4-2-0-0	3-1-0-1	3-0-0-0	4-0-0-0	4-0-0-0	3-0-1-0	5-1-1-1	4-0-0-0	4-1-1-0
#33	Morgan,C	5-1-1-1	4-1-1-0		4-1-0-0	4-0-0-0			2-1-2-1			4-0-2-1		4-0-1-0		4-1-2-0	3-1-1-0		1-0-0-0	1-0-1-1	2-1-0-1	4-0-0-0	1-0-0-0	3-0-0-0	3-0-1-0	4-0-1-1	3-0-0-6	:::	:	3-0-1-2	4-0-0-0
#30	Mogg,A		:		:	:		:::		1-0-0-0	:	:		:			:	:::		:::			Def	:::	i	:		:		:	:
#25	Keselica,S		:	3-1-1-2	:	1-0-0-0	3-0-0-1	4-2-3-3	3-1-1-0	4-2-2-1	5-1-2-1	5-2-3-1	4-0-1-0	4-0-1-2	4-0-0-0	5-2-2-2	4-0-1-1	5-1-1-1	2-0-0-9	3-0-1-0	4-1-2-1	5-0-1-0	3-1-1-2	5-1-2-0	3-0-0-0	:	3-0-0-0	2-1-1-1	4-1-1-1	4-0-1-0	4-1-2-0
#27	Horan,T	4-0-0-0	5-1-2-2	5-0-3-1	5-0-1-0	3-1-2-0	3-2-1-2	3-3-3-2	4-0-2-1	3-1-0-1	4-0-2-2	4-1-2-0	4-0-0-0	5-1-1-3	2-0-0-0	5-1-1-0	3-1-1-0	4-0-0-1	4-0-0-0	5-1-1-0	5-3-4-2	5-2-2-1	4-2-2-1	5-1-3-3	3-0-0	5-1-2-0	4-0-0-0	3-0-0-0	5-2-2-0	5-2-5-0	4-1-2-5
#34	Hayden,B	3-0-0-0	4-0-1-0	3-2-1-0	4-0-0-0	4-0-1-1	3-0-2-0	3-2-1-0	4-0-0-0	2-2-0-0	4-0-0-1	4-1-1-1	3-0-0-0	3-0-0-0	2-0-0-0	3-1-1-1	4-1-2-3	4-1-1-0	4-1-1-0	2-0-0-0	5-0-5-2	3-1-2-1	3-1-1-2	3-1-0-0	3-0-0-0	4-0-1-2	3-0-1-0	3-0-0-0	5-0-1-2	2-0-1-1	4-0-0-0
14	Dauby,M	4-0-2-1	3-0-1-0	4-1-3-1	5-1-1-0	3-0-0-0	3-0-1-0	3-0-0-0	1-0-0-0	5-2-3-3	4-1-2-0	4-0-0-0	3-0-0-0	3-2-2-0	4-0-1-0		Def	Def		Def	1-0-0-0		0-0-0-0	:::	:	1-0-0-0		Def	:		4-1-1-0
#16	Burns,R		:		:					3-1-2-1				:						Def			1-0-0-0	1-1-1-1	:		3-0-0-0	:		:	!
9#	Bible,L		:		:					Def				:							Def		2-0-1-0	1-1-0-0	Def		Def	:	Def		Def
	Date	Feb 15	Feb 16	Feb 16	Feb 17	Feb 23	Feb 23	Feb 24	Feb 25	Feb 27	Mar 01	Mar 01	Mar 02	Mar 03	Mar 08	Mar 09	Mar 10	Mar 12	Mar 13	Mar 15	Mar 16	Mar 17	Mar 19	Mar 22	Mar 23	Mar 24	Mar 26	Mar 29	Mar 30	Mar 30	Apr 02
	Opponent	Kent State	Kent State	UNC Wilmington	UNC Wilmington	Temple	Holy Cross	Delaware	Delaware	Radford	Rhode Island	Ohio	Notre Dame	Tennessee	Georgia Tech	Georgia Tech	Georgia Tech	Charlotte	Elon	Duke	Duke	Duke	Liberty	Miami	Miami	Miami	IWA	Florida State	Florida State	Florida State	NCU



<u>Home Run Tracker</u>									
No. Name (Season No.)	Date	Opponent	On Base	Inn	Outs	Count	Result		
1. Chad Pinder (1)	2/15	Kent State	2	2	2	0-0	W		
2. Chad Morgan (1)	2/15	Kent State	0*	4	0	1-1	W		
3. Chad Pinder (2)	2/16	Kent State	2	6	1	0-2	W		
4. Gary Schneider (1)	2/16	UNCW	1	6	2	2-1	W		
5. Sean Keselica (1)	2/16	UNCW	1	7	2	2-1	W		
6. Tyler Horan (1)	2/23	HOLY CROSS	1	1	2	0-0	W		
7. Mark Zagunis (1)	2/23	HOLY CROSS	0*	3	0	0-0	W		
8. Tyler Horan (2)	2/24	DELAWARE	0	2	1	2-1	W		
9. Ándrew Rash (1)	2/27	RADFORD	0*	2	0	2-1	W		
10. Brendon Hayden (1)	3/1	Ohio	0*	2	0	1-1	W		
11. Brendon Hayden (2)	3/9	<b>GEORGIA TECI</b>	<u> </u>	2	2	0-0	L		
12. Brendon Hayden (3)	3/10	<b>GEORGIA TECI</b>	1 2	6	1	2-2	W		
13. Sean Keselica (2)	3/12	Charlotte	0	1	1	2-2	W		
14. Mark Zagunis (2)	3/12	Charlotte	1	1	2	1-1	W		
15. Alex Perez (1)	3/15	Duke	0*	8	0	2-1	W		
16. Tyler Horan (3)	3/17	Duke	0	7	2	1-1	W		
17. Ándrew Rash (2)	3/17	Duke	0*	8	0	1-0	W		
18. Kyle Wernicki (1)	3/19	LIBERTY	1	1	0	0-0	W		
19. Mark Zagunis (2)	3/19	LIBERTY	0*	3	0	3-1	W		
20. Andrew Rash (3)	3/19	LIBERTY	1	4	2	2-1	W		
21. Sean Keselica (3)	3/19	LIBERTY	1	4	2	2-1	W		
22. Mark Zagunis (4)	3/24	Miami	1	1	2	3-2	W		
23. Chad Pinder (3)	4/2	VCU	1	1	1	2-1	W		
24. Chad Pinder (4)	4/2	VCU	0	5	2	1-0	W		
25. Tyler Horan (4)	4/2	VCU	2	7	1	0-1	W		
* - Lead-off HR BOLD - at English Field									

<u>Home Run History</u>								
<u>Last Time</u>	Player	Opponent	Date					
2-HR game (ACC):	Chad Pinder	at Florida State	April 1, 2012					
2-HR game (non-conf):	Chad Pinder	vs. VCU	<u>April 2, 2013</u>					
3-HR game (ACC): 3-HR game (non-conf):	Sean O'Brien Chris Kay	vs. Maryland vs. Delaware State	April 4, 2008 May 10, 2009					
Grand Slam (ACC): Grand Slam (non-conf):	Ronnie Shaban Tim Smalling	vs. Florida State at Charleston So.	April 16, 2011 Feb. 28, 2010					

<u>Home Run Totals</u>								
Name	2013	Last	Career	Multi				
27 Tyler Horan	4	April 2, 2013	23	1				
5 Chad Pinder	4	April 2, 2013	14	2				
2 Mark Zagunis	4	March 24, 2013	9					
20 Andrew Rash	3	March 19, 2013	34	3				
25 Sean Keselica	3	March 19, 2013	3					
34 Brendon Hayden	3	March 10, 2013	5					
4 Kyle Wernicki	1	March 19, 2013	1					
8 Alex Perez	1	March 15, 2013	1	-				
32 Gary Schneider	1	Feb. 16, 2013	2					
33 Chad Morgan	1	Feb. 15, 2013	5	-				

<u>Game-Winnir</u>	ng R	<u>un</u>
Name 2	<u>013</u>	Career
2 Mark Zagunis	3	8
4 Kyle Wernicki	-	2
5 Chad Pinder	4	6
8 Alex Perez	5	9
20 Andrew Rash	-	10
25 Sean Keselica	1	1
27 Tyler Horan	2	<u>5</u>
32 Gary Schneider	2	2
33 Chad Morgan	1	2
34 Brendon Hayden	2	2
41 Matt Dauby	1	1

ing	<u>rbi</u>
<u> 2013</u>	Career
3	7
_1_	<u>3</u>
2	3
-	6
2	14
3	<u>5</u>
5	<u>8</u>
er -	
_1_	
n 3	5
1	1
	2013 3 1 2 - 2 3 5

<b>2013 Pinch Hitting</b>	Hits	AB	PA	Notes	Avg.
4 Kyle Wernicki	2	3	4	2 1B, BB	.667
<u> 6 Lógan Bible</u>	1	1	1	2B	1.000
15 Phil Sciretta	0	2	2	-	.000
16 Ryan Burns	1	2	2	RBI 1B	.000
25 Sean Keselica	0	1	1	-	.000
33 Chad Morgan	1	1	1	GW RBI 1B	1.000
Team	5	10	11	4 1B, BB, 2B, 2 RBI	.500

<u>Career Pinch</u>	Hi	ttiı	nq
Name	Н	A	Ävg.
20 Andrew Rash	6	13	.461
4 Kyle Wernicki	6	15	.400
27 Tyler Horan	4	9	.444
25 Sean Keselica	4	6	.667
34 Brendon Hayden	2	3	.667
22 Carson Helms	2	7	.286
2 Mark Zagunis	1	1	1.000
<u> 6 Logan Bible</u>	1	1	1.000
33 Chad Morgan	1	1	1.000
16 Ryan Burns	1	2	.500
5 Chad Pinder	1	5	.200
15 Phil Sciretta	0	2	.000
6 Logan Bible 33 Chad Morgan 16 Ryan Burns 5 Chad Pinder	1 1 1 1 0	1 1 2 5 2	1.000 1.000 .500

<u>Intentiona</u>	Wal	<u>ks</u>
Name	2013	Career
5 Chad Pinder	1	3
2 Mark Zagunis	1	2
8 Alex Perez	1	<u> </u>
41 Matt Dauby	1	1
27 Tyler Horan	-	4
20 Ándrew Rash	-	3
25 Sean Keselica	-	2
33 Chad Morgan	-	1

Outfield A	ssist	<u>s</u>
Name	2013	Career
20 Andrew Rash	1	4
27 Tyler Horan	1	4
32 Gary Schneide	er 1	1
4 Kyle Wernicki	-	2
5 Chad Pinder	-	2

	Hitti	ng Stre	eaks	Reache	d Base	Streaks	]	Multip	le Hit	Games	;	I	Nultipl	e Run	Game	s	]	Multip	le RBI	Games	
	<u>Career</u>	<u>2013</u>	<u>Current</u>	<u>Career</u>	<u>2013</u>	<u>Current</u>	<u>2</u>	3	4	5+	<u>Tot</u>	2_	3	4	5+	Tot	<u>2</u>	3	4	5+	Tot
2 Mark Zagunis	13	13	1	36	23	4	8	3	1	-	12	10	2	-	-	12	6	3	1	-	10
4 Kyle Wernicki	6	6	2	6	6	2	2	-	-	-	2	-	1	-	-	1	2	-	-	-	2
5 Chad Pinder	14	14	2	23	23	2	10	6	-	-	16	4	2	1	-	7	2	4	-	1	7
6 Logan Bible	1	1	-	1	1	-	-	-	-	-	-	-	-	-	-	-	-	-	-	-	-
8 Alex Perez	6	4	1	11	11	1	3	1	-	-	4	3	-	-	-	3	1	-	-	-	_1
16 Ryan Burns	1	1	-	1	1	-	1	-	-	-	1	-	-	-	-	-	-	-	-	-	
20 Andrew Rash	9 (′11)	7	6	<b>16</b> (′11)	11	7	7	2	1	-	10	2	1	-	-	3	4	2	1	-	7
25 Sean Keselica	7	7	4	8	8	4	6	2	-	-	8	4	-	-	-	4	4	1	-	-	5
27 Tyler Horan	9 (′11-12)	7	3	18	11	4	11	3	1	-	15	5	2	-	-	7	5	2	-	1_	8
32 Gary Schneider	9	9	9	12	12	9	4	2	-	-	6	4	1	-	-	5	1	-	-	-	1
33 Chad Morgan	5	5	-	11 (′11)	8	-	3	-	-	-	3	-	-	-	-	-	1	-	-	-	1
34 Brendon Hayden	6	4	-	12	10	-	4	-	-	-	4	3	-	-	-	3	4	1	-	-	5
41 Matt Dauby	4	4	-	4	4	1	3	2	-	-	5	2	-	-	-	2	-	1	-	-	1
Team							62	21	3	-	86	37	9	1	-	47	30	14	2	2	48



#### **HOKIES' STARTER GAME 1**

# **#35 RHP Brad Markey**

2013	Game-	by-Game	
	_		

#### #35 Brad Markey - 7 appearances (All games)

Date	Opponent	GS	IP	Н	R	ER	BB	SO	2B	3B	HR	WP	BK	HBP	IBB	Score	W-L	Sv	ERA	NP
Feb 16	vs Kent State	*	7.0	8	1	1	0	5	1	0	0	0	0	0	0	8-1	1-0	0	1.29	82
Feb 24	DELAWARE	*	6.0	9	2	2	1	10	1	0	1	0	0	0	0	13-4	2-0	0	2.08	89
Mar 02	vs Notre Dame	*	8.0	5	3	2	0	7	0	0	1	0	0	1	0	0-3	2-1	0	2.14	103
Mar 09	GEORGIA TECH	*	6.0	11	9	6	1	3	0	1	0	0	1	0	0	9-14	2-1	0	3.67	78
Mar 15	at Duke	*	8.1	6	1	1	5	5	0	0	0	1	0	0	0	2-1	2-1	0	3.06	122
Mar 22	at Miami	*	6.2	7	8	7	3	5	1	1	0	0	1	2	1	9-11	2-2	0	4.07 <i>′</i>	109
Mar 29	FLORIDA STATE	*	9.0	11	2	2	1	4	2	0	1	0	0	0	0	3-2	3-2	0	3.71 <i>′</i>	119
Totals		7	51.0	57	26	21	11	39	5	2	3	1	2	3	1	44-36	3-2	0	3.71	-

#### **HOKIES' STARTER GAME 2**

### **#13 RHP Devin Burke**

#### 2013 Game-by-Game

#### #13 Devin Burke - 7 appearances (All games)

Date	Opponent	GS	IP	Н	R	ER	BB	SO	2B	3B	HR	WP	BK	HBP	IBB	Score	W-L	Sv	ERA	NP
Feb 16	at UNC Wilmington	*	6.0	1	0	0	2	6	1	0	0	1	0	1	0	9-0	1-0	0	0.00	97
Feb 25	DELAWARE	*	7.2	6	3	1	1	2	2	0	0	1	0	0	0	5-3	2-0	0	0.66	100
Mar 03	vs Tennessee	*	5.2	6	3	2	0	3	2	0	0	0	0	2	0	7-3	3-0	0	1.40	85
Mar 10	GEORGIA TECH	*	8.0	6	2	2	2	1	1	0	0	0	0	0	0	6-2	4-0	0	1.65	114
Mar 16	at Duke	*	6.0	8	4	4	1	5	2	0	2	0	0	0	0	14-7	5-0	0	2.43	107
Mar 23	at Miami	*	7.0	6	2	1	3	3	1	1	0	0	0	1	0	0-2	5-1	0	2.23	103
<u>Mar 30</u>	FLORIDA STATE-1	*	1.0	6	8	2	4	0	2	0	0	1_	0	0	0	<u> 10-11</u>	5-1	0	2.61	<u>53</u>
Totals		7	41.1	39	22	12	13	20	11	1	2	3	0	4	0	51-28	5-1	0	2.61	-

#### **HOKIES' STARTER GAME 3**

## **#14 LHP Joe Mantiply**

#### 2013 Game-by-Game

#### #14 Joe Mantiply - 5 appearances (All games)

Date	Opponent	GS	IP	Н	R	ER	BB	SO	2B	3B	HR	WP	BK	HBP	IBB	Score	W-L	Sv	ERA	NP
Feb 15	vs Kent State	*	4.0	9	5	4	1	1	0	0	0	0	0	0	0	10-9	0-0	0	9.00	93
Mar 10	GEORGIA TECH		1.0	1	0	0	0	0	0	0	0	0	0	0	0	6-2	0-0	0	7.20	11
Mar 17	at Duke	*	5.0	6	2	2	0	3	1	1	0	0	0	0	0	6-2	1-0	0	5.40	71
Mar 24	at Miami	*	5.0	5	2	1	1	3	0	0	0	0	0	0	0	8-5	1-0	0	4.20	75
<u>Mar 30</u>	FLORIDA STATE-2	*	6.2	6	1_	1_	3	7	0	0	0	0	0	1	0	8-1	2-0	0		<u> 108</u>
Totals		4	21.2	27	10	8	5	14	1	1	0	0	0	1	0	38-19	2-0	0	3.32	-



2013 Starters Game-By-Game										
<u>Date</u>	Opp. (Result)	IP	Н	R	ER	BB	<u>K</u>			
2/15	Kent State	4.0	9	5	4	1	1			
2/16	Kent State (W)	7.0	8	1	1	0	5			
2/16	at UNCW (W)	6.0	1	0	0	2	6			
2/17	at UNCW (W)	6.0	3	2	2	2	8			
2/23	TEMPLE	6.0	3	2	2	2	5			
2/23	HOLY CROSS	4.0	7	5	4	3	3			
2/24	DELAWARE (W)	6.0	9	2	2	1_	10			
2/25	DELAWARE (W)	7.2	6	3	1	1	2			
2/27	RADFORD (W)	4.0	4	3	3	3	3			
3/1	Rhode Island	3.1	6	3	2	2	1			
3/1	Ohio (W)	7.0	2	2	2	4	10			
3/2	Notre Dame (L)	8.0	5	3	2	0	7			
3/3	Tennessee (W)	5.2	6	3	2	0	3			
3/8	GEORGIA TECH (L)	4.0	5	7	7	5	3			
3/9	GEORGIA TECH	6.0	11	9	6	1	3			
3/10	GEORGIA TECH (W)	8.0	6	2	2	2	1			
3/12	at Charlotte (W)	6.0	2	0	0	3	2			
3/13	at Elon	6.0	6	0	0	1	6			
3/15	at Duke	8.1	6	1	1	5	5			
3/16	at Duke (W)	6.0	8	4	4	1	5			
3/17	at Duke (W)	5.0	6	2	2	0	3			
3/19	LIBERTY (W)	6.0	8	4	4	2	0			
3/22	at Miami (L)	6.2	7	8	7	3	5			
3/23	at Miami (L)	7.0	6	2	1	3	3			
3/24	at Miami	5.0	5	2	1	1	3			
3/26	VMI (L)	1.0	2	4	4	3	1			
3/29	FLORIDA STATE (W)	9.0	11	2	2	1	4			
3/30	FLORIDA STATE	1.0	6	8	2	4	0			
3/31	FLORIDA STATE (W)	6.2	6	1	1	3	7			
4/2	VCU	1.2	3	2	2	3	1			
Totals	15-5, 3.91 ERA	168.0	173	92	73	62	116			

	<u>2013 Bull</u>	pen Gar	ne-By	-Gam	<u>e</u>		
<u>Date</u>	Opp. (Result)	IP	Н	R	ER	BB	K
2/15	Kent State (W, S)	5.0	5	4	2	3	2
2/16	Kent State	2.0	2	0	0	1	1
2/16	at UNCW	2.0	2	0	0	1	0
2/17	at UNCW (S)	3.0	0	0	0	0	4
2/23	TEMPLE (L)	3.0	8	5	5	1	1
2/23	HOLY CROSS (W, S)	5.0	2	0	0	1	0
2/24	DELAWARE	3.0	4	2	2	3	3
2/25	DELAWARE (S)	1.1	0	0	0	0	2
2/27	RADFORD	5.0	7	7	6	5	5
3/1	Rhode Island (W)	5.2	4	0	0	4	2
3/1	Ohio	2.0	2	0	0	1	1
3/2	Notre Dame	-	-	-	-	-	
3/3	Tennessee (S)	3.1	2	0	0	0	2
3/8	GEORGIA TECH	5.0	4	4	4	2	5
3/9	GEORGIA TECH (L)	3.0	7	5	5	5	0
3/10	GEORGIA TECH	1.0	1	0	0	0	0
3/12	at Charlotte	3.0	2	1	0	1	0
3/13	at Elon (L)	2.0	5	4	4	1	1
3/15	at Duke (W)	2.2	1	0	0	1	3
3/16	at Duke	3.0	3	3	2	2	2
3/17	at Duke (S)	4.0	3	0	0	0	4
3/19	LIBERTY	3.0	5	2	2	3	5
3/22	at Miami	1.1	3	3	3	2	2
3/23	at Miami	1.0	0	0	0	0	2
3/24	at Miami (W)	5.0	3	3	3	4	2
3/26	VMI	8.0	10	4	3	3	5
3/29	FLORIDA STATE	-	-	-	-	-	
3/30	FLORIDA STATE (L)	8.0	6	3	3	8	5
3/31	FLORIDA STATE (S)	2.1	2	0	0	0	1
4/2	VCU (W)	7.1	9	3	3	2	5
Totals	6-4 (7), 3.96 ERA	100.0	102	53	44	54	66

		/ /		
<u>2013</u>	<u>Pitchi</u>	ing Sta	<u>tistics</u>	
Quality Starts (	'6+ IP	3. FR1		
Quality States	Starts	QS	6+ IP	7+ IP
35 Brad Markey	7	5	7	4
13 Devin Burke	7	4	5 1 2 2 2	3
14 Joe Mantiply	4	1	1	-
28 Tanner McIntyre	4 3	2 2	7	-
26 Eddie Campbell 25 Sean Keselica	3	1	2	1
21 Colin O'Keefe	J l		_	•
34 Brendon Hayden	i	-		
Team	30	15	19	8
Inherited Runn				n . u 11
3 Clark Labitan	Scored 7	<u>Inherit</u> 17	<u>ea</u>	Pct. Held
11 Luis Collazo	7 1	1/		.588 .000
12 Jake Joyce	3	12		.750
14 Joe Mantiply	Ö	12		1.000
21 Colin O'Keefe	1	į		.000
25 Sean Keselica	2	4		.500
26 Eddie Campbell	1	1		.000
28 Tanner McIntyre	2	5 3		.600
29 Sean Kennedy	3	3		.000
34 Brendon Hayden	1	3		.667
Team	21	48		.563
<b>Double Plays T</b>	urned			
	Total	<u>GDP</u>	K-CS	<u>LO/FO</u>
3 Clark Labitan	3 3 3	3	-	-
12 Jake Joyce	3	3	-	-
13 Devin Burke	3	1	-	2
14 Joe Mantiply	2 1	]	-	1
24 Ricky Hodges 25 Sean Keselica	2	]	-	•
28 Tanner McIntyre	3	2 3	-	•
32 Gary Schneider	ì	ĭ		
34 Brendon Hayden	3	3	_	
35 Brad Markey	ğ	8	-	1
Team	30	26	-	4
2012 M	k	Carre -		
2013 Multi Stri	<u>Keout</u> <u>2-4</u>	<u>Games</u> 5-7		0+ Total
3 Clark Labitan	4	<del>-</del>	<u>- 1</u>	- 4
11 Luis Collazo		-	-	- 2
12 Jake Joyce	7	-	-	- 7
13 Devin Burke	3	2	-	- 5
14 Joe Mantiply	2 7 3 2 2	1	-	- 2 - 7 - 5 - 3 - 2 - 1 - 5 1 3
21 Colin O'Keefe	2	-	-	- 2
24 Ricky Hodges	Ī	-	-	- I
25 Sean Keselica	4 1	] ]	-	- 5 1 3
26 Eddie Campbell 28 Tanner McIntyre	3	1	i	1 J
29 Sean Kennedy	J l	-		. 1
35 Brad Markey	2	4	-	1 7
Team	32	9	1	2 44

	Score	less IP*	Conse	cutive scor	eless IP#	Co	nsecutive	Outs	Perfect	Frame	K'ing t	he side	Ca	reer Strikeo	uts
	Career	<u>Season</u>	CH	SH	Current	<u>CH</u>	SH	Current	Career	Season	Career	Season	Looking	Swinging	Total
3 Clark Labitan	63	16	11.2	11.2	11.2	10	10	7	22	7	3	-	30	49	79
11 Luis Collazo	4	4	4.0	4.0	-	4	4	1	1	1	-	-	1	6	7
12 Jake Joyce	73	22	8.0	6.2	3.1	14	14	1	29	7	8	-	34	85	119
13 Devin Burke	43	29	10.0	10.0	-	12	12	-	20	15	1	1	16	21	37
14 Joe Mantiply	174	14	10.2	7.0	0.2	14	8	-	69	4	7	-	44	147	191
21 Colin O'Keefe	15	2	7.1	1.1	-	5	3		2	-	2	-	11	21	32
24 Ricky Hodges	6	2	4.0	3.1	-	5	5	1	2	1	-	-	3	3	6
25 Sean Keselica	20	19	8.0	8.0	-	6	6	-	3	3	-	-	9	8	17
26 Eddie Campbell	55	17	8.1	6.0	-	12	12	-	24	10	3	1	28	54	82
28 Tanner McIntyre	39	18	14.1	9.0	2.0	11	8	4	13	7	3	-	16	36	52
29 Sean Kennedy	-	-	-	-	-	1	1	1	-	-	1	1	2	1	3
32 Gary Schneider	1	1	1.0	1.0	1.0	3	3	3	-	-	-	-	-	-	
34 Brendon Hayden	15	7	16.1	7.2	0.2	11	11	-	7	3	-	-	3	8	11
35 Brad Markey	38	38	8.0	8.0	3.0	9	9	3	12	12	2	2	11	28	39
38 Matt Tulley	-	-	-	-	-	2	2	1	-	-	-	-	1	0	1
40 Tim Kelly	-	-	-	-	-	1	1	-	-	-	-	-	-	-	<u> </u>
Team	190			16.1	1.0		12	6		71		5			

<sup>\* -</sup> only includes complete 3-out innings

<sup># -</sup> counts from the start of next inning/appearance to end of scoreless streak (includes 0.1 of innings)

**Career Highs** 

4 (2x), last at UNCW (2/17/13)

2 (4x), last vs. Radford (2/27/13)

1 (4x), last vs. FSU-G1 (3/30/13)

1 (9x), last at Miami (3/24/13)

2 (4x), last at Elon (3/13/13)

4, vs. Liberty (3/19/13)

4, at Virginia (3/9/12)

6, at Georgia Tech (3/17/12)

3 (3x), last vs. VCU (4/2/13)

### #2 Mark Zagunis

Sophomore, Catcher 6-0, 195, R/R, Cinnaminson, N.J.

Hits

**ABs** 

Runs

2Bs

3Bs

HRs

RBI

**BBs** 

SBs

**Season Highs** 

4, at UNCW (2/17)

2, vs. Radford (2/27)

4, vs. Liberty (3/19)

**Season Highs** 

3, vs. Liberty (3/19)

1, vs. Liberty (3/19)

2, vs. Liberty (3/19)

1, vs. Holy Cross (2/23)

2 (2x), last vs. FSU-G1 (3/30)

5 (3x), last vs. FSU-G1 (3/30)

2 (2x), last vs. Liberty (3/19)

5 (7x), last at Miami (3/24)

1 (2x), last vs. FSU-G1 (3/30)

1 (4x), last at Miami (3/24)

2 (4x), last vs. VCU (4/2)

2 (3x), last at Elon (3/13)

3 (2x), last vs. VCU (4/2)

#### Last week

 Made four starts, had six hits, scored seven times and drove in four runs, and also drew six walks.

#### Notable

- Named a 2013 preseason second team All-American by the NCBWA, while earning three freshman All-America honors after 2012 season.
- Has started all 30 games this season, 16 behind the plate.
- Has 12 multi-hit games, including four games with three, one four.
- Has scored at least two runs in a game 12 times, including three twice, and has 10 multi-RBI game, with at least three in four.

- In last three ACC weekends, has scored 12 times and has driven in nine and has a .444 on-base percentage.

2	6		
30	-		
Print I	N.	٨	
7	-		
	1	1	1

BATTI	NG																					FIEL	DING		
<u>Year</u>	Avg	GP	GS	AB	R	Н	2B	3B	HR	RBI	TB	SLG%	BB	HBP	<u>SO</u>	GDP	OB%	SF	SH	SB	ATT	PO	A	E FLD	<u>)%</u>
2012	.344	49	48	189	35	65	13	2	5	34	97	.513	21	9	25	1	.430	2	1	17	22	218	29	5 .98	80
2013	.351	30	30	111	33	39	9	2	4	30	64	.577	17	4	17	1	.448	2	0	11	13	102	9	2 .98	<u>82</u>
TOTAL	.347	79	78	300	68	104	22	4	9	64	161	.537	38	13	42	2	.437	4	- 1	28	35	320	38	7 .98	81

### **#3 Clark Labitan**

r-Senior, Pitcher 5-8, 175, R/R, San Diego, Calif.

#### Last week

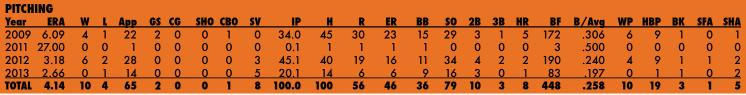
- Tossed 4.1 scoreless frames in two games, picking up a save against No. 4 Florida State in game two Saturday after 2.1 innings.

#### <u>Notable</u>

- Named to the 2013 NCBWA Stopper of the Year Watch list.
- Has allowed earned runs in just two outings all season, while throwing at least 1.0 innings in 11 times and not allowing a run.
- Has struck out at least two in four outings, including a season-high four at Duke (3/17) in a career-high tying 4.0 innings to pick up his fourth save of the year.
  - Has not allowed a run in the past 11.2 innings six relief appearnaces.



Season Highs		Career Highs
4.0, at Duke (3/17)	IP	4.0 (3x), last at Duke (3/17/13)
4, at Duke (3/17)	Ks	6, at High Point (4/15/09)
2 (3x), last at Miami (3/24)	BBs	3, at FSU (5/2/09)
3, at Duke (3/17)	Hits	6, vs. Georgia Tech (3/22/09)
4, vs. Georgia Tech (3/9)	Runs	5, vs. Georgia Tech (3/22/09)
4, vs. Georgia Tech (3/9)	ERs	4 (3x), last vs. Georgia Tech (3/9/13)
1, vs. FSU-G2 (3/30)	HBPs	2 (2x), last vs. NC State (5/11/12)
-	WPs	2 (2x), last vs. NC State (5/11/12)



**Career Highs** 

3, vs. Yale-G2 (3/3/12)

1, vs. Yale-G2 (3/3/12)

1, vs. Liberty (3/19/13)

3, vs. Yale-G2 (3/3/12)

2, vs. Liberty (3/19/13)

5 (3x), last vs. FSU-G1 (3/30/13)

SBs 1 (5x), last vs. Holy Cross (2/23/13)

3 (2x), last vs. Liberty (3/19/13) 2Bs 1 (3x), last at Wake Forest-G2 (4/21/12)

### #4 Kyle Wernicki

r-Sophomore, Outfield 5-10, 175, R/R, Skillman, N.J.

Hits

ABs

Runs

3Bs

HRs

RBI

BBs

#### Last week

Made two starts in FSU series, with three hits, two runs and an RBI.

#### Notable

- Had a team-high tying four pinch hits in 2012, including an RBI single and RBI double and scored three times as a pinch runner.
- Against Coastal Carolina (4/17/12) scored the game-tying run in the ninth and then singled home the game-winning run in the 10th.
- In opening weekend of 2013, collected a hit and also scored a run as a pinch runner.
- Had a pinch-hit single versus Tennessee (3/3) and scored a run.
- Knocked in a pair of runs at Duke (3/17).
- Hit first career home run, had two RBI and three runs versus Liberty (3/19).

BATTI	NG																					FIELI	DING	
Year	Avq	GP	GS	AB	R	H	2B	3B	HR	RBI	TB	SLG%	BB	HBP	SO	GDP	OB%	SF	SH	SB	ATT	PO	A	E FLD%
2012	.241	43	18	87	14	21	3	1	0	11	26	.299	2	4	27	0	.290	0	6	4	7	45	2	0 1.000
2013	.333	19	8	36	10	12	0	0	1	5	15	.417	6	0	6	0	.429	0	0	1	2	13	0	1 .929
TOTAL	.268	62	26	123	24	33	3	- 1	1	16	41	.333	8	4	33	0	.333	0	6	5	9	58	2	1 .984



**Career Highs** 

5, vs. Bradley (2/18/12)

4, vs. Bradley (2/18/12)

4, vs. VCU (4/2/13)

6 (3x), last at Georgia Tech (3/17/12)

1 (5x), last vs. Bradley (2/18/12)

## **#5 Chad Pinder**

Junior, Infield 6-2, 192, R/R, Poquoson, Va.

Hits

**ABs** 

Runs

2Rs 3Bs

**Season Highs** 

4, vs. VCU (4/2)

2, vs. FSU-G2 (3/30)

**TOTAL** 

.344

120 110

433

3 (6x), last vs. VCU (4/2)

5 (8x), last vs. FSU-G2 (3/30)

#### Last week

- Made four starts and had back-to-back three hits games versus No. 4 Florida State (2 2Bs, 2R) and VCU (2 HR, 4R, 3RBI).

#### Notable

- In opening weekend, had five hits in four games, including a pair of three-run home runs against Kent State (2/15-16), drove in nine runs total and scored five times, while also being hit by a pitch four times and drawing two walks to be named ACC's Player of the Week.

- Has started all 30 games this season, all at third.

2, vs. V6 5, vs. K6 2 (2x), I 2, at Du	ent State ast at D	e (2/ Juke	•	)	HRs RBI BBs SBs		5,	vs. k a), las	Cent St st at D	VĆU (4 rate (2, uke (3, uke (3,	/15/13 /16/13	3) - Ha 3) - Ha 3) - Dollar	ıs 16 m ıs score	ıulti-hit g	james, st two r	includir uns in c	ng six ga a game s e.	mes v	with th		ding thr	ee twice	e, and h	as sev	en multi	j-
BATTII	NG																					FIEL	DING			
Year	Avg	GP	GS	AB	R	H	2B	3B	HR	RBI	TB	SLG%	BB	HBP	SO	GDP	OB%	SF	SH	SB	ATT	PO	A	E	FLD%	
2011	.317	37	27	104	21	33	3	4	3	14	53	.510	7	2	19	2	.368	1	0	4	5	52	6	1	.983	
2012	.325	53	53	212	36	69	22	1	7	37	114	.538	14	7	42	4	.380	4	2	6	- 11	46	114	13	.925	
2012	400	20	20	117	20	47	0	^	4	27	47	572	12	0	11	1	400	1	^	4		21	40	2	040	

.540

234

### **#6 Logan Bible**

r-Freshman, Outfield 6-0, 180, R/L, Raleigh, N.C.

#### Last week

- Inserted as a pinch runner against Florida State on Saturday in game one and was used as a late defensive replacement on Tuesday.

189

21

Season Highs		Career Highs
1, vs. Liberty (3/19)	Hits	same
2, vs. Liberty (3/19)	ABs	same
1, at Miami (3/22)	Runs	same
1, vs. Liberty (3/19)	2Bs	same
- , , , , , , , , , , , , , , , , , , ,	3Bs	- ,
-	HRs	_
-	RBI	=
-	BBs	=

SBs

#### <u>Notable</u>

- Was a two-time Cap 8 all-conference outfielder.
- Earned six total varsity letters, three in baseball and three in football.
- Saw his first collegiate action versus Radford (2/27), entering as a pinch runner in the seventh and played center field the last two frames.
- Notched first career hit, a double, versus Liberty (3/19).

BATTI	NG																					FIELD	ING	
<u>Year</u>	Avg	GP	GS	AB	R	H	2B	3B	HR	RBI	TB	SLG%	BB	HBP	SO	GDP	OB%	SF	SH	SB	ATT	PO	A	E FLD%
2013	.333	8	0	3	1	1	1	0	0	0	2	.667	0	0	0	0	.333	0	0	0	0	3	0	0 1.000
TOTAL	.333	8	0	3	1	1	1	0	0	0	2	.667	0	0	0	0	.333	0	0	0	0	3	0	0 1.000

### **#8 Alex Perez**

Sophomore, Infield 5-10, 156, L/R, Miami, Fla.

SBs

#### Last week

- Made four starts and had a hit in three games, scored twice and drove in one run.

#### **Season Highs Career Highs** 3, vs. Georgia Tech (3/10) Hits 5 (6x), last vs. FSU-G1 (3/30) ABs

2 (3x), last vs. Liberty (3/19) Runs 1 (3x), last at Elon (3/13) 2Bs 3Bs 1, at Duke (3/16) HRs 2, at Duke (3/16) RBI 2 (3x), last vs. Liberty (3/19) BBs

1 (2x), last vs. Georgia Tech (3/10)

3 (2x), last vs. Georgia Tech (3/10/13) 6 (2x), last at Radford (4/10/12) 3, vs. Wagner (3/14/12)

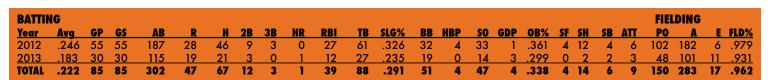
1 (12x), last at Elon (3/13/13) 2, vs. Boston College (4/6/12) 1, at Duke (3/16/13) 2 (6x), last at Duke (3/16/13)

3, at FSU (4/1/12) 1 (6x), last vs. Georgia Tech (3/10/13)

#### <u>Notable</u>

- Has started all 30 games this season, all at shortstop.
- Has four multi-hit games, including one with three.
- Has scored at least two runs in a game three times and has one multi-RBI game - at Duke (3/16).
- Has drawn at least two walks in a game three times.
- Hit first career home run a solo shot to tie game at 1-1 in 8th

inning at Duke (3/15), while knocking in three more runs on three hits the next two days.





### #11 Luis Collazo

Freshman, Pitcher 5-9, 156, L/L, Miami, Fla.

#### Last week

- Did not pitch.

#### <u>Notable</u>

Season Highs	
2.0 (2x), last vs. Liberty (3/19)	IP
3, vs. Radford (2/27)	Ks
3, vs. Liberty (3/19)	BBs
2, vs. Liberty (3/19)	Hits
2, at Miami (3/22)	Runs
2, at Miami (3/22)	ERs
2, at Miami (3/22)	HBPs
-	WPs

**Career Highs** same same same

same

same

- In last two years in high school, compiled an 11-1 record in 16 starts, tossed two complete game shutouts, and struck out 92 with a 1.42 ERA in 84 innings pitched. - Threw a no-hitter (3/4/11) vs. No. 1 (by Baseball America)

same Archbishop McCarthy. - In first collegiate action, versus Radford (2/27), allowed just one hit over 2.0 scoreless frames and struck out three.

> - Did not allow a run in first three outings - four total innings pitched. Tossed 0.2 innings at Miami (3/22), allowing two runs and striking out one batter

PITCH	ING																								
<u>Year</u>	ERA	W	L	App	GS	CG	SHO	CBO	SV	IP	H	R	ER	BB	SO	2B	3B	HR	BF	B/Avg	WP	HBP	BK	SFA	SHA
2012	9.95	0	0	8	0	0	0	2	0	6.1	9	7	7	6	3	0	0	- 1	34	.346	0	2	- 1	0	0
2013	4.05	0	0	5	0	0	0	0	0	6.2	5	3	3	6		1_	0	_1_	34	.200	0	2	0	1_	<u> </u>
TOTAL	4.05	0	0	5	0	0	0	0	0	6.2	5	3	3	6	7	1	0	1	34	.200	0	2	0	- 1	0

### #12 Jake Joyce

Senior, Pitcher 6-0, 192, R/R, Collinsville, Va.

#### Last week

- Threw a total of 6.1 innings in two outings, including 3.1 scoreless frames against VCU to pick up the win out of the pen.

Season Highs		Career Highs
3.1 (2x), last vs. VCU (4/2)	IP	3.2, vs. UNC (3/19/11)
4, at UNCW (2/17)	Ks	5, vs. Yale-G1 (3/4/12)
5, vs. FSU-G1 (3/30)	BBs	5, vs. FSU-G1 (3/30)
5, vs. Temple (2/23)	Hits	6, vs. FSU (4/16/11)
3 (2x), last at Miami (3/24)	Runs	6, vs. Virginia (4/1/11)
3 (2x), last at Miami (3/24)	ERs	6, vs. Virginia (4/1/11)
2, at Miami (3/24)	HBPs	2, at Miami (3/24/13)
2, vs. FSU-G1 (3/30)	WPs	2 (3x), last vs. FSU-G1 (3/30/12)

#### <u>Notable</u>

- In opening weekend of 2013, picked up a win versus Kent State (2/15) after two innings of relief, then worked three perfect frames with four strikeouts at UNC Wilmington (2/17) to earn a save.
- Has nine outings this season of throwing at least 1.0 frames and not allowing an earned run.
  - Has struck out at least two batters in seven appearances.
  - Has only allowed earned runs (eight total) in three outings.

PITCH	ING																								
<u>Year</u>	ERA	W	L	App	GS	CG	SHO	CBO	SV	IP	H	R	ER	BB	SO	2B	3B	HR	BF	B/Avg	WP	HBP	BK	SFA	SHA
2010	5.68	- 1	0	15	0	0	0	1	0	19.0	24	14	12	9	21	3	0	4	88	.316	0	0	0	3	0
2011	6.03	2	3	23	0	0	0	0	3	34.1	27	25	23	24	37	4	0	4	158	.218	6	6	2	- 1	3
2012	3.63	3	-1	29	0	0	0	1	2	34.2	35	15	14	12	41	7	- 1	3	148	.269	6	2	1	0	4
2013	2.45	4	1	13	0	0	0	0	2	29.1	28	11	8	14	20	3	0	0	132	.248	3	4	0	0	1
TOTAL	4.37	10	5	80	0	0	0	2	7	117.1	114	65	57	59	119	17	1	-11	526	.257	15	12	3	4	8

### #13 Devin Burke

r-Junior, Pitcher 6-1, 210, R/R, Darien, Conn.

#### Last week

- Threw one-plus innings against No. 4 Florida State as six unearned runs of eight allowed ended his day in the inning.

#### **Season Highs Career Highs** 8.0, vs. Georgia Tech (3/10) ΙP 8.0, vs. Georgia Tech (3/10/13) 6 (2x), last at UNCW (2/16/13) 6, at UNCW (2/16) Ks 5, vs. Wofford (4/3/12) 4, vs. FSU-G1 (3/30) **BBs** 8, at Duke (3/16) Hits 8, at Duke (3/16/13) 8, vs. FSU-G1 (3/30) 8, vs. FSU-G1 (3/30/13) Runs

4, at Duke (3/16) 6, vs. Maryland (4/28/12) ERs 2, vs. Tennessee (3/3) **HBPs** 2 (2x), last vs. Tennessee (3/3/13) 1 (3x), last vs. FSU-G1 (3/30) WPs 2, vs. Wofford (4/3/12)

#### Notable

- In 2012, out of the pen, posted a team-best (more than five innings) 2.08 ERA in nine games - 13.0 innings - and 10 strikeouts.
- Won his first five starts of the season, the first pitcher at Tech to do so since Brad Clontz in 1992.
- Held the nation's (at the time) top offense Georgia Tech (3/10) to just two hits and two runs over eight innings to win his fourth game.
- Lost his only game of the year at Miami (3/23), after going seven innings and allowing just one earned run in 2-0 loss

PITCHI	NG	* at Duk	e																						
<u>Year</u>	ERA	W	L	App	GS	CG	SHO	CBO	SV	IP	Н	R	ER	BB	SO	2B	3B	HR	BF	B/Avq	WP	HBP	BK	SFA	SHA
2010*	8.13	3	1	11	3	0	0	3	0	27.2	40	29	25	10	17	8	3	4	134	.331	6	0	2	3	0
2012	4.12	0	-1	12	3	0	0	-1	0	24.0	24	11	11	12	17	3	0	2	108	.270	2	5	2	1	1
2013	2.61	5	1	7	7	0	0	1_	0	41.1	39	22	12	13	20	11	1_	2	181	.241	3	4	0	0	<u>2</u>
TOTAL	4.65	8	3	30	13	0	0	2	0	93.0	103	62	48	35	54	22	4	8	420	.277	11	9	4	4	3

# **#14 Joe Mantiply**

Senior, Pitcher 6-4, 217, R/L, Danville, Va.

#### Last week

- Tossed a season-high 6.2 innings versus No. 4 Florida State, struck out a season-high seven batters and allowed one run in winning effort.

#### Sancon Hinks **Career Highs**

seuson myns		vareer myns
6.2, vs. FSU-G2 (3/30)	IP	8.0 (2x), last at UNC (5/18/12)
7, vs. FSU-G2 (3/30)	Ks	10, vs. Boston College (4/6/12)
3, vs. FSU-G2 (3/30)	BBs	5, vs. Clemson-G1 (5/14/11)
9, vs. Kent State (2/15)	Hits	11, at Boston College (3/25/11)
5, vs. Kent State (2/15)	Runs	8, vs. UNC (3/18/11)
4, vs. Kent State (2/15)	ERs	8, vs. UNC (3/18/11)
1, vs. FSU-G2 (3/30)	HBPs	2 (4x), last vs. Georgia Tech (5/19/11)
=	WPs	2 (4x), last at FSU (3/30/12)

#### Notable

- Has lowered his ERA almost a full run every year since a freshman.
- Is just three wins shy of the most victories by a pitcher in the ACC.
- Hokies are 11-2 in his 13 non-conference career starts, he is 8-1.
- Pitched a scoreless ninth versus Georgia Tech (3/10) in first appearance since opening weekend.
- In first start in over a month, allowed two runs on six hits while striking out three to earn the victory on the mound at Duke (3/17).
- Went five frames at Miami (3/24) with three strikeouts. Allowed just one earned run but took no-decision as team won in extras innings.

PITCH	ING																								
<u>Year</u>	ERA	W	L	App	GS	CG	SHO	CBO	SV	IP	H	R	ER	BB	SO	2B	3B	HR	BF	B/Avq	WP	HBP	BK	SFA	SHA
2010	5.62	4	1	22	7	0	0	3	0	57.2	67	40	36	18	59	11	2	6	254	.293	9	4	1	0	3
2011	4.36	5	8	14	14	0	0	0	0	84.2	97	50	41	32	66	16	2	3	380	.292	3	9	2	3	4
2012	3.53	5	6	13	13	- 1	0	0	0	81.2	84	38	32	19	52	14	0	4	351	.266	8	3	0	2	- 11
2013	3.32	2	0	5	4	0	0	0	0	21.2	27	10	8	5	14	1	1	0	96	.303	0	1	0	0	1
TOTAL	4.29	16	15	54	38	1	0	3	0	245.2	275	138	117	74	191	42	5	13	1081	.285	20	17	3	5	19

**Career Highs** 

**Career Highs** 

same

same

same

### #15 Phil Sciretta

Freshman, Infield/Pitcher 6-2, 201, R/L, Duxbury, Mass.

Hits

ΔBs

Runs

2Bs

3Bs

HRs RBI **BBs** SBs

**Season Highs** 

**Season Highs** 

2, vs. Radford (2/27)

3 (2x), last vs. VMI (3/26)

1 (2x), last at Miami (3/22)

1 (2x), last at Miami (3/22)

1 (3x), last vs. Liberty (3/19)

#### Last week

- Did not appear in any games.



- Named a league all-star five times and a league MVP once.
- Posted a 2.11 ERA with 51 strikeouts in 33 innings pitched as a same senior.
  - Entered late in the game at UNC Wilmington (2/16) and registered a pair of putouts at first base.
  - Got his first collegiate at-bat versus Radford (2/27).



BATTIN	<b>IG</b>																					FIELD	ING	
	••				_																			
<u>Year</u>	Avg	GP	GS	AB	R	<u>H</u>	2B	<u>3B</u>	HR	RBI	TB	SLG%	BB	HBP	SO	GDP	<u>OB%</u>	SF	SH	SB	ATT	PO	<u> </u>	E FLD%
2013	000	1		3	0		_	0	_	0		.000	_		1	0	.000	0	_	_		4	_	0 1.000
<u> 2013                                   </u>	<u>.000</u>	4	<u> </u>	<u> </u>		<u> </u>						<u>.000</u>				<u> </u>	<u>.000</u>	<u> </u>	<u> </u>			<u> 4</u>		<u> </u>
TOTAL	000		^	•	^	_	_	^	^	^	_	000	_	^		^	000	_	•	_	^			0.1.000

### **#16 Ryan Burns**

r-Freshman, Infield/Catcher 6-2, 210, R/R, Miami, Fla.

Hits

ABs

Runs 2Bs

3Bs

HRs

RBI

BBs

#### Last week

- Did not appear in any games.

#### Notable

- Earned all-conference honors his senior year after leading the team in home runs and RBI.
- Off the bench against Radford (2/27), in his first collegiate action, same had two hits, an RBI and a run scored.
  - Hit a pinch-hit RBI single in the ninth inning at Miami (3/22).
  - Started his first career game against VMI (3/26).



_					303							-												
BATTII	IG																					FIELD	ING	
<u>Year</u>	Avq	GP	GS	AB	R	Н	2B	3B	HR	RBI	TB	SLG%	BB	HBP	SO	GDP	OB%	SF	SH	SB	ATT	PO	A	E FLD%
2013	.375	5	1	8	2	3	0	0	0	2	3	.375	0	0	2	0	.375	0	0	0	0	2	2	0 1.000
TOTAL	275	-			_	_					_	275					275	_	_		_	_	_	0.1.000

### **#20 Andrew Rash**

r-Senior, Outfield 5-11, 190, R/R, Anderson, S.C.

#### Last week

- Made four starts and had a hit in each game. Went 3 for 4 with two doubles and three RBI in game 2 Saturday against No. 4 Florida State.

#### **Season Hiahs Career Highs**

Jouson inglis		turour migns
4, vs. Radford (2/27)	Hits	4, vs. Radford (2/27/13)
6, at Duke (3/16)	ABs	6 (4x), last at Duke (3/16/13)
3, at Miami (3/24)	Runs	4, vs. Niagara (2/25/11)
2 (2x), last vs. FSU-G2 (3/30)	2Bs	2 (6x), last vs. FSU-G2 (3/30/13)
-	3Bs	1 (2x), last at Virginia (3/9/12)
1 (3x), last vs. Liberty (3/19)	HRs	2 (3x), last at Maryland (4/23/11)
4, vs. Liberty (3/19)	RBI	4 (7x), last vs. Liberty (3/19/13)
2, vs. UNCW (2/17)	BBs	3, vs. Tennessee Tech (2/19/11)
1 (2x), last vs. FSU (3/29)	SBs	2, vs. Yale-G1 (3/3/12)

#### Notable

- His 34 career home runs are the most by a Hokie since the team joined the ACC and are nine shy of fifth place on the all-time list.
- Has started all 30 games this season, all in the outfield.
- Has 10 multi-hit games, including two with three, and a four.
- Has hit home runs against Radford, Duke and Liberty.
- Has scored at least two runs in a game three times, including three once, and has seven multi-RBI game, with at least three in three.
- In game three of ACC series this year, is batting .438 with an .813 slugging percentage, with six runs scored and six RBI.

BATT	ING																					FIELD	ING		
<u>Year</u>	Avg	GP	GS	AB	R	H	2B	3B	HR	RBI	TB	SLG%	BB	HBP	SO	GDP	OB%	SF	SH	SB	ATT	PO	A	E	FLD%
2010	.344	39	20	90	18	31	6	1	6	16	57	.633	5	3	21	2	.394	1	0	0	1	11	1	2	.857
2011	.335	51	51	191	49	64	17	0	18	53	135	.707	18	10	50	6	.416	2	0	4	7	62	2	3	.955
2012	.273	49	49	187	38	51	11	1	7	34	85	.455	9	9	40	4	.335	1	1	7	9	95	0	2	.979
<u>2013</u>	.316	30	30	<u> 117</u>	19	37	12	0	3	30	58	.496	9	5	23	2	.386	<u>1</u>	0	2	4	<u>71</u>	1_	5	<u>.935</u>
TOTAL	313	169	150	585	124	183	46	2	34	133	335	.573	41	27	134	14	.381	5	1	13	21	239	4	12	.953

### #21 Colin O'Keefe

Junior, Pitcher 6-1, 185, R/L, Waterford, Conn.

#### Last week

- Did not pitch.



#### Notable

- Had the best strikeout per nine inning ratio (12.23) on the team in
- Lefties hit just .143 (2-for-14) against him last year.
- In his seven career starts, Hokies are 7-0.
- Worked a scoreless final inning against Delaware (2/24) and struck
  - Struck out two in an outing against Georgia Tech (3/8).



### **Season Highs**

**Season Highs** 

TOTAL

.216

22 5

**Career Highs** 1.0 (2x), last vs. VMI (3/26) 5.0 (2x), last vs. Wagner (3/14/12) IP 2, vs. Georgia Tech (3/8) Ks 6 (2x), last vs. Wagner (3/14/12) 3, vs. VMI (3/26) BBs 4 (2x), last vs. Cornell (3/21/12) 2 (2x), last vs. VMI (3/26) Hits 5, at Liberty (3/22/11) 5, at Liberty (3/22/11) 4, vs. VMI (3/26) Runs 4, vs. VMI (3/26) **ERs** 5, at Liberty (3/22/11) 1, vs. Georgia Tech (3/8) **HBPs WPs** 

### 2 (2x), last vs. Cornell (3/21/12) 1 (3x), last vs. VMI (5/2/12)

#### **PITCHING** Year **ERA** CBO **3B** BF B/Avq SHA 2011 12.46 0 0 2 0 0 0 0 4.1 8 8 6 4 0 0 29 .400 0 0 2 2012 3.57 2 0 5 0 0 2 0 17.2 12 10 15 0 88 .190 2 0 24 8 2013 20.25 308 **TOTAL 6.93** 8 0 24.2 24 24 19 26 .250 10

### **#22 Carson Helms**

Sophomore, Outfield 6-1, 192, R/R, Farmington, Conn.

Hits

ABs

Runs

2Bs 3Bs HRs RBI

#### Last week

- Did not appear in any games.

#### Notable

- Off the bench, had two pinch hit RBI singles in 2012 and also scored three times as a pinch runner (most on the team).
- Scored the game-winning run in the 10th frame in walk-off victory against Coastal Carolina (4/17/12).

.293

12



.875

-					BBs SBs	1 (3:	x), la	st vs.	NC S	tate (5,	/11/12	2)													
BATTI	NG																					FIELD	ING		
<u>Year</u>	Avq	GP	GS	AB	R	Н	2B	3B	HR	RBI	TB	SLG%	BB	HBP	SO	GDP	OB%	SF	SH	SB	ATT	PO	A	E	FLD%
2012	.216	22	5	37	6	8	0	0	0	4	8	.216	3	1	12	1	.293	0	1	0	1	7	0	1	.875

**Career Highs** 

2 (2x), last at JMU (3/27/12)

1 (6x), last vs. VMI (5/2/12)

1 (4x), last vs. VMI (5/2/12)

4 (2x), last vs. Boston College (4/6/12)

0

**37** 

.216

**Career Highs** 

**Career Highs** 

3 (3x), last vs. Ohio (3/1/13)

2, at Virginia (3/9/12)

3, vs. Delaware (2/24/13) 2, at Duke (3/16/13)

1 (2x), last vs. Ohio (3/1/13)

1, vs. Ohio (3/1/13)

5 (8x), last at Miami (3/22/13)

2 (5x), last vs. Georgia Tech (3/9/13)

1 (3x), last vs. Liberty (3/19/13)

2.0, at Duke (3/16/13)

2, at Duke (3/16/13)

2, vs. Duke (3/24/12)

# **#24 Ricky Hodges**

r-Sophomore, Pitcher 5-9, 161, L/L, Darien, Conn.

ΙP

Ks

**BBs** 

**Season Highs** 

**Season Highs** 

1, vs. Ohio (3/1)

2, at Duke (3/16)

1, vs. Ohio (3/1)

**Season Highs** 

6, vs. Elon (3/13)

8, vs. Liberty (3/19)

4, vs. Liberty (3/19)

1, vs. Liberty (3/19)

1, vs. VCU (4/2)

6.0 (2x), last vs. Liberty (3/19)

3 (2x), last vs. VMI (3/26)

4 (2x), last vs. VMI (3/26)

3 (2x), last vs. Ohio (3/1)

5 (7x), last at Miami (3/22)

2 (4x), last vs. Georgia Tech (3/9)

1 (4x), last vs. FSU-G2 (3/30)

1 (3x), last vs. Liberty (3/19)

3, vs. Delaware (2/24)

2.0, at Duke (3/16)

1 (2x), last at Duke (3/16)

2, at Duke (3/16)

Last week

- Did not pitch.

#### <u>Notable</u>

- Registered first career strikeout against Yale (3/3/12).
- Worked a perfect inning of relief versus Davidson (4/24/12).
- Against Georgia Tech (3/9), recorded a pair of outs, but allowed a run on two hits.
  - Pitched a perfect frame at Charlotte (3/12) with a strikeout.
- 16) and struck a pair while allowing one unearned run.

		(-,	_,	
- Tossed a career-hi	ah two relief	inninas at	Duke (3	/16) a



2 (3x) last at Duke (3/16) 2, vs. Temple (2/23) 2, vs. Temple (2/23)	Hits Runs ERs HBPs WPs	2 (6x) last at Duke (3/16/13) 4, at High Point (2/28/12) 4, at High Point (2/28/12) 1 (2x), last at Radford (4/10/12)	out
DITCUING			

#### SHO CBO Year 2012 9.95 0 0 0 0 0 6.1 0 .346 8 0 34 2013 6.23 4.1 <u>.316</u> 10.2 15 11 55 TOTAL 8.44 0 10 .333

### **#25 Sean Keselica**

Sophomore, Infield/Pitcher 6-2, 205, L/L, Glen Gardner, N.J.

Hits

ΔBs

Runs

2Bs

3Bs

HRs

RBI

**BBs** 

SBs

#### Last week

- Made four starts and had a hit in each, including a pair versus VCU. Drove in two runs versus No. 4 Florida State and scored twice.

#### <u>Notable</u>

- Has started 25 games this season, 17 at first.
- Has eight multi-hit games, including two with three.
- Has hit home runs against UNCW, Charlotte and Liberty.
- Has scored at least two runs in a game four times, and has five multi-RBI game, with at least three in one.



BATTI	NG																					FIELI	DING	
<u>Year</u>	Avg	GP	GS	AB	R	H	2B	3B	HR	RBI	TB	SLG%	BB	HBP	SO	GDP	OB%	SF	SH	SB	ATT	PO	A	E FLD%
2012	.277	27	16	65	9	18	3	0	0	6	21	.323	9	1	21	1	.373	0	1	1	3	89	0	1 .989
2013	.303	27	25	99	18	30	4	1	3	20	45	.455	8	1	21	0	.361	0	4	1	3	182	14	4 .980
TOTAL	.293	54	41	164	27	48	7	- 1	3	26	66	.402	17	2	42	1	.366	0	5	2	6	271	14	5 .983

### **#25 Sean Keselica**

on the mound

ΙP

Ks

BBs

Hits

Runs

**ERs** 

**HBPs** 

WPs

### **Career Highs**

6.0 (2x), last vs. Liberty (3/19/13) 6, vs. Elon (3/13/13) 3 (2x), last vs. VMI (3/26/13) 8, vs. Liberty (3/19/13) 4 (2x), last vs. VMI (3/26/13) 4, vs. Liberty (3/19/13) 1 (2x), last vs. VCU (4/2/13) 1 (2x), last vs. Liberty (3/19/13)

#### Last week

- Tossed a total of 4.0 innings, two each versus No. 4 Florida State and VCU. Struck out five and allowed three runs on six hits.

#### <u>Notable</u>

- Made college debut at James Madison (3/27/12), pitching 0.2 innings and also threw a scoreless frame at Florida State (4/1/12).
- In opening weekend of 2013, threw two scoreless frames at UNC Wilmington (2/16), while allowing two hits and a walk.
- Picked up first collegiate win after starting against Radford (2/27) and allowing three runs over four frames with three strikeouts.
- Set career-highs in innings pitched (6.0) and strikeouts (6), while scattering six hits and allowing no runs in a no-decision effort at Elon.
- Threw six frames versus Liberty and won second game of the year.

<b>PITCHI</b>	ING																								
<u>Year</u>	ERA	W	L	App	GS	CG	SHO	CBO	SV	IP	H	R	ER	BB	SO	2B	3B	HR	BF	B/Avg	WP	HBP	BK	SFA	SHA
2012																				.250					
2013	4.88	2	0	9	3	0	0	1	0	27.2	35	16	15	12	16	6	0	1	130	.307	1	1_	0	2	1
TOTAL	4.35	2	0	13	3	0	0	1	0	31.0	38	17	15	15	17	6	0	1	146	.302	2	2	0	2	1



### **#26 Eddie Campbell**

Junior, Pitcher 6-0, 184, L/L, Bridgewater, Mass.

#### Last week

- Threw three relief innings against No. 4 Florida State in wild 11-10 Tech loss. Allowed just one run, but suffered the pitching loss.

Season Highs		Career Highs
7.0, vs. Ohio (3/1)	IP	7.0, vs. Ohio (3/1/13)
10, vs. Ohio (3/1)	Ks	10, vs. Ohio (3/1/13)
5, vs. Georgia Tech (3/8)	BBs	5 (3x), last vs. Georgia Tech (3/8/13)
5, vs. Georgia Tech (3/8)	Hits	7 (2x), last at ETSU (4/19/11)
7, vs. Georgia Tech (3/8)	Runs	7, vs. Georgia Tech (3/8/13)
7, vs. Georgia Tech (3/8)	ERs	7, vs. Georgia Tech (3/8/13)
-	HBPs	2 (2x), last vs. Cornell (3/20/12)
2, vs. Georgia Tech (3/8)	WPs	2, vs. Georgia Tech (3/8/13)

#### Notable

- In 2012, had a 10.19 strikeout per nine innings ratio and allowed just 8.3 percent (1-of-12) of inherited runners to score, best on team.

- Made a quality start against Temple (2/23) but earned a no decision after 6.0 innings with five strikeouts and two runs allowed.
- Went a career-high seven frames and struck out a career-high 10 batters against Ohio (3/1), while picking up his first win of the season. Allowed just two hits and two earned runs.

PITCH	ING																								
<u>Year</u>	ERA	W	L	App	GS	CG	SHO	CBO	SV	IP	H	R	ER	BB	SO	2B	3B	HR	BF	B/Avq	WP	HBP	BK	SFA	SHA
2011	5.08	1	1	9	6	0	0	0	0	28.1	35	19	16	15	23	6	1	0	129	.318	4	3	1	0	1
2012	6.37	4	0	19	3	0	0	2	- 1	35.1	32	31	25	26	40	-11	- 1	2	170	.248	6	7	1	1	7
2013	6.26	- 1	3	7	3	0	0	0	0	23.0	19	16	16	14	19	4	0	3	102	.226	4	0	0	2	2
TOTAL	5.92	6	4	35	12	0	0	2	1	86.2	86	66	57	55	82	21	2	5	401	.266	14	10	2	3	10

**Career Highs** 

**Career Highs** 

8, at UNCW (2/17/13)

2, at JMU (3/27/12)

7, vs. Holy Cross (2/23/13)

5, vs. Holy Cross (2/23/13)

### **#27 Tyler Horan**

r-Junior, Outfield 6-2, 232, L/R, Middleboro, Mass.

**#28 Tanner Maintyre** 

Senior, Pitcher 5-9, 171, R/R, Corning, Calif.

Ks

BBs

Hits

Runs

#### Last week

- Started all four games, and had two hits in the last three, which included a career-high five RBI versus VCU on Tuesday with a home run.

### <u>Notable</u>

- Has started all 30 games this season, all but one in the outfield.
- Has 15 multi-hit games, including three with three, and a four hit.
- Has hit home runs against Holy Cross, Delaware, Duke and VCU.
- Has scored at least two runs in a game seven times, including three twice, and has eight multi-RBI game, with at least three in three.
- In last nine ACC games, is batting .429 with 18 hits, 13 runs, 34
- total bases (.810 slugging percentage), with six doubles, two triples and two home runs.

Season Highs		
4, at Duke (3/16)	Hits	4 (2x), last at D
5 (12x), last vs. FSU-G2 (3/30)	ABs	5 (18x), last vs. FSU
3 (2x), last at Duke (3/16)	Runs	4, vs.
2 (2x), last at Miami (3/24)	2Bs	2 (4x), last at Mi
2, at Duke (3/16)	3Bs	2, at D
1 (4x), last vs. VCU (4/2)	HRs	2, vs. D
5, vs. VCU (4/2)	RBI	5, vs.
2, vs. Delaware (2/24)	BBs	3, vs. Boston Co
1, vs. Georgia Tech (3/9)	SBs	1 (11x), last vs. Georgi

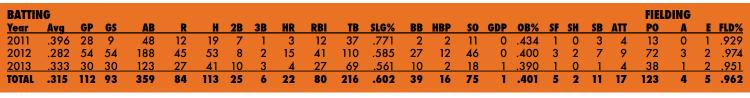
Duke (3/16/13) J-G2 (3/30/13) . VMI (5/2/12) iami (3/24/13) Duke (3/16/13) Duke (3/23/12) VCU (4/2/13) ollege (4/6/12) jia Tech (3/9/13)

6.0 (2x), last at Charlotte (3/12/13)

3 (2x), last at Charlotte (3/12/13)

ERs 4 (2x), last vs. Holy Cross (2/23/13)

HBPs 1 (3x), last vs. Coastal Carolina (4/17/12)



#### Last week

- Did not pitch.

- Notable - In first Tech start, went six frames, allowed two runs on three hits and struck out a career-high eight to earn the win at UNCW (2/17).
- Lasted 4.0 innings in a start against Holy Cross (2/23), allowing four earned runs on seven hits with three strikeouts.
- Worked a total of 3.0 scoreless innings with two strikeouts in two relief outings in Georgia Tech series (3/8-9).
- At Charlotte (3/12), pitched 6.0 scoreless frames in a start with two strikeouts to earn a win.
- Threw 2.2 innings in two appearances out of the pen at Miami (3/22-24), including two scoreless frames on Sunday to pick up the win in relief.

PITCH	ING																								
<u>Year</u>	ERA	W	L	App	GS	CG	SHO	CBO	SV	IP	H	R	ER	BB	SO	2B	3B	HR	BF	B/Avg	WP	HBP	BK	SFA	SHA
2012	2.32	7	0	20	0	0	0	1	0	31.0	27	10	8	12	34	2	0	2	131	.235	6	3	0	1	0
2013	3.81	3	0	9	4	0	0	0	0	26.0	21	13	11	14	18	3	0	2	114	.214	3	0	0	0	2
TOTAL	3.00	10	0	29	4	0	0	1	0	57.0	48	23	19	26	52	5	0	4	245	.225	9	3	0	1	2



**Season Highs** 

8, at UNCW (2/17)

7, vs. Holy Cross (2/23)

5, vs. Holy Cross (2/23)

4, vs. Holy Cross (2/23)

6.0 (2x), last at Charlotte (3/12) IP

3 (2x), last at Charlotte (3/12)

1 (3x), last at Charlotte (3/12)

**Career Highs** 

**Career Highs** 

same

same

same

same

same

same

same

## **#29 Sean Kennedy**

Freshman, Pitcher 6-0, 175, L/L, Fredericksburg, Va.

ΙP

Ks

**BBs** 

Hits

Runs

**ERs** 

**HBPs** 

WPs

**Season Highs** 

1.0, vs. Liberty (3/19)

2, vs. Delaware (2/24)

2, vs. Delaware (2/24)

1, vs. Radford (2/27)

**Season Highs** 

1, vs. Radford (2/27)

1 (2x), last vs. Radford (2/27)

3 (2x), last vs. Liberty (3/19)

3, vs. Liberty (3/19)

#### Last week

- Did not pitch.

#### <u>Notable</u>

- Finished high school career with 26 wins and 365 strikeouts, the third most all-time in the state of Virginia.

- Was a first team all-district member all four years as a pitcher and was the player of the year in both 2011 and 2012.
- Saw first collegiate action against Delaware (2/24) throwing 0.2 innings and tossed 0.1 versus Radford (2/27).
- Struck out the side in the ninth against Liberty (3/19).



PITCH	IING																								
<u>Year</u>	ERA	W	L	App	GS	CG	SHO	CBO	SV	IP	H	R	ER	BB	SO	2B	3B	HR	BF	B/Avg	WP	HBP	BK	SFA	SHA
2013	18.00	0	0	3	0	0	0	0	0	2.0	8	4	4	2	3	1_	0	0	17	.571	0	1_	0	0	0
TOTAL	18.00	0	0	3	0	0	0	0	0	2.0	8	4	4	2	3	- 1	0	0	17	.571	0	- 1	0	0	0

### **#30 Andrew Mogg**

Freshman, Catcher 5-11, 195, R/R, Windmere, Fla.

Hits

ΔRs

Runs 2Bs

3Bs HRs RBI **BBs** SBs

#### Last week

- Did not appear in any games.

#### Notable

- Helped West Orange High to four straight district final appearances, with the Warriors claiming three of the titles.
- Was selected to the All-Metro team as an honorable mention.
- Saw first collegiate action against Radford (2/27) catching the final three innings and getting one at-bat.



BATTII	NG																					FIELD	ING	
<u>Year</u>	Avg	GP	GS	AB	R	Н	2B	3B	HR	RBI	TB	SLG%	BB	HBP	SO	GDP	OB%	SF	SH	SB	ATT	PO	A	E FLD%
2013	.000	2	0	1	0	0	0	0	0	0	0	.000	0	0	1	0	.000	0	0	0	0	5	0	0 1.000
TOTAL	.000	2	0	1	0	0	0	0	0	0	0	.000	0	0	- 1	0	.000	0	0	0	0	5	0	0 1.000

## **#32 Gary Schneider**

r-Junior, Infield/Outfield 6-0, 211, R/L, Germantown, Md.

#### Last week

- Made three starts versus Florida State, had a hit, including three in game one on Saturday, and scored a run in each, and had two RBI.

### **Career Highs**

**Season Highs** 3 (2x), last vs. FSU-G1 (3/30) Hits 4, at Towson (5/4/10)\* 5 (8x), last vs. FSU-G2 (3/30) 5 (9x), last vs. FSU-G1 (3/30/13) ABs 3, at UNCW (2/16) Runs 3, at UNCW (2/16/13) 1 (3x), last at Miami (3/23) 2Bs 3, at Towson (5/4/10)\* 1, vs. Kent State (2/16) 1 (2x), last vs. Kent State (2/16/13) 3Bs 1, at UNCW (2/16) 1 (2x), last at UNCW (2/16/13) HRs 2 (2x), last at UNCW (2/16/13) 2, at UNCW (2/16) RBI (4x), last vs. FSU-G1 (3/30) BBs

2, at Virginia (3/25/11)\* 1 (13x), last at Miami (3/23/13)

#### <u>Notable</u>

- At Maryland, also played football was a long snapper and receiver.
- His father, Gary, Sr., played football at Virginia Tech.
- Has started 24 games this season, 20 in the outfield.
- Has six multi-hit games, including a pair with three.
- Hit a home run at UNC-Wilmington (2/16).
- Has scored at least two runs in a game five times, including three once, and has one multi-RBI game.
- Has hit safely in 10 of 11 ACC games in which he's played including last eight.





# #32 Gary Schneider

on the mound

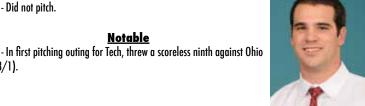
#### Last week

- Did not pitch.

(3/1).

#### <u>Notable</u>

Season Highs		Career Highs*
1.0, vs. Ohio (3/1)	IP	2.0, at Clemson (4/9/11)*
-	Ks	2, at Clemson (4/9/11)*
1, vs. Ohio (3/1)	BBs	1 (4x), last vs. Ohio (3/1/13)
1, vs. Ohio (3/1)	Hits	2 (2x), last at Virginia Tech (3/13/10)*
-	Runs	2, at Virginia Tech (3/13/10)*
-	ERs	2, at Virginia Tech (3/13/10)*
-	HBPs	1, at George Mason (4/27/10)*
-	WPs	1, at George Mason (4/27/10)*



PITCH	ING	*	at Mar	yland																					
<u>Year</u>	ERA	W	L	App	GS	CG	SHO	CBO	SV	IP	Н	R	ER	BB	SO	2B	3B	HR	BF	B/Avg	WP	HBP	BK	SFA	SHA
2010*	9.00	0	0	4	0	0	0	0	0	3.0	5	3	3	2	2	1	0	0	17	.357	1	1	0	0	0
2011*	0.00	0	0	2	0	0	0	0	0	3.0	2	0	0	1	3	0	0	0	12	.182	0	0	0	0	0
2013	0.00	0	0	1	0	0	0	0	0	1.0	1	0	0	1	0	0	0	0	4	.333	0	0	0	0	0
TOTAL	3.86	0	0	7	0	0	0	0	0	7.0	8	3	3	4	5	1	0	0	33	.286	1	1	0	0	0

### **#33 Chad Morgan**

r-Senior, Catcher 5-11, 187, R/R, Springfield, Va.

eason Highs			Career High
(3x) last ve Georgia Tech (3/0)	Hite	3 (2x) last vs. Cl	omeon (5/15/11

5, vs. Kent State (2/15) ΔBs 5 (9x), last vs. Kent State (2/15/13) 1 (7x), last at Duke (3/16) Runs 1 (2x), last vs. FSU-G2 (3/30) 2Bs 3Bs

1 (5x), vs. Kent State (2/15/13) 1, vs. Kent State (2/15) HRs 2, vs. FSU-G2 (3/30) RBI 4, at Liberty (3/22/11) 2 (5x), last at Elon (3/13/13) 2, at Elon (3/13) **BBs** 1, at UNCW (2/17) 1, at UNCW (2/17/13) SBs

3 (2x), last vs. Yale-G2 (3/3/12) 3, vs. Clemson (5/15/11)

### Last week

- Made two starts, and knocked in two runs against Florida State in game two on Saturday, one with an RBI double.

#### <u>Notable</u>

- In opening weekend of 2013, scored three runs in three games and hit a solo home run versus Kent State (2/15).
  - Against Delaware (2/25) was 2 for 2 with an RBI and run scored.
- At Irish Baseball Classic (3/1-3) played in two games and had three hits and an RBI.
- Had three hits and scored a pair of runs in two starts against Georgia Tech (3/9-10).
- Hit pinch-hit RBI single to plate game-winning run at Duke (3/15), and had RBI the next day.

BATTI	NG																					FIEL	DING	
<u>Year</u>	Avg	GP	GS	AB	R	H	2B	3B	HR	RBI	TB	SLG%	BB	HBP	SO	GDP	OB%	SF	SH	SB	ATT	PO	A	E FLD%
2011	.245	43	38	139	21	34	11	0	2	24	51	.367	16	4	35	2	.340	0	0	0	2	257	39	10 .967
2012	.184	32	29	98	10	18	- 1	0	2	1 <i>7</i>	25	.255	9	3	19	1	.263	4	4	0	- 1	192	22	4 .982
2013	.222	20	18	63	7	14	2	0	1	8	19	.302	5	2	9	1_	.296	1	1	1	2	83	- 11	0 1.000
TOTAL	.220	95	85	300	38	66	14	0	5	49	95	.317	30	9	63	4	.305	5	5	1	5	532	72	14 .977

### **#34 Brendon Hayden**

Sophomore, Infield/Pitcher 6-6, 208, L/R, Twin Lakes, Wis.

#### Last week

- Started all four games, which included knocking in three runs in the Florida State series.

#### **Career Highs**

**Season Highs** 2 (4x), last at Duke (3/17) Hits 4, at Wake Forest-G2 (4/21/12) 5 (2x), last vs. FSU (3/29) ABs 6, vs. VMI (5/2/12) 2 (3x), last vs. Radford (2/27) 2 (4x), last vs. Radford (2/27/13) Runs 1 (4x), last at Miami (3/24) 2Bs 2, at Radford (4/10/12) 3Bs 1, vs. Yale-G2 (3/4/12) 1 (3x), last vs. Georgia Tech (3/10) 1 (5x), last vs. Georgia Tech (3/10/13) HRs 3 (3x), last vs. Georgia Tech (3/10/13) 3, vs. Georgia Tech (3/10) RBI 3, vs. Radford (2/27) BBs 3, vs. Radford (2/27/13) 1, at Duke (3/17) 1 (2x), last at Duke 3/17/13) SRs

#### <u>Notable</u>

- Has started all 30 games this season, 14 of the last 16 at second.
- Has four multi-hit games this season.
- Hit two home runs in Georgia Tech series (3/9-10), while also homering against Ohio (3/1).
- Has scored two runs three times, and has five multi-RBI games, which included a three-RBI game against Georgia Tech (3/10).
- Has recorded a multi-RBI game in each of the four ACC series this year.
- In game three of ACC series this year, is batting .462 with a team-high seven RBI.

BATTIN	IG																					FIEL	DING		
<u>Year</u>	Avq	GP	GS	AB	R	Н	2B	3B	HR	RBI	TB	SLG%	BB	HBP	SO	GDP	OB%	SF	SH	SB	ATT	PO	A	E	FLD%
2012	.336	43	33	131	16	44	10	1	2	21	62	.473	- 11	2	29	2	.393	1	0	1	2	211	22	7	.971
2013	.208	30	30	101	14	21	4	0	3	17	34	.337	15	2	24	1_	.319	_1_	_1_	1_	1_	117	54	4	.977
TOTAL	.280	73	63	232	30	65	14	1	5	38	96	.414	26	4	53	3	.360	2	1	2	3	328	76	11	.973



### #34 Brendon Hayden

on the mound

Season Highs		Career Highs
3.0, vs. Holy Cross (2/23)	IP	4.0, vs. NC A&T (5/1/12)
1 (2x), last vs. VCU (4/2)	Ks	4, vs. Davidson (4/24/12)
3, vs. VCU (4/2)	BBs	3, vs. VCU (4/2/13)
3, vs. VCU (4/2)	Hits	3, vs. VCU (4/2/13)
2, vs. VCU (4/2)	Runs	2, vs. VCU (4/2/13)
2, vs. VCU (4/2)	ERs	2, vs. VCU (4/2/13)
1, vs. VCU (4/2)	HBPs	1 (2x), last vs. VCU (4/2/13)
-	WPs	

#### Last week

- Tossed 1.2 frames in a start against VCU on Tuesday and allowed the first runs of his career (2) on three hits.

#### <u>Notable</u>

- College debut featured two scoreless innings of relief against Davidson (4/24/13) with four strikeouts.
- In first college start (5/1/13), went four frames versus North Carolina A&T, allowing just a singe and a walk and struck out three.
- Held Kent State (2/16) scoreless over two relief innings, allowing just one hit and a walk, while striking out one.
- Earned the win in relief versus Holy Cross (2/23) after allowing just one hit over three scoreless innings of work.
- Worked 2.2 innings of scoreless relief against Rhode Island, allowing two hits and a walk.

PITCI	HING																								
<u>Year</u>	ERA	W	<u> L</u>	App	GS	CG	SHO	CBO	SV	IP	H	R	ER	BB	SO	2B	3B	HR	BF	B/Avg	WP	HBP	BK	SFA	SHA
2012	0.00	1	0	3	1	0	0	1	0	8.2	4	0	0	1	9	1	0	0	30	.143	0	1	0	0	0
2013	1.93	1	0	4	1	0	0	0	0	9.1	7	2	2	5	2	3	1_	0	38	.219	0	1	0	0	0
TOTAL	1.00	2	0	7	2	0	0	- 1	0	18.0	- 11	2	2	6	- 11	4	- 1	0	68	.183	0	2	0	0	0
2 0 2222		_		_	_	_		_					_	_		_		_				_			

### **#35 Brad Markey**

Junior, Pitcher 5-11, 185, R/R, Bel Air, Md.

Season Highs		Career Highs
9.0, vs. FSU (3/29)	IP	9.0, vs. FSU (3/29/13)
10, vs. Delaware (2/24)	Ks	10, vs. Delaware (2/24/13)
5, at Duke (3/15)	BBs	5, at Duke (3/15/13
11 (2x), last vs. FSU (3/29)	Hits	11 (2x), last vs. FSU (3/29/13
9, vs. Georgia Tech (3/9)	Runs	9, vs. Georgia Tech (3/9/13)
7, at Miami (3/22)	ERs	7, at Miami (3/22/13)
2, at Miami (3/22)	HBPs	2, at Miami (3/22/13)
1, at Duke (3/15)	WPs	1, at Duke (3/15/13

#### <u>Last week</u>

- Threw a complete game against No. 4 Florida State last Friday earning the win in 3-2 Tech victory, while striking out four Seminoles.

#### <u>Notable</u>

- Was a 35th-round 2012 MLB draft selection by the New York Mets.
- Last season at Santa Fe College, was 10-4 with a 1.33 ERA and 70 Ks in 95 innings earning Mid-Florida Conference Pitcher of the Year.
- In first Tech start, allowed one run on eight hits over seven innings with five strikeouts to earn the win versus Kent State (2/16).
- Struck out a career-high 10 in six innings versus Delaware (2/24).
- Pitched a complete-game against Notre Dame with seven strikeouts, but lost 3-0.
- Threw 8.1 innings in team's 2-1 win at Duke (3/15) with five strikeouts in a no-decision effort.

PITCH	IING	* (	ıt Georg	ia Tech																					
<u>Year</u>	ERA	W	L	App	GS	CG	SHO	CBO	SV	IP	H	R	ER	BB	SO	2B	3B	HR	BF	B/Avg	WP	HBP	BK	SFA	SHA
2011	5.06	0	0	6	0	0	0	1	0	5.1	9	3	3	1	4	1	0	0	23	.409	0	0	0	0	1
2013	3.71	3	2	7	7	2	0	0	0	51.0	57	26	21	- 11	39	5	2	3	220	.281	1	3	2	1	1_
TOTAL	3.83	3	2	13	7	2	0	1	0	56.1	66	29	24	12	43	6	2	3	243	.293	1	3	2	1	2

**Career Highs** 

same

same

same

same

### **#38 Matt Tulley**

Freshman, Pitcher 5-11, 200, R/R, Lowell, Mass.

ΙP

Ks

BBs

Hits

Runs

ERs

HBPs WPs

#### Last week

- Did not pitch.

#### Notable

- In four-year career for Lowell High, compiled a 20-2 mark with a 1.57 ERA in 140 innings pitched with 200 strikeouts.
- Named "Mr. Baseball" by ESPN Boston in 2012 after a season that included a 7-1 record with 90 strikeouts and a 1.46 ERA in 59 innings pitched.
- In first collegiate appearance, worked a full inning with a strikeout against Radford (2/27), while allowing a run on two hits.



PITCH	ING																								
<u>Year</u>	ERA	W	L	App	GS	CG	SHO	CBO	SV	IP	H	R	ER	BB	SO	2B	3B	HR	BF	B/Avq	WP	HBP	BK	SFA	SHA
2013	9.00	0	0	1	0	0	0	0	0	1.0	2	1	1	0	1	1	0	0	5	.400	0	0	0	0	0
TOTAL	9.00	0	0	- 1	0	0	0	0	0	1.0	2	1	1	0	- 1	- 1	0	0	5	.400	0	0	0	0	0

**Season Highs** 

1.0, vs. Radford (2/27)

1, vs. Radford (2/27)

2, vs. Radford (2/27)

1, vs. Radford (2/27)

1, vs. Radford (2/27)



## **#40 Tim Kelly**

Freshman, Pitcher 6-2, 203, R/R, Hampton, Va.

#### <u>Last week</u>

- Did not pitch.

#### <u>Notable</u>

Season Highs		Career Highs
0.2, vs. Radford (2/27)	IP	same (
•	Ks	-
3, vs. Radford (2/27)	BBs	same
2, vs. Radford (2/27)	Hits	same
5, vs. Radford (2/27)	Runs	same
5, vs. Radford (2/27)	ERs	same
•	HBPs	-
2. vs. Radford (2/27)	WPs	same

- Was named a first team all-state utility player in his junior year after helping York to the state semifinals.

- Was a second team all-district player as an outfielder three times.

- Struggled in first collegiate outing, allowing five earned runs on two hits and three walks versus Radford (2/27).



	<b>PITCH</b>	ING																								
	<u>Year</u>	ERA	W	L	App	GS	CG	SHO	CBO	SV	IP	H	R	ER	BB	SO	2B	3B	HR	BF	B/Avq	WP	HBP	BK	SFA	SHA
	2013	67.50	0	0	1	0	0	0	0	0	0.2	2	5	5	3	0	0	0	0	7	.500	2	0	0	0	0
1	TOTAL	67.50	0	0	1	0	0	0	0	0	0.2	2	5	5	3	0	0	0	0	7	.500	2	0	0	0	0

### #41 Matt Dauby

Freshman, Infield 6-1, 184, R/R, Carmel, Ind.

#### Last week

- Made start versus VCU Tuesday and had a double and scored a run.

#### <u>Notable</u>

**Season Highs Career Highs** 3 (2x), last vs. Radford (2/27) Hits same 5 (2x), last vs. Radford (2/27) **ABs** same 2 (2x), last vs. Tennessee (3/3) Runs same 1 (2x), last vs. VCU (4/2) 2Bs same 3Bs HRs 3, vs. Radford (2/27) RBI same 1 (4x), last vs. Liberty (3/19) **BBs** same

1, vs. Holy Cross (2/23)

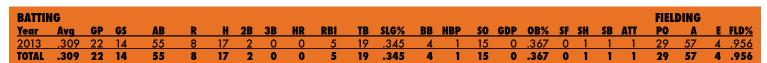
- In four-year high school career, helped Cathedral to a 104-9 overall record, three city championships and two state title game appearances.

- No. 1 ranked shortstop in Indiana by Prep Baseball Report in 2012.

- In opening weekend of 2013, posted seven hits in four games, with two runs scored and two RBI. Had a hit in each contest, including a three-hit effort at UNC Wilmington (2/16) with a double.

- Had three hits, three RBI and two runs versus Radford (2/27).

- At Irish Baseball Classic (3/1-3), had a two-hit game against both Rhode Island and Tennessee, while also scoring two runs against the Vols.



same





						CAR	EER						
Player	Avg	G-GS	AB	R	Н	2B	3B	HR	RBI	BB I	Hbp	SO	Sb-Att
5 Chad Pinder	.344	120-110	433	87	149	33	5	14	78	34	17	72	14-21
2 Mark Zagunis	.347	79-78	300	68	104	22	4	9	64	38	13	42	28-35
27 Tyler Horan	.315	112-93	359	84	113	25	6	22	80	39	16	75	11-17
20 Andrew Rash	.313	169-150	585	124	183	46	2	34	133	41	27	134	13-21
25 Sean Keselica	.293	54-41	164	27	48	7	1	3	26	17	2	42	2-6
32 Gary Schneider	.271	25-24	96	22	26	3	1	1	5	4	9	16	6-8
34 Brendon Hayden	.280	73-63	232	30	65	14	1	5	38	26	4	53	2-3
8 Alex Perez	.222	85-85	302	47	67	12	3	1	39	51	4	47	6-9
16 Ryan Burns	.375	5-1	8	2	3	0	0	0	2	0	0	2	0-0
4 Kyle Wernicki	.268	62-26	123	24	33	3	1	1	16	8	4	33	5-9
6 Logan Bible	.333	8-0	3	1	1	1	0	0	0	0	0	0	0-0
41 Matt Dauby	.309	22-14	55	8	17	2	0	0	5	4	1	15	1-1
33 Chad Morgan	.220	95-85	300	38	66	14	0	5	49	30	9	63	1-5
15 Phil Sciretta	.000	4-0	3	0	0	0	0	0	0	0	0	1	0-0
30 Andrew Mogg	.000	2-0	1	0	0	0	0	0	0	0	0	1	0-0
Totals	T												
Opponents													

							CAREI	ER					
Player	ERA	W-L	App	GS	CG	Sho	Sv	IP	Н	R	ER	BB	SO
13 Devin Burke	3.17	5-2	19	10	0	0	0	65.1	63	33	23	25	37
35 Brad Markey	3.71	3-2	7	7	2	0	0	51.0	57	26	21	11	39
32 Gary Schneider	0.00	0-0	1	0	0	0	0	1.0	1	0	0	1	0
34 Brendon Hayden	1.00	2-0	7	2	0	0	0	18.0	11	2	2	6	11
12 Jake Joyce	4.37	10-5	80	0	0	0	7	117.1	114	65	57	59	119
3 Clark Labitan	4.14	10-4	65	2	0	0	8	100.0	100	56	46	36	79
14 Joe Mantiply	4.29	16-15	54	38	1	0	0	245.2	275	138	117	74	191
28 Tanner McIntyre	3.00	10-0	29	4	0	0	0	57.0	48	23	19	26	52
11 Luis Collazo	4.05	0-0	5	0	0	0	0	6.2	5	3	3	6	7
25 Sean Keselica	4.35	2-0	13	3	0	0	0	31.0	38	17	15	15	17
24 Ricky Hodges	8.44	0-0	12	0	0	0	0	10.2	15	11	10	8	6
26 Eddie Campbell	5.92	6-4	35	12	0	0	1	86.2	86	66	57	55	82
38 Matt Tulley	9.00	0-0	1	0	0	0	0	1.0	2	1	1	0	1
29 Sean Kennedy	18.00	0-0	3	0	0	0	0	2.0	8	4	4	2	3
21 Colin O'Keefe	6.93	2-1	15	8	0	0	0	24.2	24	24	19	26	32
40 Tim Kelly	67.50	0-0	1	0	0	0	0	0.2	2	5	5	3	0
Totals	T												
Opponents													





# Virginia Tech Baseball Team Game-by-Game for Virginia Tech (as of Apr 03, 2013) Batting (All games)

Date	Opponent	ab	r	h	rbi	2b	3b	hr	tb	bb	ibb	sb	cs	hbp	sac	sf	gdp	k	ро	а	е	lob	avg
Feb 15	vs Kent State	36	10	9	9	2	0	2	17	7	0	2	1	4	0	0	0	8	27	14	3	10	.250
Feb 16	vs Kent State	36	8	13	7	3	1	1	21	2	0	0	0	2	1	0	1	2	27	14	1	9	.306
Feb 16	at UNC Wilmington	33	9	12	8	2	0	2	20	3	0	1	0	4	1	0	2	1	24	12	1	8	.324
Feb 17	at UNC Wilmington	37	7	9	5	1	0	0	10	7	0	4	2	1	0	0	0	11	27	10	2	11	.303
Feb 23	TEMPLE	33	3	8	3	2	0	0	10	2	0	1	1	2	0	0	0	4	27	13	1	7	.291
Feb 23	HOLY CROSS	34	7	10	6	0	0	2	16	3	0	3	0	1	0	0	0	5	27	17	1	7	.292
Feb 24	DELAWARE	34	13	16	12	2	0	1	21	5	2	0	1	3	0	1	1	6	27	9	1	6	.317
Feb 25	DELAWARE	28	5	8	4	1	0	0	9	4	0	0	1	1	1	0	1	7	27	13	3	5	.314
Feb 27	RADFORD	39	14	16	13	3	0	1	22	7	0	0	0	2	0	1	0	5	27	8	1	11	.326
Mar 01	vs Rhode Island	36	7	14	7	4	0	0	18	2	1	1	0	0	0	0	0	3	27	12	3	7	.332
Mar 01	vs Ohio	37	8	14	8	3	1	1	22	1	0	2	0	1	0	0	0	1	27	6	1	7	.337
Mar 02	vs Notre Dame	31	0	4	0	0	0	0	4	1	0	0	0	0	0	0	0	5	24	11	2	5	.321
Mar 03	vs Tennessee	37	7	11	7	1	1	0	14	3	0	2	0	0	2	0	0	3	27	12	1	8	.319
*Mar 08	GEORGIA TECH	31	1	4	1	1	0	0	5	4	0	1	0	1	0	0	0	10	27	8	0	8	.307
*Mar 09	GEORGIA TECH	35	9	11	7	2	0	1	16	1	0	2	1	2	2	1	0	5	27	18	2	5	.308
*Mar 10	GEORGIA TECH	35	6	12	6	1	0	1	16	3	0	1	0	2	0	0	0	2	27	17	0	10	.310
Mar 12	at Charlotte	34	6	7	5	2	0	2	15	6	0	0	0	1	0	1	0	10	27	12	1	9	.304
Mar 13	at Elon	31	3	4	1	1	0	0	5	5	0	3	0	1	1	0	0	8	24	8	1	8	.295
*Mar 15	at Duke	40	2	12	2	1	0	1	16	2	0	0	2	1	1	0	1	9	33	15	1	9	.295
*Mar 16	at Duke	39	14	16	13	1	2	0	21	9	0	0	1	2	0	2	1	5	27	12	1	11	.302
*Mar 17	at Duke	36	6	10	6	2	0	2	18	4	0	4	0	2	0	0	1	13	27	14	0	9	.301
Mar 19	LIBERTY	39	16	15	15	4	1	4	33	8	0	0	0	0	0	2	0	4	27	9	1	9	.305
*Mar 22	at Miami	39	9	11	8	2	0	0	13	3	0	0	0	0	0	0	0	9	24	7	2	6	.304
*Mar 23	at Miami	28	0	2	0	1	0	0	3	1	0	1	0	1	0	0	0	16	24	13	2	3	.296
*Mar 24	at Miami	43	8	11	7	4	0	1	18	1	0	1	1	0	0	0	0	6	30	15	3	6	.294
Mar 26	VMI	30	0	6	0	0	0	0	6	0	0	0	0	0	0	0	1	3	27	8	2	3	.291
*Mar 29	FLORIDA STATE	27	3	6	3	1	0	0	7	6	0	1	2	0	0	0	0	3	27	14	0	6	.289
*Mar 30	FLORIDA STATE	41	10	14	9	2	1	0	18	3	0	0	0	0	1	0	1	4	27	9	3	8	.291
*Mar 30	FLORIDA STATE	34	8	12	7	6	0	0	18	4	0	0	1	0	2	0	1	3	27	10	0	8	.293
Apr 02	VCU	35	11	12	9	3	0	3	24	3	1	1	1	0	1	0	0	7	27	17	0	4	.295
Totals		1048	210	309	188	58	7	25	456	110	4	31	15	34	13	8	11	178	804	357	40	223	.295





# Virginia Tech Baseball Team Game-by-Game for Virginia Tech (as of Apr 03, 2013) Pitching (All games)

Date	Opponent	ip	h	r	er	bb	so	2b	3b	hr	wp	bk	hbp	dp	ibb	score	w-l	sv	era
Feb 15	vs Kent State	9.0	14	9	6	4	3	0	0	1	0	0	1	1	0	10-9	1-0	1	6.00
Feb 16	vs Kent State	9.0	10	1	1	1	6	1	1	0	0	0	0	3	0	8-1	2-0	1	3.50
Feb 16	at UNC Wilmington	8.0	3	0	0	3	6	1	0	0	1	0	1	2	0	9-0	3-0	1	2.42
Feb 17	at UNC Wilmington	9.0	3	2	2	2	12	1	0	0	0	0	0	0	0	7-2	4-0	2	2.31
Feb 23	TEMPLE	9.0	11	7	7	3	6	1	0	0	1	0	0	0	1	3-7	4-1	2	3.27
Feb 23	HOLY CROSS	9.0	9	5	4	4	3	0	0	1	1	0	0	4	0	7-5	5-1	3	3.40
Feb 24	DELAWARE	9.0	13	4	4	4	13	2	0	1	0	0	1	1	0	13-4	6-1	3	3.48
Feb 25	DELAWARE	9.0	6	3	1	1	4	2	0	0	1	0	0	1	0	5-3	7-1	4	3.17
Feb 27	RADFORD	9.0	11	10	10	8	8	1	0	0	2	0	1	1	0	14-10	8-1	4	3.94
Mar 01	vs Rhode Island	9.0	10	3	2	6	3	1	0	0	1	0	0	1	0	7-3	9-1	4	3.74
Mar 01	vs Ohio	9.0	4	2	2	5	11	2	0	0	0	0	0	1	0	8-2	10-1	4	3.58
Mar 02	vs Notre Dame	8.0	5	3	2	0	7	0	0	1	0	0	1	0	0	0-3	10-2	4	3.48
Mar 03	vs Tennessee	9.0	8	3	2	0	5	2	0	0	0	0	2	0	0	7-3	11-2	5	3.37
*Mar 08	GEORGIA TECH	9.0	9	11	11	7	8	4	0	2	2	1	1	0	0	1-11	11-3	5	3.92
*Mar 09	GEORGIA TECH	9.0	18	14	.7	6	3	2	1	0	0	1	0	1	1	9-14	11-4	5	4.13
*Mar 10	GEORGIA TECH	9.0	7	2	2	2	1	1	0	0	0	0	0	2	0	6-2	12-4	5	3.99
Mar 12	at Charlotte	9.0	4	1	0	4	3	2	0	0	1	0	0	2	0	6-1	13-4	5	3.75
Mar 13	at Elon	8.0	11	4	4	2	7	0	0	1	0	1	0	1	0	3-4	13-5	5	3.79
*Mar 15	at Duke	11.0	7	1	1	6	8	0	0	0	1	0	0	1	0	2-1	14-5	5	3.60
*Mar 16	at Duke	9.0	11	7	6	3	7	2	0	3	0	0	0	1	0	14-7	15-5	5	3.72
*Mar 17	at Duke	9.0	9	2	2	0	7	2	1	0	0	0	0	0	0	6-2	16-5	6	3.64
Mar 19	LIBERTY	9.0	13	6	6	5	5	2	0	1	1	0	0	0	0	16-6	17-5	6	3.75
*Mar 22	at Miami	8.0	10	11	10	5	7	3	1	0	0	1	4	0	1	9-11	17-6	6	4.04
*Mar 23	at Miami	8.0	6	2	1	3	5	1	1	0	0	0	1	1	0	0-2	17-7	6	3.93
*Mar 24	at Miami	10.0	8	5	4	5	5	0	0	0	1	0	2	0	2	8-5	18-7	6	3.91
Mar 26	VMI	9.0	12	8	7	6	6	2	0	0	0	0	0	0	0	0-8	18-8	6	4.03
*Mar 29	FLORIDA STATE	9.0	11	2	2	1	4	2	0	1	0	0	0	4	0	3-2	19-8	6	3.96
*Mar 30	FLORIDA STATE	9.0	12	11	5	12	5	3	0	0	4	0	0	1	0	10-11	19-9	6	4.00
*Mar 30	FLORIDA STATE	9.0	8	1	1	3	8	2	0	0	0	0	2	0	0	8-1	20-9	7	3.89
Apr 02	VCU	9.0	12	5	5	5	6	3	0	1	0	0	2	1	0	11-5	21-9	7	3.93
Totals		268.0	275	145	117	116	182	45	5	13	17	4	19	30	5	210-145	21-9	7	3.93



# Virginia Tech (20-9) Baseball National Ranking Summary Thru Games 03/31/2013

Back to team selections Atlantic Coast - All Teams

Category	Rank	Actual	National Leader	Actual
Batting Average (297 ranked)	50	0.293	Georgia Tech	0.345
Scoring (297 ranked)	28	6.9	North Carolina	8.9
Runs (297 ranked)	21	199.0	Mercer	253.0
Hits (297 ranked)	17	297.0	North Florida	366.0
Doubles Per Game (297 ranked)	68	1.9	Delaware	2.69
Doubles (297 ranked)	41	55.0	Georgia St.	75.0
Triples Per Game (297 ranked)	121	0.24	Virginia	0.79
Triples (297 ranked)	92	7.0	Arizona Virginia	22.0 22.0
Home Runs Per Game (297 ranked)	22	0.76	Georgia Tech	1.07
Home Runs (297 ranked)	14	22.0	Mercer	32.0
Slugging Percentage (297 ranked)	36	0.426	Georgia Tech	0.513
Stolen Bases Per Game (297 ranked)	158	1.03	Wofford	3.17
Stolen Bases (297 ranked)	125	30.0	Wofford	92.0
Base on Balls (297 ranked)	84	107.0	Central Ark.	186.0
Sacrifice Bunts (297 ranked)	232	12.0	Delaware St.	44.0
Hit by Pitch (297 ranked)	66	34.0	Delaware St.	68.0
Sacrifice Flies (297 ranked)	191	8.0	VMI	28.0
Earned Run Average (297 ranked)	109	3.89	Arkansas	1.68
Strikeouts Per Nine Innings (297 ranked)	205	6.1	Arkansas St.	9.6
Hits Allowed Per Nine Innings (297 ranked)	132	9.14	Arkansas	6.1
Walks Allowed Per Nine Innings (297 ranked)	167	3.86	Cal St. Fullerton	1.6
Fielding Percentage (297 ranked)	129	0.965	Lamar	0.989
Double Plays Per Game (297 ranked)	30	1.0	BYU	1.48
Double Plays (297 ranked)	21	29.0	Mississippi St.	41.0
On Base Percentage (297 ranked)	59	0.377	Central Ark.	0.431
Strikeout-to-Walk Ratio (297 ranked)	197	1.59	Cal St. Fullerton	4.67
WL Pct (297 ranked)	45	0.69	North Carolina	0.962
WHIP (297 ranked)	149	1.44	Arkansas	1.01



Category	Player	Rank	Actual	National Leader	Actual
Batting Average (250 ranked)	Chad Pinder	71	0.389	Chad Prain, Ga.St.	0.487
Runs Per Game (150 ranked)	Mark Zagunis	53	1.03	Trea Turner, N.C.St	1.63
	Tyler Horan	106			
	Chad Pinder	106			
Runs (150 ranked)	Mark Zagunis	28		Kris Bryant, SDiego	41.0
	Tyler Horan Chad Pinder	82 82	26.0 26.0		
Hits (150 ranked)	Chad Pinder	15		Chad Prain, Ga.St.	58.0
Hits (150 ranked)	Tyler Horan	71	39.0	*	36.0
	Mark Zagunis	122	37.0		
Doubles Per Game (150 ranked)	Andrew Rash	41	0.41	Jeff Keller, Dart	0.69
Doubles (150 ranked)	Andrew Rash	12	12.0	Jimmy Yezzo, Dela.	17.0
,	Tyler Horan	92	9.0		
Triples Per Game (100 ranked)				Chad Carroll, JMU	0.27
Triples (100 ranked)	Tyler Horan	37	3.0	Chad Carroll, JMU	6.0
Home Runs Per Game (150 ranked)				Kris Bryant, SDiego	0.5
Home Runs (150 ranked)	Mark Zagunis	95	4.0	Kris Bryant, SDiego	14.0
Runs Batted In Per Game (150 ranked)	Andrew Rash	78	1.03	Mason Katz, LSU	1.75
	Mark Zagunis	79	1.0		
Runs Batted In (150 ranked)	Andrew Rash	32		Mason Katz, LSU	49.0
	Mark Zagunis	38	1		
Clugging Dercentage (OFO replied)	Chad Pinder	116			0.01
Slugging Percentage (250 ranked)	Mark Zagunis Tyler Horan	111 175	l	D.J. Peterson, N.Mex.	0.91
	Chad Pinder	228	1		
Total Bases (150 ranked)	Tyler Horan	41		Matt Oberste, Okla.	94.0
	Mark Zagunis	58			
	Chad Pinder	92	1		
	Andrew Rash	100			
On Base Percentage (150 ranked)	Chad Pinder	79	0.478	Mike Papi, Va.	0.58
Stolen Bases Per Game (150 ranked)				Ben McQuown, Cmpbll	1.11
Stolen Bases (150 ranked)	Mark Zagunis	95	10.0	Ben McQuown, Cmpbll	31.0
Base on Balls Per Game (150 ranked)				Kris Bryant, SDiego	1.21
Base on Balls (150 ranked)	Alex Perez	80		Pat Blair, WF	36.0
Hit By Pitch Per Game (150 ranked)	Gary Schneider	59		Troy Marrow, NCCtrl	0.71
Hit by Pitch (100 ranked)	Gary Schneider	34	1	Troy Marrow, NCCtrl	20.0
Toughout to Strike Out (150 replied)	Chad Pinder	66	8.0		26.2
Toughest to Strike Out (150 ranked)				Austin Anderson, Miss.	36.3
Sacrifice Bunts Per Game (150 ranked)				Alex Potts, Ark.St	0.52
Sacrifice Bunts (150 ranked)				Alex Potts, Ark.St	15.0
Sacrifice Flies (100 ranked)				Sean Dwyer, FlaGC Conrad Gregor, Vandy	7.0 7.0
				Ty Young, L'vill	7.0
Earned Run Average (250 ranked)	Devin Burke	228	2.61	Trey Masek, TxTech	0.23
Victories (100 ranked)	Devin Burke	28		Tyler Beede, Vandy	7.0
(100 raimed)	Boviii Bainto		0.0	Kyle McGowin, Sav.St	7.0
Saves (100 ranked)	Clark Labitan	45	5.0	Tyler Webb, S.Caro	11.0
Strikeouts Per Nine Innings (150 ranked)				Carlos Rodon, N.C.St	15.05
Strikeouts (150 ranked)	Brad Markey	134	39.0	Carlos Rodon, N.C.St	73.0
Hits Allowed Per Nine Innings (150 ranked)	<u> </u>			Zac Favre, UCF	4.2
Walks Allowed Per Nine Innings (150 ranked)				Nolan Belcher, S.Caro	0.17
Strikeout-to-Walk Ratio (150 ranked)				Nolan Belcher, S.Caro	51.0
WHIP (150 ranked)				Thomas Eshelman, CSFull	0.56
Complete Games (50 ranked)	Brad Markey	22	2.0	Kerry Doane, E.Tenn	5.0
Games Started (75 ranked)	Devin Burke	17		Allen Belue, AlaA&M	9.0
	Brad Markey	17		Marck Paliotto, Ohio	9.0



# Virginia Tech Baseball Conference statistics for Virginia Tech (as of Apr 03, 2013) (ACC games only Sorted by Batting avg)

Record: 7-5 Home: 3-3 Away: 4-2 ACC: 7-5

Player	avg	gp-gs	ab	r	h	2b	3b	hr	rbi	tb	slg%	bb	hp	so g	gdp	ob%	sf	sh	sb-att	ро	а	е	fld%
27 Tyler Horan	.353	12-12	51	14	18	5	2	1	6	30	.588	4	1	10	1	.411	0	0	1-2	20	0	2	.909
5 Chad Pinder	.321	12-12	53	10	17	3	0	0	8	20	.377	3	1	5	1	.362	1	0	3-4	9	33	1	.977
32 Gary Schneider	.304	11-11	46	8	14	2	0	0	2	16	.348	2	2	7	1	.360	0	2	2-3	31	1	1	.970
25 Sean Keselica	.279	12-11	43	6	12	3	0	0	6	15	.349	4	1	11	0	.354	0	3	0-2	110	6	2	.983
20 Andrew Rash	.265	12-12	49	9	13	6	0	1	10	22	.449	3	2	12	0	.333	0	0	1-2	28	0	2	.933
2 Mark Zagunis	.262	12-12	42	12	11	1	1	1	9	17	.405	9	2	8	0	.407	1	0	2-2	40	5	1	.978
34 Brendon Hayden	.256	12-12	39	4	10	2	0	2	12	18	.462	7	0	10	0	.370	0	1	1-1	27	40	2	.971
8 Alex Perez	.244	12-12	45	5	11	1	0	1	7	15	.333	5	0	7	2	.320	0	0	1-1	22	39	3	.953
16 Ryan Burns	1.000	2-0	1	1	1	0	0	0	1	1	1.000	0	0	0	0	1.000	0	0	0-0	0	0	0	.000
33 Chad Morgan	.259	9-8	27	3	7	1	0	0	5	8	.296	2	2	7	0	.344	1	0	0-1	29	3	0	1.000
4 Kyle Wernicki	.250	9-5	24	3	6	0	0	0	3	6	.250	2	0	4	0	.308	0	0	0-1	4	0	0	1.000
41 Matt Dauby	.167	6-1	6	0	1	0	0	0	0	1	.167	0	0	3	0	.167	0	0	0-0	5	6	0	1.000
15 Phil Sciretta	.000	1-0	1	0	0	0	0	0	0	0	.000	0	0	1	0	.000	0	0	0-0	0	0	0	.000
6 Logan Bible	.000	4-0	1	1	0	0	0	0	0	0	.000	0	0	0	0	.000	0	0	0-0	0	0	0	.000
Totals	.283	12	428	76	121	24	3	6	69	169	.395	41	11	85	5	.358	3	6	11-19	327	152	14	.972
Opponents	.272	12	427	69	116	22	4	6	64	164	.384	53	10	68	9	.363	3	6	11-15	324	135	18	.962

LOB - Team (89), Opp (104). DPs turned - Team (11), Opp (8). CI - Team (1), Zagunis, M 1. IBB - Team (0), Opp (4). Picked off - Keselica, S 1, Schneider, G 1, Perez, A 1.

#### (ACC games only Sorted by Earned run avg)

Player	era	w-l	app gs	cg	sho	sv	ip	h	r	er	bb	so	2b	3b	hr	b/avg	wp	hp	bk s	sfa s	sha
14 Joe Mantiply	2.04	2-0	4 3	0	0/0	0	17.2	18	5	4	4	13	1	1	0	.265	0	1	0	0	1
13 Devin Burke	3.68	2-1	4 4	0	0/0	0	22.0	26	16	9	10	9	6	1	2	.286	1	1	0	0	1
35 Brad Markey	4.80	1-1	4 4	1	0/0	0	30.0	35	20	16	10	17	3	2	1	.297	1	2	2	1	1
3 Clark Labitan	3.38	0-1	6 0	0	0/0	2	10.2	9	4	4	4	9	3	0	0	.220	0	1	0	0	1
24 Ricky Hodges	3.38	0-0	2 (	0	0/0	0	2.2	4	2	1	1	2	1	0	0	.333	0	0	0	0	0
28 Tanner McIntyre	4.05	1-0	5 0	0	0/0	0	6.2	3	3	3	4	4	1	0	1	.136	0	0	0	0	1
12 Jake Joyce	6.14	1-0	4 0	0	0/0	0	7.1	7	5	5	9	5	1	0	0	.259	3	2	0	0	1
25 Sean Keselica	6.75	0-0	3 (	0	0/0	0	2.2	3	2	2	1	2	2	0	0	.250	0	0	0	0	0
26 Eddie Campbell	10.29	0-2	2 1	0	0/0	0	7.0	8	8	8	7	4	2	0	2	.296	3	0	0	1	0
11 Luis Collazo	10.80	0-0	2 (	0	0/0	0	1.2	1	2	2	3	1	1	0	0	.200	0	2	0	1	0
21 Colin O'Keefe	27.00	0-0	1 (	0	0/0	0	0.2	2	2	2	0	2	1	0	0	.500	0	1	1	0	0
Totals	4.29	7-5	12 12	1	0/0	2	109.0	116	69	52	53	68	22	4	6	.272	8	10	3	3	6
Opponents	4.83	5-7	12 12	1	1/0	2	108.0	121	76	58	41	85	24	3	6	.283	4	11	0	3	6

PB - Team (0), Opp (1). Pickoffs - Team (1), Markey, B 1, Opp (3). SBA/ATT - Zagunis, M (8-9), Markey, B (3-5), Morgan, C (3-4), Mantiply, J (1-3), Collazo, L (2-2), Burke, D (2-2), Labitan, C (1-1), Campbell, E (1-1), Joyce, J (1-1).





#### Virginia Tech Baseball Game Results for Virginia Tech (as of Apr 03, 2013) (All games)

Date	Opponent		Score	Inns	Overall	ACC	Pitcher of record	Attend	Time
Feb 15, 2013	vs Kent State	W	10-9	9	1-0-0	0-0-0	Joyce, J (W 1-0)	351	3:10
Feb 16, 2013	vs Kent State	W	8-1	9	2-0-0	0-0-0	Markey, B (W 1-0)	519	2:07
Feb 16, 2013	at UNC Wilmington	W	9-0	8	3-0-0	0-0-0	Burke, D (W 1-0)	1038	2:21
Feb 17, 2013	at UNC Wilmington	W	7-2	9	4-0-0	0-0-0	McIntyre, T (W 1-0)	1002	2:37
Feb 23, 2013	TEMPLE	L	3-7	9	4-1-0	0-0-0	Joyce, J (L 1-1)	251	2:20
Feb 23, 2013	HOLY CROSS	W	7-5	9	5-1-0	0-0-0	Hayden, B (W 1-0)	1063	2:34
Feb 24, 2013	DELAWARE	W	13-4	9	6-1-0	0-0-0	Markey, B (W 2-0)	279	2:48
Feb 25, 2013	DELAWARE	W	5-3	9	7-1-0	0-0-0	Burke, D (W 2-0)	236	2:02
Feb 27, 2013	RADFORD	W	14-10	9	8-1-0	0-0-0	Keselica, S (W 1-0)	361	3:10
Mar 01, 2013	vs Rhode Island	W	7-3	9	9-1-0	0-0-0	Joyce, J (W 2-1)	227	2:46
Mar 01, 2013	vs Ohio	W	8-2	9	10-1-0	0-0-0	Campbell, E (W 1-0)	193	2:09
Mar 02, 2013	vs #22 Notre Dame	L	0-3	9	10-2-0	0-0-0	Markey, B (L 2-1)	477	1:52
Mar 03, 2013	vs Tennessee	W	7-3	9	11-2-0	0-0-0	Burke, D (W 3-0)	376	2:31
* Mar 08, 2013	#14 GEORGIA TECH	L	1-11	9	11-3-0	0-1-0	Campbell, E (L 1-1)	312	2:44
* Mar 09, 2013	#14 GEORGIA TECH	L	9-14	9	11-4-0	0-2-0	Labitan, C (L 0-1)	1217	2:55
* Mar 10, 2013	#14 GEORGIA TECH	W	6-2	9	12-4-0	1-2-0	Burke, D (W 4-0)	1142	2:32
Mar 12, 2013	at Charlotte	W	6-1	9	13-4-0	1-2-0	McIntyre, T (W 2-0)	1203	2:09
Mar 13, 2013	at Elon	L	3-4	9	13-5-0	1-2-0	Campbell, E (L 1-2)	201	2:24
* Mar 15, 2013	at Duke	W	2-1	(11)	14-5-0	2-2-0	Joyce, J (W 3-1)	157	3:20
* Mar 16, 2013	at Duke	W	14-7	9	15-5-0	3-2-0	Burke, D (W 5-0)	232	3:11
* Mar 17, 2013	at Duke	W	6-2	9	16-5-0	4-2-0	Mantiply, J (W 1-0)	253	2:37
Mar 19, 2013	LIBERTY	W	16-6	9	17-5-0	4-2-0	Keselica, S (W 2-0)	129	2:52
* Mar 22, 2013	at Miami	L	9-11	9	17-6-0	4-3-0	Markey, B (L 2-2)	2428	2:59
* Mar 23, 2013	at Miami	L	0-2	9	17-7-0	4-4-0	Burke, D (L 5-1)	3315	2:24
* Mar 24, 2013	at Miami	W	8-5	(10)	18-7-0	5-4-0	McIntyre, T (W 3-0)	2576	3:25
Mar 26, 2013	VMI	L	0-8	9	18-8-0	5-4-0	O'Keefe, C (L 0-1)	158	2:11
* Mar 29, 2013	#4 FLORIDA STATE	W	3-2	9	19-8-0	6-4-0	Markey, B (W 3-2)	1141	2:14
* Mar 30, 2013	#4 FLORIDA STATE-1	L	10-11	9	19-9-0	6-5-0	Campbell, E (L 1-3)	3389	3:14
* Mar 30, 2013	#4 FLORIDA STATE-2	W	8-1	9	20-9-0	7-5-0	Mantiply, J (W 2-0)	682	2:40
Apr 02, 2013	VCU	W	11-5	9	21-9-0	7-5-0	Joyce, J (W 4-1)	1042	2:52

() extra inning game



# Virginia Tech Baseball Overall Statistics for Virginia Tech (as of Apr 03, 2013) (All games Sorted by Batting avg)

Record: 21-9 Home: 9-5 Away: 7-3 Neutral: 5-1 ACC: 7-5

Player	avg	gp-gs	ab	r	h	2b	3b	hr	rbi	tb	slg%	bb	hp	so :	gdp	ob%	sf	sh	sb-att	ро	а	е	fld%
5 Chad Pinder	.402	30-30	117	30	47	8	0	4	27	67	.573	13	8	11	1	.489	1	0	4-5	21	69	3	.968
2 Mark Zagunis	.351	30-30	111	33	39	9	2	4	30	64	.577	17	4	17	1	.448	2	0	11-13	102	9	2	.982
27 Tyler Horan	.333	30-30	123	27	41	10	3	4	27	69	.561	10	2	18	1	.390	1	0	1-4	38	1	2	.951
20 Andrew Rash	.316	30-30	117	19	37	12	0	3	30	58	.496	9	5	23	2	.386	1	0	2-4	71	1	5	.935
25 Sean Keselica	.303	27-25	99	18	30	4	1	3	20	45	.455	8	1	21	0	.361	0	4	1-3	182	14	4	.980
32 Gary Schneider	.271	25-24	96	22	26	3	1	1	5	34	.354	4	9	16	1	.355	1	4	6-8	77	2	3	.963
34 Brendon Hayden	.208	30-30	101	14	21	4	0	3	17	34	.337	15	2	24	1	.319	1	1	1-1	117	54	4	.977
8 Alex Perez	.183	30-30	115	19	21	3	0	1	12	27	.235	19	0	14	3	.299	0	2	2-3	48	101	11	.931
16 Ryan Burns	.375	5-1	8	2	3	0	0	0	2	3	.375	0	0	2	0	.375	0	0	0-0	2	2	0	1.000
4 Kyle Wernicki	.333	19-8	36	10	12	0	0	1	5	15	.417	6	0	6	0	.429	0	0	1-2	13	0	1	.929
6 Logan Bible	.333	8-0	3	1	1	1	0	0	0	2	.667	0	0	0	0	.333	0	0	0-0	3	0	0	1.000
41 Matt Dauby	.309	22-14	55	8	17	2	0	0	5	19	.345	4	1	15	0	.367	0	1	1-1	29	57	4	.956
33 Chad Morgan	.222	20-18	63	7	14	2	0	1	8	19	.302	5	2	9	1	.296	1	1	1-2	83	11	0	1.000
15 Phil Sciretta	.000	4-0	3	0	0	0	0	0	0	0	.000	0	0	1	0	.000	0	0	0-0	4	0	0	1.000
30 Andrew Mogg	.000	2-0	1	0	0	0	0	0	0	0	.000	0	0	1	0	.000	0	0	0-0	5	0	0	1.000
Totals	.295	30	1048	210	309	58	7	25	188	456	.435	110	34	178	11	.378	8	13	31-46	804	357	40	.967
Opponents	.262	30	1049	145	275	45	5	13	131	369	.352	116	19	182	26	.345	6	12	25-31	780	308	41	.964

LOB - Team (223), Opp (254). DPs turned - Team (30), Opp (18). CI - Team (1), Zagunis, M 1. IBB - Team (4), Zagunis, M 1, Perez, A 1, Pinder, C 1, Dauby, M 1, Opp (5). Picked off - Keselica, S 1, Zagunis, M 1, Perez, A 1, Schneider, G 1.

#### (All games Sorted by Earned run avg)

Player	era	w-l	app gs	cg	sho	sv	ip	h	r	er	bb	so	2b	3b	hr l	b/avg	wp	hp	bk s	sfa s	sha
13 Devin Burke	2.61	5-1	7 7	0	0/1	0	41.1	39	22	12	13	20	11	1	2	.241	3	4	0	0	2
35 Brad Markey	3.71	3-2	7 7	2	0/0	0	51.0	57	26	21	11	39	5	2	3	.281	1	3	2	1	1
32 Gary Schneider	0.00	0-0	1 0	0	0/0	0	1.0	1	0	0	1	0	0	0	0	.333	0	0	0	0	0
34 Brendon Hayden	1.93	1-0	4 1	0	0/0	0	9.1	7	2	2	5	2	3	1	0	.219	0	1	0	0	0
12 Jake Joyce	2.45	4-1	13 0	0	0/0	2	29.1	28	11	8	14	20	3	0	0	.248	3	4	0	0	1
3 Clark Labitan	2.66	0-1	14 0	0	0/0	5	20.1	14	6	6	9	16	3	0	1	.197	0	1	1	0	2
14 Joe Mantiply	3.32	2-0	5 4	0	0/0	0	21.2	27	10	8	5	14	1	1	0	.303	0	1	0	0	1
28 Tanner McIntyre	3.81	3-0	9 4	0	0/0	0	26.0	21	13	11	14	18	3	0	2	.214	3	0	0	0	2
11 Luis Collazo	4.05	0-0	5 0	0	0/0	0	6.2	5	3	3	6	7	1	0	1	.200	0	2	0	1	0
25 Sean Keselica	4.88	2-0	9 3	0	0/1	0	27.2	35	16	15	12	16	6	0	1	.307	1	1	0	2	1
24 Ricky Hodges	6.23	0-0	4 0	0	0/0	0	4.1	6	4	3	2	3	2	0	0	.316	0	0	0	0	0
26 Eddie Campbell	6.26	1-3	7 3	0	0/0	0	23.0	19	16	16	14	19	4	0	3	.226	4	0	0	2	2
38 Matt Tulley	9.00	0-0	1 0	0	0/0	0	1.0	2	1	1	0	1	1	0	0	.400	0	0	0	0	0
29 Sean Kennedy	18.00	0-0	3 0	0	0/0	0	2.0	8	4	4	2	3	1	0	0	.571	0	1	0	0	0
21 Colin O'Keefe	20.25	0-1	3 1	0	0/0	0	2.2	4	6	6	5	4	1	0	0	.308	0	1	1	0	0
40 Tim Kelly	67.50	0-0	1 0	0	0/0	0	0.2	2	5	5	3	0	0	0	0	.500	2	0	0	0	0
Totals	3.93	21-9	30 30	2	1/1	7	268.0	275	145	117	116	182	45	5	13	.262	17	19	4	6	12
Opponents	5.75	9-21	30 30	3	3/0	3	260.0	309	210	166	110	178	58	7	25	.295	17	34	1	8	13

PB - Team (2), Zagunis, M 1, Morgan, C 1, Opp (12). Pickoffs - Team (4), McIntyre, T 1, Markey, B 1, Morgan, C 1, Hayden, B 1, Opp (4). SBA/ATT - Morgan, C (13-16), Zagunis, M (12-13), Keselica, S (6-7), Markey, B (3-5), Burke, D (4-5), Mantiply, J (2-4), Campbell, E (3-3), Labitan, C (2-2), Collazo, L (2-2), McIntyre, T (2-2), Joyce, J (1-1).