	<u>Record</u>	<u>Home</u>	<u>Away</u>	<u>Neutral</u>	<u>Streak</u>
Overall	18-9	8-3	6-5	4-1	W1
ACC	2-7	0-3	2-4	0-0	L4
Non-conf.	16-2	8-0	4-1	4-1	W11

2012 SCHEDULE

<u>FEBRUARY</u>		
Fri. 17	vs. Bradley%	W 6-4
	at Kennesaw State%	W 3-2
Sat. 18	vs. Bradley%	W 11-1
Sun. 19	at Kennesaw State%	3-6 L
Fri. 24		W 7-4
	vs. West Virginia#	
Sat. 25	at Coastal Carolina#	W 3-1
	vs. George Mason#	1-7 L
Sun. 26	vs. Iowa#	W 4-3
Tue. 28	at High Point	W 10-6
MARCH	0	
Sat. 3	Yale	W 15-3
	Yale	W 12-2
Sun. 4	Yale	W 6-5
3011. 4		
- · o	Yale	
Fri. 9	at #27 Virginia*	W 10-8 (11)
Sat. 10	at #27 Virginia*	3-4 L
Sun. 11	at #27 Virginia*	5-6 L
Tue. 13	Radford	W 7-3
Wed. 14	Wagner	W 14-2
Fri. 16	at #14 Georgia Tech*	
Sat. 17	at #14 Georgia Tech*	
Sun. 18	at #14 Georgia Tech*	
Tue. 20	Cornell	W 9-6
-		
Wed. 21	Cornell	W 5-4
Fri. 23	Duke*	3-5 L
Sat. 24	Duke*	0-13 L
Sun. 25	Duke*	3-5 L
Tue. 27	at James Madison	W 6-4
Fri. 30	at #4 Florida State*	6 p.m.
Sat. 31	at #4 Florida State*	6 p.m.
APRIL		o p.m.
AFRIL		
<u> </u>	at # 1 Elanialas Stata *	1
Sun. 1	at #4 Florida State*	1 p.m.
Tue. 3	Wofford	5:30 p.m.
Tue. 3 Wed. 4	Wofford Wofford	5:30 p.m. 5:30 p.m.
Tue. 3	Wofford Wofford Boston College*	5:30 p.m. 5:30 p.m. 5:30 p.m.
Tue. 3 Wed. 4	Wofford Wofford Boston College* Boston College*	5:30 p.m. 5:30 p.m.
Tue. 3 Wed. 4 Fri. 6	Wofford Wofford Boston College*	5:30 p.m. 5:30 p.m. 5:30 p.m.
Tue. 3 Wed. 4 Fri. 6 Sat. 7	Wofford Wofford Boston College* Boston College*	5:30 p.m. 5:30 p.m. 5:30 p.m. 1 p.m.
Tue. 3 Wed. 4 Fri. 6 Sat. 7 Sun. 8	Wofford Wofford Boston College* Boston College* Boston College*	5:30 p.m. 5:30 p.m. 5:30 p.m. 1 p.m. 1 p.m. 6 p.m.
Tue. 3 Wed. 4 Fri. 6 Sat. 7 Sun. 8 Tue. 10 Fri. 13	Wofford Wofford Boston College* Boston College* at Radford Miami*	5:30 p.m. 5:30 p.m. 5:30 p.m. 1 p.m. 1 p.m. 6 p.m. 5:30 p.m.
Tue. 3 Wed. 4 Fri. 6 Sat. 7 Sun. 8 Tue. 10 Fri. 13 Sat. 14	Wofford Wofford Boston College* Boston College* at Radford Miami* Miami*	5:30 p.m. 5:30 p.m. 5:30 p.m. 1 p.m. 1 p.m. 6 p.m. 5:30 p.m. 2 p.m.
Tue. 3 Wed. 4 Fri. 6 Sat. 7 Sun. 8 Tue. 10 Fri. 13 Sat. 14 Sun. 15	Wofford Wofford Boston College* Boston College* at Radford Miami* Miami* Miami*	5:30 p.m. 5:30 p.m. 5:30 p.m. 1 p.m. 1 p.m. 6 p.m. 5:30 p.m. 2 p.m. Noon
Tue. 3 Wed. 4 Fri. 6 Sat. 7 Sun. 8 Tue. 10 Fri. 13 Sat. 14 Sun. 15 Tue. 17	Wofford Wofford Boston College* Boston College* at Radford Miami* Miami* Miami* Coastal Carolina	5:30 p.m. 5:30 p.m. 5:30 p.m. 1 p.m. 1 p.m. 6 p.m. 5:30 p.m. 2 p.m. Noon 5:30 p.m.
Tue. 3 Wed. 4 Fri. 6 Sat. 7 Sun. 8 Tue. 10 Fri. 13 Sat. 14 Sun. 15 Tue. 17 Fri. 20	Wofford Wofford Boston College* Boston College* at Radford Miami* Miami* Coastal Carolina at Wake Forest*	5:30 p.m. 5:30 p.m. 5:30 p.m. 1 p.m. 1 p.m. 6 p.m. 5:30 p.m. 2 p.m. Noon 5:30 p.m. 6 p.m.
Tue. 3 Wed. 4 Fri. 6 Sat. 7 Sun. 8 Tue. 10 Fri. 13 Sat. 14 Sun. 15 Tue. 17 Fri. 20 Sat. 21	Wofford Wofford Boston College* Boston College* at Radford Miami* Miami* Coastal Carolina at Wake Forest* at Wake Forest*	5:30 p.m. 5:30 p.m. 5:30 p.m. 1 p.m. 6 p.m. 5:30 p.m. 2 p.m. Noon 5:30 p.m. 6 p.m. 4 p.m.
Tue. 3 Wed. 4 Fri. 6 Sat. 7 Sun. 8 Tue. 10 Fri. 13 Sat. 14 Sun. 15 Tue. 17 Fri. 20 Sat. 21 Sun. 22	Wofford Wofford Boston College* Boston College* at Radford Miami* Miami* Coastal Carolina at Wake Forest* at Wake Forest* at Wake Forest*	5:30 p.m. 5:30 p.m. 5:30 p.m. 1 p.m. 1 p.m. 6 p.m. 5:30 p.m. 2 p.m. Noon 5:30 p.m. 6 p.m. 4 p.m. 1 p.m.
Tue. 3 Wed. 4 Fri. 6 Sat. 7 Sun. 8 Tue. 10 Fri. 13 Sat. 14 Sun. 15 Tue. 17 Fri. 20 Sat. 21 Sun. 22 Tue. 24	Wofford Wofford Boston College* Boston College* at Radford Miami* Miami* Coastal Carolina at Wake Forest* at Wake Forest* at Wake Forest* Davidson	5:30 p.m. 5:30 p.m. 5:30 p.m. 1 p.m. 6 p.m. 5:30 p.m. 2 p.m. Noon 5:30 p.m. 6 p.m. 4 p.m. 1 p.m. 5:30 p.m.
Tue. 3 Wed. 4 Fri. 6 Sat. 7 Sun. 8 Tue. 10 Fri. 13 Sat. 14 Sun. 15 Tue. 17 Fri. 20 Sat. 21 Sun. 22	Wofford Wofford Boston College* Boston College* at Radford Miami* Miami* Coastal Carolina at Wake Forest* at Wake Forest* at Wake Forest* Davidson	5:30 p.m. 5:30 p.m. 5:30 p.m. 1 p.m. 1 p.m. 6 p.m. 5:30 p.m. 2 p.m. Noon 5:30 p.m. 6 p.m. 4 p.m. 1 p.m.
Tue. 3 Wed. 4 Fri. 6 Sat. 7 Sun. 8 Tue. 10 Fri. 13 Sat. 14 Sun. 15 Tue. 17 Fri. 20 Sat. 21 Sun. 22 Tue. 24	Wofford Wofford Boston College* Boston College* at Radford Miami* Miami* Coastal Carolina at Wake Forest* at Wake Forest* at Wake Forest* Davidson Maryland* Maryland*	5:30 p.m. 5:30 p.m. 5:30 p.m. 1 p.m. 6 p.m. 5:30 p.m. 2 p.m. Noon 5:30 p.m. 6 p.m. 4 p.m. 1 p.m. 5:30 p.m.
Tue. 3 Wed. 4 Fri. 6 Sat. 7 Sun. 8 Tue. 10 Fri. 13 Sat. 14 Sun. 15 Tue. 17 Fri. 20 Sat. 21 Sun. 22 Tue. 24 Fri. 27	Wofford Wofford Boston College* Boston College* at Radford Miami* Miami* Coastal Carolina at Wake Forest* at Wake Forest* at Wake Forest* Davidson Maryland*	5:30 p.m. 5:30 p.m. 5:30 p.m. 1 p.m. 1 p.m. 6 p.m. 5:30 p.m. 7:30 p.m. 6 p.m. 4 p.m. 1 p.m. 5:30 p.m. 5:30 p.m. 5:30 p.m.
Tue. 3 Wed. 4 Fri. 6 Sat. 7 Sun. 8 Tue. 10 Fri. 13 Sat. 14 Sun. 15 Tue. 17 Fri. 20 Sat. 21 Sun. 22 Tue. 24 Fri. 27 Sat. 28	Wofford Wofford Boston College* Boston College* at Radford Miami* Miami* Coastal Carolina at Wake Forest* at Wake Forest* at Wake Forest* Davidson Maryland* Maryland*	5:30 p.m. 5:30 p.m. 5:30 p.m. 1 p.m. 1 p.m. 6 p.m. 5:30 p.m. 2 p.m. Noon 5:30 p.m. 6 p.m. 4 p.m. 1 p.m. 5:30 p.m. 5:30 p.m. 5:30 p.m. 2 p.m.
Tue. 3 Wed. 4 Fri. 6 Sat. 7 Sun. 8 Tue. 10 Fri. 13 Sat. 14 Sun. 15 Tue. 17 Fri. 20 Sat. 21 Sun. 22 Tue. 24 Fri. 27 Sat. 28 Sun. 29 <u>MAY</u>	Wofford Wofford Boston College* Boston College* at Radford Miami* Miami* Coastal Carolina at Wake Forest* at Wake Forest* at Wake Forest* Davidson Maryland* Maryland*	5:30 p.m. 5:30 p.m. 5:30 p.m. 1 p.m. 6 p.m. 5:30 p.m. 2 p.m. Noon 5:30 p.m. 6 p.m. 4 p.m. 1 p.m. 5:30 p.m. 5:30 p.m. 5:30 p.m. 2 p.m. 1 p.m.
Tue. 3 Wed. 4 Fri. 6 Sat. 7 Sun. 8 Tue. 10 Fri. 13 Sat. 14 Sun. 15 Tue. 17 Fri. 20 Sat. 21 Sun. 22 Tue. 24 Fri. 27 Sat. 28 Sun. 29 <u>MAY</u> Tue. 1	Wofford Wofford Boston College* Boston College* at Radford Miami* Miami* Coastal Carolina at Wake Forest* at Wake Forest* at Wake Forest* Davidson Maryland* Maryland* Maryland*	5:30 p.m. 5:30 p.m. 5:30 p.m. 1 p.m. 6 p.m. 5:30 p.m. 2 p.m. Noon 5:30 p.m. 6 p.m. 1 p.m. 5:30 p.m. 5:30 p.m. 2 p.m. 1 p.m. 1 p.m.
Tue. 3 Wed. 4 Fri. 6 Sat. 7 Sun. 8 Tue. 10 Fri. 13 Sat. 14 Sun. 15 Tue. 17 Fri. 20 Sat. 21 Sun. 22 Tue. 24 Fri. 27 Sat. 28 Sun. 29 <u>MAY</u> Tue. 1 Wed. 2	Wofford Wofford Boston College* Boston College* at Radford Miami* Miami* Coastal Carolina at Wake Forest* at Wake Forest* at Wake Forest* Davidson Maryland* Maryland* Maryland* Maryland*	5:30 p.m. 5:30 p.m. 5:30 p.m. 1 p.m. 6 p.m. 5:30 p.m. 2 p.m. Noon 5:30 p.m. 6 p.m. 4 p.m. 1 p.m. 5:30 p.m. 2 p.m. 1 p.m. 5:30 p.m. 5:30 p.m. 5:30 p.m. 5:30 p.m.
Tue. 3 Wed. 4 Fri. 6 Sat. 7 Sun. 8 Tue. 10 Fri. 13 Sat. 14 Sun. 15 Tue. 17 Fri. 20 Sat. 21 Sun. 22 Tue. 24 Fri. 27 Sat. 28 Sun. 29 <u>MAY</u> Tue. 1 Wed. 2 Fri. 11	Wofford Wofford Boston College* Boston College* at Radford Miami* Miami* Coastal Carolina at Wake Forest* at Wake Forest* at Wake Forest* Davidson Maryland* Maryland* Maryland* Maryland* N.C. A&T VMI NC State*	5:30 p.m. 5:30 p.m. 1 p.m. 1 p.m. 6 p.m. 5:30 p.m. 2 p.m. Noon 5:30 p.m. 4 p.m. 1 p.m. 5:30 p.m. 5:30 p.m. 2 p.m. 1 p.m. 5:30 p.m. 5:30 p.m. 5:30 p.m. 5:30 p.m. 5:30 p.m. 5:30 p.m. 5:30 p.m. 5:30 p.m.
Tue. 3 Wed. 4 Fri. 6 Sat. 7 Sun. 8 Tue. 10 Fri. 13 Sat. 14 Sun. 15 Tue. 17 Fri. 20 Sat. 21 Sun. 22 Tue. 24 Fri. 27 Sat. 28 Sun. 29 <u>MAY</u> Tue. 1 Wed. 2 Fri. 11 Sat. 12	Wofford Wofford Boston College* Boston College* at Radford Miami* Miami* Coastal Carolina at Wake Forest* at Wake Forest* at Wake Forest* Davidson Maryland* Maryland* Maryland* Maryland* N.C. A&T VMI NC State* NC State*	5:30 p.m. 5:30 p.m. 1 p.m. 1 p.m. 6 p.m. 2 p.m. Noon 5:30 p.m. 4 p.m. 1 p.m. 5:30 p.m. 5:30 p.m. 5:30 p.m. 5:30 p.m. 1 p.m. 5:30 p.m. 2 p.m. 1 p.m. 5:30 p.m. 2 p.m. 1 p.m. 5:30 p.m. 2 p.m. 1 p.m.
Tue. 3 Wed. 4 Fri. 6 Sat. 7 Sun. 8 Tue. 10 Fri. 13 Sat. 14 Sun. 15 Tue. 17 Fri. 20 Sat. 21 Sun. 22 Tue. 24 Fri. 27 Sat. 28 Sun. 29 <u>MAY</u> Tue. 1 Wed. 2 Fri. 11 Sat. 12 Sun. 13	Wofford Wofford Boston College* Boston College* at Radford Miami* Miami* Coastal Carolina at Wake Forest* at Wake Forest* at Wake Forest* Davidson Maryland* Maryland* Maryland* Maryland* N.C. A&T VMI NC State* NC State* NC State*	5:30 p.m. 5:30 p.m. 1 p.m. 1 p.m. 6 p.m. 2 p.m. 2 p.m. Noon 5:30 p.m. 6 p.m. 4 p.m. 1 p.m. 5:30 p.m. 5:30 p.m. 2 p.m. 1 p.m. 5:30 p.m. 2 p.m. 1 p.m. 5:30 p.m. 2 p.m. 1 p.m. 5:30 p.m. 1 p.m. 5:30 p.m. 1 p.m. 1 p.m. 5:30 p.m. 1 p.m. 1 p.m. 5:30 p.m. 1 p.m. 1 p.m. 5:30 p.m. 1 p.m. 5:30 p.m. 1 p.m. 5:30 p.m. 1 p.m. 5:30 p.m. 1 p.m. 5:30 p.m. 1 p.m. 5:30 p.m. 5:30 p.m. 1 p.m. 5:30 p.m. 1 p.m. 5:30 p.m. 1 p.m. 5:30 p.m. 5:30 p.m. 1 p.m. 5:30 p.m. 1 p.m. 5:30 p.m. 1 p.m. 5:30 p.m. 5:30 p.m. 1 p.m. 5:30 p.m. 5:30 p.m. 1 p.m. 5:30 p.m. 5:30 p.m. 5:30 p.m. 1 p.m. 5:30 p.m. 5:30 p.m. 1 p.m. 5:30 p.m.
Tue. 3 Wed. 4 Fri. 6 Sat. 7 Sun. 8 Tue. 10 Fri. 13 Sat. 14 Sun. 15 Tue. 17 Fri. 20 Sat. 21 Sun. 22 Tue. 24 Fri. 27 Sat. 28 Sun. 29 <u>MAY</u> Tue. 1 Wed. 2 Fri. 11 Sat. 12 Sun. 13 Tue. 15	Wofford Wofford Boston College* Boston College* at Radford Miami* Miami* Coastal Carolina at Wake Forest* at Wake Forest* at Wake Forest* Davidson Maryland* Maryland* Maryland* Maryland* N.C. A&T VMI NC State* NC State* NC State* Liberty	5:30 p.m. 5:30 p.m. 1 p.m. 1 p.m. 6 p.m. 2 p.m. 2 p.m. Noon 5:30 p.m. 4 p.m. 1 p.m. 5:30 p.m. 5:30 p.m. 2 p.m. 1 p.m. 5:30 p.m. 2 p.m. 1 p.m. 5:30 p.m.
Tue. 3 Wed. 4 Fri. 6 Sat. 7 Sun. 8 Tue. 10 Fri. 13 Sat. 14 Sun. 15 Tue. 17 Fri. 20 Sat. 21 Sun. 22 Tue. 24 Fri. 27 Sat. 28 Sun. 29 <u>MAY</u> Tue. 1 Wed. 2 Fri. 11 Sat. 12 Sun. 13 Tue. 15 Thu. 17	Wofford Wofford Boston College* Boston College* at Radford Miami* Miami* Coastal Carolina at Wake Forest* at Wake Forest* at Wake Forest* at Wake Forest* Davidson Maryland* Maryland* Maryland* Maryland* MC State* NC State* NC State* NC State* Liberty at North Carolina*	5:30 p.m. 5:30 p.m. 1 p.m. 1 p.m. 6 p.m. 2 p.m. 2 p.m. Noon 5:30 p.m. 6 p.m. 4 p.m. 1 p.m. 5:30 p.m. 5:30 p.m. 2 p.m. 1 p.m. 5:30 p.m. 2 p.m. 1 p.m. 5:30 p.m. 2 p.m. 1 p.m. 5:30 p.m. 1 p.m. 5:30 p.m. 1 p.m. 1 p.m. 5:30 p.m. 1 p.m. 1 p.m. 5:30 p.m. 1 p.m. 1 p.m. 5:30 p.m. 1 p.m. 5:30 p.m. 1 p.m. 5:30 p.m. 1 p.m. 5:30 p.m. 1 p.m. 5:30 p.m. 1 p.m. 5:30 p.m. 5:30 p.m. 1 p.m. 5:30 p.m. 1 p.m. 5:30 p.m. 1 p.m. 5:30 p.m. 5:30 p.m. 1 p.m. 5:30 p.m. 1 p.m. 5:30 p.m. 1 p.m. 5:30 p.m. 5:30 p.m. 1 p.m. 5:30 p.m. 5:30 p.m. 1 p.m. 5:30 p.m. 5:30 p.m. 5:30 p.m. 1 p.m. 5:30 p.m. 5:30 p.m. 1 p.m. 5:30 p.m.
Tue. 3 Wed. 4 Fri. 6 Sat. 7 Sun. 8 Tue. 10 Fri. 13 Sat. 14 Sun. 15 Tue. 17 Fri. 20 Sat. 21 Sun. 22 Tue. 24 Fri. 27 Sat. 28 Sun. 29 <u>MAY</u> Tue. 1 Wed. 2 Fri. 11 Sat. 12 Sun. 13 Tue. 15	Wofford Wofford Boston College* Boston College* at Radford Miami* Miami* Coastal Carolina at Wake Forest* at Wake Forest* at Wake Forest* Davidson Maryland* Maryland* Maryland* Maryland* N.C. A&T VMI NC State* NC State* NC State* Liberty	5:30 p.m. 5:30 p.m. 1 p.m. 1 p.m. 6 p.m. 2 p.m. 2 p.m. Noon 5:30 p.m. 4 p.m. 1 p.m. 5:30 p.m. 5:30 p.m. 2 p.m. 1 p.m. 5:30 p.m. 2 p.m. 1 p.m. 5:30 p.m.
Tue. 3 Wed. 4 Fri. 6 Sat. 7 Sun. 8 Tue. 10 Fri. 13 Sat. 14 Sun. 15 Tue. 17 Fri. 20 Sat. 21 Sun. 22 Tue. 24 Fri. 27 Sat. 28 Sun. 29 <u>MAY</u> Tue. 1 Wed. 2 Fri. 11 Sat. 12 Sun. 13 Tue. 15 Thu. 17 Fri. 18	Wofford Wofford Boston College* Boston College* at Radford Miami* Miami* Coastal Carolina at Wake Forest* at Wake Forest* at Wake Forest* at Wake Forest* Davidson Maryland* Maryland* Maryland* Maryland* MC State* NC State* NC State* NC State* Liberty at North Carolina*	5:30 p.m. 5:30 p.m. 1 p.m. 1 p.m. 6 p.m. 2 p.m. Noon 5:30 p.m. 4 p.m. 1 p.m. 5:30 p.m. 2 p.m. 1 p.m. 5:30 p.m. 2 p.m. 1 p.m. 5:30 p.m.
Tue. 3 Wed. 4 Fri. 6 Sat. 7 Sun. 8 Tue. 10 Fri. 13 Sat. 14 Sun. 15 Tue. 17 Fri. 20 Sat. 21 Sun. 22 Tue. 24 Fri. 27 Sat. 28 Sun. 29 <u>MAY</u> Tue. 1 Wed. 2 Fri. 11 Sat. 12 Sun. 13 Tue. 15 Thu. 17 Fri. 18 Sat. 19	Wofford Wofford Boston College* Boston College* at Radford Miami* Miami* Coastal Carolina at Wake Forest* at Wake Forest* at Wake Forest* at Wake Forest* Davidson Maryland* Maryland* Maryland* Maryland* Maryland* N.C. A&T VMI NC State* NC State* NC State* Liberty at North Carolina* at North Carolina*	5:30 p.m. 5:30 p.m. 1 p.m. 1 p.m. 6 p.m. 5:30 p.m. 2 p.m. Noon 5:30 p.m. 4 p.m. 1 p.m. 5:30 p.m. 2 p.m. 1 p.m. 5:30 p.m.
Tue. 3 Wed. 4 Fri. 6 Sat. 7 Sun. 8 Tue. 10 Fri. 13 Sat. 14 Sun. 15 Tue. 17 Fri. 20 Sat. 21 Sun. 22 Tue. 24 Fri. 27 Sat. 28 Sun. 29 <u>MAY</u> Tue. 1 Wed. 2 Fri. 11 Sat. 12 Sun. 13 Tue. 15 Thu. 17 Fri. 18 Sat. 19 Wed. 23-	Wofford Wofford Boston College* Boston College* Boston College* at Radford Miami* Miami* Coastal Carolina at Wake Forest* at Wake Forest* at Wake Forest* at Wake Forest* Davidson Maryland* Maryland* Maryland* Maryland* Maryland* Maryland* MC State* NC State* NC State* NC State* Liberty at North Carolina* at North Carolina* at North Carolina*	5:30 p.m. 5:30 p.m. 1 p.m. 1 p.m. 6 p.m. 5:30 p.m. 2 p.m. Noon 5:30 p.m. 6 p.m. 4 p.m. 1 p.m. 5:30
Tue. 3 Wed. 4 Fri. 6 Sat. 7 Sun. 8 Tue. 10 Fri. 13 Sat. 14 Sun. 15 Tue. 17 Fri. 20 Sat. 21 Sun. 22 Tue. 24 Fri. 27 Sat. 28 Sun. 29 <u>MAY</u> Tue. 1 Wed. 2 Fri. 11 Sat. 12 Sun. 13 Tue. 15 Thu. 17 Fri. 18 Sat. 19	Wofford Wofford Boston College* Boston College* at Radford Miami* Miami* Coastal Carolina at Wake Forest* at Wake Forest* at Wake Forest* at Wake Forest* Davidson Maryland* Maryland* Maryland* Maryland* Maryland* N.C. A&T VMI NC State* NC State* NC State* Liberty at North Carolina* at North Carolina*	5:30 p.m. 5:30 p.m. 1 p.m. 1 p.m. 6 p.m. 5:30 p.m. 2 p.m. Noon 5:30 p.m. 6 p.m. 4 p.m. 1 p.m. 5:30
Tue. 3 Wed. 4 Fri. 6 Sat. 7 Sun. 8 Tue. 10 Fri. 13 Sat. 14 Sun. 15 Tue. 17 Fri. 20 Sat. 21 Sun. 22 Tue. 24 Fri. 27 Sat. 28 Sun. 29 <u>MAY</u> Tue. 1 Wed. 2 Fri. 11 Sat. 12 Sun. 13 Tue. 15 Thu. 17 Fri. 18 Sat. 19 Wed. 23-	Wofford Wofford Boston College* Boston College* at Radford Miami* Miami* Coastal Carolina at Wake Forest* at Wake Forest* at Wake Forest* Davidson Maryland* Maryland* Maryland* Maryland* N.C. A&T VMI NC State* NC State* NC State* Liberty at North Carolina* at North Carolina* at North Carolina* at North Carolina*	5:30 p.m. 5:30 p.m. 5:30 p.m. 1 p.m. 1 p.m. 6 p.m. 5:30 p.m. 2 p.m. Noon 5:30 p.m. 6 p.m. 4 p.m. 1 p.m. 5:30

Weekend #7 - March 30-April 1 - Games 28-30							
Virginia Tech Hokies (18-9, 2-7 ACC) vs.							
#4 Florida State Seminoles (21-4, 8-1 ACC)							
	ser Stadium - Tallah						
<u>Game Date, Time</u> Friday, 6 p.m. TV: ESPN3	<u>Tech Starter</u> LHP Joe Mantiply 3-1, 2.97 ERA	<u>Florida State Starter</u> LHP Brandon Leibrandt 2-1, 3.67 ERA					
Saturday, 6 p.m. TV: ESPN3	RHP Marc Zecchino 2-3, 4.63 ERA	RHP Mike Compton 5-0, 2.08 ERA					
Sunday, 1 p.m. TV: ESPN3	RHP Andrew Aizenstadt 2-1, 3.46 ERA	TBA					

Tough road test for Hokies at No. 4 Florida State

The weekend series: Tech continues its 119th season of baseball this weekend as the Hokies travel to Tallahassee, Fla. to face the fourth-ranked Seminoles of Florida State. The Hokies enter the weekend winners of their last game, which was the program's 2,000th. The school's career program record now stands at 2,000-1,368-25.

History vs. Florida State: Tech has faced FSU 45 times in its history with the Seminoles holding a 37-8 advantage. However, in the last two years, the teams have split six games, with each winning a series on the opponent's home field. That includes the Hokies taking 2-of-3 the last time in Tallahassee (2010), as they defeated No. 4 FSU on Friday (10-5) and Saturday (8-7), before the Seminoles pulled out a 9-6 win on Sunday Last year's series featured a pitchers' duel on Friday - a 2-1 Hokie win - followed by

a pair of FSU slugfest wins on Saturday (15-11) and Sunday (18-12).

Off to a hot start: The Hokies come into the weekend's ACC series with an overall record of 18-9, matching the 2010 squad in wins 27 games into the season. They were off to the best start in 20 years, but have since fallen of that pace, and are now two wins behind that 1993 squad, which was 20-7 at this point in the season. They are also one win behind the 2003 squad, which started 19-8.

Thanks to a home-field advantage: Off to that fast start was helped when the team opened the season with eight straight wins at home. The mark was the best to open a season at English Field, passing the 1993 team that started 7-0 at home.

The last time Tech started 8-0 at home was in 1983 (at Tech Park), and that team lost its ninth game as did the 2012 Hokies. The eight straight victories at home was the longest in a single season since 2004 (March 6-20) when the team won seven in a row (also done in 1993 and 1999) and was one short of a 1997 streak (April 19-May 11).

What's trending halfway through the season: Just short of the midway point of the baseball season, there has been a couple trends Tech has seen through its first 27 games. The Hokies are 13-2 when registering 10+ hits, 14-4 when they steal at least one base, 11-2 when they score first, 9-1 when they strike out 10+ batters, 5-2 when they hit at least two home runs and 0-1 when allowing two or more. The team is also 9-1 when Chad Pinder doubles.

When checking the scoreboard, it's noted that Tech is 15-2 when either leading (11-1) or tied (4-1) after six innings, 16-2 when either leading (13-1) or tied (3-1) after seven frames and 16-1 when either leading (14-1) or tied (2-0) after eight innings.

Loving the night life: The Hokies have played four games this year at night - a start time after 6 p.m. - and will add two more in this series. Tech is 3-1 in those games this season with two of its starters this weekend not allowing an earned run. Joe Mantiply went 7.0 innings (two unearned runs) in a no-decision effort in a 3-2 Tech win at Kennesaw State (2/17), while Andrew Aizenstadt threw 4.1 relief innings (one unearned run) against Cornell (3/20) and picked up the 9-6 win. Devin Burke (3.0), Eddie Campbell (2.2), Ronnie Shaban (1.0) and Sean Keselica (0.2) have also not allowed a run at night.

2012 ROSTERS

NUMERICAL

No.	Name	CI.	Pos.	Ht.	Wt.	B/T	Hometown	High School/Last School
2	Mark Zagunis	Fr.	(6-0	195	R/R	Cinnaminson, N.J.	Holy Cross
3	Clark Labitan	Jr.	Р	5-8	177	R/R	San Diego, Calif.	Mira Mesa
4	Kyle Wernicki	r-Fr.	OF	5-10	179	R/R	Skillman, N.J.	Montgomery
5	Chad Pinder	So.	IF	6-2	192	R/R	Poquoson, Va.	Poquoson
6	Logan Bible	Fr.	OF	5-11	182	L/L	Raleigh, N.C.	Leesville Road
7	Gabe Ortiz	Sr.	OF	6-2	195	R/R	Panama City, Panama	Notre Dame Academy/Vanderbilt
8	Alex Perez	Fr.	P/IF	5-9	157	L/R	Miami, Fla.	Immaculata-LaSalle
9	Kyle Prats	Fr.	OF	5-5	137	L/L	Miami, Fla.	Christopher Columbus
11	Marc Zecchino	r-Sr.	Р	6-0	194	R/R	Hazlet, N.J.	Raritan
12	Jake Joyce	Jr.	P	6-0	185	R/R	Collinsville, Va.	Carlisle
13	Devin Burke	r-So.	P	6-1	208	R/R	Darien, Conn.	Darien/Duke
14	Joe Mantiply	Jr.	Р	6-4	208	R/L	Danville, Va.	Tunstall
15	Johnny Morales	Sr.	IF	5-5	184	R/R	Bellflower, Calif.	Paramount/Cypress College
16	Ryan Burns	Fr.	IF/C	6-1	201	R/R	Miami, Fla.	South Miami
17	Jake Atwell	Sr.	P/OF	5-10	190	L/L	El Dorado, Ark.	Parkers Chapel/Northeast Texas CC
18	Andrew Aizenstadt	r-Sr.	Р	6-3	195	R/R	Norwell, Mass.	Norwell/Babson College
20	Andrew Rash	r-Jr.	OF	5-11	190	R/R	Anderson, S.C.	Westside
21	Colin O'Keefe	So.	P	6-1	195	L/L	Waterford, Conn.	Waterford
22	Manny Martir	r-Sr.	P	6-3	210	R/R	Jacksonville, Fla.	Wolfson/Indian River CC
23	Jake Conway	Fr.	C	5-10	160	R/R	Haymarket, Va.	Battlefield
24	Ricky Hodges	r-Fr.	P	5-9	165	L/L	Darien, Conn.	Darien
25	Sean Keselica	Fr.	P	6-2	202	L/L	Glen Gardner, N.J.	Voorhees
26	Eddie Campbell	So.	P	6-0	195	L/L	Bridgewater, Mass.	Bridgewater-Raynham
27	Tyler Horan	r-So.	OF	6-2	222	L/R	Middleboro, Mass.	Boston College High
28	Tanner McIntyre	Jr.	P	5-10	178	R/R	Corning, Calif.	Corning/Butte CC
29	Ronnie Shaban	Sr.	IF/P	6-1	203	L/R	Moseley, Va.	Cosby
31	Matt Snyder	Fr.	P	6-4	175	L/L	Albany, N.Y.	Colonie Central
32	Gary Schneider	Jr.	UT	6-1	205	L/L	Germantown, Md.	Georgetown Prep/Maryland
33	Chad Morgan	r-So.	C	5-10	190	R/R	Springfield, Va.	Paul VI Catholic
34	Brendon Hayden	Fr.	P/IF	6-5	205	L/R	Twin Lakes, Wis.	Wilmot Union
36	Isaac Sterman	Fr.	P	6-0	175	L/L	Stamford, Conn.	Williston Northampton
37	Patrick Scoggin	Jr.	P	6-5	235	R/R	Richmond, Va.	Douglas Freeman
40	Carson Helms	Fr.	OF	6-2	194	R/R	Farmington, Conn.	Farmington

COACHING STAFF

- 19 Pete Hughes Head Coach (Davidson, 1990), Sixth Season
- 39 Patrick Mason
- Assistant Coach (Northeastern, 2007), Second Season
- 42 Mike Kunigonis Assistant Coach (American International, 2001), Fourth Season
- 10 Ryan Connolly Volunteer Assistant Coach (Notre Dame, 2009), Second Season

PRONUNCIATION GUIDE

Andrew AIZENSTADT	A-zin-stat
Tyler HORAN	HOR-in
Sean KESELICA	KUH-sell-ick-uh
Clark LABITAN	luh-BEET-in
Mike KUNIGONIS	KOO-nuh-GO-niss
Joe MANTIPLY	MAN-ti-ply
Manny MARTIR	mar-TEER

Gary SCHNEIDER	Sh-nye-der
Patrick SCOGGIN	SCOG-in
Ronnie SHABAN	shuh-BAN
Kyle WERNICKI	wer-NIK -ee
Mark Zagunis	ZUH-goo-nis
Marc ZECCHINO	

BY LOCATION

Virginia	.7
Connecticut	. 5
Florida	. 4
New Jersey	. 4
California	
Massachusetts	. 3
Arkansas	.1

ALPHABETICAL

ACC

Andrew Aizenstadt 18 Jake Atwell 17 Logan Bible 6 Devin Burke 13 Ryan Burns 16 Éddie Campbell 26 Jake Conway 23 34 Brendon Hayden 40 Carson Helms **Ricky Hodges** 24 27 Tyler Horan 12 Jake Joyce Sean Keselica 25 3 Clark Labitan Joe Mantiply 14 22 Manny Martir 28 **Tanner McIntyre** 15 Johnny Morales 33 Chad Morgan Colin O'Keefe 21 7 Gabe Ortiz Alex Perez 8 5 **Chad Pinder** 9 Kyle Perez 20 Andrew Rash 32 Garv Schneider Patrick Scoggin 37 29 Ronnie Shaban Matt Snyder 31 36 Isaac Sterman Kyle Wernicki 4 Mark Zagunis 2 Marc Zecchino 11

BY CLASS

Seniors	7
Juniors	7
Sophomores	6
Freshmen	13

Maryland	1
New York	
North Carolina	1
Panama	1
South Carolina	1
Wisconsin	1

WEEKEND #7 GAME NOTES

Preseason All-American: After a stellar 2011 campaign, redshirt-junior **Andrew Rash** has been named to a pair of preseason All-American teams. He picked up his first major honor as he was selected as preseason Louisville Slugger All-American, third team as an outfielder, as chosen by Collegiate Baseball. That was followed by a third team outfield AA honor by the National Collegiate Baseball Writers Association.

Doubling up a record: Chad Pinder made a bit of history in the team's first weekend at the Kennesaw State Tournament. Pinder tied an ACC and Tech record for doubles in a game with his four two-baggers against Bradley on Feb. 18, becoming just the second Hokie and ninth ACC player to accomplish the feat (see chart below).

Player, School	Opponent	<u>Date</u>	Player, School	Opponent	<u>Date</u>
Greg Schuler, North Carolina	UMass	3/18/80	Brian Patrick, Duke	Princeton	3/16/02
Todd Wilkinson, North Carolina	VCU	3/11/84	Bryan Thomas, Virginia Tech	Savannah St.	2/21/05
Brian Buchanan, Virginia	James Madison	4/14/92	Kyle Seager, North Carolina	Ga. Tech	4/5/09
Jarrett Shearin, North Carolina	W&M	2/24/98	Chad Pinder, Virginia Tech	Bradley	2/18/12
Marshall McDougall, Florida St.	Miami	4/30/00	· •	-	

Assisting a record: Second baseman **Alex Perez** also made a bit of history in the team's win at High Point (2/28). He became just the third Hokie to register 10 assists in a single game, matching *Rick Wade* (3B, vs. Marshall, 4/28/76) and *Mike Terhune* (2B, vs. Fresno State, 3/17/95) for the most in a game.

 Shaban's record watch: Before his senior season, Ronnie Shaban became just the sixth

 Hokie to reach the 200-hit plateau as a junior (box right)
 Player (Years)
 Hits

 with the milestone hit coming on an RBI double on May 19
 Austin Wates (2008-10)
 233

 against Georgia Tech.
 Addison Bowman (1998-00)
 229

 Austin Wates (2008-10)
 233

 George Canale (1984-86)
 231

 Addison Bowman (1998-00)
 229

 f Trey McCoy (1986-88)
 213

 Brad Bauder (2000-02)
 204

 Ronnie Shaban (2009-11)
 203


He has a chance to place his name in a number of categories in Tech's record book, as he approaches the top five all-time in the following career categories: at-bats (130 shy of fifth), hits (45), triples (2), total bases (95) and RBI (34).

The double record is within reach for Shaban, as he just tied Bo Durkac (1993-95,

60) for second on the all-time list and is six away from school record holder Addison Bowman (1998-01, 66).

He also has a chance to move into the top 25 all-time in the ACC in doubles (two shy) and RBI (52).

Driving Tech to wins: Known as "Big Ron", Tech finished its 2011 season with a 14-3 mark when the Abbott bus driver drove the Hokies to their game-day site. Of the three losses, two were on walk-off home runs - a 6-5 defeat at Coastal Carolina (2/20) and a 5-3 loss at Wake Forest (4/10). The other one, a 3-2 loss at Duke, in which the winning run was scored in the eighth frame. "Big Ron" has been behind the wheel for all of Tech's destination this season and has posted an 10-6 mark so far in 2012.



ATLANTIC COAST CONFERENCE Standings (thru March 29)

	Ca	nfe	ren	ce	0	vera	III	
Atlantic Division	W	L	T	Pct.	W	L	Т	Pct.
1. Florida State	8	1	0	.889	21	4	0	.840
2. NC State	6	3	0	.667	17	6	0	.739
3. Wake Forest	4	5	0	.444	18	9	0	.667
4. Clemson	3	6	0	.333	12	12	0	.500
5. Maryland	2	7	0	.222	17	9	0	.654
Boston College	2	7	0	.222	10	14	0	.417
Coastal Division	w	L	T	Pct.	W	L	T	Pct.
1. Miami	7	2	0	.778	20	5	0	.800
North Carolina	7	2	0	.778	20	5	0	.800
3. Virginia	5	4	0	.556	17	8	1	.673
4. Georgia Tech	4	5	0	.444	16	10	0	.615
Duke	4	5	0	.444	11	15	0	.423
6. Virginia Tech	2	7	0	.222	18	9	0	.667

2012 Preseason Coaches' Poll

Predicted C	Drder of Fi	inish
School (First-place votes) Points	2011 ACC Finish
Atlanti	c Division	1
Clemson (7)	67	17-13 (2nd)
Florida State (5)	64	19-11 (1st)
NC State	46	15-15 (T-3rd)
Wake Forest	34	15-15 (T-3rd)
Maryland	27	5-25 (6th)
Boston College	14	7-22 (5th)
Coasta	l Division	I
North Carolina (7)	63	20-10 (3rd)
Georgia Tech (4)	57	22-8 (T-1st)
Miami (1)	47	19-10 (4th)
Virginia	47	22-8 (T-1st)
Virginia Tech	20	11-19 (5th)
Duke	18	7-23 (6th)

ACC Overall Champion (votes)

North Carolina (7), Georgia Tech (4), Florida State (1)

Tech in ACC games: Now in its eighth campaign in the ACC, Tech owns a 65-145 record in ACC games. Here's how the Hokies have finished:								
Year	Year Record Home Away Finish ACC Champ.							
2005	7-19	3-8	4-11	9th of 11	0-1			
2006	4-25	4-10	0-15	6th, Coastal	DNQ			
2007	7-23	2-13	5-10	6th, Coastal	DNQ			
2008	6-24	4-11	2-13	6th, Coastal	DNQ			
2009	12-17	6-8	6-9	6th, Coastal	DNQ			
2010	16-14	11-4	5-10	4th, Coastal	2-2			
2011	11-19	3-12	8-7	5th, Coastal	DNQ			
2012	2-7	0-3	2-4	-	-			

Tech on TV: The Hokies will appear on TV seven times this season, not counting ACC postseason. On TV, they went 2-3 in 2010 and 0-2 last year. March 16-18: Virginia Tech at Georgia Tech (E3) - 1-2
 Fri.-Sun., March 30-April 1: Virginia Tech at Florida State (E3) Saturday, April 7: Boston College at Tech (RSN) Wed.-Sun., May 23-27: ACC Championship (RSN, E2)

RSN - Regional Sports Network E2 - ESPN2 (Championship Game Only)

2012 Baseball Staff

2012 Virginia Tech Quick Facts

GENERAI

School (Nickname)	Virginia Tech (Hokies)
City, Zip	Blacksburg, Va. 24061
Founded	
Enrollment	
Colors	Chicago maroon & burnt orange
Home Field (Capacity)	English Field (4,000)
Surface (Dimensions)	AstroTurf
Affiliation	NCAA, Division I
Conference	Atlantic Coast (8th Year)
President	Charles W. Steger
Athletics Director	Jim Weaver

RASERALI HISTORY

DAJEDALL HIJ	
First Game	
All-Time Record	
College World Series Appearances	none
NCAA Regional Appearances	9
Last NCAA App	
Record	
Last Conference Title	2002 (BIG EAST reg.)

TEAM INFORMATION

Overall Record In 2010	
Home/Away/Neutral	
Conference Record	
Conference Finish	9th overall, 5th Coastal Division
Home/Away	3-12/8-7
Conference Tournament	NA
NCAA Postseason	NA
Final Ranking	NA
Starters Returning	Pos. Players: 6, Pitchers: 3
Starters Lost	Pos. Players: 3, Pitchers: 1
Lettermen Returning/Lost	16/7
Newcomers	15

SUPPORT STAFF

Athletic Trainer	Freddy Purnell				
Student Managers: Mike McMena	Student Managers: Mike McMenamin (Bullpen Catcher)				
Geoffrey Sullivan (Assist	ant Student Manager)				
Dylan McGuire (Assistant Student Manager)					
Secretary	Marianne Baffi				
Equipment Assistant	Shawn Fizer				
Baseball Field Manager	Nick McKenna				
Baseball Field Coordinator	Tyler Brewer				
Game Operations Manager	Jerry Cheynet				
Marketing	Lauren Belisle				
Webmaster	Damian Salas				
Photographer	Dave Knachel				

Baseball Contact
Cell Phone
Emailmarcm@vl.edu Fax
Fax
Office Address
Overnight Address
RadioSuper Sports 101.7 FM (ACC games) hokiesports.com (non-conference games) AnnouncerAndrew Allegretta
hokiesports.com (non-conference games) AnnouncerAndrew Allegretta
Athletics Website

INTERVIEW POLICY

All player and coach interviews must be arranged through the Virginia Tech Athletics Communications Office. Players and coaches should not be called directly under any circumstances. On game days, coach Hughes and requested players will be available to the media after the game and following a 10-minute cooling off period. Interviews will take place on the field by the Tech dugout.



Born: 1/11/68, Brockton, Mass.
Hometown: Brockton, Mass. Wife: former Debby DeCou
Wife: former Debby DeCou
Children: Thomas, Hal, Dominic, Grace, PJ

Education:

High School: Boston College High School (1986) College: Davidson College (1990)

#19 Pete Hughes Head Coach - Sixth Season

COACHING STAFF

Playing Experience: 1986-90 Davidson College

> (four-year letterman. baseball/football)

Coaching Career:

coutining	Sulcel.
1990-91	Hamilton College
	(assistant coach,
	baseball/football)
1991-96	Northeastern University
	(assistant coach,
	baseball/football)
1996-98	Trinity University
	(head coach)
1998-06	Boston College
	(head coach)
2006-	Virginia Tech
	(head coach)

Caree	r Head Coaching	Record	
1997	Trinity University		
1998	Trinity University	33-11-0	
1999	Boston College		
2000	Boston College	35-20-0	
2001	Boston College	29-22-0	
2002	Boston College	30-25-0	
2003	Boston College	33-21-0	
2004	Boston College	32-27-0	
2005	Boston College	37-20-0	
2006	Boston College	28-25-1	
2007	Virginia Tech	23-31-0	
2008	Virginia Tech	23-32-0	
2009	Virginia Tech	32-21-0	
2010	Virginia Tech	40-22-0	
2011	Virginia Tech	30-25-0	
2012	Virginia Tech	18-9-0	
Overa	l l:	468-351-2	(.571)
At VT:		166-140-0	(.542)
At BC	:	250-181-2	(.580)
At Tri	nity:	52-30-0	(.634)

ACC

#42 Mike Kunigonis Assistant Coach Fourth Season

Personal: Born: 6/4/80 Worcester, MA Hometown: Worcester, Mass. Wife: Former Amy Miller

Education:

High School: St. Peter Marian (1998) College: American International (2001) Post Graduate: Canisius (2006)

Playing Experience:

1998-2002 American International

Coaching Experience:

2002-04	Niagara University
	(assistant coach)
2003	Kelowna Falcons PIL
	(assistant coach)
2004	Wayne County Raptors NYCBL
	(head coach)
2004-07	Canisius College
	(assistant coach)
2007-08	Radford University
	(volunteer assistant)
2008-10	, Virginia Tech
	(volunteer assistant)
2010-	, Virginia Tech
	(assistant coach)

#10 Ryan Connolly **Volunteer Assistant** Second Season





Education: High School: Binghamton (2006) College: Notre Dame (2009)

Playing Experience: 2007-10 Notre Dame

Coaching Experience: 2010-**Virginia** Tech (volunteer assistant)

#39 Pat Mason **Assistant Coach Second Season**

Personal: Born: 8/24/75 Boston, Mass. Franklin, Mass. Former Leigh Shea

Education: High School: Franklin (1993) College: Northeastern (1997)

Hometown:

Wife:

Playing Experience: 1994-97 Northeastern

Coaching Experience:

1998	Franklin High School
	(assistant coach)
1998-2002	Boston College
	(assistant coach)
2003-06	Harwich Mariners CCL
	(head coach)
2004-05	Framingham State
	(assistant coach)
2005-10	Northeastern
	(assistant coach)
2010-	, Virginia Tech
	(assistant coach)
2010-	, Virginia Tech

Facing nationally ranked teams: At this point, there are seven teams on the Tech schedule that are nationally ranked by at least one poll, and the Hokies have already faced three of them - going 3-4. FSU, No. 4 by three polls is up this weekend. In its history under Coach Hughes, Tech is 8-27 against teams ranked 1-5, and are 3-3 against teams ranked fourth. That includes the 2010 Seminole series and the Hokies also faced No. 4 UNC in 2007, going 1-2 (more box right).

Putting runs on the scoreboard: Tech has scored 10+ runs eight times and are 8-0 when doing so. The Hokies have allowed 10 or more twice and have lost both.

Meanwhile, the Hokies shutout streak just ended against Duke (3/24) as they were shutout for the first time in 118 straight games - which was the longest streak in the ACC. The Hokies were last held without a run in a 5-0 loss to Wake Forest (3/27/10-G1), almost two years.

Adding to that, on March 18, 2008, the Hokies were shutout in an exhibition game against the New York Yankees, 11-0. Since then, a combined 234 games, they have only been shutout four times.

Home run breakdown: Of the 22 home runs hit this season, 16 have been solo shots - with seven of those leading off an inning. Four have been hit with on man aboard, and two have been hit with two. Last year, Tech recorded almost 30 percent of its RBI via the long ball, this season just 17.8 percent (30 of 169).

Using power and speed: Last year, the Hokies finished among the nation's top 10 in home runs hit and this year is no different, they were ranked 19th in home runs entering the week. However, a big difference in their scoring, which had them 22nd in the nation in runs scored has been their speed - 40th in the nation in stolen bases. They have already swiped 39 bags this season, 11 shy of last year's total, and fourth among ACC teams.

More on national numbers: It's early, but the NCAA ranks 25 team categories and Tech is in the top 100 in 21 (sac bunts, 154; ERA, 127 and fielding, 116). They are in the top 50 in 13 categories and the top 25 in 10. That includes triples (9), HBP (11), sac flies (12), hits (13), strikeouts per nine (18), slugging percentage (22) and doubles (24).

Irony runs through first walk-off win: The Hokies 4-3 walk-off win over Iowa (2/26) at Watson Stadium on Coastal Carolina's campus held a bit of irony. The last time Tech played a game on that field, the Chanticleers were celebrating a 6-5 walk-off win (Feb. 20, 2011) over Tech.

The second ironic part of the victory, was the last time the Hokies played on the field before that loss, they registered their last win when trailing entering the ninth inning. The Hokies trailed Tennessee Tech, 9-8, but scored three in the top of the ninth and held on for an 11-9 victory.

Hokies walk-off again: Under Coach Hughes, Tech has registered eight walk-off victories, which includes three this season - against Iowa, Yale, and Cornell. Rash's solo home run against the Bulldogs in Game 1 (3/4) lifted the Hokies to a 6-5 win. He became the second Hokie (under Hughes) to hit a walk-off home run, as *Austin Wates* did the same, but in the 10th frame, a 5-4 win over No. 10 Virginia on May 14, 2009. Of the eight wins, two have been in extra innings.

Comeback wins: Certainly, it's up for debate what is truly a comeback win, but Tech has pulled out wins in 12 games this season in which they have trailed. However there should be no debate to these comebacks, as they have registered victories in nine games when trailing as late as the bottom of the fifth inning, including two games entering the ninth. They had just one win when trailing in the ninth all of last year.

Tech a bit sloppy: In their first loss of the season at Kennesaw State (2/19) and in the first game of the Baseball at the Beach tournament versus West Virginia (2/24), the Hokies registered back-to-back fiveerror games. The last time Tech committed at least five errors and won was April 9, 2012 - they actually had six - in a 9-7 win over Miami

Since the win over the Mountaineers, the Hokies have registered just 20 errors in 847 chances (22 games), for a fielding percentage of .976. WEEKEND #7 GAME NOTES

Hokies vs. Ranked Opponents*

CHECKING THE POLLS

ACC

vs. No. 1	2-12	vs. No. 11-15	3-13	vs. No. 21-25	2-1
vs. Top 5	8-27	vs. No. 16-20	3-8	vs. No. 26-30	4-8
vs. No. 6-10	7-10	vs. No. 11-20	6-21	vs. No. 21-30	6-9
vs. Top 10	15-37	vs. Top 20	21-58	vs. Top 30	27-67

Tech was 11-14 against ranked opponents in 2010; 3-13 in 2011 * - in the Hughes Era (2007-current)

Tech's 2012 Opponents/ACC teams in the Polls

				•••											
					Ba		all A	mer	<u>ica</u>						
	Pre	1	2	3	4	5	6	7	8	9	10	11	12	13	14
FSU	20	18	13	12	7	6	4								
UNC	9	10	9	8	5	4	5								
Miami	18	14	12	15	14	12	12								
N.C. State	-	-	-	-	23	20	20								
GT	12	11	10	10	16	15	-								
Clemson	16	16	15	20	-	-	-								
Maryland	-	-	-	25	_ · .	-	-	_							
	D	,			<u>Tode</u> 4			<u>Coa</u> 7	<u>ches</u>			11	10	10	14
FSU	Pre 9	1 9	2 9	3 8	4	5 4	6 4	1	8	9	10	11	12	13	14
UNC	4	4	6	0 7	4	5	5								
Miami	4 13	4 13	0 8	13	4 10	9	8								
GT	13 10	10	0 11	13 9	10 14	9 14	o 21								
N.C. State	RV	RV	RV	RV	25	20	21								
Liberty	КV -	KV -	KV -	RV	RV	RV	RV								
Virginia	17	17	- 14	RV	RV	- KV	RV								
Maryland	-	-	- 14	RV	RV	RV	RV								
Clemson	23	- 23	- 19	19	RV	RV	RV								
Wake Forest	-	-	-	RV	RV	-	-								
Virginia Tech		-	-	RV	RV	-	-								
Coastal	RV	RV	RV	-	-	_	_								
JMU	RV	RV	RV	-	-	-	-								
5.40				-	Col	leaid	ite B	ase	ball						
	Pre	1	2	3	4	5	6	7	8	9	10	11	12	13	14
FSU	13	'n	10	8	6	5	5		5	,			.2	.0	
UNC	4	6	6	6	4	7	6								
Miami	14	12	8	14	ii	9	7								
N.C. State	RV	-	-	-	19	11	9								
Coastal	RV	-	-	-	-	-	25								
GT	9	10	12	10	20	20	-								
Wake Forest	-	-	-	-	24	-	-								
Clemson	25	25	20	20	-	-	-								
Maryland	-	-	27	21	-	-	-								
, Virginia	33	-	-	-	-	-	-								
JMŮ	RV	-	-	-	-	-	-								
						N	CBW	A							
	Pre	1	2	3	4	5	6	7	8	9	10	11	12	13	14
FSU	10	8	8	8	6	4	4								
UNC	3	6	6	6	4	5	5								
Miami	16	13	10	14	11	7	6								
GT	9	11	9	9	15	15	21								
Virginia	23	26	20	27	26	30	26								
N.C. State	RV	-	-	-	RV	26	27								
Coastal	35	-	-	-	RV	RV	30								
Clemson	17	15	13	17	23	23	RV								
Liberty	-	RV	RV	RV	RV	RV	RV								
George Masa	n -	-	-	-	RV	-	-								
Maryland	-	RV	RV	30	RV	-	-								
Wake Forest	-	-	-	-	RV	-	-								
BC	-	RV	RV	RV	-	-	-								
	-	-	-	RV	-	-	-								
Virginia Tech															
Virginia Tech JMU WVU	RV RV	-	-	-	-	-	-								

6 • VIRGINIA TECH BASEBALL	PROBABLE STARTERS
Hokies 2012 record	JOE MANTIPLY # 14
vs. ranked teams	JUE IVIAIVIPLI " 14 Junior • RHP • 6-4, 208 • Danville, Va.
s. ACC2-7	
s. Atlantic Sun1-1	GAME 1 STARTER
s. Big East	
s. Big Ten1-0	Mantiply's 2012 Game-by-Game
s. Colonial Athletic1-1 Date Opponent Feb 17 at Kennesaw State	GS IP H R ER BB SO 2B 3B HR WP BK HBP IBB Score W-L Sv ERA N * 7.0 7 2 0 0 5 3 0 2 0 0 3-2 0-0 0 0.00 9 0 0 3-2 0-0 0 0.00 9 0 0 3-2 0-0 0 0.00 9 0 0 3-1 1-0 0 0 1 0 3-1 1-0 0 0 1 0 0 1-10 0 0.77 10 0 3-3 1 1 0 0 0 1 3-3 2-0 0 0.46 8 - 7.0 9 3 3 1 1 0 0 1 0 3-4 2-0 0 1.35 10 - 1.36 10 -
s. Ivy League	GS IP H R ER BB SO 2B 3B HR WP BK HBP IBB Score W-L Sv ERA N * 7.0 7 2 0 0 5 3 0 2 0 0 3.2 0-0 0 0.00 9 * 5.2 5 1 3 5 1 0 0 0 1.0 3.1 1.0 0 0 1.0 3.1 1.0 0 0 15.3 2.0 0 0.46 8 * 7.0 9 3 3 1 1 0 0 1 0.34 2.0 0 0.46 8 * 7.0 9 3 3 1 1 0 0 1 0.0 3.4 2.0 0 2.43 9 * 6.0 9 4 4 2
s. Missouri Valley	$ \begin{smallmatrix} * & 7.0 & 5 & 3 & 0 & 0 & 6 & 0 & 0 & 1 & 0 & 0 & 0 & 15-3 & 2-0 & 0 & 0.46 & 8 \\ * & 7.0 & 9 & 3 & 3 & 1 & 1 & 0 & 0 & 0 & 1 & 0 & 0 & 0 & 3.4 & 2-0 & 0 & 1.35 & 10 \\ * & 6.2 & 6 & 5 & 5 & 1 & 5 & 1 & 0 & 0 & 1 & 0 & 1 & 0 & 12-9 & 3-0 & 0 & 2.43 & 9 \\ * & 6.0 & 9 & 4 & 4 & 2 & 2 & 1 & 0 & 0 & 0 & 0 & 0 & 3.5 & 3-1 & 0 & 2.97 & 10 \\ \end{smallmatrix} $
rs. Northeast1-0	* 6.2 6 5 5 1 5 1 0 0 1 0 1 0 12.9 3.0 0 2.43 9 * 6.0 9 4 4 2 2 1 0 0 0 0 0 0 3.5 3.1 0 2.97 10 6 0 1 4 12 12 10 0 0 0 0 0 0 3.5 3.1 0 2.97 10
vs. Southern0-0	0 35.1 41 10 13 7 24 0 0 0 3 0 2 0 35-24 3-1 0 2.57
when scoring first 11-2	
vhen opponent scores first7-7	
n one-run games	
n five+ run games	MARC ZECCHINO #11
n extra innings10	
n shutouts	r-Senior • RHP • 6-0, 194 • Hazlet, N.J.
ading after 6 11-1	GAME 2 STARTER
trailing	
tied4-1 ading after 7	Zecchino's 2012 Game-by-Game
trailing	
tied	GS IP H R ER BB SO 2B 3B HR WP BK HBP IBB Score W-L Sv ERA N * 5.0 2 0 3 6 0 0 2 0 0 11-1 1-0 0 0.000 8 * 6.1 7 5 0 5 0 0 1 2 0 1 1-1 1-0 0 3.07 9 * 6.0 6 2 2 1 2 0 0 0 1 0 12-2 2-1 0 3.63 8 * 7.0 6 3 3 4 0 0 1 0 5-6 2-1 0 3.70 10 * 4.2 6 3 2 3 1 0 0 0 0 0 1-3 2.3 <
ading atter 8	* 6.0 6 2 2 1 2 2 0 0 2 0 1 0 12-2 2 0 0 3.63 8 * 7.0 6 3 3 3 4 0 0 0 1 0 1 0 1 0 56 2-1 0 3.70 10
trailing	GS IP H R ER BB SO 2B 3B HR WP BK HBP IBB Score W-L Sv ERA N * 5.0 2 0 3 6 0 0 2 0 0 11-1 1-0 0 0.00 8 * 6.1 7 5 5 0 0 1 2 0 1-7 1-1 0 3.03 9 9 * 6.0 6 2 2 1 2 2 0 0 1 0 12-2 2-1 0 3.63 8 4 0 0 1 0 12-2 2-1 0 3.70 10 * 7.0 6 3 3 4 0 0 1 0 1-9 2-2 2 1.75 9 2 0 1 0 1 0
tied2-0 Mar 76 a Georgia rech Totals	CS IP H R R BB SO 2B 3B HR WP BK HBP IBS Core W-L SV EKR BU * 5.0 2 0 0 3 6 0 0 2 0 0 11-1 10 0 00 8 * 6.1 7 5 5 0 5 0 1 2 0 0 11-7 1-1 0 3.97 9 * 6.0 6 2 1 2 0 0 0 1 12-2 2 1 0 3.63 8 * 7.0 6 3 3 3 4 0 0 1 0 1.9 2-2 0 3.70 10 * 6.0 11 7 6 1 6 2 0 2 0 0 0 1
when making 0 errors7-2	
vhen making 1 error5-5	
vhen making 2+ errors	
n night games	
n doubleheaders/2-in-1 day	ANDREW AIZENSTADT #18
vs. lefty starters	A start to have been a second of the second s
s. righty starters 11-7	r-Senior • RHP • 6-3, 195 • Norwell, Mass.
n February	GAME 3 STARTER
n March 11-7	
n April0-0 n May0-0	Aizenstadt's 2012 Game-by-Game
Date Opponent Feb 18 vs Bradley	GS IP H R ER BB SO 2B 3B HR WP BK HBP IBB Score W-L Sv ERA N 3.0 1 1 0 3 5 0 0 1 0 0 0 11-11 0-0 0 0.000 5 2.1 4 1 0 4 0 0 0 1 0 0 7.4 1.0 0 1.69 4 * 4.1 5 2 2 2 0 0 0 0 7.4 1.0 2.73 6 1.0 1 0 0 3 0 0 0 0 0 0 0 1 1.0.8 2.73 6 1.0 0 0 0 0 0 0 0 0 0 2.22 1.0 0 2.10 3.201 1
n Tuesday4-0 Feb 18 vs Bradley Feb 24 vs West Virginia Feb 24 at High Point	2.1 4 1 1 0 4 0 0 0 1 0 0 7.4 10 0 1.69 4 * 4.1 5 2 2 2 2 0 0 0 0 0 2 0 10-6 1-0 0 2.79 6
n Thursday Mar 03 YALE-2	GS IP H R ER BB SO 28 38 HR WP BK HBP IBS Score W-L Sv ERA N 3.0 1 1 0 3 5 0 0 1 10 0 11-1 0.0 0 0.0 1 0 0 11-1 0.0 0 11-1 0.0 0 10.0 1 0.0 0 11-1 0.0 0 11-1 0 0 0 11-1 0.0 0 11-1 0 0 0 1 0 0 11-1 0 0 0 11-1 0 0 0 169 4 4 1 0 0 0 0 0 0 0 10 10-0 169 4 4 1 0 0 0 0 0 0 10 10 0 2.79 6 10 1
n Friday	$\begin{array}{cccccccccccccccccccccccccccccccccccc$
n Saturday	0.1 0 0 0 2 0 0 0 0 0 0 0 0 0 12.9 1.0 0 2.93 4.1 5 1 0 0 5 0 0 0 0 0 0 0 9.6 2.0 0 2.29 (* 6.1 6 5 5 3 4 0 0 1 0 0 0 3.5 2.1 0 3.46 1
n Sunday	<u>* 6.1 6 5 5 3 4 0 0 1 0 0 0 3-5 2-1 0 3.46 11</u> 2 26.0 24 12 10 12 28 0 0 1 2 0 3 1 81-44 2-1 0 3.46
vhen wearing white4-1	
when wearing cream	Season - Career
	oking Swinging Total Multiple K Games 2-4 5-7 8-9 10+ To

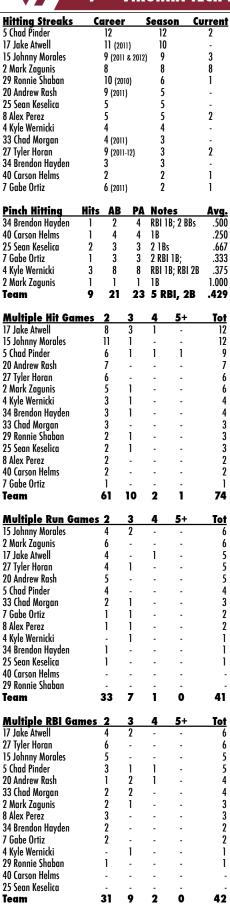
when wearing maroon when wearing grey when wearing VPI throwbacks	4-3

Score By Innings (total/most)...

	<u>Tech</u>	<u>Opp.</u>
1 st inning	10/3	
	17/4	
	16/4	
Exite innigs .		

Strikeouts	Seas	on - Career							
	Looking	Swinging	Total	<u>Multiple K Games</u>	2-4	5-7	8-9	10+	Total
3 Clark Labitan	7 - 20	11 - 27	18 - 47	18 Andrew Aizenstadt	6	2	-	-	8
11 Marc Zecchino	7 - 47	19 - 133	26 - 180	12 Jake Joyce	6	1	-	-	7
12 Jake Joyce	9 - 28	17 - 56	26 - 84	26 Eddie Campbell	6	-	-	-	6
13 Devin Burke	0 - 0	1-1	1-1	11 Marc Zecchino	3	3	-	-	6
14 Joe Mantiply	6 - 32	18 - 117	24 - 149	14 Joe Mantiply	1	4	-	-	5
17 Jake Atwell	2 - 8	1 - 13	3 - 21	28 Tanner McIntyre	4	1	-	-	5
18 Andrew Aizenstadt	10 - 10	18 - 18	28 - 28	37 Patrick Scoggin	4	1	-	-	5
21 Colin O'Keefe	5 - 8	12 - 13	17 - 21	3 Clark Labitan	5	-	-	-	5
22 Manny Martir	9 - 30	11 - 70	20 - 100	22 Manny Martir	2	1	1	-	4
24 Ricky Hodges	0 - 0	0 - 0	0 - 0	21 Colin Ó'Keefe	2	2	-	-	4
26 Eddie Campbell	8 - 15	12 - 28	20 - 43	29 Ronnie Shaban	1	-	-	-	1
28 Tanner McIntyre	7-7	12 - 12	19 - 19	17 Jake Atwell	1	-	-	-	1
29 Ronnie Shaban	1 - 10	3 - 23	4 - 33	13 Devin Burke	-	-	-	-	-
37 Patrick Scoggin	4 - 24	14 - 53	18 - 77	24 Ricky Hodges	-	-	-	-	-
				Totals	39	15	1	0	55

WEEKEND #7 GAME NOTES



Starting pitching is deep/experienced: For the first time in head coach Pete Hughes' tenure at Tech, he has two starting pitchers returning to the mound that made 14 starts each and logged more than 84 innings apiece. Redshirt-senior Marc Zecchino and junior Joe Mantiply highlight an experience starting rotation that adds redshirt-senior Manny Martir (six career starts in two years at Tech), junior Patrick Scoggin (eight starts) and sophomore Eddie Campbell (six starts).

Newcomers with starting experience include redshirt-senior **Andrew Aizenstadt** (26 career starts at Babson College), junior **Tanner McIntyre** (26 career starts at Butte College) and redshirt-sophomore **Devin Burke** (three career starts at Duke).

Starters start season strong: Opening weekend, Tech starters allowed just one earned run (second inning of game one) over 24 innings pitched with 26 strikeouts. In all, the starters combined to throw 31 straight frames without allowing an earned run before Coastal Carolina scored a single run in the sixth. Martir (9), Mantiply (12), Zecchino (5) and Scoggin (5) notched the unearned outings, which was the longest such stretch during the Hughes' era.

Bullpen continued unearned streak: The starters combined with the bullpen during the opening weekend to throw 28 straight frames and not allow an earned run. That streak continued until the fifth inning against West Virginia, but the 32 total frames was the longest in the Hughes' era, passing last year's staff that notched 29 straight during the Bryant series (March 4-5).

Gimme two: Tech has turned 23 double plays, which is tied for fifth in the ACC and was 38th in the nation entering the week.

Eleven pitchers have been on the mound for the twin killings, with seven pitchers benefitting from at least two already - Eddie Campbell (4), Patrick Scoggin (4), Manny Martir (3), Andrew Aizenstadt (2), Joe Mantiply (2), Colin O'Keefe (2) and Jake Joyce (2) - while Ricky Hodges (1), Clark Labitan (1), Ronnie Shaban (1) and Marc Zecchino (1) each have one.

Staying put: This season, the Hokie bullpen has inherited 51 runners, with 17 of them scoring (33.3%). Eddie Campbell (11) and Tanner McIntyre (6) have not allowed any to score. Andrew Aizenstadt has allowed one of six, while Jake Joyce has inherited 20 with 11 crossing the plate, Clark Labitan has allowed four of six to score and Patrick Scoggin one of two has scored.

Getting help from the outfield: Tech has just one outfield assists this season.

Jake Atwell 1 - vs. Duke (3/24) at second base as part of a double play.

Kyle Wernicki 1 vs. Bradley (2/17) at third base.

played at home.

Getting help from the bench: Tech has been helped, not only from its pinch-hitters, who have come through with eight hits, five RBI and two walks in 19 pinch-hit opportunities, but from its bench as a whole. Below are the differences between Tech and its opponents from both batters and pitchers.

Hitters	Tech	Opp.	Pitchers	Tech	Ópp.
Average	.389	.125	ERA	4.70	6.39
Hits	21	5	Record	11-2	3-8
Extra-base hits	2 2 B	1 2B	Saves	7	4
On-base %	.414	.205	Strikeouts	115	83
Slugging %	.426	.150	Walks	45	49
Runs	8	5	Innings pitched	99.2	93.0
RBI	10	2	Орр. ВА	.266	.313

Success on the road: Last year, after dropping its first ACC series at Miami, Tech finished 12-4 in its last 16 road games, 8-4 in conference including winning its last three series. Overall, Tech's 14 wins on the road was the most since 2009 (13) and before that was the 16 won in 2003. It also ranked tied for the 18th-most won in the nation at the end of the regular season.

Their 16 wins away from Blacksburg tied the 2003 and 2000 teams, which had 16 wins away from home, the most of any team since the turn of the century. That mark was tied for 14th in the country at the end of the regular season.

Lastly, their eight wins on the road in the conference was the most ever since joining the ACC and the Hokies overall 8-7 record marked the first time they finished over .500 in league play.

This season, Tech has already won 10 away from Blacksburg and six on the road. They are 2-4 in road ACC contests, with this weekend's games upcoming.

Tech success in home openers and in Blacksburg: Since 1989, when the Hokies began playing at English Field, they are 19-5 all-time in home openers after their 15-3 win over Yale in game one on March 3. They have won 12 of their last 15 home openers and under Coach Hughes, they are 5-1. All-time, Tech is 387-203-3 in 23-plus seasons at English Field and 1,163-490-17 in games



2 Mark Zagunis Fr., C, 6-0, 195, R/R, Cinnaminson, N.J.

5					•			<i>,</i> .				
Season High										Co	areer	High
3, vs. Cornell (3/21/12)				H	lits							same
2 (6x), last vs. Cornell (3/21	/12)			R	uns							same
1 (3x), last vs. Cornell (3/21	/12)			2	2Bs							same
1 (2x), last at James Madisor	n (3/2	7/12		3	Bs							
1 (3x), last at Georgia Tech (3/17/	'12) [°]		H	Rs							same
3, vs. Bradley (2/18/12)		•		F	RBI							same
4, at Virginia (3/9/12)				B	Bs							same
1 (8x), last vs. Cornell (3/20	/12)			S	Bs							same
• •	· ·											
Year Avg GP-GS AB	R	H 21	3B	HR	RBI	TB	SLG%	BB-HBP	SO	OB %	SF-SH	SB-A
2012 .312 21-20 77	21	24 3	2	3	13	40	.519	12-5	14	.427	2-1	8-10
TOTAL .312 21-20 77	21	24 3	2	3	13	40	.519	12-5	14	.427	2-1	8-10

3 Clark Labitan

Jr., P, 5-8, 177, R/R, San Diego, Calif.

r-Fr., OF, 5-10, 179, R/R, Skillman, N.J.

Seaso	n Higl	h							Career High								
3.0, vs.	Cornell ((3/21/	(12)			IP				4	.0, vs.	Radfo	ord (4/	/29/09)			
4, vs. Dı						Ks	;				6, at H	igh Po	int (4,	/15/09)			
2, vs. Br	adley (2	2/17/1	2)			BB	s		3, at Florida State (5/2/09)								
4, at Vir	s		6, vs. Georgia Tech (3/22/														
3 (2x), I	last at Vi	irginia	(3/11/	/12)		Rur	15			5, v	s. Geo	rgia Te	ch (3)	/22/09)			
3 (2x), I	last at Vi	irginia	(3/11/	′12)́		ER	s		4 (2x), last at Florida State (5/2/09)								
1 (3x), I					12)	HBI	s				2, at H	igh Po	int (Å	/15/09)			
_		•				WP	s			2,	vs. W	ake Fo	rest (4	4/3/09)			
Year	ERA	W-L	Арр	GS	CG	SHO-CB	SV	IP	H	R	ER	BB	SO	B/Avg			
0000	1 00		00	•	•		•			~ ~	~ ~		~ ~				

Year	ERA	W-L	App	GS	CG	SHO-CB	SV	IP	H	R	ER	BB	SO	B/Avg
2009	6.09	4-1	22	2	0	0-1	0	34.0	45	30	23	15	29	.306
2011	27.00	0-0	1	0	0	0-0	0	0.1	1	1	1	1	0	.500
2012	4.26	4-1	15	0	0	0-0	0	19.0	16	11	9	6	18	.235
TOTAL	5.57	8-2	38	2	0	0-1	0	53.1	62	42	33	22	47	.286

4 Kyle Wernicki

Seaso	n Hig	jh												Co	ireer	High
		3/3/12						H	lits							same
3, vs. Yo			R	uns		san										
1 (2x),			2	Bs							same					
1, vs. Ya	le G2 (3/3/12)						3	Bs							same
	•							H	Rs							
3, vs. Yo	ıle G2 (3/3/12						F	BI							same
1, vs. Ya	le G2 (3/3/12						B	Bs							same
		/irginia (12)				S	Bs							same
Year	Avg	GP-GS	AB	R	H	2B	3B	HR	RBI	TB	SLG%	BB-HBP	S0	OB %	SF-SH	SB-A
2012	.353	21-4	34	8	12	2	1	0	7	16	.471	1-2	8	.405	0-0	2-4
TOTAL	.353	21-4	34	8	12	2	1	0	7	16	.471	1-2	8	.405	0-0	2-4

High Point (2/28) ... In four-game series with Yale (3/3-4), had a hit in each game (six total) with a double and home run, scored six times and had five RBI and also walked four times ... At Virginia (3/9-11), scored four times on two hits and four walks, and hit a solo home run ... Had two hits, two runs and an RBI against Wagner (3/14) ... Had three hits in Georgia Tech series (3/16-18), including a solo home run runs and also stale two hoses. Anginst Cornell (3/20-21) had four hits including a double three runs.

2012 Notes: In first start of his college career, went 1-for-2 with two runs scored and three RBI versus

Bradley (2/18), as he was also walked and hit by a pitch ... Had a pinch-hit single and stole a base at

runs, and also stole two bases ... Against Cornell (3/20-21), had four hits, including a double, three runs, two RBI, two walks and stole another base ... Had one hit in all three games against Duke (3/23-25), including a triple and a run scored on Sunday ... Picked up another triple as part of a two-hit day at James Madison (3/27) and scored again.

2012 Notes: Was roughed up in first outing of the season - 0.2 innings, three earned runs versus Bradley (2/17) - but rebounded the rest of the weekend at the Kennesaw State Tournament (2/17-19) ... Picked up the win against the host Owls (2/17) after a scoreless eighth frame and pitched another scoreless inning with one strikeout against KSU on Sunday (2/19) ... At the Baseball at the Beach Tournament (2/24-26), tossed three scoreless innings - all the eighth and all victories - which included two strikeouts against West Virginia (2/24) and a perfect frame versus lowa (2/26) ... Tossed two innings in a pair of games against Yale (3/3-4), with two strikeouts, but also allowed two runs ... Picked up his third win of the season with 1.2 scoreless innings pitched at Virginia (3/9) ... Struck out three in 1.1 innings, but suffered the loss two days later versus the Cavaliers (3/11) ... Posted his fourth win of the season with three innings of scoreless relief against Cornell (3/21), striking out three and allowing just one hit ... Tossed 3.1 innings of relief in Duke series (3/23-25) with four strikeouts and one unearned run ... Threw a scoreless eighth frame with a strikeout at James Madison (3/27).

2012 Notes: Played in three games in the Kennesaw State Tournament (2/17-19) and recorded Tech's first outfield assist of the year in the ninth inning to help preserve the win versus Bradley (2/17) ... Scored a run in wins over Iowa (2/26) and at High Point (2/28), both in pinch-running situations ... Had a career day against Yale (3/3-62) with a three-hit, three-run, three-RBI effort including a triple and stolen base ... Also knocked in a run in first game of day against the Bulldogs ... Combined to go 3-for-3 with an RBI and run scored in Virginia series (3/9-11) ... Had two hits and a run scored versus Wagner (3/14) ... Hit a pinch-hit RBI double in victory at Georgia Tech (3/17) ... Had an RBI single and scored a run against Cornell (3/20) and was also hit by a pitch twice in the two games ... Came through with another pinch-hit and was a combined 2-for-2 in the game against Duke (3/24).

5 Chad Pinder

c	15	40	100	n / n	л	v	2
SO.,	IF,	0-2,	192,	K/K_{r}	Poquoson,	Va.	-

Seaso 5, vs. Br 2 (4x), I 4, vs. Br 1, vs. Br 1 (2x), I 4, vs. Br 2, vs. Co 1 (5x), I	adley (ast at (adley (adley (ast at (adley (ornell (3	2/18/1 Seorgia 2/18/1 2/18/1 Seorgia 2/18/1 3/21/12	Fech (3 2) 2) Fech (3 2)	8/16,				Ri 2 3 H R	lits Uns Bs Bs IRs BI BB SB		Career High 5, vs. Bradley (2/18/12) 2 (10x), last at Georgia Tech (3/17/12) 4, vs. Bradley (2/18/12) 1 (5x), last vs. Bradley (2/18/12) 1 (5x), last at Georgia Tech (3/16/12) 4, vs. Bradley (2/18/12) 2 (2x), last vs. Cornell (3/21/12)							
Year	Avg	GP-GS	<u>AB</u>	R	H	2B	3B	HR	RBI	TB	SLG%	BB-HBP	<u>S0</u>	<u></u>	1ia (3/1 <u>SF-SH</u>	<u>SB-A</u>		
2011 .317 37-27 104 21 33 3							4	3	14	53	.510	7-2	19	.368	1-0	4-5		
2012	.365	25-25	104	20	38	14	1	2	20	60	.577	7-5	19	.431	0-1	5-6		
TOTAL	TOTAL .341 62-52 208 41 71 17						5	5	34	113	.543	14-7	38	.400	1-1	9-11		

2012 Notes: Had a hit in all four games of the Kennesaw State Tournament (2/17-19), while setting an ACC and a Tech school record in the process ... Against the Owls (2/17), scored a run, and in the ninth, hit a game-winning RBI double ... Followed that with a 5-for-6 day against Bradley (2/18) that included the record four doubles, and also hit a triple and notched a career-high four RBI ... Continued with hits in all four games at the Baseball at the Beach Tournament (2/24-26) ... Had two hits, including a double, two runs scored and an RBI versus West Virginia (2/24) ... Also had two hits at Coastal Carolina (2/25) and scored a run against Iowa (2/26) ... Registered an RBI double at High Point (2/28) and also scored a run ... Extended his hitting streak to 11 games with a three-hit day in a doubleheader against Yale (3/3), with a double in each game, a home run, three runs scored and four RBI ... Had a pair of doubles and three RBI in the Virginia series (3/9-11) ... Combined for five hits, including two doubles, three runs and three RBI against Radford (3/13) and Wagner (3/14) ... Had six hits, four runs and two RBI in Georgia Tech series (3/16-18), which included hitting a solo home run ... Against Cornell (3/20-21), had three hits, including a double, three walks, two runs and an RBI ... Had three hits and scored a run in series against Duke (3/23-25) ... Was on base three times at James Madison (3/27) with a single, a walk and an HBP.

PLAYER/PITCHER BIOS

PLAYER/PITCHER BIOS



6 Logan Bible

Fr., OF, 5-11, 182, L/L, Raleigh, N.C. 2012 Notes:

Seaso	n Hig	jh												Co	areer	High
								H	lits							
								R	uns							
								2	2Bs							
									Bs							
									IRs							
									RBI							
_									Bs							
_									Bs							
								2	502							
Year	Avg	GP-GS	AB	R	H	2B	3B	HR	RBI	TB	SLG%	BB-HBP	SO	OB %	SF-SH	SB-A
2012	-	-	-	-	-	-	-	-	-	-	-	-	-	-	-	-
TOTAL	-	-	-	-	-	-	-	-	-	-	-	-	-	-	-	-

7 G	abe	Ort	iz			Sr.	, 0	F, (5-2,	19	5, R/I	R, Pano	amo	a City	r, Pan	ama	
Seasa	n Hia	ıh												C	areer	Hiah	
		3/4/12)					Н	lits			3 (2x),	last v				
		3/4/12						R	uns						e G2 (3/		
		Wagner		/12)				2	2Bs			1 (11x), l					
-		•	• •					3	Bs			1 (3x), I					
								H	IRs			1 (3x), I	ast v	s. NC A	&T (4/2	26/11)	
		lames M			27/	12)		F	RBI			3 (2x),	last v	s. NC A	&T (4/2	26/11)	
1 (3x),	last at \	/irginia	(3/10,	/12)				B	Bs			2,	vs. N	iagara	G1 (2/2	26/11)	
1 (3x),	last at \	/irginia	(3/10,	/12)				S	Bs			2,	vs. N	iagara	G1 (2/2	26/11)	
Year	Avq	GP-GS	AB	R	Н	2B	3B	HR	RBI	TB	SLG%	BB-HBP	SO	OB %	SF-SH	SB-A	
2009*	.750	5-0	4	1	3	0	0	0	1	3	.750	0-0	1	.750	0-0	0-0	
2011	.276	39-22	87	16	24	8	3	3	13	47	.540	6-2	24	.327	3-2	3-4	
2012	.235	18-10	34	11	8	3	Ō	Ō	5	11	.324	3-7	7	.409	0-0	3-3	
OTAL	.280	62-32	125	28	35	11	3	3	19	61	.488	9-9	32	.363	3-2	6-7	
° at Vande	erbilt																
8 A	lex	Perc	ez						Fr	. IF	/P. 5	9, 157	7. L	/R. N	liami.	Fla.	
										,	,.,.	.,	, -,	.,	,		
	n Hig													C	ireer	High	
		Wagner		/12)					lits							same	
		3/14/1			,				uns							same	
		lames M		ı (3/	27/	12)			Bs							same	
1, at Vir	ginia (3	3/9/12)							Bs							same	
-			10	/o7 /	101				IRs								
		es Madis			12)				RBI							same	
		Yale G2			/10				Bs							same	
i (3x),	last at (Georgia	lech (3/ I/	/ 12			2	Bs							same	

2012 Notes: Had a double and two runs scored in Tech's season opener against Bradley (2/17) ... Was hit by a pair of pitches and scored a run versus the Braves (2/18) ... Scored a run versus Iowa (2/26) ... In two-game with Yale (3/3-4), had three hits, four runs scored and one RBI ... Scored a run and stole a base at Virginia (3/10) ... Hit a double and scored a run versus Wagner (3/14) ... Knocked in two with a pinch-hit single against Cornell (3/20) and also had a single the next day against the Big Red ... Had two RBI and scored a run at James Madison (3/27).

2012 Notes: Had a hit in every game of the Kennesaw State Tournament (2/17-19), while scoring a run and driving in one against Bradley (2/18) and notching another RBI versus the Owls (2/19) ... Had an RBI in all four games at the Baseball at the Beach Tournament (2/24/26) and a hit in three, while scoring a run versus West Virginia (2/24) ... Cross the plate twice at High Point (2/28), after drawing a pair of walks ... Also tied a Tech record for most assists in a single game with 10 assists ... In four-game series with Yale (3/3-4), had four hits, two runs and five RBI, while also drawing four walks ... Hit a triple, scored a run and drove in another at Virginia (3/9) ... Also had another run and RBI in the other two games (3/10-11) against the Cavaliers ... Scored three runs versus Wagner (3/14) and had a pair of hits ... Notched a pair of doubles, a pair of RBI and walked twice in Georgia Tech series (3/16-18) ... In series against Duke (3/23-25), had a double, scored a run and plated another ... Scored one run and notched a two-RBI double at James Madison (3/27).

9 Kyle Prats

<u>Avg GP-GS AB R</u>

.220 27-27 91

13 20 5

.220 27-27 91 13 20 5 1 0 18 27 .297

1 0 18 27 .297

Year

2012

TOTAL

Fr., OF, 5-5, 137, L/L, Miami, Fla. 2012 Notes:

3-4

<u>SB-A</u>

3-4 3-4

Seaso	n Hig	ıh												C	ireer	High
	-							H	lits							
								R	uns							
								2	Bs							
								3	Bs							
								H	Rs							
-								F	BI							
								B	Bs							
									Bs							
Year	Avq	GP-GS	AB	R	H	2B	3B	HR	RBI	TB	SLG%	BB-HBP	SO	OB %	SF-SH	SB-A
2012		-	-	-	-	-	-	-	-	-	-	-	-	-	-	-
TOTAL	-	-	-	-	-	-	-	-	-	-	-	-	-	-	-	-

H 2B 3B HR RBI TB SLG% BB-HBP SO OB% SF-SH

14-3 17 .333 3-4

14-3 17 .333



11 Marc Zecchino

rSr., P, 6-0, 194, R/R, Hazlet, N.J.

Seaso	n Higl	h										Ca	iree	r High
7.0, at V	/irginia (3/11/	12)			IP				9.0	, vs. Hi	igh Poi	int (4/	′28/Ŏ9)
	last at G			/18/	12)	Ks	;		1	2, at	Wake I	Forest	G1 (4,	/10/11)
3 (3x),	last vs. D)ukē (3	/24/1	2)		BB	s			6, 1	/s. Flor	ida Sta	ate (4	/16/11)
11, at G	eorgia Te	ech (3⁄	[18/12])		Hit	s			11,	at Geo	rgia Te	ech (3)	/18/12)
7, at Ge	orgia Teo	:h (3/1	8/12)			Rur	15			9, vs.	. Jame	s Madi	son (4	/8/09)
6, at Ge	orgia Te	ch (3/1	18/12)			ER	s			8, vs.	. Jame	s Madi	son (4	/8/09)
2, vs. G	eorge Mo	ison (2	/25/1	2)		HBF	s				4, vs. I	Kentuc	ky (2/	(19/10)
2 (2x),	last vs. C	eorge	Mason	(2/2!)	5/12)	WP	s	2 (7x), l	ast vs.	Georg	e Maso	on (2/	(25/12)
Year	ERA	W-L	Арр	GS	CG	SHO-CB	SV	IP	H	R	ER	BB	SO	B/Avg
2009	7.61	2-3	12	5	1	0-0	0	47.1	58	45	40	20	31	.302
2010	1 71	1.1	1/	2	٥	0.2	0	122	37	27	22	15	26	236

2010 .236 1-1 U-2 43.7 76 2011 14 14 ٥ 0-1 ۵ 85.0 83 50 44 32 97 .264 4.66 6-5 2012 4.63 2-3 6 0 0-0 0 35.0 38 20 18 11 26 .268 6 11-12 27 211.0 216 142 125 78 .268 TOTAL 5.33 46 1 0-3 0 180

12 Jake Joyce

Jr., P, 6-0, 185, R/R, Collinsville, Va.

3, vs. Yo	on High ale G1 (3	8/4/12				IP			3	.2, vs		Caroli	ina (3,	r High /19/11)
	ale G1 (3 last vs. (/12)		Ks BB		3 (3x), I	ast at				3/4/12) /10/11)
	ale G1 (3			Hits 6, vs. Florida State (4/										
2 (2x), 2 (2x)	last at G last at G	eorgia eorgia	lech (3 Tech (3	/18/	12) 12)	Rur ER								4/1/11) 4/1/11)
		-	ioen (e	, 10,	,	HBI	S	1	(6x),	last v	s. Géo	rgia Te	ch (5⁄	/19/11)
1, vs. D	uke (3/2	23/12)				WP	s				2, v	rs. Virg	inia (4	4/1/11)
Year	ERA	W-L	Арр	GS	CG	SHO-CB	SV	IP	H	R	ER	BB	SO	B/Avg
2010	5.68	1-0	15	0	0	0-1	0	19.0	24	14	12	9	21	.316
2011	6.03	2-3	23	0	0	0-0	3	34.1	27	25	23	24	37	.218
2012	3.24	1-0	16	0	0	0-0	2	16.2	18	6	6	3	26	.277
TOTAL	5.27	4-3	54	0	0	0-1	5	70.0	69	45	41	36	84	.260

13 Devin Burke

r-So., P, 6-1, 208, R/R, Darien, Conn.

Season High		Career High
3.0, at James Madison (3/27/12)	IP	5.0 (2x), last at NC Central (3/31/10)*
1, at James Madison (3/27/12)	Ks	5, at NC Central (3/31/10)*
2, at James Madison (3/27/12)	BBs	2 (2x), last at James Madison (3/27/12)
2 (2x), last at James Madison (3/27/12)	Hits	7, vs. Florida State (4/16/10)*
1, vs. Wagner (3/14/12)	Runs	6, vs. Florida State (4/16/10)*
1, vs. Wagner (3/14/12)	ERs	6, vs. Florida State (4/16/10)*
1, at James Madison (3/27/12)	HBPs	at James Madison (3/27/12)
_ ()) (WPs	2, vs. Quinnipiac (3/8/10)*
		, , , , , , , , , , , , , , , , , , ,
Year ERA W-L App GS CG	SHO-CB SV	IP H R ER BB SO B/Avq
2010* 8.13 3-1 11 3 0	0-0 0	27.2 40 29 25 10 17 .331
2012 1.80 0-0 3 1 0	0-0 0	5.0 4 1 1 2 1 .222

14 Joe Mantiply

3-1 14

0

0-0

TOTAL

* at Duke

7.16

Ir.	Ρ.	6-4.	208.	R/I.	Danville,	Va
J /	• /	U - 1	200,		Danyme,	, u.

12 18

.317

0 32.2 44 30 26

			-	-										
Seaso	n Hig	h										Co	aree	r High
7.0 (3x)	, last at	Virginio	a (3/1	0/12)		IP)			8.	0, vs.	Bryan	t G1 (3	3/4/11)
6, vs. Y	ile G1 (3/3/12) (<i>.</i> .		Ks	5			9 (2)	k), last	t at Du	ıke (4	/29/11)
3, at Co				12)		BB	s			5, 1	/s. Cle	mson (G1 (̀5́/	′14́/11)
9 [′] (2x),	last vs.	Duke (3	/23/1	2)		Hit	s			11. at	Bosto	n Colle	ae (3/	/25/11)
5. at Ge	oraia Te	ech (3/1	7/12)	'		Rur	15							/18//11)
		ech (3/1				ER	s							/18/11)
		eorgia			12)	HBI	Ps	1	2 (4x)					/19/11)
2, at Ke					'	WP	s							(17/12)
,			, ,	'				,	"				,	, ,
Year	ERA	W-L	App	GS	CG	SHO-CB	SV	IP	Н	R	ER	BB	SO	B/Avg
2010	5.62	4-1	22	7	0	0-3	0	57.2	67	40	36	18	59	.293
2011	4.36	5-8	14	14	0	0-0	0	84.2	97	50	41	32	66	.292
2012	2.97	3-1	6	6	Ó	0-0	Ó	39.1	41	18	13	7	24	.265
TOTAL	4.46	12-10	42	27	Ó	0-3	Ó	181.2	205	108	90	57	149	.286

PLAYER/PITCHER BIOS

2012 Notes: Earned his 10th career victory at Tech with a 5.0-inning, six-strikeout, two-hit, no-run effort against Bradley (2/18) ... Tossed 6.1 frames versus George Mason (2/25) and struck out five, but allowed five runs in a losing effort ... Got win No. 2 of the season in a six-inning, two-strikeout effort against Yale (3/3-G2), allowing just two earned runs ... Tossed seven innings at Virginia (3/11), allowing three runs on six hits with four strikeouts in a no-decision effort ... Struck out six and allowed six earned runs over six innings of work at Georgia Tech (3/18), suffering the loss ... Suffered the loss against Duke (3/24) after throwing 4.2 innings with three strikeouts and two earned runs.

2012 Notes: Picked up his first win of the season in the season opener versus Bradley (2/17) by striking out the final batter of the eighth before the Hokies took the lead in the ninth ... Did not allow a single run in three outings at the Baseball at the Beach Tournament (2/24-26), which included a strikeout against the only batter he faced at Coastal Carolina (2/25) and a strikeout in 0.2 innings versus George Mason (2/25) ... Tossed 2.0 innings with one strikeout at High Point (2/28) ... In two outings against Yale (3/3-4), threw four total frames, struck out seven Bulldogs, but allowed his first two runs of the year on a home run ... Appeared in two games at Virginia (3/9-11), allowing one run in 0.2 innings with a strikeout ... Threw a scoreless ninth frame against Wagner (3/14) with two strikeous ... Struck out the side in the next day against the Yellow Jackets ... Struck out two in the ninth against Cornell (3/20) ... Threw a combined 2.1 innings of scoreless relief in the Duke series (3/23-25), and struck out the side in the ninth on Sunday ... Picked up his second save with a scoreless ninth at James Madison (3/27) with a strikeout.

2012 Notes: Saw his first action as a Hokie, with one inning pitched versus Wagner (3/14), allowing one run on two hits ... Tossed a perfect eighth frame versus his former school, Duke (3/24) ... Made a start at James Madison (3/27), and did not allow a run and struck out one over three frames.

2012 Notes: At Kennesaw State (2/17), struck out five Owls over seven innings and did not allow an earned run in a no-decision effort ... Won his 10th game as a Hokie with a solid 5.2-inning, five-hit, one-earned run, five-strikeout performance in a 3-1 win at Coastal Carolina (2/25) ... Earned his second win of the year with seven frames against Yale (3/3-G1), allowing no earned runs (three unearned) and striking out a season-high six Bulldogs ... Threw seven frames at Virginia (3/10) allowing three runs, but earned a no-decision ... Posted his third win of the season with a 6.2-inning, five-strikeout effort at Georgia Tech (3/17), allowing six hits and five runs ... Suffered the loss against Duke (3/23) after a six-inning, four-run allowed effort.



Sr., IF, 5-5, 184, R/R, Bellflower, Calif. 2012

13-1 8 .393 2-2

27-11 29

Season High		Career High
3, vs. Radford (3/13/12)	Hits	4, at Duke (4/29/11)
3 (2x), last vs. Radford (3/13/12)	Runs	3 (2x), last vs. Radford (3/13/12)
2, vs. Cornell (3/20/12)	2Bs	2 (2x), last vs. Cornell (3/20/12)
-	3Bs	
	HRs	1 vs. Georgia Tech (5/20/11)
2 (5x), last at James Madison (3/27/12)	RBI	3, at Liberty (3/22/11)
2 (3x), last vs. Yale G2 (3/4/12)	BBs	2 (3x), last vs. Yale G2 (3/4/12)
1 (2x), last at James Madison (3/27/12)	SBs	1 (4x), last at James Madison (3/27/12)
Year Avg GP-GS AB R H 2B	3B HR RBI TB	SLG% BB-HBP SO OB% SF-SH SB-A
2011 .253 55-55 178 29 45 9	0 1 20 57	.320 14-10 21 .337 3-14 2-2

98 .345

0 0 18 41 .387

2012 Notes: In the Kennesaw State Tournament (2/17-19), had an RBI in the season opener against Bradley (2/17), had two hits and an RBI against the Owls that night, had a single and scored two runs against the Braves (2/18), and had a fourth hit against the hosts on Sunday (2/19) ... Notched his first double of the year at Coastal Carolina (2/25) ... Also had a hit against George Mason (2/25) and Iowa (2/26) ... Had two hits, including a two-RBI double, at High Point (2/28) ... In four-game series with Yale (3/3-4), had eight hits total (two in each game), walked four times, scored six times and drove in six runs ... Had two two-hit games in Virginia series (3/9-11), while scoring twice and driving in one ... Had four hits, four runs and one RBI combined versus Radford (3/13) and Wagner (3/14) ... Combined for two hits, both doubles, two runs, two walks and one RBI in Cornell series (3/20-21) ...Had three hits, including an RBI double, in the Duke series (3/23-25) ... Hit a double and a two-RBI single and also stole a base at James Madison (3/27).

PLAYER/PITCHER BIOS

16 Ryan Burns

.321 27-27 106 16 34 7

.278 82-82 284 45 79 16 0 1 38

2012

TOTAL

15 Johnny Morales

Fr., IF/C, 6-1, 201, R/R, Miami, Fla. 2012 Notes

.358 5-16

2-4

4-6

Seaso	n Hig	jh												Co	ireer	High
								H	lits							
								R	uns							
								2	Bs							
								3	Bs							
									Rs							
									BI							
									Bs							_
_									Bs							
								3	D2							
Year	Avg	GP-GS	AB	R	H	2B	3B	HR	RBI	TB	SLG%	BB-HBP	SO	OB %	SF-SH	SB-A
2012	-	-	-	-	-	-	-	-	-	-	-	-	-	-	-	-
TOTAL	-	-	-	-	-	-	-	-	-	-	-	-	•	-	-	-

17 Jake Atwell Sr., OF/P, 5-10, 190, L/L, El Dorado, Ark. **Season High Career High** 4, at Georgia Tech (3/17/12) Hits 4, at Georgia Tech (3/17/12) 4, at Georgia Tech (3/17/12) 4, at Georgia Tech (3/17/12) Runs 1 (4x), last at Virginia (3/11/12) 2Bs 1 (9x), last at Virginia (3/11/12) 1 (7x), last vs. Duke (3/25/12) 2, at Georgia Tech (3/17/12) 1 (4x), last vs. Duke (3/23/12) 3Bs 2, at Georgia Tech (3/17/12) HRs 3 (2x), last at Georgia Tech (3/17/12) RBI 3 (5x), last at Georgia Tech (3/17/12) 3, at Virginia (3/9/12) BBs 3 (2x), last at Virginia (3/9/12) 2 (2x), last at Georgia Tech (3/17/12) SBs 2 (3x), last at Georgia Tech (3/17/12) AB <u>r h 2b</u> <u>3B HR RBI TB SLG%</u> BB-HBP SO OB% SF-SH SB-A Year Avg GP-GS 2011 .304 38-30 125 30 38 5 3 2 19 55 .440 18-2 21 .397 1-0 5-6 4 18 59 2012 .393 24-24 89 24 35 4 4 13-2 15 .472 6-7 .663 2-1

6 37 114 .533

31-4 36 .429

3-1 11-13

2012 Notes: Had four hits, four RBI and five runs scored in the Kennesaw State Tournament (2/17-19), which included a two-hit day versus Bradley (2/17) with a two-run home run, a two-hit day against the Owls the same day, and a two-RBI, two-run scored game versus the Braves (2/18) ... Had four hits at the Basehall at the Beach Tournament (2/24-26), which included a double and a run scored versus West Virginia (2/24), a triple and a run scored at Caostal Carolina (2/26), a two-hit day with a triple and run scored against George Mason (2/25) and a sacrifice fly RBI versus Iowa (2/26)... Notched another double, run and RBI at High Point (2/28)... In four-game series against Yale (3/3-4), had seven hits including a triple and home run, drew three walks, scored six runs and added three RBI... Had five hits in the Virginia series (3/9-11), with a pair of doubles, an RBI, a run scored and three stolen bases ... Against Radford (3/13) and Wagner (3/14), combined for three hits, five RBI and three runs ... Had a career day in second game of series at Georgia Tech (3/17), with two home runs - hitting the first pitch of the game out - three RBI, four runs scored, four hits total, two stolen bases and a walk ... Reached base six times in the Duke series (3/2-25) with four hits, including a triple, and two walks, but was only brought home once.

17 Jake Atwell

.341

TOTAL

62-54 214 54 73 9 7

Season High 1.0 (3x), last at V		- 12/1	(10)		IP	,			• • • •	رد. <u>E</u> lou			r High /15/11)
			0/ 12]		K				Ζ.Ζ, \				
2, at Virginia (3/			10 /	- / 1									(25/11)
1 (2x), last at Co				25/12)	BB	S	2	! (4x),	last v	s. Hor	ida Sta	ite (4/	(17/11)
2 (2x), last at Vir	ginia	(3/10/	/12)		Hit	s		3 (3x), last	vs. Cle	mson	G2 (5,	/14/11)
1, at Virginia (3/	10/12		•		Rui	15				4, at I	Maryla	nd (4)	/24/11)
1, at Virginia (3/					ER	s							/14/11)
-	-7	'			HB	Ps	1	(3x).					′19́/11)́
1, at Virginia (3/	10/12	2)			WF		•	(0.1)		3, vs.	Radfo	ord (3/	/29/11)
<u>Year</u> ERA	W-L	App	GS	CG	SHO-CB	SV	IP	H	R	ER	BB	S0	B/Avg
2011 3.48	0-0	18	0	0	0-1	1	20.2	21	12	8	10	18	.266
2012 3.00	0-1	3	0	0	0-0	1	3.0	4	1	1	2	3	.333
TOTAL 3.42	0-1	21	0	0	0-1	2	23.2	25	13	9	12	21	.275

on the mound Career High Lorida State (4/15/11) 2012 Notes: Earned his first save of the year versus Bradley (2/17), throwing a scoreless ninth inning in the season opener ... Threw a scoreless seventh frame with one strikeout in Hokies' 3-1 win at Coastal Carolina (2/25) ... Struck out two in one inning pitched at Virginia (3/10), but allowed a run on two hits.



18 Andrew Aizenstadt r-Sr., P, 6-3, 195, R/R, Norwell, Mass.

Seaso	n Higl	h										Co	iree	r High
6.1, vs.	Duke (3,	/25/12	2)			IP)							same
	last vs. C					Ks	5							same
3 (2x),	last vs. D)uke (3	/25/1	2)		BB	s							same
	uke (3/2			•		Hit	s							same
5, vs. D	uke (3/2	25/12)				Rui	15							same
5, vs. D	uke (3/2	25/12)				ER	s							same
	gh Point					HB	Ps							same
1 (2x),	last vs. V	Vest Vir	ginia (2/24,	/12)	WF	's							same
			• •											
Year	ERA	W-L	App	GS	CG	SHO-CB	SV	IP	H	R	ER	BB	SO	B/Avg
2012	3.46	2-1	9	2	0	0-0	0	26.0	24	12	10	12	28	.247
TOTAL	3.46	2-1	9	2	0	0-0	0	26.0	24	12	10	12	28	.247

20 Andrew Rash

r-Jr., OF, 5-11, 190, R/R, Anderson, S.C.

So., P, 6-1, 195, L/L, Waterford, Conn.

Season High 2 (7x), last vs. Duke (3/23/12) 2 (5x), last at Georgia Tech (3/17/12) 1 (5x), last vs. Cornell (3/21/12) 1, at Virginia (3/9/12) 1 (5x), last vs. Radford (3/13/12) 4, vs. Yale G2 (3/4/12) 2, vs. Duke (3/25/12) 2, vs. Vale G1 (3/3/12)	Hits Runs 2Bs 3Bs HRs RBI BB SR	Career High 3 (9x), last at Duke (4/30/11) 4, vs. Niagara (2/25/11) 2 (3x), last vs. Florida State (4/17/11) 1 (2x), last at Virginia (3/9/12) 2 (3x), last at Maryland (4/23/11) 4 (5x), last vs. Yale G2 (3/4/12) 3, vs. Tennessee Tech (2/19/11) 2, vs. Vale G1 (3/2/12)
2, vs. Yale G1 (3/3/12)	SB	2, vs. Yale G1 (3/3/12)

Year	Avg	GP-GS	AB	R	Н	2B	3B	HR	RBI	TB	SLG%	BB-HBP	SO	0B%	SF-SH	SB-A
2010	.344	39-20	90	18	31	6	1	6	16	57	.633	5-3	21	.394	1-0	0-1
2011	.335	51-51	191	49	64	17	0	18	53	135	.707	18-10	50	.416	2-0	4-7
2012	.248	27-27	105	19	26	5	1	5	20	48	.457	6-7	27	.331	0-1	5-5
TOTAL	.313	117-98	386	86	121	28	2	29	89	240	.622	29-20	98	.388	3-1	9-13

21 Colin O'Keefe

Seaso	on Higl	1										Ca	iree	r High
5.0 (2x), last vs.	Wagn	er (3/1	4/12)	IP)		5.0	(2x),	last vs	. Wagr	1er (3,	/14/12)
6 (2x),	last vs. V	Vagner	(3/14)	/12)		Ks		6	(2x),	last vs	. Wagr	1er (3/	/14/12)	
	ornell (3,			•		BB	s		4	(2x)	last v	s. Corn	ell (3	/21/12)
	last vs. Ý			12)		Hit		5, at Liberty (3/22/11						
	last , vs.					Rui	ns							/22/11)
3, vs. C	3, vs. Cornell (3/21/12)						ERs 5, at Libert							
	last vs. Ć			′12)		HBI		2	(2x)				/21/12)	
- "			(-/ /	'		WF	Ps S			• "				/6/11)
Year	ERA	W-L	App	GS	CG	SHO-CB	SV	IP	H	R	ER	BB	SO	B/Avg
2011	12.46	0-0	3	2	0	0-0	0	4.1	8	8	6	6	4	.400
2012	3.65	2-0	5	3	0	0-1	0	12.1	9	7	5	8	17	.196
TOTAL	5.94	2-0	8	5	0	0-1	0	16.2	17	15	11	14	21	.258

22 Manny Martir

r-Sr	P.	6-3	210	R/R	Jacksonville, Fla.
1-01.7	1,	0-0,	210,	N/N_{i}	JUCKSONVINE, IN.

		-														
Seaso	on Hig	h										Co	iree	r High		
7.0, vs.	Bradley	(2/17)	/12)			IP			7.0	(2x),	last vs.	Bradl	ey (2/	(17/12)		
8, vs. Bi	radley (2	2/17/1	2)			Ks	10, vs. VMI (3/30/10)									
	eorgia Te					BB	5 (2x), last at Florida State (4/4/10)									
9, at Ge	eorgia Te	ch (3⁄1	16/12)			Hit	s		•					/16/12)		
9, at Ge	orgia Te	ch (3⁄1	16/12)			Rur	15			9,	at Geo	rgia Te	ech (3/	/16/12)		
	orgia Te					ERs					9, at Georgia Tech (3/16/12)					
2, at Vii	rginia (3	/9/12) · ·			HBPs 2, at Vir										
	est Virgi)		WP	s			3	, at Flo	rida Š	tate (4	/4/10)		
		• •	,	•									•	· · ·		
Year	ERA	W-L	App	GS	CG	SHO-CB	SV	IP	Η	R	ER	BB	SO	B/Avg		
2010	7.97	4-3	12	5	0	0-2	0	35.0	36	33	31	21	39	.263		
2011	3.71	2-1	25	1	0	0-1	44	25	21	36	41	.228				
2012	5.21	0-1	4	4	0	0-0	0	19.0	13	11	11	10	20	.200		
TOTAL	5.40	6-5	41	10	0	0-3	2	105.0	93	69	63	67	100	.235		

PLAYER/PITCHER BIOS

2012 Notes: Threw three innings of relief against Bradley (2/18), struck out five batters and allowed one unearned run ... Picked up the win in relief versus West Virginia (2/24) after allowing just one earned run in 2.1 innings pitched and striking out five as Tech rallied for the win ... Tossed a season-high 4.1 innings in first Hokie start, allowing just two earned runs and striking out two at High Point (2/28) ... Struck out the side in the seventh against Yale (3/3-G2) ... Threw 3.1 innings of relief at Virginia (3/9), allowing two runs on two hits while striking out three ... Tossed a scoreless frame with two strikeouts versus Radford (3/13) ... Threw 4.1 innings of relief against Cornell (3/20), allowing just one unearned run and striking out five to pick up his second win of the season ... In first ACC start, took the loss after allowing five runs over 6.1 frames while striking out four.

2012 Notes: Twice named preseason third team All-American as an outfielder by both Louisville Slugger, as chosen by Collegiate Baseball, and the NCBWA ... Homered in his second at-bat of the season, versus Bradley (2/17) and later singled and scored a run ... Also singled and scored a run against Kennesaw State (2/19) ... Hit a double and scored a run at Coastal Carolina (2/25) ... Knocked in a run and scored the game winner in Tech's 4.3 walk-off win against Iowa (2/26) ... Had two hits, scored two runs and drove in another at High Point (2/28) ... In four-game series with Yale (3/3-4), had five hits, included a pair of home runs, scored four times, drove in five runs and hit a walk-off solo home run in the ninth in Sunday's game 1, 6-5 victory ... At Virginia series (3/9-11), had three hits, including a triple and home run, and scored four runs ... Drove in a combined four runs on two hits, including a home run, against Radford (3/13) and Wagner (3/14) ... Had two hits, a walk, a stolen base, a hit-by-pitch, scored two runs and drove in two more in win at Georgia Tech (3/17) ... Knocked in four runs with two doubles in Cornell series (3/20-21), while also scoring a run ... Was hit by two pitches in the series as well, which included in the ninth with the bases loaded to plate the game-winning run in another walk-off win (3/21) ... Reached base six times in the Duke series (3/23-25) by three three hits, two walks and an HBP.

2012 Notes: Threw a scoreless ninth inning against Bradley (2/18) and struck out two ... Worked 0.2 innings versus West Virginia (2/24) with a strikeout, but allowed three runs, one earned ... Earned his first win of the year in his first start in a combined-shutout effort against Yale (3/4-G2), tossing five frames with a career-high six strikeouts ... Picked up his second win with another 5.0-inning, six-strikeout performance, allowing just two hits and one run against Wagner (3/14) ... Struck out two, but allowed three runs in a start against Cornell (3/21).

2012 Notes: Tossed a career-high tying seven innings in the season opener versus Bradley (2/17) with eight strikeouts and allowed just two hits and one earned run ... Threw four frames versus West Virginia (2/24), striking out five and not allowing a hit ... Tossed four innings at Virginia (3/9), allowing just one run on two hits with four strikeouts ... Suffered the loss in the series opener at Georgia Tech (3/16), allowing nine runs in four innings with three strikeouts.

PLAYER/PITCHER BIOS



23 Jake Conway

Fr., C, 5-10 160 R/R, Haymarket Va. 2012 Notes:

Seaso	n Hig	jh												Co	areer	High	
								H	lits								
								R	uns								
					2Bs												
				285													
		3Bs — HRs —															
_				HKs – RBI –													
_									Bs								
_									Bs								
								2	502								
Year	Avg	GP-GS	AB	R	H	2B	3B	HR	RBI	TB	SLG%	BB-HBP	SO	0 B%	SF-SH	SB-A	
2012	-	-	-	-													
TOTAL	-	-	-	-	-	-		-		-	-			-	-	-	

24	Ricky	Hod	aes

24 Ricky Hodges	9, 165, L/L, Darien, Conn. d	
Season High 1.0 (2x), last vs. Duke (3/24/12)	IP Ks	Career High ^w same
– 2, vs. Duke (3/24/12) 2 (2x), last vs. Duke (3/24/12) 4, at High Point (2/28/12) 4, at High Point (2/28/12) 1, at High Point (2/28/12) –	RS BBs Hits Runs ERs HBPs WPs	same same same same same
<u>Year ERA W-L App GS</u> 2012 27.00 0-0 3 0 TOTAL 27.00 0-0 3 0	CG SHO-CB SV IP 0 0-0 0 2.0 0 0-0 0 2.0	H R ER BB SO B/Avg 4 6 6 4 0 .444 4 6 6 4 0 .444

2012 Notes: Struggled in his first outing as a Hokie, allowing two hits, a walk and hit a batter and did not register an out at High Point (2/28) ... Worked a scoreless eighth inning against Yale (3/3-G2) walking just one Bulldog ... Allowed two runs over one frame of work versus Duke (3/24).

25	Sea	n Ke	se	lic	d		F	r.,	IF, d	5-2,	202,	l/l, G	len	Gar	dner,	N.J.
Seaso	n Hig	h												Co	areer	High
3, at Ke	nnesaw	State (2	/19/	(12)				H	lits							same
		t (2/28⁄	(12)	•				R	uns							same
2, at Vir	ginia (:	3/9/12)						2	2Bs							same
								3	Bs							
								H	Rs							
		/irginia (F	RBI							same
1 (6x),	last vs.	Cornell (3/20	/12)				E	Bs							same
								5	Bs							
Year	Avg	GP-GS	AB	R	H	<u>2B</u>	3B	HR	RBI	TB	SLG%	BB-HBP	<u>S0</u>	OB %	SF-SH	SB-A
2012	.267	17-11	45	6	12	2	0	0	4	14	.311	6-0	15	.353	0-1	0-1
TOTAL	.267	17-11	45	6	12	2	0	0	4	14	.311	6-0	15	.353	0-1	0-1

2012 Notes: In first collegiate at-bat, registered a pinch-hit single versus Bradley (2/18) and later scored ... Had a three-hit day against Kennesaw State (2/19) and drove in a run ... Notched a pinch-hit single versus Iowa (2/26) ... Crossed the plate twice and drove in another run at High Point (2/28) ... In four-game series with Yale (3/3-4), had a hit in each game for five total and scored one run ... Notched two doubles, an RBI and a run scored against Virginia (3/9) ... Drew a walk and scored a run in a start against Cornell (3/20).

Season High								Co	iree	r High		
0.2, at James Madison (3/27/12)		IF		sc								
_		Ks				-						
1, at James Madison (3/27/12)		BB	ls							same		
1, at James Madison (3/27/12)		Hit	ts							same		
		Ru	ns									
		ER	s									
1, at James Madison (3/27/12)		HB	Ps							same		
		WF	s									
<u>Year ERA W-L App GS</u>	CG	SHO-CB	SV	IP	H	R	ER	BB	SO	B/Avg		
2012 0.00 0-0 1 0	0	0-0	0	0.2	1	0	0	1	0	.333		
TOTAL 0.00 0-0 1 0	0	0-0	0	0.2	1	0	0	1	0	.333		

on the mound **2012 Notes**: In his first outing as a Hokie at James Madison (3/27), retired the first two batters he faced, but then allowed a single, a walk and a hit batter, but no runners scored.



26 Eddie Campbell So., P, 6-0, 195, L/L, Bridgewater, Mass.

Season High 4.0, vs. Yale 62 (3/4/12) 4, vs. Yale 62 (3/4/12) 3, vs. Radford (3/13/12) 4 (2x), last vs. Duke (3/24/12) 5, vs. Duke (3/24/12) 5, vs. Duke (3/24/12) 2, vs. Cornell (3/20/12) 1 (3x), last at Georgia Tech (3/17/12)						IP Ks BB Hit Rur ER HBI WP	s is is s Ps		2	(2x), 7 (2 5 (2x 5 (2x 5 (2x),	5, vs last vs (x), las (), last (), last last vs	rtford 5. NC A . Niaga st at ET vs. Du vs. Du vs. Du s. Corn	G1 (3) &T (4) Ira (2) SU (4) ke (3) ke (3) ell (3)	r High /16/11) /26/11) /27/11) /19/11) /24/12) /24/12) /20/12) /17/12)
1 (3x), last at Georgia Tech (3/17/12) Year ERA W-L App GS CG 2011 5.08 1-1 9 6 0 2012 7.11 3-0 11 0 0 TOTAL 5.89 4-1 20 6 0					<u>CG</u> 0 0	<u>SHO-CB</u> 0-0 0-1 0-1	<u>SV</u> 0 1 1	IP 28.1 19.0 47.1	H 35 17 52	<u>R</u> 19 17 36	<u>ER</u> 16 15 31	<u>BB</u> 15 15 30	<u>S0</u> 23 20 43	<u>B/Avg</u> .318 .250 .292

27 Tyler Horan r-So., OF, 6-2, 222, L/R, Middleboro, Mass.

Season High		Career High
2 (6x), last vs. Duke (3/23/12)	Hits	3 (2x), last vs. Virginia (4/2/11)
3, vs. Wagner (3/14/12)	Runs	3, vs. Wagner (3/14/12)
1 (4x), last vs. Cornell (3/21/12)	2Bs	2, vs. Virginia (4/2/11)
1, at Georgia Tech (3/16/12)	3Bs	1 (2x), last at Georgia Tech (3/16/11)
2, vs. Duke (3/23/12)	HRs	2, vs. Duke (3/25/12)
2 (6x), last vs. Duke (3/25/12)	RBI	3 (2x), last vs. Virginia (4/2/11)
1 (8x), last vs. Duke (3/24/12)	BBs	1 (10x), last vs. Duke (3/24/12)
1 (4x), last at Virginia (3/9/12)	SBs	1 (7x), last at Virginia (3/9/12)
Year Avg GP-GS AB R H 2B	<u>3B HR RBI TB</u>	<u>SLG% BB-HBP SO OB% SF-SH SB-A</u>

Year	Avg	GP-GS	AB	R	H	2B	3B	HR	RBI	TB	SLG%	BB-HBP	SO	OB %	SF-SH	SB-A
2011	.396	28-9	48	12	19	7	1	3	12	37	.771	2-2	11	.434	1-0	3-4
2012	.256	26-26	90	19	23	4	1	6	18	47	.522	8-9	20	.367	2-1	4-5
TOTAL	.304	54-35	138	31	42	11	2	9	30	84	.609	10-11	31	.389	3-1	7-9

2012 Notes: Had four hits during the Kennesaw State Tournament (2/17-19), which included a game-winning solo home run versus Bradley (2/17) and a two-hit game against the Owls the same day ... Hit a solo home run and scored twice versus West Virginia (2/24) ... Had an RBI double in Tech's 3-1 victory at Coastal Carolina (2/25) ... Also hit a double at High Point (2/28) ... In four-game series with Yale (3/3-4), had four hits, including a home run, scored four runs and drove in four more ... Had two hits, stole a base, scored a run and had an RBI at Virginia (3/9) ... Scored a career-high three runs against Wagner (3/14), with two hits, including a double, and two RBI ... In Georgia Tech series (3/16-18), hit an RBI triple and a two-run home run ... Had two hits, including a double, and two runs scored in the Cornell series (3/20-21) and was also hit by a pair of pitches ... In three-game set with Duke (3/23-25), had three hits, including two solo home runs on Friday, walked once, was hit by a pitch, knocked in four runs and also scored two runs ... At James Madison (3/27), scored a pair of runs after notching a single and another HBP

28 Tanner Mdntyre

Jr., P, 5-10, 178, R/R, Corning, Calif.

Season 5.1, vs. Cor 5, vs. Corne 2, vs. Corne 5, at James	nell (3/ ell (3/2 ell (3/2	21/12 21/12)	2)		IP Ks BB Hit	5 5					Ca	iree	r High same same same same	w vi 5 Si
4, at James 4, at James 1, vs. Geory 1, at James	s Madis s Madis ge Mas	on (3, on (3, on (2,	/27/1 /27/1 /25/1	2) 2) 2)		Rur ER HBI WP	is s Ps							same same same same same	
2012 4	<u>RA</u> .02 .02	<u>W-L</u> 1-0 1-0	<u>App</u> 7 7	<u>GS</u> 0 0	<u>CG</u> 0 0	<u>SHO-CB</u> 0-0 0-0	<u>SV</u> 0 0	<u>IР</u> 15.2 15.2	H 16 16	R 8 8	<u>ER</u> 7 7	<u>BB</u> 4 4	<u>SO</u> 19 19	<u>B/Avg</u> .258 .258	

29 Ronnie Shaban

Sr., IF/P, 6-1, 203, L/R, Moseley, Va.

1 (7x), 1 2, at Ke 1, vs. W – 2, vs. W	est Virg last vs. nnesaw est Virg est Virg	j h inia (2/2 Cornell (State (2 inia (2/2 inia (2/2 Georgia T	3/20 /19/ 24/12 24/12	/12) 12) 2) 2)	/12]			R 2 3 H F	lits Uns Bs Bs IRs BI SB SB		2 (10 1 (9)	7	last v enne , Wes , at H , at H I, vs.	rida Sta s. Buck saw Sta t Virgir ligh Poi ligh Poi N.C. Sta	nell (6/ ite (2/1 ita (2/2 int (4/1 int (4/1 ite (5/2	6/11) /5/10) 9/12) 24/12) 5/09) 5/09) 29/10)
Year	Avq	GP-GS	AB	R	H	2B	3B	HR	RBI	TB	SLG%	BB-HBP	SO	OB %	SF-SH	SB-A
2009	.326	47-45	175	29	57	19	1	4	38	90	.514	6-2	42	.355	0-1	1-2
2010	.346	62-61	237	54	82	20	3	8	67	132	.557	33-5	45	.436	0-2	8-9
2011	.292	54-54	219	31	64	17	4	5	52	104	.475	22-3	49	.362	2-0	4-6
2012	.298	12-12	47	7	14	4	1	0	5	20	.426	3-0	11	.340	0-0	0-0
TOTAL	.320	175-172	678	121	217	60	9	17	162	346	.510	64-10	147	.386	2-3	13-17

2012 Notes: Struggled in his first outing as a Hokie - one inning, two earned runs - against George Mason (2/25) - with a strikeout, but rebounded the next day, picking up the win in relief in Tech's 4-3 walk-off win over lowa (2/26) - one inning, one hit, one strikeout ... Tossed a scoreless ninth in first game versus Yale (3/3), striking out the side ... Struck out four batters over two frames against Wagner (3/14) ... Pitched three frames at Georgia Tech (3/16), allowing just two hits, one run and struck out two ... Fired 5.1 inning of relief against Cornell (3/21), with five strikeouts and allowing just one unearned run ... Struck out three in 2.1 innings of work at James Madison (3/27).

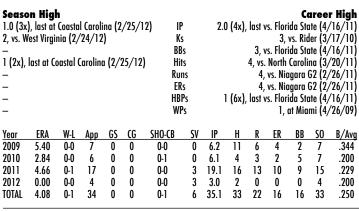
2012 Notes: Had five hits, at least one in each game, scored two runs and drove in two more at the Kennesaw State Tournament (2/17-19), which included three doubles putting him third on the school's all-time list with 59 for his career ... Had a season-high three-hit day versus West Virginia (2/24), with a triple, a run scored and two RBI ... Also had a hit and scored a run at Coastal Carolina (2/25) and had a single versus lowa (2/26) ... In first action in almost three weeks, single in his first plate appearance at Georgia Tech (3/16) and scored a run ... Also had a single and a run scored the next day against the Yellow Jackets (3/17) ... Against Cornell (3/20), notched career double number 60 - tied for second all-time at the school - as part of a two-hit, one run, one RBI game.

PLAYER/PITCHER BIOS

2012 Notes: Threw two relief frames against Kennesaw State (2/19) and struck out three ... Earned his first win of the season with 2.2 innings of scoreless relief at High Point (2/28), while striking out a pair of batters ... Tossed four scoreless innings of relief allowing just two hits and striking out four to combine on a shutout of Yale (3/4-G2), picking up his first career save ... In a pair of games at Virginia (3/9-11) tossed 1.2 innings with two strikeouts ... Picked up a win in relief versus Radford (3/13) with 3.1 innings and three strikeouts ... Worked one frame in Georgia Tech series (3/17) and struck out one batter ... Had two strikeouts in 1.2 innings of relief against Cornell (3/20) ... Suffered through a rough outing against Duke (3/24), allowing five runs in just 0.2 innings ... Picked up the win at James Madison (3/27), after working a scoreless inning of relief with one strikeout.

29 Ronnie Shaban

ALL PLAYER/PITCHER BIOS on the mound 2012 Notes: Tossed a scoreless ninth inning with one strikeout



31 Matt Snyder

Fr., P, 6-4, 175, L/L, Albany, N.Y. 2012 Notes:

Seaso	n Hig	h										Co	iree	r High	
						IP)							_	
	IP														
	BBs														
		Hits — Runs — ERs —													
	Hits — Runs — ERs — HBPs —														
		Runs — ERs —													
	Runs — ERs —														
							-								
Year	ERA	W-L	App	GS	CG	SHO-CB	SV	IP	Н	R	ER	BB	SO	B/Avg	
2012	-	-		-	-	-	-	-	-	-	-	-	-		
TOTAL	-	-	-	-	-	-	-	-	-	-	-	-	-	-	

32 Gary Schneider

Jr., UT, 6-1, 205, L/L, Germantown, Md. 2012 Notes:

Seaso	Hits 4, at Towson (5/4/10)* Runs 2, (4x), last at Wake Forest (5/20/10)* 2Bs 3, at Towson (5/4/10)* 3Bs 1, at Wake Forest (5/22/10)* HRs 1, at Miami (5/1/10)* RBI 2, at Towson (5/4/10)* BBs 2, at Virginia (3/25/11)*															
								H	lits				4, 0	at Tows	on (5/4	/10)*
								R	uns		2, (4	x), last at				
								2	2Bs			-	3, a	at Tows	on (5/4	/10)*
							3	Bs			1, at	Wak	e Fores	t (5/22	/10)*	
- Runs 2, (4x), last at Wake Forest (5/20/10 - 2Bs 3, at Towson (5/4/10 - 3Bs 1, at Wake Forest (5/22/10 - 3Bs 1, at Wake Forest (5/22/10 - HRs 1, at Miami (5/1/10) - RBI 2, at Towson (5/4/10) - BBs 2, at Towson (5/4/10) - BBs 2, at Virginia (3/25/11) - BBs 1 (7x), last vs. Boston College (3/20/11)											/10)*					
- Runs 2, (4x), last at Wake Forest (5/20/10 - 2Bs 3, at Towson (5/4/10 - 3Bs 1, at Wake Forest (5/22/10 - 3Bs 1, at Wake Forest (5/22/10 - HRs 1, at Miami (5/1/10) - HRs 1, at Miami (5/1/10) - BBs 2, at Towson (5/4/10) - BBs 2, at Virginia (3/25/11) - SBs 1 (7x), last vs. Boston College (3/20/11) Year Avg GP-GS AB H 2B 3B HR RBI 20 0B% SF-SH SB																
- Runs 2, (4x), last at Wake Forest (5/20) - 2Bs 3, at Towson (5/4) - 3Bs 1, at Wake Forest (5/22) - 3Bs 1, at Wake Forest (5/22) - HRs 1, at Miami (5/1) - RBI 2, at Towson (5/4) - BBs 2, at Towson (5/4) - BBs 2, at Wirginia (3/25) - SBs 1 (7x), last vs. Boston College (3/20)					/11)*											
- Hits 4, at Towson (5/4/10)* - Runs 2, (4x), last at Wake Forest (5/20/10)* - 2Bs 3, at Towson (5/4/10)* - 2Bs 3, at Towson (5/4/10)* - 3Bs 1, at Wake Forest (5/22/10)* - HRs 1, at Miami (5/1/10)* - RBI 2, at Towson (5/4/10)* - BBs 2, at Towson (5/4/10)* - BBs 2, at Virginia (3/25/11)* - BBs 1 (7x), last vs. Boston College (3/20/11)* - SBs 1 (7x), last vs. Boston College (3/20/11)* - Year Avg GP-GS AB R H 2B 3B HR BB-HBP SO 0B% SF-SH SB-A 2010* 491 29-13 57 14 28 6 1 13 39 684 2-3 8 .508 3-7 2011* .130 29-4 23 2 3 0 0 2 3 .130 </td <td>j/11j*</td>													j/11 j *			
Year	Hits 4, at Towson (5/4/10)* Runs 2, (4x), last at Wake Forest (5/20/10)* 2Bs 3, at Towson (5/4/10)* 2Bs 3, at Towson (5/4/10)* 3Bs 1, at Wake Forest (5/22/10)* HRs 1, at Wake Forest (5/22/10)* BBs 2, at Towson (5/4/10)* BBs 2, at Towson (5/4/10)* BBs 2, at Virginia (3/25/11)* SBs 1 (7x), last vs. Boston College (3/20/11)* Year Avg GP-GS AB R H 2B 3B HR RBI 2.3 8 .508 3-0 3-7 2010* .491 29-13 57 14 28 6 1 1 3 9 .684 2-3 8 .508 3-0 3-7 2011* .130 29-4 23 2 3 0 0 2 3 .130 3-2 10 .286 0-0 4-5															
2010*	.491	29-13	57	14	28	6	1	1	13	39	.684	2-3	8	.508	3-0	3-7
2011*	.130	29-4	23	2	3	0	0	0	2	3	.130	3-2	10	.286	0-0	4-5
2012	-	-	-	-	-	-	-	-	-	-	-	-	-	-	-	-
TOTAL	.388	58-17	80	16	31	6	1	1	15	42	.525	5-5	18	.441	3-0	7-12
<u>* at Maryl</u>	and															

33 Chad Morgan

r-So., C, 5-10, 190, R/R, Springfield, Va.

-	last at (1le G2 (gh Poin last vs. last at \	Georgia 3/3/12 t (2/28/ Yale G2 /irginia) /12) (3/4/ (3/9/	(12) 12)	/12))		Ri 2 3 H R B	lits Uns Bs Bs IRs BI Bs Bs		2 (4		last 3, vs last 4,	. Clems vs. Yale . Clems vs. Yale at Libe	e G2 (3/ on (5/1 e G2 (3/ rty (3/2	5/11) 3/12) 5/11)
Year	Avg	GP-GS	AB	R	H	2B	3B	HR	RBI	TB	SLG%	BB-HBP	SO	0B%	SF-SH	SB-A
2011	.245	43-38	139	21	34	11	0	2	24	51	.367	16-4	35	.340	0-0	0-2
2012	.183	23-21	71	9	13	1	0	2	14	20	.282	8-2	13	.271	4-2	0-1
TOTAL	.224	66-59	210	30	47	12	0	4	38	71	.338	24-6	48	.316	4-2	0-3

2012 Notes: Had a single and drew a walk while making three starts at the Kennesaw State Tournament (2/17-19) ... Hit a single versus George Mason (2/25) ... Knocked in the game-winning run with a sacrifice fly in Tech's 4-3 walk-off win against lowa (2/26) ... Notched two more RBI with a double and scored a run at High Point (2/28) ... In four-game series with Yale (3/3-4), had five hits including two home runs, drew three walks, scored seven times and plated seven more ... Drove in three runs, including two in the top of the ninth to tie the game at Virginia (3/9) and then one in the 11th frame for insurance in the 10-8 Hokie win ... Had two hits in series opener at Georgia Tech (3/16), while drawing a pair of walks and scoring a run the next day.

2012 Notes: Tossed a scoreless ninth inning with one strikeout to earn his first save of the season at Kennesaw State (2/17) ... Picked up a pair of saves at the Baseball at the Beach Tournament (2/24-26), with a perfect frame and two strikeouts versus West Virginia (2/24) and a scoreless inning and one strikeout at Coastal Carolina (2/25).



34 Brendon Hayden Fr., IF/P, 6-5, 205, L/R, Twin Lakes, Wis.

2, vs. Yo 1, vs. Yo 1, vs. Yo 2 (2x), 1 (3x),	ıle G2 (ıle G2 (ıle G2 (ıle G2 (ıle G2 (last vs.	h 3/4/12] 3/4/12] 3/4/12] 3/4/12] Yale G2 Yale G1 3/4/12]	(3/4/ (3/4/					Ri 2 3 H R B	lits uns 2Bs 3Bs 1Rs 2BI 3Bs 3Bs					C	ıreer	High same same same same same same	
<u>Year</u>	<u>Avg</u>	<u>GP-GS</u>	AB	<u>R</u>	H	<u>28</u>	<u>3B</u>	HR	<u>RBI</u>	<u>TB</u>	<u>SLG%</u>	<u>BB-HBP</u>	<u>50</u>	<u>08%</u>	<u>SF-SH</u>	<u>SB-A</u>	
2012	.353	16-7	34	4	12	1	1	0	7	15	.441	3-1	9	.410	1-0	1-1	
TOTAL	.353	16-7	34	4	12	1	1	0	7	15	.441	3-1	9	.410	1-0	1-1	

2012 Notes: Played in two games at the Kennesaw State Tournament, drawing a walk against Bradley (2/18) ... At High Point (2/28), singled in the third for his first collegiate hit, then singled again in the eighth to notch his first two collegiate RBI ... In four-game series with Yale (3/34), had six hits including a double and triple, scored three times and had three RBI ... Had a pair of hits and drove in a run against Radford (3/13) ... Hit an RBI single in the seventh in the series opener at Georgia Tech (3/16) ... Had a hit and scored a run against Cornell (3/21).

PLAYER/PITCHER BIOS

36 Isaac Sterman

Fr., P, 6-0, 175, L/L, Stamford, Conn. 2012 Notes:

Seaso	n Hig	h										Co	aree	r High	
	-					IF)							-	
						K	5								
						BB	s								
						Hit	ls								
	nins – Runs – ERs –														
	ERs —														
						HB									
						WF									
							-								
Year	ERA	W-L	App	GS	CG	SHO-CB	SV	IP	H	R	ER	BB	SO	B/Avg	
2012	-	-	-	-	-	-	-	-	-	-	-	-	-	-	
TOTAL	-	-	-	-	-	-	-	-	-	-	-	-	-	-	

37 Patrick Scoggin

Jr., P, 6-5, 235, R/R, Richmond, Va.

Seaso	n Higl	h	5/12) IP 5.2, vs. lor ite (2/19/12) Ks 9, vs. Hartford (2000) /12) BBs 5, vs. Rin nell (3/20/12) Hits 8, vs. Bryn nell (3/20/12) Runs 7 (2x), last vs. Davic ice (3/24/12) ERs 7, vs. Davic vit2) HBPs 2, vs. USC Ups WPs 2 (3x), last vs. Bryn W-L App GS CG SHO-CB SV IP H R BB I-1 8 3 0 0-2 19.0 28 22 19 12				iree	r High						
5.2, vs.	lowa (2	/26/11	2)			IP					5.2,	vs. lov	va (2/	′26/12)
				2)		Ks				9,	vs. Ha	tford (G2 (3/	/16/11)
3, vs. D	uke (3/2	24/12)				BB	s				5,	vs. Ric	ler (3,	/16/10)
6 (2x),	last vs. C	ornell	(3/20/	/12)		Hit	s				8, v	s. Bryc	ınt (3)	/10/10)
4 (2x),	last vs. C	ornell	(3/20/	/12)		Rur	15		7	(2x),	last vs.	David	son (S	5/4/10)
3 (2x),	last vs. D)uke (3	/24/1	2)		ER	s			•••	7, vs.	David	son (S	5/4/10)
1, vs. lo	wa (2/2	6/12)				HBI	s			2,	vs. US	SC Upst	tate (5	5/4/11)
_	• •					WP	s		2 (3x), lo	ıst vs.	Bryant	G1 (3	\$/5/11)
Year	ERA	W-L	App	GS	CG	SHO-CB	SV	IP	H	R	ER	BB	SO	B/Avg
2010	9.00	1-1	8	3	0	0-2	0	19.0	28	22	19	12	18	.341
2011	3.66	4-1	14	5	0	0-1	0	39.1	34	18	16	25	41	.231
2012	4.12	0-1	6	5	0	0-0	0	24.0	30	16	11	11	18	.319
TOTAL	5.03	5-3	28	13	0	0-3	0	82.1	92	56	46	48	77	.285

40 Carson Helms

Fr., OF, 6-2, 194, R/R, Farmington, Conn.

1 (2x), 	last at J last at J	h ames Ma ames Ma Wagner	adison	(3/	27/			Ri 2 3 H R B	lits Uns Bs Bs IRs BI Bs Bs					Ca	ıreer	High same same same
<u>Year</u>	<u>Avg</u>	<u>GP-GS</u>	<u>AB</u>	R	H	<u>2B</u>	<u>3B</u>	HR	<u>RBI</u>	<u>TB</u>	<u>SLG%</u>	<u>BB-HBP</u>	<u>50</u>	<u>08%</u>	<u>SF-SH</u>	<u>SB-A</u>
2012	.333	9-2	18	2	6	0	0	O	2	6	.333	0-0	6	.333	0-0	0-1
TOTAL	.333	9-2	18	2	6	0	0	O	2	6	.333	0-0	6	.333	0-0	0-1

2012 Notes: Suffered a loss at Kennesaw State (2/19) despite throwing 5.0 innings with seven strikeouts and no earned runs ... Threw a career-high 5.2 frames against lowa (2/26) with two earned runs and struck out three in a no-decision effort, a game Tech won 4.3 in walk-off fashion ... Threw another five innings and allowed just one earned run with two strikeouts against Yale (3/4-G1) in another no-decision effort as Tech notched another walk-off victory ... Tossed 4.2 innings versus Radford (3/13), allowing two runs and striking out three ... Tossed 1.2 innings versus Cornell (3/24), allowing three runs.

2012 Notes: Registered a hit in first collegiate game, a single versus Bradley (2/18) ... Scored a run in first game against Yale (3/3) and had an RBI single in the fourth contest (3/4) ... Registered a two-hit game with an RBI off the bench against Wagner (3/14) ... At James Madison (3/27), had a pair of hits and scored a run.



2012 ACC STATS

ACC

Virginia Tech Baseball Conference statistics for Virginia Tech (as of Mar 27, 2012) (ACC games only Sorted by Batting avg)

Record: 2-7 Home: 0-3 Away: 2-4 ACC: 2-7

Player	avg	gp-gs	ab	r	h	2b	3b	hr	rbi	tb	slg%	bb	hp	so g	jdp	ob%	sf	sh	sb-att	ро	а	e fld%
17 Jake Atwell	.406	9-9	32	6	13	2	1	2	4	23	.719	6	0	8	0	.500	0	1	5-6	21	1	0 1.000
5 Chad Pinder	.282	9-9	39	6	11	2	0	1	5	16	.410	1	2	11	0	.333	0	0	2-3	10	15	3 .893
20 Andrew Rash	.281	9-9	32	6	9	1	1	1	3	15	.469	4	3	12	0	.410	0	0	1-1	24	0	2.923
15 Johnny Morales	.250	9-9	36	2	9	1	0	0	3	10	.278	2	1	6	0	.308	0	2	0-0	12	27	1 .975
27 Tyler Horan	.233	9-9	30	4	7	0	1	3	9	18	.600	1	1	9	0	.265	2	0	1-1	11	0	1 .917
2 Mark Zagunis	.222	9-9	36	7	8	0	1	2	2	16	.444	5	1	11	0	.333	0	1	4-5	10	4	1 .933
8 Alex Perez	.172	9-9	29	3	5	3	1	0	5	10	.345	3	1	6	1	.265	1	2	1-2	17	25	1 .977
33 Chad Morgan	.148	8-8	27	1	4	0	0	0	3	4	.148	2	0	6	0	.200	1	1	0-0	51	9	0 1.000
4 Kyle Wernicki	.600	8-0	10	1	6	1	0	0	2	7	.700	0	0	2	0	.600	0	0	1-3	3	0	0 1.000
29 Ronnie Shaban	.167	3-3	12	2	2	0	0	0	0	2	.167	1	0	5	0	.231	0	0	0-0	22	2	0 1.000
34 Brendon Hayden	.143	3-1	7	0	1	0	0	0	1	1	.143	0	0	3	0	.143	0	0	0-0	4	0	0 1.000
25 Sean Keselica	.118	5-4	17	1	2	2	0	0	2	4	.235	1	0	7	1	.167	0	1	0-0	32	0	0 1.000
7 Gabe Ortiz	.000	4-2	6	1	0	0	0	0	0	0	.000	1	0	3	0	.143	0	0	1-1	19	1	0 1.000
40 Carson Helms	.000	1-0	1	0	0	0	0	0	0	0	.000	0	0	0	0	.000	0	0	0-0	0	0	0 .000
Totals	.245	9	314	40	77	12	5	9	39	126	.401	27	9	89	2	.319	4	8	16-22	239	98	9.974
Opponents	.315	9	317	71	100	15	3	6	66	139	.438	39	9	61	4	.398	7	8	16-23	249	80	10 .971

LOB - Team (73), Opp (71). DPs turned - Team (5), Opp (2). CI - Team (1), Zagunis, M 1. IBB - Team (2), Rash, A 1, Keselica, S 1, Opp (4). Picked off - Wernicki, K 1.

(ACC games only Sorted by Earned run avg)

Player	era	w-l	app g	s	cg	sho	sv	ip	h	r	er	bb	so	2b	3b	hr	b/avg	wp	hp	bk s	fa s	ha
14 Joe Mantiply	5.49	1-1	3	3	0	0/0	0	19.2	24	12	12	4	8	2	0	0	.293	2	1	0	1	1
11 Marc Zecchino	5.60	0-2	3	3	0	0/0	0	17.2	23	13	11	7	13	3	0	2	.311	1	2	0	1	1
18 Andrew Aizenstadt	6.30	0-1	3	1	0	0/0	0	10.0	8	7	7	7	7	0	0	1	.235	0	1	0	0	2
13 Devin Burke	0.00	0-0	1	0	0	0/0	0	1.0	0	0	0	0	0	0	0	0	.000	0	0	0	0	0
28 Tanner McIntyre	3.00	0-0	1	0	0	0/0	0	3.0	2	1	1	0	2	0	0	1	.182	0	0	0	0	0
12 Jake Joyce	4.50	0-0	6	0	0	0/0	1	6.0	6	3	3	2	10	1	1	0	.261	1	0	0	0	0
3 Clark Labitan	4.91	1-1	5	0	0	0/0	0	7.1	8	6	4	3	8	1	1	0	.308	0	2	1	1	1
17 Jake Atwell	9.00	0-1	1	0	0	0/0	0	1.0	2	1	1	0	2	0	0	0	.400	1	0	0	0	0
22 Manny Martir	11.25	0-1	2	2	0	0/0	0	8.0	11	10	10	6	7	3	0	0	.355	0	2	0	2	1
37 Patrick Scoggin	16.20	0-0	1	0	0	0/0	0	1.2	4	3	3	3	0	2	0	0	.667	0	0	0	1	0
24 Ricky Hodges	18.00	0-0	1	0	0	0/0	0	1.0	2	2	2	2	0	0	0	1	.500	0	0	0	0	0
26 Eddie Campbell	35.10	0-0	4	0	0	0/0	0	3.1	10	13	13	5	4	3	1	1	.556	1	1	0	1	2
Totals	7.57	2-7	9	9	0	0/0	1	79.2	100	71	67	39	61	15	3	6	.315	6	9	1	7	8
Opponents	3.90	7-2	9	9	0	1/1	3	83.0	77	40	36	27	89	12	5	9	.245	4	9	1	4	8

PB - Team (1), Zagunis, M 1, Opp (1). Pickoffs - Team (1), Zecchino, M 1, Opp (1). SBA/ATT - Morgan, C (16-19), Mantiply, J (9-9), Zecchino, M (4-7), Zagunis, M (0-3), Martir, M (2-2), Aizenstadt, A (0-2), Labitan, C (1-2), Joyce, J (0-1).



ACC

Virginia Tech Baseball Team Game-by-Game for Virginia Tech (as of Mar 27, 2012) Batting (All games)

Date	Opponent	ab	r	h	rbi	2b	3b	hr	bb	ibb	sb	cs	hbp	sac	sf	gdp	k	ро	а	е	avg
Feb 17	vs Bradley	34	6	9	5	1	0	3	2	0	1	0	0	1	0	1	9	27	11	0	.265
Feb 17	at Kennesaw State	35	3	10	3	2	0	0	3	0	2	0	0	1	1	1	5	27	11	2	.275
Feb 18	vs Bradley	37	11	11	11	4	1	0	7	0	2	0	5	0	1	0	4	27	5	1	.283
Feb 19	at Kennesaw State	35	3	10	3	2	0	0	5	0	1	0	1	0	1	1	8	24	10	5	.284
Feb 24	vs West Virginia	33	7	9	6	2	1	1	2	0	4	0	1	0	1	0	5	27	12	5	.282
Feb 25	at Coastal Carolina	31	3	7	2	3	1	0	0	0	1	1	1	1	1	1	12	27	10	0	.273
Feb 25	vs George Mason	33	1	6	1	0	1	0	1	0	0	0	1	0	0	0	11	24	11	1	.261
Feb 26	vs Iowa	29	4	6	4	0	0	0	3	1	0	1	1	1	2	0	3	27	12	0	.255
Feb 28	at High Point	36	10	11	10	5	0	0	7	0	2	1	0	1	0	0	5	27	18	1	.261
Mar 03	YALE	36	15	16	14	3	1	3	8	1	4	0	5	0	2	1	2	27	13	1	.280
Mar 03	YALE	36	12	12	12	2	1	0	9	0	1	0	1	0	0	1	6	27	13	0	.285
Mar 04	YALE	36	6	13	6	1	0	2	3	0	1	1	0	0	1	0	10	27	13	2	.292
Mar 04	YALE	42	17	19	16	2	1	3	6	0	2	0	3	0	1	1	8	27	9	1	.307
*Mar 09	at Virginia	45	10	13	9	4	2	0	8	1	4	0	1	0	2	0	14	33	13	0	.305
*Mar 10	at Virginia	29	3	4	3	0	0	2	2	0	2	0	2	2	0	0	12	24	8	0	.296
*Mar 11	at Virginia	35	5	9	5	2	0	0	0	0	4	2	1	0	1	0	9	26	8	0	.294
Mar 13	RADFORD	35	7	11	6	0	0	1	1	0	0	0	2	0	0	0	7	27	12	1	.295
Mar 14	WAGNER	43	14	20	13	6	0	0	0	0	0	0	6	0	1	0	2	27	6	0	.306
*Mar 16	at Georgia Tech	35	3	8	3	1	1	1	2	0	0	0	1	2	0	0	11	24	6	1	.302
*Mar 17	at Georgia Tech	40	12	15	12	2	0	4	7	0	5	1	1	2	0	0	11	27	11	2	.306
*Mar 18	at Georgia Tech	32	1	6	1	1	0	0	1	0	1	2	1	0	0	0	8	24	10	1	.301
Mar 20	CORNELL	33	9	10	7	4	0	0	5	0	1	0	2	1	0	1	2	27	7	2	.301
Mar 21	CORNELL	32	5	10	5	4	0	0	5	2	0	2	4	0	0	1	0	27	6	2	.302
*Mar 23	DUKE	34	3	10	3	0	1	2	1	0	0	1	0	1	0	1	9	27	12	1	.301
*Mar 24	DUKE	31	0	5	0	0	0	0	1	0	0	0	1	0	0	1	8	27	18	3	.296
*Mar 25	DUKE	33	3	7	3	2	1	0	5	1	0	0	1	1	1	0	7	27	12	1	.293
Mar 27	at James Madison	36	6	10	6	2	1	0	3	0	1	1	2	0	0	1	2	27	12	0	.293
Totals		946	179	277	169	55	13	22	97	6	39	13	44	14	16	12	190	719	289	33	.293



TEAM GAME-BY-GAME

ACC

Virginia Tech Baseball Team Game-by-Game for Virginia Tech (as of Mar 27, 2012) Pitching (All games)

Date	Opponent	ip	h	r	er	bb	so	2b	3b	hr	wp	bk	hbp	dp	ibb	score	w-l	sv	era
Feb 17	vs Bradley	9.0	6	4	4	4	10	2	0	0	0	0	2	0	0	6-4	1-0	1	4.00
Feb 17	at Kennesaw State	9.0	9	2	0	0	6	3	0	0	2	0	0	2	0	3-2	2-0	2	2.00
Feb 18	vs Bradley	9.0	4	1	0	6	13	0	0	0	3	0	0	0	0	11-1	3-0	2	1.33
Feb 19	at Kennesaw State	8.0	7	6	0	4	11	0	0	0	0	0	0	1	0	3-6	3-1	2	1.03
Feb 24	vs West Virginia	9.0	7	4	2	3	14	0	0	0	2	0	0	3	0	7-4	4-1	3	1.23
Feb 25	at Coastal Carolina	9.0	7	1	1	4	8	1	0	0	0	0	1	1	0	3-1	5-1	4	1.19
Feb 25	vs George Mason	8.0	11	7	7	0	7	0	0	1	2	0	3	0	0	1-7	5-2	4	2.07
Feb 26	vs Iowa	9.0	9	3	3	2	5	1	0	0	0	0	2	0	0	4-3	6-2	4	2.19
Feb 28	at High Point	9.0	8	6	6	4	5	0	0	0	1	0	3	3	1	10-6	7-2	4	2.62
Mar 03	YALE	9.0	7	3	0	1	11	0	0	0	1	0	0	0	0	15-3	8-2	4	2.35
Mar 03	YALE	9.0	7	2	2	2	7	2	0	0	0	0	1	1	0	12-2	9-2	4	2.32
Mar 04	YALE	9.0	11	5	5	2	7	2	1	1	0	0	0	1	0	6-5	10-2	4	2.55
Mar 04	YALE	9.0	5	0	0	1	10	2	0	0	0	0	2	1	0	17-0	11-2	5	2.35
*Mar 09	at Virginia	11.0	9	8	8	7	10	2	1	0	0	0	4	2	1	10-8	12-2	5	2.71
*Mar 10	at Virginia	8.0	11	4	4	1	3	0	0	0	2	0	0	0	0	3-4	12-3	5	2.82
*Mar 11	at Virginia	8.2	11	6	6	4	7	0	1	0	1	1	2	0	1	5-6	12-4	5	3.03
Mar 13	RADFORD	9.0	7	3	3	5	8	1	0	0	1	0	0	3	0	7-3	13-4	5	3.03
Mar 14	WAGNER	9.0	4	2	2	4	12	1	0	1	0	2	1	0	0	14-2	14-4	5	2.97
*Mar 16	at Georgia Tech	8.0	13	12	11	4	6	3	0	1	0	0	1	0	0	3-12	14-5	5	3.42
*Mar 17	at Georgia Tech	9.0	10	9	9	4	9	3	0	1	2	0	1	0	0	12-9	15-5	6	3.70
*Mar 18	at Georgia Tech	8.0	13	9	8	2	9	3	0	2	0	0	0	0	1	1-9	15-6	6	3.93
Mar 20	CORNELL	9.0	12	6	4	4	12	0	0	0	0	0	2	1	0	9-6	16-6	6	3.93
Mar 21	CORNELL	9.0	5	4	3	7	10	2	0	0	0	0	2	0	0	5-4	17-6	6	3.89
*Mar 23	DUKE	9.0	10	5	4	3	6	1	0	0	1	0	0	0	0	3-5	17-7	6	3.89
*Mar 24	DUKE	9.0	16	13	12	10	4	3	1	1	0	0	1	3	1	0-13	17-8	6	4.22
*Mar 25	DUKE	9.0	7	5	5	4	7	0	0	1	0	0	0	0	0	3-5	17-9	6	4.25
Mar 27	at James Madison	9.0	11	4	4	4	7	1	0	1	2	0	2	1	0	6-4	18-9	7	4.24
Totals		239.2	237	134	113	96	224	33	4	10	20	3	30	23	5	179-134	18-9	7	4.24



NATIONAL RANKINGS

ACC

Virginia Tech (17-9) Baseball National Ranking Summary Thru Games

	nes			
Category	Rank	Actual	National Leader	Actual
Batting Average (291 ranked)	66	0.293	Purdue	0.346
Scoring (291 ranked)	51	6.7	New Mexico St.	10.1
Runs (291 ranked)	22	173.0	New Mexico St.	293.0
Hits (291 ranked)	13	267.0	New Mexico St.	337.0
Doubles Per Game (291 ranked)	52	2.04	<u>Buffalo</u>	3.17
Doubles (291 ranked)	24	53.0	New Mexico St.	71.0
Triples Per Game (291 ranked)	19	0.46	North Dakota St.	0.74
Triples (291 ranked)	9	12.0	<u>Virginia</u>	16.0
Home Runs Per Game (291 ranked)	26	0.85	Richmond	1.81
Home Runs (291 ranked)	19	22.0	Richmond	38.0
Slugging Percentage (291 ranked)	22	0.451	<u>Buffalo</u>	0.575
Stolen Bases Per Game (291 ranked)	61	1.46	<u>Hofstra</u>	3.24
Stolen Bases (291 ranked)	40	38.0	<u>Alabama St.</u>	75.0
Base on Balls (291 ranked)	78	94.0	New Mexico St.	176.0
Sacrifice Bunts (291 ranked)	154	14.0	UNC Greensboro	42.0
Hit by Pitch (291 ranked)	11	42.0	Delaware St.	68.0
Sacrifice Flies (291 ranked)	12	16.0	<u>Florida</u>	23.0
Earned Run Average (291 ranked)	133	4.25	St. Mary's (CA)	2.04
Strikeouts Per Nine Innings (291 ranked)	18	8.5	<u>Oklahoma St.</u>	9.6
Hits Allowed Per Nine Innings (291 ranked)	97	8.82	South Carolina	6.19
Walks Allowed Per Nine Innings (291 ranked)	127	3.59	Ole Miss	1.77
Fielding Percentage (291 ranked)	116	0.967	Sacramento St.	0.983
Double Plays Per Game (291 ranked)	96	0.85	<u>Miami (OH)</u>	1.54
Double Plays (291 ranked)	38	22.0	<u>Miami (OH)</u>	37.0
WL Pct (291 ranked)	55	0.654	<u>Kentucky</u>	0.96

Category	Player	Rank	Actual	National Leader	Actual
Batting Average (250 ranked)	Jake Atwell			Roger Bernal, Tex-PA	0.485
	Chad Pinder		0.366		
Runs Per Game (150 ranked)	Mark Zagunis	104 104	1.0	James Ramsey, Fla.St	1.46
Runs (150 ranked)	Jake Atwell Jake Atwell	78		Pat Blair, WF	36.0
Hits (250 ranked)	Chad Pinder	46		Michael Felton, Cmpbll	48.0
This (250 fanked)	Jake Atwell	74			40.0
	Johnny Morales	144	32.0		
Doubles Per Game (250 ranked)	Chad Pinder	4	0.58	Danny Poma, Hoftra	0.67
Doubles (150 ranked)	Chad Pinder	1	14.0	Bill Cullen, VCU	14.0
				Chad Pinder, VaTech Danny Poma, Hoftra	14.0 14.0
Triples Per Game (150 ranked)	Jake Atwell	25	0.17	Tim Colwell, NDakSt	0.32
Triples (100 ranked)	Jake Atwell	6		Bill Cullen, VCU	7.0
Home Runs Per Game (250 ranked)	Tyler Horan	66		Chris Cowell, Richmd	0.52
<u>Home Runs Fer Game (250 Runded)</u>	Andrew Rash	122			0.02
	Jake Atwell	169	0.17		
Home Runs (250 ranked)	Tyler Horan	36		Chris Cowell, Richmd	11.0
	Andrew Rash Jake Atwell	63 114		Trevor Edwards, UNCGrn Trenton Moses, SEMoSt	11.0 11.0
	Mark Zagunis	198			11.0
Runs Batted In Per Game (250 ranked)	Chad Pinder	210	0.83	Zach Kirksey, Miss.	1.74
	Andrew Rash	226	0.77		
Runs Batted In (150 ranked)				Zac Fisher, N.M.St	41.0
Slugging Percentage (200 ranked)	Jake Atwell Chad Pinder		0.663 0.584	Trenton Moses, SEMoSt	0.943
Total Bases (150 ranked)	Jake Atwell Chad Pinder	47 47	59.0 59.0	Trenton Moses, SEMoSt	83.0
On Base Percentage (150 ranked)	Jake Atwell	123	0.472	Forrestt Allday, CtrArk	0.606
Stolen Bases Per Game (150 ranked)	Mark Zagunis	106	0.4	Trea Turner, N.C.St	1.14
Stolen Bases (150 ranked)	Mark Zagunis	125	8.0	Trea Turner, N.C.St	24.0
Base on Balls Per Game (100 ranked)				Forrestt Allday, CtrArk	1.45
Base on Balls (100 ranked)				Brendan Norton, LaSlle	33.0
Hit By Pitch Per Game (100 ranked)	Tyler Horan	97	0.32	Scott Davis, DelaSt	0.8
Hit by Pitch (100 ranked)	Tyler Horan	51		Scott Davis, DelaSt	20.0
	Andrew Rash Gabe Ortiz	78 78	7.0 7.0		
Toughest to Strike Out (150 ranked)	Johnny Morales	134		Angel Ibanez, Tex-PA	9999.0
Sacrifice Bunts Per Game (100 ranked)	Johnny Worales	1.54	12.0	Collin Hetzler, HouBap	0.5
Sacrifice Builds Fer Gane (100 failked)				Blake Marchal, CtrArk	0.5
				Zach Thoma, W.Mich	0.5
Sacrifice Bunts (100 ranked)				Scott Davis, DelaSt	11.0
				Ben Hernandez, SE La	11.0
Sacrifice Flies (100 ranked)	Chad Morgan Alex Perez	13 64		Michael Katz, Wm&Mry	7.0
Earned Run Average (250 ranked)	Alex Felez	04	5.0	Aaron Burke, C.Caro	0.36
Lanca Kall Average (250 failtea)				ration Durke, C.Card	0.50

Victories (100 ranked)	Clark Labitan	34	4.0 Trent Blank, Baylor	6.0
			Lance Day, UT-Arl	6.0
			Josh Martin, Samfrd	6.0
			John Niggli, Lberty	6.0
			Michael Ormseth, N.M.St	6.0
			Ryne Stanek, Ark	6.0
Saves (100 ranked)	Ronnie Shaban	98	3.0 Michael Wagner, SDiego	11.0
Strikeouts Per Nine Innings (250 ranked)	Andrew Aizenstadt	81	9.69 Jimmie Sherfy, Oregon	13.65
Strikeouts (200 ranked)			Pierce Johnson, Mo.St.	66.0
Hits Allowed Per Nine Innings (100 ranked)			Frankie Vanderka, SBrook	3.38
Walks Allowed Per Nine Innings (100 ranke	<u>d)</u>		Mike Augliera, Bghmtn	0.32
Complete Games (100 ranked)			Taylor Aikenhead, CSBake	3.0
			Matt Davenport, Wm&Mry	3.0
			Quintavious Drains, JackSt	3.0
			Andrew Heaney, OklaSt	3.0
			Brent Jones, Cornll	3.0
			Brandon Lee, SC-Up	3.0
			Matt McClain, DelaSt	3.0
			Desmond Russell, JackSt	3.0
			Dalton Schafer, HouBap	3.0
			Ryan Van Spronsen, Wagner	
Games Started (100 ranked)	Joe Mantiply	17	6.0 Brian Adkins, UCF	7.0
	Marc Zecchino	17	6.0 D.J Baxendale, Ark	7.0
			Ty Blach, Crghtn	7.0
			Heath Blackburn, FlaA&M	7.0
			Quintavious Drains, JackSt	7.0
			Drew Fittry, Niagra	7.0
			Glenn Frye, NCCtrl	7.0
			Jonathan Gray, Okla. Zach Hirsch, Neb.	7.0 7.0
			Ben Jarboe, CppnSt	7.0
			Jon Keller, Neb.	7.0
			Sean Manaea, Ind.St	7.0
			Mitch Mormann, WichSt	7.0
			Dean Roland, UNCAsh	7.0
			Crosby Slaught, UCIrvn	7.0
			Josh Smith, WichSt	7.0



ACC

Virginia Tech Baseball Overall Statistics for Virginia Tech (as of Mar 27, 2012) (All games Sorted by Batting avg)

Record: 18-9 Home: 8-3 Away: 6-5 Neutral: 4-1 ACC: 2-7

Player	avg	gp-gs	ab	r	h	2b	3b	hr	rbi	tb	slg%	bb	hp	so	gdp	ob%	sf	sh	sb-att	ро	а	e f	ld%
17 Jake Atwell	.393	24-24	89	24	35	4	4	4	18	59	.663	13	2	15	0	.472	2	1	6-7	34	1	0	1.000
5 Chad Pinder	.365	25-25	104	20	38	14	1	2	20	60	.577	7	5	19	2	.431	0	1	5-6	26	43	6	.920
15 Johnny Morales	.321	27-27	106	16	34	7	0	0	18	41	.387	13	1	8	1	.393	2	2	2-4	29	71	6	.943
2 Mark Zagunis	.312	21-20	77	21	24	3	2	3	13	40	.519	12	5	14	0	.427	2	1	8-10	64	8	2	.973
27 Tyler Horan	.256	26-26	90	19	23	4	1	6	18	47	.522	8	9	20	0	.367	2	1	4-5	30	0	1	.968
20 Andrew Rash	.248	27-27	105	19	26	5	1	5	20	48	.457	6	7	27	3	.331	0	1	5-5	49	0	2	.961
8 Alex Perez	.220	27-27	91	13	20	5	1	0	18	27	.297	14	3	17	1	.333	3	4	3-4	49	90	5	.965
33 Chad Morgan	.183	23-21	71	9	13	1	0	2	14	20	.282	8	2	13	1	.271	4	2	0-1	155	20	3	.983
4 Kyle Wernicki	.353	21-4	34	8	12	2	1	0	7	16	.471	1	2	8	0	.405	0	0	2-4	15	1	0	1.000
34 Brendon Hayden	.353	16-7	34	4	12	1	1	0	7	15	.441	3	1	9	1	.410	1	0	1-1	25	9	2	.944
40 Carson Helms	.333	9-2	18	2	6	0	0	0	2	6	.333	0	0	6	1	.333	0	0	0-1	2	0	0	1.000
29 Ronnie Shaban	.298	12-12	47	7	14	4	1	0	5	20	.426	3	0	11	0	.340	0	0	0-0	66	5	1	.986
25 Sean Keselica	.267	17-11	45	6	12	2	0	0	4	14	.311	6	0	15	1	.353	0	1	0-1	78	0	1	.987
7 Gabe Ortiz	.235	18-10	34	11	8	3	0	0	5	11	.324	3	7	7	1	.409	0	0	3-3	90	4	1	.989
26 Eddie Campbell	.000	1-0	1	0	0	0	0	0	0	0	.000	0	0	1	0	.000	0	0	0-0	0	1	0	1.000
Totals	.293	27	946	179	277	55	13	22	169	424	.448	97	44	190	12	.379	16	14	39-52	719	289	33	.968
Opponents	.259	27	914	134	237	33	4	10	116	308	.337	96	30	224	17	.345	11	20	40-51	705	260	39	.961

LOB - Team (233), Opp (220). DPs turned - Team (23), Opp (15). CI - Team (2), Zagunis, M 2. IBB - Team (6), Rash, A 1, Morales, J 1, Keselica, S 1, Ortiz, G 1, Horan, T 1, Pinder, C 1, Opp (5). Picked off - Wernicki, K 1, Zagunis, M 1, Perez, A 1, Horan, T 1, Morales, J 1.

(All games Sorted by Earned run avg)

Player	era	w-l	app gs	cg	sho	sv	ip	h	r	er	bb	so	2b	3b	hr	b/avg	wp	hp	bk s	fa :	sha
14 Joe Mantiply	2.97	3-1	66	0	0/0	0	39.1	41	18	13	7	24	6	0	0	.265	5	2	0	1	5
11 Marc Zecchino	4.63	2-3	66	0	0/0	0	35.0	38	20	18	11	26	5	0	3	.268	5	5	0	1	1
29 Ronnie Shaban	0.00	0-0	50	0	0/0	3	3.0	2	0	0	0	4	0	0	0	.200	0	0	0	0	0
25 Sean Keselica	0.00	0-0	1 0	0	0/0	0	0.2	1	0	0	1	0	0	0	0	.333	0	1	0	0	0
13 Devin Burke	1.80	0-0	31	0	0/0	0	5.0	4	1	1	2	1	1	0	0	.222	0	1	0	0	1
17 Jake Atwell	3.00	0-1	3 0	0	0/0	1	3.0	4	1	1	2	3	0	0	0	.333	1	0	0	0	0
12 Jake Joyce	3.24	1-0	16 0	0	0/0	2	16.2	18	6	6	3	26	2	1	1	.277	1	0	0	0	0
18 Andrew Aizenstadt	3.46	2-1	92	0	0/0	0	26.0	24	12	10	12	28	0	0	1	.247	2	3	0	0	3
21 Colin O'Keefe	3.65	2-0	53	0	0/1	0	12.1	9	7	5	8	17	1	0	1	.196	0	5	2	0	1
28 Tanner McIntyre	4.02	1-0	70	0	0/0	0	15.2	16	8	7	4	19	2	0	2	.258	2	1	0	1	0
37 Patrick Scoggin	4.12	0-1	65	0	0/0	0	24.0	30	16	11	11	18	5	1	0	.319	0	1	0	4	2
3 Clark Labitan	4.26	4-1	15 0	0	0/0	0	19.0	16	11	9	6	18	2	1	0	.235	0	3	1	1	2
22 Manny Martir	5.21	0-1	44	0	0/0	0	19.0	13	11	11	10	20	4	0	0	.200	1	3	0	2	2
26 Eddie Campbell	7.11	3-0	11 0	0	0/1	1	19.0	17	17	15	15	20	5	1	1	.250	3	4	0	1	3
24 Ricky Hodges	27.00	0-0	3 0	0	0/0	0	2.0	4	6	6	4	0	0	0	1	.444	0	1	0	0	0
Totals	4.24	18-9	27 27	0	1/1	7	239.2	237	134	113	96	224	33	4	10	.259	20	30	3	11	20
Opponents	5.55	9-18	27 27	0	1/1	4	235.0	277	179	145	97	190	55	13	22	.293	20	44	1	16	14

PB - Team (6), Zagunis, M 4, Morgan, C 2, Opp (6). Pickoffs - Team (1), Zecchino, M 1, Opp (5). SBA/ATT - Morgan, C (28-33), Zagunis, M (12-17), Mantiply, J (10-10), Zecchino, M (5-8), Scoggin, P (7-7), Joyce, J (1-4), Labitan, C (2-4), McIntyre, T (4-4), Martir, M (3-3), Aizenstadt, A (1-3), Campbell, E (2-3), Keselica, S (2-2), Burke, D (2-2), Hodges, R (1-1).

ACC

Virginia Tech Baseball Game Results for Virginia Tech (as of Mar 28, 2012) (All games)

Date	Opponent		Score	Inns	Overall	ACC	Pitcher of record	Attend	Time
Feb 17, 2012	vs Bradley	W	6-4	9	1-0-0	0-0-0	Joyce, J (W 1-0)	218	2:32
Feb 17, 2012	at Kennesaw State	W	3-2	9	2-0-0	0-0-0	Labitan, C (W 1-0)	550	2:36
Feb 18, 2012	vs Bradley	W	11-1	9	3-0-0	0-0-0	Zecchino, M (W 1-0)	200	3:02
Feb 19, 2012	at Kennesaw State	L	3-6	9	3-1-0	0-0-0	Scoggin, P (L 0-1)	220	2:56
Feb 24, 2012	vs West Virginia	W	7-4	9	4-1-0	0-0-0	Aizenstadt, A (W 1-0)	115	2:33
Feb 25, 2012	at Coastal Carolina	W	3-1	9	5-1-0	0-0-0	Mantiply, J (W 1-0)	602	2:43
Feb 25, 2012	vs George Mason	L	1-7	9	5-2-0	0-0-0	Zecchino, M (L 1-1)	217	2:17
Feb 26, 2012	vs Iowa	W	4-3	9	6-2-0	0-0-0	McIntyre, T (W 1-0)	214	2:32
Feb 28, 2012	at High Point	W	10-6	9	7-2-0	0-0-0	Campbell, E (W 1-0)	606	2:38
Mar 03, 2012	YALE-1	W	15-3	9	8-2-0	0-0-0	Mantiply, J (W 2-0)	673	2:30
Mar 03, 2012	YALE-2	W	12-2	9	9-2-0	0-0-0	Zecchino, M (W 2-1)	-	2:27
Mar 04, 2012	YALE-1	W	6-5	9	10-2-0	0-0-0	Labitan, C (W 2-0)	257	2:26
Mar 04, 2012	YALE-2	W	17-0	9	11-2-0	0-0-0	O'Keefe, C (W 1-0)	-	2:25
* Mar 09, 2012	at #27 Virginia	W	10-8	(11)	12-2-0	1-0-0	Labitan, C (W 3-0)	2926	4:36
* Mar 10, 2012	at #27 Virginia	L	3-4	9	12-3-0	1-1-0	Atwell, J (L 0-1)	3458	2:41
* Mar 11, 2012	at #27 Virginia	L	5-6	9	12-4-0	1-2-0	Labitan, C (L 3-1)	4066	3:16
Mar 13, 2012	RADFORD	W	7-3	9	13-4-0	1-2-0	Campbell, E (W 2-0)	852	2:28
Mar 14, 2012	WAGNER	W	14-2	9	14-4-0	1-2-0	O'Keefe, C (W 2-0)	573	2:11
* Mar 16, 2012	at #14 Georgia Tech	L	3-12	9	14-5-0	1-3-0	Martir, M (L 0-1)	1316	2:26
* Mar 17, 2012	at #14 Georgia Tech	W	12-9	9	15-5-0	2-3-0	Mantiply, J (W 3-0)	1384	3:02
* Mar 18, 2012	at #14 Georgia Tech	L	1-9	9	15-6-0	2-4-0	Zecchino, M (L 2-2)	1344	2:30
Mar 20, 2012	CORNELL	W	9-6	9	16-6-0	2-4-0	Aizenstadt, A (W 2-0)	212	3:27
Mar 21, 2012	CORNELL	W	5-4	9	17-6-0	2-4-0	Labitan, C (W 4-1)	544	2:50
* Mar 23, 2012	DUKE	L	3-5	9	17-7-0	2-5-0	Mantiply, J (L 3-1)	1163	2:33
* Mar 24, 2012	DUKE	L	0-13	9	17-8-0	2-6-0	Zecchino, M (L 2-3)	961	2:47
* Mar 25, 2012	DUKE	L	3-5	9	17-9-0	2-7-0	Aizenstadt, A (L 2-1)	213	2:51
Mar 27, 2012	at James Madison	W	6-4	9	18-9-0	2-7-0	Campbell, E (W 3-0)	700	2:49

() extra inning game